2013 Annual Report

ANE

ATER EFFICIENCY

Agricultural Water Conservation Demonstration Initiative

February 16, 2013 – February 15, 2014

submitted to the Texas Water Development Board by Harlingen Irrigation District, Cameron County No. 1

0

Water-saving surge valves ready for distribution through the Surge Valve Cooperative

photos and graphics by WaterPR

June 2, 2014

Cameron Turner Team Lead, Agricultural Water Conservation Programs Texas Water Development Board 1700 N. Congress Ave. Austin, TX 78711

Re: TWDB Contract #2005-358-013

Dear Cameron:

The Harlingen Irrigation District, Cameron County No. 1, is pleased to submit for your review this Draft Annual Report of activities and achievements associated with our Agricultural Water Conservation Demonstration Initiative grant for the period February 16, 2013 – February 15, 2014.

In FY 2013, the District and our partners in the ADI project have moved the Texas Project for Ag Water Efficiency into implementation mode. Previous years had focused on the critical groundwork: research into identifying potential strategies and techniques for enhancing ag water efficiency in the Lower Rio Grande Valley and then trying out in field demonstration those showing the most promise for meeting our specific regional conditions. In last year's annual report we highlighted Texas AWE's new focus on outreach and education – getting the word out to producers as well as other groups similarly focused on water issues in the Valley. Since then, we have achieved some notable successes in teaming up with new partners to leverage resources and put into practice – on-farm and in-district – proven water efficiencies. And we've also crunched the numbers again and the exciting new data on economic impacts of water-efficiency measures clearly shows why it makes both dollars and sense for the ag community to adopt conservation strategies.

We look forward to your comments on this draft.

Very best regards,

Thurst -

Tom McLemore Project Manager Harlingen Irrigation District 301 E. Pierce Ave. Harlingen, TX 78550



Foreword: A Message from the General Manager

The Texas Project for Ag Water Efficiency has earned significant attention for the excellent tools we've developed for districts and producers. This partnership is now recognized as playing an important leadership role in the Lone Star State's critical efforts to assist agriculture with efficient practices in water conservation. Texas AWE has an excellent facility at its Rio Grande Center and, as this *2013 Annual Report* documents, an outstanding track record in demonstrating and providing training in workable solutions for agricultural water conservation.

One of the challenges to implementing water-conservation concepts and utilizing water-efficient tools has been the traditional low cost of water, which often does not justify the expense of the changes in operation required. However, prolonged drought is making an impression on producers as well as state leadership. Simultaneously, predictions of overwhelming population growth in Texas coupled with water shortages force water managers to be more progressive in their attitudes toward water use efficiency.

Ag water efficiency is critical, not only for the Rio Grande Valley but also for Texas as a whole. As we tell the good news of Texas AWE accomplishments in its penultimate year of funding, we must also emphasize to policy makers the real necessity of finding concrete mechanisms for that will continue to keep viable this valuable asset for the State of Texas.

Sincerely,

age aller

Wayne Halbert General Manager Harlingen Irrigation Dist



Table of Contents

Section 1: Executive Summary	1
Section 2: Leveraging Texas AWE Resources	11
Section 3: Education & Outreach on Texas AWE	15
Section 4: New Water-Saving Developments in On-Farm Irrigation of Citrus Crops	26
Section 5: Economic Evaluation of Demonstrated Irrigation Practices & Technologies	32
Appendix A: Water Savings & Increased Profitability	
Appendix B: Professional Papers & Presentations Pertaining to Texas AWE	

Section 1: Executive Summary

In 2013, the extreme and exceptional drought that had gripped the Lower Rio Grande Valley for the previous two years was finally abated somewhat by autumn rains, validating once again the time-honored saying that Texas weather – particularly in the arid western and southern regions of the state – is best characterized as "prolonged drought interrupted by periodic flooding events."

The National Weather Service Station in Brownsville summarized 2013 in the Lower Rio Grande Valley (LRGV) as "The Year of Increasing Drought Relief," with "worsening drought early, welcome rain and cooler temperatures late." Nevertheless, it noted in its capsule summary of annual conditions, despite the region's "water emergency [being] averted by autumn rains . . . local crises continued." (Annual Weather Capsule for 2013 for the Rio Grande Valley, at http://www.srh.noaa.gov/bro/?n=2013event_annualsummary)

For agricultural producers in the Valley, "the 2013 crop year will be remembered for water shortages and restrictions," reported Texas A&M specialists working with the Texas Project for Ag Water Efficiency. And they don't expect much – if any – improvement in the future.

"The availability of water to fulfill urban and agricultural needs in the LRGV will continue to be issues in the foreseeable future. Irrigation conservation and efficient use of available water supplies will likely become more and more important, even after drought conditions are alleviated."

(FARM Assistance Focus 2013-4, Dec. 2013)

Because of growing demands in Mexico, where upstream reservoirs are holding back inflows into the Rio Grande, and from non-agricultural uses in the Valley, more efficient delivery of agricultural water to farms and more precise application on crops are imperative.

In 2013 – the penultimate year of ADI funding – the Texas Project for Ag Water Efficiency took decisive actions to realize those dual imperatives, making significant achievements in transferring to the field findings from previous demonstrations and technical analyses. These achievements came from the concerted actions of the entire Texas AWE team to (1) disseminate facts about and processes for water-efficient irrigation, (2) leverage resources, and (3) build partnerships to put in place agricultural water conservation habits and technologies throughout the LRGV. Highlights of 2013 Texas AWE achievements include:

• Updated and expanded economic analyses of surge irrigation in row crops and narrow border flood in citrus confirm these practices to be not only water-efficient but also economically sound for producers.

- New demonstrations at Texas A&M–Kingsville Citrus Center show that narrow border flood techniques can be enhanced to further reduce water consumption in citrus irrigation and maintain crop yield even under significant drought conditions.
- Texas AWE activities are successfully leveraged to draw down major federal funding for activities focused on expanding water-efficient irrigation in the Lower Valley.
 - Texas A&M AgriLife Research and Extension Center, Weslaco, receives a \$233,000 Conservation Innovation Grant from the U.S. Department of Agriculture–Natural Resources Conservation Service to develop guidelines for managing irrigation under drought conditions and computer programs for linking weather stations with irrigation scheduling. Important data collection for this work is supported by a "STEP UP to USDA Career Success" grant acquired by Texas A&M University-Kingsville, which covers the cost for the soil moisture sensing equipment work on the project by a graduate student.
 - The Rio Grande Regional Water Authority is awarded a \$155,000 US Bureau of Reclamation WaterSMART grant to heavily subsidize the cost of surge valves and controllers for producers growing row crops in the Lower Valley.
- The Rio Grande Center for Ag Water Efficiency sets a new record for meter-calibration services, calibrating some 50 meters for three other irrigation districts in the Lower Valley, installing and repairing meters for two additional districts, repairing meters for two growers, and verifying open channel meters in an irrigation district and even one municipal water district. Also at the Center, a new weather station is installed, expanding the on-line South Texas Weather Network sponsored by the Texas A&M AgriLife Research Center District 12 Office with the aim of providing growers with information to help determine evapotranspiration rates for their crops.
- Harlingen Irrigation District's achievements with Texas AWE are honored with a Blue Legacy Award for Agriculture by the Texas Water Conservation Advisory Council, which cites the District's leadership in conservation outreach and exemplary use of cutting edge technologies in water conservation.

Details follow.

ALTERNATE IRRIGATION MANAGEMENT STRATEGIES: ECONOMICS & EFFICIENCIES

A&M Analyses Show Economic Benefits from Modifying Furrow/Flood Irrigation

In 2013, Texas A&M agricultural economist and Texas AWE team member Mac Young reviewed eight years of Texas AWE data on surge and narrow border flood irrigation. While previous studies had unequivocally demonstrated that these techniques use substantially less water than flood

irrigation, the new analyses confirmed that they also maintain the **quantity** of yields in field crops and citrus and **improve yield quality** in citrus, meaning higher net cash farm income (NCFI) for producers. His analyses, presented in Appendix A of this report, show that these easy adaptations to furrow/flood irrigation methods can result in significant financial gains, especially under conditions of high water prices. NCFI increased 56 percent with surge irrigation in cotton and 68 percent with border flood in citrus.

"Average cash costs were lower for surge under current in-district and out-of-district purchased water pricing scenarios. Using average net cash farm income (NCFI) as a criterion, surge is more profitable than furrow." Water Savings and Higher Profit Margins Possible in Cotton and Other Field Crops in the Lower Rio Grande Valley FARM Assistance Focus 2013-4, Dec. 2013 For sugar cane, "the additional cost of a surge valve is covered by the water cost savings from using less water ... [the] NCFI advantage under surge over furrow improves significantly as the price for irrigation water increases." Furrow vs. Surge Irrigation in Sugar Cane under Restricted Water Availability in the Lower Rio Grande Valley FARM Assistance Focus 2013-1, May 2013 "Border flood's advantage over conventional flood is largely reflective of higher average annual yields (21.2 tons/acre for border flood and 18.9 tons/acre for flood) and higher average fresh pack-out." Increased Water Use Efficiency and Profitability in Citrus Production Possible in the Lower Rio Grande Valley, FARM Assistance Focus 2013-5, Dec. 2013 The full texts of all three reports are provided in Appendix A.

Surge in Sugarcane & Cotton Ups Profits, Farm Income

In FARM Assistance Focus 2013-4, Young evaluated data on the amount and cost of water used plus expenses for labor and equipment required for furrow and surge in irrigated cotton, using actual 2013 water pricing scenarios in the Lower Rio Grande Valley:

- "in-district" pricing (meaning the district owns the water rights) at \$18 per acre-foot (AF), or \$1.50 per acre-inch; and
- "out-of-district" pricing (where water is purchased water from another district or grower owning the water rights) at \$37/AF with 15 percent water loss and a \$18/AF pumping charge, or \$5.40 per acre-inch.

As shown in Exhibit 1.1 following, the analysis found that despite a \$2,000 price tag for a surge valve, under both scenarios "the additional cost of a surge valve is covered by the water cost savings from using less water."

Furthermore, "the NCFI advantage of surge over furrow improves significantly as the price for irrigation water increases," a situation becoming increasingly more common due to drought and

reduced inflows into the Rio Grande. Under this scenario, surge irrigation produces a 10-year average cash flow of \$363 per acre, 56 percent higher than furrow.

An earlier analysis of surge in sugar cane (FARM Assistance Focus 2013-1) also found economic incentives for using surge in sugar cane, even with a lower in-district water price of \$1.32 per acreinch. Ten-year average financial indicators showed surge with a three percent NCFI advantage, even with the lower in-district price of water. With out-of-district prices, the advantage increased to almost 19 percent.

Exhibit 1.1

Surge Beats Furrow in Cotton: Lower Costs, Higher Cash Flow	In-Distric (\$1.50)		Out-of-District Water* (\$5.40/ac-in)		
Costs per Acre per Year	Furrow	Surge	Furrow	Surge	
Water	\$27.00	\$21.00	\$97.20	\$75.60	
Polypipe & Labor	37.00	37.00	37.00	37.00	
Surge Valve (over 10 yrs)	-	5.13	-	5.13	
TOTAL COSTS/ACRE	\$64.00	\$63.13	\$134.20	\$117.73	
10-Year Average Financial Indicators	Furrow	Surge	Furrow	Surge	
Total Cash Receipts/Acre	\$1,024	\$1,024	\$1,024	\$1,024	
Total Cash Costs/Acre	892	891	985	963	
Net Cash Farm Income/Acre	132	133	39	61	
Cumulative 10-Yr Cash Flow/Acre	\$1,368	\$1,382	\$252	\$363	
Cumulative 10-Yr Cash Gain/Acre	-	\$14	-	\$111	

*Based on actual 2013 water-pricing scenarios in the Lower Rio Grande Valley: *"In-District"* = grower owns the water rights at \$18/AF; *"Out-of-District"* = grower acquires water from another district at \$37/AF with 15% water loss plus \$18/AF pumping charge.

Source: Water Savings and Higher Profit Margins Possible in Cotton and Other Field Crops in the Lower Rio Grande Valley, FARM Assistance Focus 2013-4, December 2013; Department of Agricultural Economics, Texas A&M AgriLife Extension, Texas A&M University System.

Exhibit 1.2

Irrigation	Pack-Out	10-Ye	Cumulative 10-Yr		
Method Scenario	Scenario	Total Cash Receipts	Total Cash Costs	Net Cash Farm Income	Cash Flow/Ac
Flood	High	\$3,330	\$2,200	\$1,130	\$12,040
[Average	3,010	2,200	810	8,550
	Low	2,600	2,200	400	4,220
NBF	High	\$3,970	\$2,160	\$1,810	\$19,180
	Average	3,530	2,160	1,360	14,460
	Low	3,440	2,160	1,280	13,560
Drip	High	\$3,520	\$2,280	\$1,240	\$13,170
	Average	3,350	2,280	1,070	11,360
	Low	3,160	2,280	880	9,330
Micro-jet	High	\$3,650	\$2,310	\$1,330	\$14,160
	Average	3,600	2,310	1,290	13,700
	Low	3,390	2,310	1,080	11,490

Valley, FARM Assistance Focus 2013-5, December 2013; Department of Agricultural Economics, Texas A&M AgriLife Extension, Texas A&M University System.

Border Flood in Citrus Improves Pack-Out, Raises NCFI

Adapting traditional flood irrigation in citrus to "narrow border flood" (NBF) substantially improves pack-out percentages and yields and thus net cash farm income, according to Young's analysis of

data collected for Texas AWE by Dr. Shad Nelson and Dr. Juan Enciso over eight growing seasons for Ruby Red grapefruit production (FARM Assistance Focus 2013-5).

In NBF, raised berms channel water faster down rows and underneath the tree canopy. Because NBF irrigation applies water at a faster rate, it more adequately targets the root zone of the trees and retains fertilizer within that target zone. The result is higher yields of better quality, substantially enhancing net farm cash income. NBF uses one-third less water than traditional large-pan flood irrigation and requires minimal investment in equipment.

As indicated in Exhibit 1.2, the data conclusively show that NBF irrigation produces the highest net cash farm income (NCFI) for citrus growers in the Lower Rio Grande Valley. Young's analysis puts the projected 10-year average annual NCFI for border flood at \$1,360/acre, almost 68 percent higher than the projected NCFI for flood irrigation.

Border flood NCIF also is higher than drip, by more than 27 percent, and higher than micro-jet, by more than 5 percent.

According to Young's analysis, NBF's cash advantage over flood comes from its higher yields and fresh pack-out ratios; its advantage over drip and micro-jet are due to lower equipment costs.

The three economic analyses are provided in Appendix A to this report. The reports reflect results of the economic analyses completed by FARM Assistance specialists in 2013 for four AWE cooperators involving three whole-farm and 13 demonstration sites. Those specific results are presented in Section 5 of this report.

Citrus Center Refines Proven Strategies to Achieve Further Water Savings

Building on demonstrated successes in citrus irrigation, Dr. Shad Nelson and the Citrus Center focused in 2013 on establishing new field sites to demonstrate strategies and technologies for further reducing water use while maintaining fruit yield, quality, and shape under drought and other water stress conditions.

Impressive results already are evident with "partial root-zone drying" (PRD). In this practice, irrigation occurs one week on one side of selected trees and on the other side the following week. The theory is that when irrigations are alternated so that only one half of the tree is irrigated at a time, the tree will respond with increased stomatal closure and preserve water as the roots sense water stress on one side. First-year data from the new PRD site show up to 40 percent water savings with PRD compared to conventional dual-line drip and micro-jet sprinkler spray irrigation system configurations used in citrus grove practices without compromising fruit yield and quality.

The Center also set up a new site that will be used to demonstrate variations on narrow border flood irrigation, including "trench furrow flood" (TFF). This practices entails cutting a trench on each side of the tree along the outer drip line of the tree in order to even more precisely direct the irrigation. Water runs down the length of the trench to the end of the row until the trench is full of water and then percolates into the soil from the trench.

Groves of mature trees accustomed to being flood irrigated may be more readily adaptable to TFF. In mature groves, changing from traditional flood to narrow border flood irrigation can be stressful on tree roots that reside near the drip line of the outer tree canopy.

As the field site is fully established in 2014, a variety of irrigation options will be evaluated, including a PRD scenario in which irrigations are alternated between the trench on one side of the tree and the trench on the other.

Full details on PRD, TFF, and other Citrus Center projects are provided in Section 4 of this report.

LEVERAGING RESOURCES TO IMPLEMENT NEW IRRIGATION EFFICIENCY PROJECTS

In FY 2013, Texas AWE moved beyond demonstrations and analyses toward implementation by leveraging its resources to support other regional projects focused on agricultural water conservation. Texas AWE activities have helped attract federal funding for two major projects aimed at implementing results of demonstration studies:

• The U.S. Department of Agriculture–Natural Resources Conservation Service awarded a \$232,552 grant for "Developing Irrigation Management Strategies Under Drought Conditions in Texas." The project is led by Texas AWE partners Dr. Juan Enciso with the Texas A&M AgriLife Research and Extension Center in Weslaco and Dr. Shad Nelson with Texas A&M University–Kingsville Citrus Center and has been designed to continue Texas AWE core activities related to irrigation scheduling and management.

The project is focused on enhancing mechanisms to guide producers in scheduling irrigations at optimum times and in precise volumes, i.e., when the plants need water and in the amount of water needed. The grant will be used to develop guidelines for managing irrigation under drought conditions and computer programs for linking weather stations with irrigation scheduling.

• The U.S. Bureau of Reclamation awarded a \$155,000 WaterSMART grant to the Rio Grande Regional Water Authority (RGRWA) for the Surge Valve Cooperative (SVC), a regional agricultural water conservation effort receiving major support from Texas AWE and its partners. The project is a direct result of Dr. Juan Enciso's research for Texas AWE on the substantial water savings that can be achieved by using surge valves in furrow irrigation. SVC is focused on putting surge valves in Valley fields by significantly subsidizing the cost. Participating growers pay only \$300 for a valve and controller; in return, they must participate in a half-day training workshop and document their water use with the valves. The information they provide will expand considerably the database on surge valve efficiencies in the Valley collected through the Texas AWE demonstration studies.

These projects are described in greater detail in Section 2 of this report.

ENHANCED SERVICES AT THE RIO GRANDE CENTER & HID

The Rio Grande Center for Ag Water Efficiency ramped up the number and kind of activities in 2013.

- The Center hosted a series of workshops for producers in surge irrigation, in support of the Surge Valve Cooperative. In 2013, participants at Center workshops included personnel from other districts and governmental agencies, such as the Rio Grande Watermaster, Texas Water Development Board, U.S. Bureau of Reclamation, USDA, and Texas Soil and Water Conservation Board.
- Texas AWE calibrated some 50 meters for three other irrigation districts in the region, installed and repaired meters for two additional districts, repaired meters for two growers, and verified open channel meters in an irrigation district and even one municipal water district.
- The Center provided space for the latest weather station in the Valley-wide on-line South Texas Weather Network sponsored by Texas A&M AgriLife Research Center District 12. Network data – available at http://southtexasweather.tamu.edu – provide growers with a variety of information for more effectively managing irrigation, including crop evapotranspiration data.

Also, as part of its ongoing operational enhancements, the Harlingen Irrigation District continued to expand use of its geographical information system (GIS) to better manage the district as a whole, especially its water accounting process. Thanks to the system, canal riders always have up-to-date information on water orders and canal conditions. This enables them to police water sales throughout the District, ensuring growers are applying water to the correct parcel and buying the proper amount of water for each parcel.

For example, the GIS system has aided in identifying fraud and inaccuracies in water orders. Our canal riders are provided with new water tickets on an almost daily basis and are able to check the ordered water against our District map to ensure the ordered water is associated correctly with the land (accounts) to which the water is being applied. In 2013, the District added a new code to our water accounting system so that the riders are alerted to any problems with a water ticket. The

ordered acre amount is compared to the net taxable acreage for the parcel of land. If the amount of water ordered varies from this acreage by more than 10 percent, the accounting software color codes the order: green signifies the order is less than 90 percent of the taxable acreage while red signifies the order is more than 110 percent, as shown in Exhibit 1.3. The canal rider then can compare the water order to the GIS map and determine the nature of the problem. This capability saves our riders a considerable amount of time, especially in the busy irrigation season.

Ticket Re-Print

Re-Print 05/28/14 4:30 PM

Property ID/ Owner ID	Property Description/ Owner Name	Delivery/ Crop	Ordered/ Delivered	Rate	Amount
0001-0135-0000-01	ORIGINAL 54.90	Gravity	48.000	9.00	\$432.00
006529	Abundant Life Christian	Cotton	54.140	<=PropNet	\$152.00
0028-0009-0000-02	BRIGGS & COLEMAN E 11.93/W 22.39	Gravity	6.000	9.00	\$54.00
001173	Alvarez:Ysrael	Cotton	10.570	<=PropNet	φ51.00
0045-0007-0000-02	SURVEY 49 E-4.25	Gravity	3.000	9.00	\$27.00
001498	Olivarez:Juan	Cotton	4.110	<=PropNet	φ27.00
0045-0007-0000-02	SURVEY 49 E-4.25	Gravity	1.000	9.00	\$9.00
001498	Olivarez:Juan	Cotton	4.110	<=PropNet	φ7.00
0045-0007-0000-06	SURVEY 49 2.00 Prior Owner: Juan O	Gravity	1.300	9.00	\$11.70
007529	Olivarez:James D.	Cotton	2.000	<=PropNet	411110
0045-0012-0000-01	SURVEY 49 N.W. 5.00	Gravity	4.000	9.00	\$36.00
005933	Juarez:Juanita	Cotton	4.850	<=PropNet	
0045-0012-0000-02	SURVEY 49 N.E. 5.00 Pt. Blk 12	Gravity	3.000	9.00	\$27.00
005934	Del Rio;Eva	Cotton	4.850	<=PropNet	+=++=+
0045-0012-0000-04	SURVEY 49 S.E. 5.00	Gravity	5.000	9.00	\$45.00
006232	Olivarez:Pamela J.	Cotton			
0045-0013-0000-01	SURVEY 49 N.W. 5.00	Gravity	5,500	9.00	\$49.50
005935	Olivarez:Juan Jr.	Cotton	4,900	<=PropNet	
0045-0013-0000-02	SURVEY 49 N.E. 5.00	Gravity	4.000	9.00	\$36.00
007778	Castillo:Santos	Cotton	4.670	<=PropNet	
0045-0013-0000-03	SURVEY 49 S.W. 5.00	Gravity	4.000	9.00	\$36.00
005936	Garza:Julia	Cotton	4.900	<=PropNet	
0045-0013-0000-04	SURVEY 49 S.E. 5.00	Gravity	4.000	9.00	\$36.00
005930	Garcia:Delia O	Cotton	4.680	<=PropNet	
0045-0017-0000-02	SURVEY 49 7.00	Gravity	7.000	9.00	\$63.00
000251	Kidd:Comer	Cotton			
0045-0017-0000-04	SURVEY 49 3.50 BLK. 17 SUR. 49	Gravity	3.500	9.00	\$31.50
000251	Kidd;Comer	Cotton			
	Page Totals	_	99,300		\$893.70

Exhibit 1.3: Color-Coded Water Tickets Flag Potential Problems

Page 1 of

2

Canal Rider's Copy

But GIS capabilities mean much more than monitoring and managing current water deliveries. District maps are constantly being updated by HID's GIS tech, allowing for precise accounting of water use.

In 2013 HID used its accounting software to run a report comparing ordered irrigation acres to net taxable acres and found that approximately 30 percent of the taxable acres in the District had not had water ordered on them in the past year. Using the GIS system, we created a map of these acres that allowed us to visually identify their locations. In most cases, the non-irrigated lands had been

taken out of production in recent years and converted to wildlife management areas. However, some were small parcels that had been overlooked when water orders were placed. We alerted both the growers and the water ticket clerks to the property locations, ensuring that correct ordering of water amounts in the future.

Proper accounting of irrigated properties is important in the Rio Grande Valley, especially in a drought. If for some reason the District is forced to allocate water, properties that have not been irrigated in the past two years run the risk of not receiving an allocation. The GIS system and the maps created based on our water accounting data have been very useful in ensuring that all properties located in the District receive the irrigation water to which they are entitled and that our growers do not suffer because of an accounting mistake.

2013 BLUE LEGACY AWARD HONORS HID & TEXAS AWE WATER CONSERVATION EFFORTS

In December 2013, the Harlingen Irrigation District was honored with the Blue Legacy Award for its work on the Texas Project for Ag Water Efficiency. The award is bestowed by the Texas Water Conservation Advisory Council as a way to showcase agricultural producers as effective caretakers of water resources and to honor those groups whose practices enhance conservation of water while maintaining or improving profitability.

The Council cited the District as "a leader in their community for conservation outreach," [spreading] "the news of their successful projects including presentations within the state and around the country. Through information sharing and the careful collection of its own data, the Harlingen Irrigation District – Cameron County No. 1 hopes to continue to develop and be recognized for their cutting edge technologies in water conservation."

Section 2: Leveraging Texas Awe Resources

Juan Enciso, PhD, Texas A&M AgriLife Research and Extension Center, Weslaco Linda Fernandez, WaterPR Tom McLemore, Harlingen Irrigation District Shad D. Nelson, PhD, Texas A&M University-Kingsville, Citrus Center

In FY 2013, Texas AWE moved beyond demonstrations and analyses toward implementation by leveraging its resources to support other regional projects focused on agricultural water conservation. Texas AWE activities have helped attract federal funding for two major projects aimed at implementing results of demonstration studies: (1) a USDA-NRCS grant for irrigation scheduling and management and (2) a Bureau of Reclamation grant to put water-saving surge valves to work in Valley fields.

TEXAS A&M GRANT FOR IRRIGATION SCHEDULING TOOLS

The U.S. Department of Agriculture–Natural Resources Conservation Service awarded a \$232,552 grant for "Developing Irrigation Management Strategies Under Drought Conditions in Texas." The project is led by Texas AWE partners Dr. Juan Enciso, Texas A&M AgriLife Research and Extension Center in Weslaco, and Dr. Shad Nelson, Texas A&M University–Kingsville Citrus Center. A major goal is to continue Texas AWE core activities related to irrigation scheduling and management.

The project is focused on enhancing mechanisms to guide producers in scheduling irrigations at optimum times and in precise volumes, i.e., when the plants need water and in the amount of water needed. The grant will be used to develop guidelines for managing irrigation under drought conditions and computer programs for linking weather stations with irrigation scheduling.

Important data collection for this work is supported by another grant acquired by Texas A&M University-Kingsville. The "STEP UP to USDA Career Success" grant managed by Dr. Shad Nelson is covering some \$45,000 of the cost for the soil moisture sensing equipment as well as funding work on the project by a graduate student pursuing a master of science degree in plants and soils.

The project components supporting AWE objectives include:

• Developing irrigation guidelines for sugarcane, citrus, corn, cotton, onions, cabbage, and watermelon, as well as for pastures in the Lower Rio Grande Valley. The guidelines will encompass when and how much to water these crops under both full irrigation scenarios and in limited water supply situations. In addition, irrigation priorities will be determined for these crops according to profitability and water-use efficiency. This will allow growers in drought situations with reduced irrigations to better allocate available water based on critical crop growing stages.

• Enhancing the existing weather station network to provide an Internet-based computer program for efficient irrigation management. The existing network has been expanded from three to five to provide more site-specific data; new additions in FY 2013 include stations at the Rio Grande Center for Ag Water Efficiency

and in Rio Grande City.

Each weather station has sensors that measure solar radiation, temperature, relative humidity, wind speed and direction, and other factors that correlate to water use in crops; data are reported on an hourly and daily basis. Plans also call for placing throughout the region soil moisture sensors that will use remote sensing technology to transmit data. Growers can access this information via the Internet at

http://southtexasweather.tamu.edu/ to better determine precise water needs for their crops.

Field days and workshops for growers will be held on the use of the weather station network and remote soil moisture sensors.



New weather station installed May 2013 at the Rio Grande Center.

RGRWA GRANT SUBSIDIZES SURGE VALVES

The U.S. Bureau of Reclamation awarded a \$155,000 WaterSMART grant to the Surge Valve Cooperative (SVC), a regional agricultural water conservation effort managed by the Rio Grande Regional Water Authority (RGRWA) with major support from Texas AWE and its partners. The project is a direct result of Dr. Juan Enciso's research for Texas AWE on the substantial water savings that can be achieved by using surge valves in furrow irrigation.

The sticking point for widespread adoption of surge has been economic: given the current low cost of water in the Lower Rio Grande Valley, there has been little financial incentive for growers to invest \$2,000 in surge valve technology.

With the BOR funding, SVC is significantly subsidizing the cost of each surge valve. Participating growers pay only \$300 for a valve and controller; in return, they must participate in half-day training workshop and document their water use with the valves. The information they provide will expand considerably the database on surge valve efficiencies in the Valley collected through the Texas AWE demonstration studies.

Cooperators also are providing important peer-to-peer information throughout the agricultural community, helping kick-start the broad scale practice of surge irrigation across the Lower Rio Grande Valley.

As part of the 50/50 match requirements, Texas AWE is providing a range of professional and support services as in-kind support:

- Training and technical assistance from Dr. Juan Enciso, Texas A&M AgriLife Research and Extension Center, Weslaco;
- Administrative services by Harlingen Irrigation District;
- Workshop facilities at HID's Rio Grande Center for Ag Water Efficiency; and
- Outreach by WaterPR to publicize the program.

In FY 2013, Texas AWE coordinated and conducted two training workshops for SVC cooperators, on September 17 and 18, at the Rio Grande Center for Ag Water Efficiency.



Left: Cooperators learn how to program the surge valve controller. Below: Dr. Juan Enciso at the November Surge Valve Field Day.



SVC also has received valuable support and assistance from the Texas A&M AgriLife Research Center in Weslaco, which provided facilities for and promoted two Surge Valve Field Days, on September 13 and November 14. Special thanks go to Extension staff Brad Cowan, Enrique Perez, Dr. Juan Anciso, Ashley Gregory, Rod Santa Ana, and South District Extension Administrator Ruben Saldaña. Field day activities included live demonstrations of the surge valve presented by Texas AWE research partner Juan Enciso and Tom McLemore, and a grower testimony on practical applications and use of surge valves. Local media coverage of the event – including a KRGV-TV news segment that aired on October 25 – generated additional positive publicity for the Coop. In FY 2013, 28 surge valves were provided to 14 growers for use on a variety of crops: cotton, grain sorghum, corn, sugarcane, and vegetables. Additional cooperators have joined in FY 2014 and SVC activities are continuing through the year.



Section 3: Education & Outreach on Texas AWE

Linda Fernandez, Karen Ford, and Johanna Arendt, WaterPR

In 2013, Texas AWE's communications and outreach consultant WaterPR expanded efforts begun the previous year to convey information about project results to ag producers, irrigation districts, relevant commodity groups and governmental agencies, and regional and state policy makers. The goal of all outreach activities has been to promote easy-to-implement, low-cost water efficiency and conservation strategies for both growers and districts that the project has demonstrated and proven in the field.

Major additions to the outreach and education tool kit included:

- A reformulated attention-grabbing newsletter the *TexasAWE Reporter* with updates on Texas AWE findings and related programs and events. The newsletter is produced semiannually and mailed to an extensive list of producers and other interested parties; issues were published in Summer 2013 and Winter 2014.
- A new "on-farm" educational fact sheet (*Narrow Border Flood for Citrus: Saving Water While Improving Yields and Net Cash Farm Income*) and two "in-district" fact sheets (*Automated Irrigation Gates: Maximizing Water Delivery While Reducing Water Loss* and *Telemetry & SCADA: Information Technology Takes Auto-Gates to Next Level of Efficiency*).
- Closed captioning of all Texas AWE videos produced in FY 2012, making them accessible to a broader audience.

And, of course, all this material – plus research monographs by Texas AWE partners – are posted to TexasAWE.org along with relevant events, news clips on irrigation technologies, and other pertinent material. Printed copies of the *TexasAWE Reporter* and all fact sheets are distributed at conferences, workshops, and other events.

WaterPR also continues to coordinate Texas AWE exhibit space at relevant events, often staffing booths, and regularly promotes Texas AWE among the media.

But the biggest outreach efforts for Texas AWE in 2013 (and still continuing through 2014) involve supporting the new partnerships that have developed to implement Texas AWE objectives. Chief among these is the Surge Valve Cooperative (SVC), which was awarded a U.S. Bureau of Reclamation WaterSMART grant in early FY 2013, as the 2012 Annual Report was submitted. The Executive Summary of the grant application (written by WaterPR) was included in that report. Details on the implementation of the SVC are provided in Section 2 of this report.

WaterPR regularly posts SVC information to the AWE and RGRWA websites and the AWE Facebook page and has worked with HID to organize SVC training workshops throughout the Valley. Images of the flyer, poster, and infosheet created for the SVC are included in exhibit 3.1. The exhibit provides a full overview of education and outreach materials and activities developed during the 2013 grant year based on key outreach strategies designed and executed by WaterPR in partnership with the Harlingen Irrigation District and its Texas A&M partners in Texas AWE.

These partners have co-authored and reviewed fact sheets and newsletters and presented at workshops. They also have undertaken their own outreach and education efforts in the academic realm and in the media, as noted in other sections of this report. WaterPR thanks the entire Texas AWE team as well as the staff of the Harlingen Irrigation District for their invaluable assistance in spreading the good news of Texas AWE.

A compact disc enclosed with this Annual Report provides high-resolution files for all education and outreach materials developed in FY 2013.

Exhibit 3.1: Education & Outreach Activities & Results

COMMUNICATION TOOLS & MATERIALS

Texas AWE Reporter newsletter launched in 2013 to provide updates on Texas AWE findings, promote conservation programs and events for producers, report on project news, and allow producers to share their experiences with water conservation practices. Issues were published in Summer 2013 and Winter 2014.

TEX	AS AWE REPORTER		AS AWE REPORTER
IN THIS ISSUE SUICE VALVE COOPELATIVE DELIVER OUR WATER NOW WATER NOW WATER NOW WATER NOW WATER NOW REACTION RE	<section-header><section-header><section-header><section-header><section-header><section-header><section-header><section-header></section-header></section-header></section-header></section-header></section-header></section-header></section-header></section-header>	IN THIS ISSUE SURGE IN COTTON UPS PROFITS IN INTROVES NACCOUT INTROVES NACCOUT INTROVES NACCOUT INTROVES NACCOUT INTROVES NACCOUT SURGE VIEWES PRODUCES SOFTLIAHT: TOMMY BRAFFORD GAYS REPORT: THE VALUE OF WITER	<section-header><section-header><section-header><section-header><section-header></section-header></section-header></section-header></section-header></section-header>
In time Insight in Affahr History i Angel at all according in the language inget the long and the language and the Tane Walk Description of the language Affahr	Control 10 10 12 Strength agenting in the lower Roo Grade Vialy was and strength agenting agen	The Rumer Register for Register Defenses of Register Defenses of Register Defenses of Register Defenses Register Defenses Register Defenses	Water B12 / O B12 / O

AWEsome FACTS series continued with three new factsheets about on-farm and in-district practices:

- Narrow Border Flood for Citrus: Saving Water • While Improving Yields and Net Cash Farm Income, co-authored by Shad Nelson, Mac Young, Steven Klose and Juan Enciso; and
- Automated Irrigation Gates: Maximizing Water Delivery While Reducing Water Loss, and Telemetry & SCADA: Information Technology Takes Auto-Gates to Next Level of Efficiency, by Dr. Al Blair with WaterPR.



Narrow-Border Flood for Citrus: Saving Water While Improving Yields and Net Cash Farm Income

Narow-border flood (NEF) irrigation of citrus oschards can save one-third the water used by traditional large-pan flood irrigation with negligible investment in equipment yet with higher yields of better quality, substantially enhancing net farm cash income.

NBF also works in other laser-leveled orchards, including a any personial fruit or rait trees such as pecan, where flood irrigation is a common practice.

SUMMARY For citrus, surface arightion makes up the difference between the 24 inclues of min received on average during a growing search and the 46 inclues of watermeeded to mise a good crop. Tra dironally growers have used large-part flood ingation, a method that floods the entrie grows with about site inclues of water, with four to eight separate inightion events per year.

Texas AWE researchess compared the amount of water used by traditional large-pan flood, NEF, microjet sprinkler spray, and single and dual line drip irrigation

And appears in unitable any angunous easy-to-implement alleman the for chang powers can end an easy-to-implement alleman the for chang powers can end young a tadional flood ingoins. Growers using NEP bears there the 43-bach user requirement, every other highlion method analyzed exceeded this crop equipation. The flow each host 35 peakent of the water sequites for that dioxal large pan flood if applied uniformly throughout 5 cml Flows of the growes, this stategy could conserve up to 49,000 acre-feet of water a year.





Modifying Traditional Citrus Irrigation Method Reduces Water Use by One-Third

		ster Applied		Water Savings over Large-Pan Flood		
Irrigation Method	Min – Max	Average	hches/Acre	AF/Acre	Potential Industry Wide	
Large-Pan Flood	60 - 66	62				
Microjet Sprinkler Spray	48 - 56	51	11	0.94	26,200 AFAjr	
Single & Dual Line Drip	48 - 50	48	14	1.18	33.000 AFA/r	
Narrow-Border Flood	40 - 44	41	21	1.75	49,000 AFA/T	

TexasAWE.org



Automated Irrigation Gates: Maximizing Water Delivery While Reducing Water Loss

FEATURES & BENEFITS Stafface water insigntion distincts can se date delivery losses and improve their efficiencies by a dopting some low-cost techniques for automating system operations.

A good place to start is right at the gate

As part of the Tkus Project for Ag Wher Efficiency, the Hanhgen length to Diricit developed and tested in own prototype arcogram length of the Structure and Statuting pub-hutten control. The efficiencies uses intrustiding Apparent harto-gain use contachably sustrix to opente and provided we contachably sustrix to opente and provided we contachably sustrix to opente and provided we contachably sustrix to nonrankly change the conjunal harvy wooden gates.

Since then, HID has replaced in manual gates with 37 automated gates, ill contrast-make and installed by district staff. The ano-gate design uses availably rankibs, of the barbler components for a surprising low cost of 33, 300 per gate finchishing automation and costrollers). Adding the fill complement of supervision gates of the staff of

As an added value, the time and costs for the district to build and install its own automated gate system qualified as a "local match" for cost-slaring grants from the Texas Water Development Board and the U.S. Buseau of Reclamation.

Detaile disstructions for the gates, along with parts lists, drawings, and other supporting information, are posted at TexasAWE org. HID's auto-gate plans and specifications have been a dopted by El Paro Inrigition District and Lower Colorado River Authority for use in their conveyance systems.

TECHNICAL DETAILS The primary sub-assemblies of the auto-gate system are the gate assembly itself and the actuator, including motor and controls for raining and lowering the gate. In addition, each gate requires a set of controls, more than one set of controls can be incorporated in

The gate is constructed of 3/8-inch a huminum plate, neinforced horizontally with 2-inch a 2-inch alarminum angles bolked to the plate with 1/2-inch stainless steel bolks. The gate can slide smoothly up and down within



IN-DISTRICT



the aluminum frame using a bearing surface and seal provided by ultra legh molecular weight (UHMW) plastic strips.

The actuator — the machanism that moves the gate up and down, — is a 12-wold DC off the shelf device similar to those use of device of the shelf device similar to those use of device the same statism of the shell with the state of the shell with the state of the shell with the shell be state in the shear a shear the shell making it well suite to inside the movement of canal gates.

TexosAWE.org

Telemetry & SCADA: Information Technology Takes

A

AG WATER EFFICIENCY

TexasAWE.org

FEATURES & BENEFITS Surface water inigation disticts can nedace delivery losses and improve their efficiencies by a dopting some low-cost tech-niques for automating system operations.

Automated gates are the first step; the next is networking those and other data points into a companientie information system that all outs for anal-time monitoring of caral conditions and rapid response to changing conditions.

The keys to this system are telemetry (automatic measurement and transmission of data from sentote sources by uine or rado or other similar means) and SCADA (supervisory control and data acquisition).

As part of the Theas Project for Ag Water Efficiency, the Hamingen Inight on District has networked its pumps, successing the start of the theorem and the theorem and the start of the theorem and the start of the

HID's networked system also can compute the volume of water delivered to each individual farm, readily enabling an HD's networked system also can compute the volume of water delivered to exclusive deal flag. Other enhancements in the finance could include notifying diametes when their integration cycles are complete or suffers tail watersanches is commanded and the soft of the soft of the soft of the soft integration cycles are complete or suffers tail watersanches is commanded and the soft of the soft of the soft of the soft monitoring at it can also will be brought into the system

IN-DISTRICT AWESOME FACT

Auto-Gates to Next Level of Efficiency

TECHNICAL DETAILS Because intra for districts typically employ where they units in mores anas, units not only have to parform their intended function of gathesing and transmitting data, but also must be constructed to not allemant we power sources and sum we indement weather conditions.

The major components of a telemetry unit are

board Electronic circuits to mad signals and tarm mit data. HID "piggy backed" a m do transmitter on to the revenes s is do 27 "single-board compute" (e.g. minitocomputer complete with micropacesson memory and input / output factures on a single circuit chong). This space-source globels configures madings from water-level series and then transmits them to the second the coefficient configures. to the central data collection system

Detailed instructions and schematics for building a low-cost memote telemetry unit are available online at TexasAWE.org Click on "Resources," then on "Technical Reports & Specs."



TexasAWE.org



TexasAWE.org: this dedicated website, launched in FY 2012, is continually updated with current news articles, summaries of scientific studies, and information about upcoming events.

From March 1, 2013, to February 28, 2014, Texasawe.org was visited by 866 individuals with a total of 4,505 page views. This is almost three times the number of page views the site received in the October 2012 – February 2013 period reported on in the last annual report.

Visitors came to the site primarily from the United States, but Google Analytics shows that viewers also came from India, Canada, Ukraine, Egypt, Mexico, Australia, and Uganda. Videos: Closed captioning was added to the entire video series on TexasAWE.org.

Powerpoint template, fact slides, graphics and talking points tailored for specific events and presentations.

Infosheet, flyer, and poster for the Surge Valve Cooperative.

"Surge Valve Cooperative" Offers Water-Saving Tool at a Dirt-Cheap Price

With irrigation water in tight supply these days, smart growers are looking for cost-effective ways to make every drop count.

It's time to look to the Surge Valve Cooperative.

The Cooperative is a new initiative of the Rio Grande Regional Water Authority (RGRWA) aimed at putting surge valves to work in the Lower Rio Grande Valley. The Authority was intrigued by the results of field demonstrations conducted by the Texas Project for A g Water Efficiency (Texas A WE) showing that the use of surge valves in furrow irrigation can reduce water consumption by as much as 52 percent.

Texas AWE is developed and managed by the Harlingen Irrigation District (HID) with grant funds from the Texas Water Development Board.

furre of Water (in acre-in Furrow <u>30.68</u> 19.7 Surge v.Furrow La nches) Surge 14.64 13.48 ".3 Savings witt Surge Sugarcane (2005) 30.68 Cotton (2005) 19.53 Seed Corn (2007) 23.95 Cotton (2010) 18 52% 31% 17.31 14 28% 22%

Growing sugarcane in the Lower Rio Grande Valley uses some 252,000 AF of water per year, and irrigated cotton about 111,000 AF/yr. Based on Texas AWE findings, using surge valves to irrigate these crops could save around 110,000 acre-feet of water per year in the region, an amount equal to about 40 percent of current municipal demand.

The possibility of such impressive water savings is thwarted by cost. Each surge valve costs about \$2,000, making this equipment economically unfeasible for most producers in the region.



Surge Valve Co-op to the Rescue

The RGRWA has just been awarded a WaterSMART grant from the U.S. Bureau of Reclamation that will offset the cost of surge valves for up to 32 volunteer cooperators in an extended demonstration of the technology.

Co operators will receive up to two surge valves, enabling irrigation of about 50 acresper valve, in return for an initial payment of \$350 each. To receive the valves at this discounted price, cooperators must register for the project and attend a two to three hour training session conducted by Texas AWE staff on how to use the equipment for maximum irrigation efficiency.

Once surge valves are in operation, water use must be measured during actual irrigation. Texas A &M specialists will choose several cooperators for follow up evaluations. Cooperators who participate in a final wrap-up meeting about field experiences, common issues, and problems will receive a \$50 rebate on each valve—bringing total valve cost down to \$300 each.

Surge valve workshops and field days will be scheduled throughout fall 2013 and early 2014, at various local sin the Rio Grande Valley. Training dates, times, and locations can be found on the ites below.

Registrations for the Surge Valve Cooperative will be taken on a first-come, first-served basis Registration forms are available online at www.RGRWA.org and www.TexasAWE.org.

Questions? Call Heather Stock with Harlingen rrigation District at 956-423-7015



FAE



Why Are These Valley Growers Smiling? They Just Got a Water-Thrifty Tool at a Dirt-Cheap Price!

.

What's not to like about getting a \$2,000 irrigation tool for only \$300, especially when that tool can produce water savings of up to \$2 percent plus more efficiently deliver fertilizer?

Come find out more at the Surge Valve Field Day, Thursday, Nov. 14, 10 am to 12 noon, at the Texas A&M AgriLife Research Annex Farm, 9584 Mile 2 W in Mercedes.

If you like what you learn, sign up for the Surge Valve Coop, and get a \$2,000 surge valve and controller for only \$300.

Crop (Date)	ter Saving: Volume of Wat (in acre-	Savings with		
	Furrow	Surge	- Berge	
Sugarcane (2005)	30.68	14.64	52%	
Cotton (2005)	19.53	13.48	31%	
Seed Com (2007)	23.95	17.31	28%	
Cotton (2010)	18	14	22%	

RGRWA

AG WATER EFFICIENCY

Here's how the Coop works:


- You receive up to two surge valves for an initial payment of \$350 each; You attend a half-day training session on
- You attend a nait-day training session on how to use the equipment for maximum irrigation efficiency; and You meter and record your water use during actual irrigation in 2014 and turn in your results.

Cooperators who participate in a final wrap-up meeting about field experiences receive a \$50 rebate per valve, bringing total valve cost down to \$300 each

Registration forms are available online at www.RGRWA.org and www.TexasAWE.org or call Heather Stock , 956.423.7015.

The Surge Volve Coop is made possible by a grant from the U.S. Bureau of Reclamation to the Rio Grande Regional Water Authority and is supported by the Tense Project for Ag Water Efficiency.





They just got a handy irrigation tool at a dirt-cheap price!

WHAT'S NOT TO LIKE about getting a \$2,000 water- and labor-saving device for only \$300? Especially when it can deliver water savings of up to 52 percent, plus more efficiently deliver fertilizer and cut down on labor costs too.

With irrigation water in tight supply these days, smart growers are looking for cost-effective ways to make every drop count.

The Surge Valve Cooperative (SVC) can help.

SVC is an initiative of the Rio Grande Regional Water Authority (RGRWA) aimed at putting surge valves to work in the Lower Rio Grande Valley through a grant from the U.S. Bureau of Reclamation.

Field demonstrations and results from the Texas Project for Ag Water Efficiency (Texas AWE) have shown that the use of surge valves in furrow irrigation can reduce water consumption by as much as 52 percent.

Crop (Date)	Volume of Wa (in acre	Savings with Surge	
	Furrow	Surge	
Sugarcane (2005)	30.68	14.64	52%
Cotton (2005)	19.53	13.48	31%
Seed Corn (2007)	23.95	17.31	28%
Cotton (2010)	18	14	22%

Source: Texas Project for Ag Water Efficiency





Here's how the SV Coop works:

- Growers can receive up to two surge valves for an initial payment of \$350 each;
- Growers must attend a half-day training session on how to use the equipment for maximum irrigation efficiency; and
- Growers must record water use during actual irrigation in 2014 and report results.

Cooperators who participate in a final wrap-up meeting about field experiences in the fall of 2014 will receive a \$50 rebate per surge valve, bringing total valve cost down to \$300 each.

Surge valve workshops and field days have been held throughout fall 2013 and will be scheduled in early 2014 at various locales in the Rio Grande Valley. Training dates, times and locations can be found on the websites below.

Registration forms for the SVC are available online at www.RGRWA.org and www.TexasAWE.org, or call Heather Stock at 956-423-7015.



TRAINING & OUTREACH @ THE RIO GRANDE CENTER FOR AWE







The Rio Grande Center for Ag Water Efficiency experienced a busy 2013. HID verified and calibrated some 50 meters for other districts throughout the Valley and consulted on meter installations and verified open channel meters in Rancho Vallejo MUD and Delta Lake irrigation Distinct. The Center also hosted two Surge Valve Coop workshops in the fall of 2013 and is providing space for a new Texas A&M Extension weather station.



PRESENTATIONS & EVENT OUTREACH

The HID AWE team presented project findings at several water conservation and policy venues:

Texas Ag Water Forum, Austin, February 25, 2013. Wayne Halbert and Tom McLemore presented on Texas AWE results to date and distributed materials from the AWE booth.

Rio Grande Basin Initiative San Antonio, April 16, 2013. Texas AWE partners reported to the final meeting on results of project demonstrations that had enjoyed cooperation with and support from RGBI researchers.



Law of the Rio Grande Santa Fe, New Mexico, April 24-26, 2013. Wayne presented showcased Texas AWE videos and water conservation techniques being promoted by Texas AWE.



Texas Produce Convention, San Antonio, August 7-9, 2013. Tom, supported by project videos, presented on Texas AWE findings during a panel focused on water issues for agriculture.

Texas Water Conservation Association conference, San Antonio, October 23-25, 2013. WaterPR staffed the AWE information booth.

Texas Plant Protection Conference, Bryan December 10-11,2013. Members of the Texas AWE team highlightedaccomplishments and promoted the Surge Valve Coop.

Irrigation Leader's 2nd Annual Operations and Management workshop, Phoenix, Arizona, February **12-13**, **2014.** Tom presented on water conservation efforts in Texas. The workshop was attended by more than 70 irrigation district managers and board members.




Promoting the Surge Valve Coop was a main focus of Texas AWE in 2013. SVC workshops were held on September 17 and 18 at the Rio Grande Center for AWE. The Texas A&M Extension Center annex in Mercedes also hosted two surge valve field days that attracted more than 20 growers. The field days included live surge valve demonstrations and prompted a news story by KRGV-TV Channel 5 as well as a radio interview on the local country station, KTEX.

AWARDS & RECOGNITIONS

Irrigation Leader magazine featured Wayne Halbert and his work with HID as the cover story for the June 2013 issue. Topics included district operations, the Texas Project for Ag Water Efficiency, and the Valley Water District Managers Association. The issue also included several articles on irrigation issues in the Lower Rio Grande Valley.

In late 2013, the Harlingen Irrigation District was honored by the Texas Water Conservation Advisory Council with the Blue Legacy Award for Agriculture for its work on the Texas Project for Ag Water Efficiency. In December Tom McLemore traveled to Amarillo to receive the award at the annual Texas Commodity Symposium. The Blue Legacy Award is intended to showcase agricultural producers as effective caretakers of water resources;



through it, the Council honors these groups whose practices enhance conservation of water while maintaining or improving profitability.

Following is the Council's announcement of the award:

"The Council would like to recognize the **Harlingen Irrigation District** – **Cameron County No. 1** for the Texas Project for Ag Water Efficiency (Texas AWE). Throughout the past eight years, the district has employed several technologies focused on water conservation including automated gates, telemetry, and supervisory control and data acquisition (SCADA). Through this project, the district has discovered what works best in water conservation efforts. One such practice involves an automated system integrating 40 miles of canal, 200 miles of pipeline, 37 automated gates, and 36 re-lift pump houses which are all on a network of telemetry stations that can be remotely controlled and monitored in real time. The information can be accessed via smart phone, computer, or tablet to check the status and control the gates on the system that delivers up to 52,000 acre-feet of water per year.



Blue Legacy Award presented to HID

The Harlingen Irrigation District – Cameron County No. 1 is a

leader in their community for conservation outreach. Through a series of "road shows," the district has spread the news of their successful projects including presentations within the state and around the country. Through information sharing and the careful collection of its own data, the Harlingen Irrigation District – Cameron County No. 1 hopes to continue to develop and be recognized for their cutting edge technologies in water conservation."

Section 4: Enhancing Proven Water Savings in Citrus Irrigation

Texas A&M University-Kingsville, Citrus Center Shad D. Nelson, PhD, SDN Consulting, Inc.

In 2013, the Texas A&M University-Kingsville Citrus Center moved forward on the "North Farm," the on-farm irrigation park that will provide long-term assessment of alternative irrigation methodologies to traditional large-pan flood irrigation of citrus orchards. As we reported in the *2012 Annual Report* of the Texas Project for Ag Water Efficiency, the park is located in Monte Alto, TX, on land donated by Rio Queen Farms. The site is plumbed and equipped for such irrigation technologies as drip and micro-jet spray irrigation as well various forms of border flood irrigation. However, goals for 2013 were not fully realized due to the impacts of ongoing drought, including severe water restrictions for irrigated agriculture and curtailments by the Delta Lake Irrigation District, which serves the area.

Rio Queen Farms has contracted to build an underground pipeline that will provide water to trees from an alternative source with ample supplies in a nearby canal system, allowing the irrigation park to be established. The park is scheduled to be fully operational by the start of the 2015 growing season, permitting the Center to evaluate new irrigation strategies and compete for new grant funding to build on the remarkable demonstrations that have already been realized by Texas AWE.

Building on proven successes, the Citrus Center in 2013 focused on strategies and technologies that can further enhance demonstrated water-conservation achievements in citrus irrigation, including narrow border flood, drip and micro-jet systems, and soil moisture monitoring.

PARTIAL ROOT-ZONE DRYING

The practice of "partial root-zone drying" (or PRD) has shown potential to further reduce water used while maintaining fruit yield, quality, and shape under water stress conditions. In PRD, one side of selected trees is irrigated one week and the other side the following week. The theory is that when irrigations are alternated so that only one half of the tree is irrigated at a time, the tree will respond with increased stomatal closure and preserve water as the roots sense water stress on one side.

Ways of incorporating PRD into demonstrated water-saving strategies for managing citrus irrigation are now being demonstrated at the Citrus Center's new "water deficit irrigation" site established in 2013 with grant funding from the Texas Water Development Board. The site – composed of mature, 25year-old Rio Red citrus trees – is irrigated via micro-jet spray and dual-line drip. PRD is incorporated into these irrigation systems to evaluate not only water use but also yield and fruit quality. After one year's data, PRD on mature trees has shown up to 40 percent water savings over conventional dual-line drip and microject sprinkler spray irrigation system configurations used in citrus groves. As shown in Exhibit 4.1 on the following page, combining PRD with the two irrigation strategies further reduces water consumption without compromising fruit yield and quality. The site will continue to be evaluated throughout FY 2014.



Dual-line drip (right) and micro-jet spray (right) irrigation both work as low water use irrigation strategies

Irrigation Method	Water Use (L/yr/tree)	Yield (kg/tree)	Fruit Diameter (mm)	Juice (%)	Brix* (TSS)
micro-jet spray	18,500 ±1,500 a	147.0 a	87.2 a	38.2 a	11.2 a
dual-line drip	19,000 ±2,000 a	144.0 a	87.2 a	39.9 a	11.0 a
partial root-zone drying	11,500 ±1,000 b	165.2 a	86.7 a	38.7 a	11.2 a

a = no statistical difference between treatments; **b** = statistical different at the 95% confidence level Data shown represent one year's results from replicated rows and trees for fruit quality assessment only. Additional data are needed to evaluate impacts over multiple growing seasons.

*Sugar content expressed as total soluble solids

in citrus, but the former can further increase water savings when irrigation events are alternated via PRD.

TRENCH FURROW FLOOD

Prior research conducted for Texas AWE conclusively demonstrated that narrow border flood – in which water is channeled via raised berms between bed rows underneath the entire tree canopy down the length of the row – uses 36 percent less water than traditional large-pan flood irrigation.

In 2013, a field site at the Citrus Center South Farm was set aside to evaluate various border flood irrigation methods as additional means of saving water during drought. Among them is a variation on NBF: the "trench furrow flood" method (TFF), in which a trench is cut on each side of the tree along the outer drip line of the tree in order to even more precisely direct the irrigation. In TFF, water is allowed to (1) run down the length of the trench to the end of the row until the trench is full of water and then (2) percolate into the soil from the trench. The trees at this location are near to the dual-line drip PRD study and of the same variety and age, enabling relevant comparisons in terms of water use efficiency.

A variety of irrigation options will be evaluated, including a PRD scenario in which irrigations are alternated between the trench on one side of the tree and the trench on the other. Results from this trial will be compared to simultaneous irrigation of both trenches. This site is scheduled to be established in the summer 2014 after a graduate student is selected to oversee the daily operations of the project.

This type of side trench PRD alternative irrigation setup may be more economically feasible for growers, compared to more expensive drip irrigation systems. It also may be more readily adaptable to mature trees accustomed to being flood irrigated. Changing a mature grove from traditional flood to narrow border flood irrigation can be stressful on tree roots that reside near the dripline of the outer tree canopy. Establishing wider berms between citrus rows can lead to improved water savings just by reducing the total acreage irrigated and reducing the time required to irrigate down the row. One cooperating grower created his own unique wide bed shaper to sweep soil from near the tree canopy dripline toward the middle of the bed row. This equipment is best used when the trees are young; soil surfaces within established groves that have long been under traditional flood irrigation and routine cultural practices can be challenging. In particular, disks that are angled too deeply can cause severe cuts to feeder roots during the initial bed-shaping event.



Another possible flood irrigation method involves watering within a trench along the tree canopy dripline and allowing water to distribute laterally within the soil to wet the tree rooting system. With trenches established, a grower could direct water using polypipe and irrigate in a PRD methodology.



Border flood irrigation (left photo) is created by raising a wide berm between rows (right photo).



Creating narrow borders in newly established groves (left) and mature groves (right) groves can assist in channeling flood irrigation directed more fully to the tree canopy while distributing fungicide application while irrigating less land.

Trench irrigation also is being studied on a Citrus Center site installed in 2012 to compare various crop management treatments, including raised beds versus flat ground. In early spring 2013, side trenches were created in order to irrigate in a manner similar to that of row crops. The objective was to evaluate whether trench irrigation on raised beds can save water and at the same time reduce root rot (*Phytopthoral*), a predominantly soil-borne pathogen that causes tree decline and death. The fungal spores that lead to root rot are commonly spread by traditional flood irrigation practices.

Results from this work have been promising: trees planted on raised beds have shown greater tree canopy density, increased trunk diameter size, and reduced *Phytopthora* fungal spores in soil near the trunk of the citrus trees in comparison to trees planted on flat ground.



Left: flood irrigated, flat bed with black permeable tarp. Right: trench irrigated, raised bed without tarp. Raised bed plantings with and without tarp where water does not rise up over the bed and touch the tree trunks have exhibited improved tree canopy and trunk diameter growth compared to flat ground and flooded plantings.

SOIL MOISTURE MONITORING

On-farm soil moisture monitoring has been an integral part of the agricultural water conservation monitoring by citrus growers involved in Texas AWE. But adopting this method is challenging for growers; basically they must look into the past to try and determine irrigation timing in the future.

In 2013, two Texas AWE citrus collaborators with demonstration sites installed EM50 Decagon realtime remote sensing technology with cellular connectivity. Collected data are sent six times a day to a remote server; growers can then go online to a website and with an established password and login ID can identify their data at their office computer and see their data within hours of the actual time. Unfortunately, although the sensors were working at the end of 2013, the online software is too complicated for growers to easily make good judgments from the data. However, Decagon representatives say that the software system is being revamped to include more user-friendly options for both scientist and growers by the end of March 2014.

In the meantime, to better observe details we imported into another graphing program data from new Decagon soil moisture monitoring systems in one field. The field consists of mature Rio Red Citrus trees irrigated using narrow border flood techniques. Soil moisture sensors are located at the outer "edge" or dripline of tree canopy at depths of 6, 12, and 24 inches and at the "center" between two tree trunks and even with the planted citrus row. The majority of citrus feeder roots are located at soil depths between 6 and 12 inches; data from these depths provide data critical for scheduling irrigation.

As indicated by the data presented in Exhibit 4.2, the sensors show a sharp increase in volumetric water content (VWC) after either irrigation or significant rainfall.

The field capacity level near the 6-inch soil depth is about 33 percent VWC (green and red lines), with subsequent drawdown as the soil dries out. The lighter/sandier soil near the 12-inch sensors exhibits lower VWC values of 23 percent (blue and orange lines). Around the 24-inch depth (yellow line), the higher clay content holds the water at high level (above 30 percent VWC).

Growers must spend the necessary time with the datalogger, evaluating which sensors are at or near field capacity and the significance of a rainfall event, in order to adequately interpret the data and make the proper decision as to irrigation scheduling.

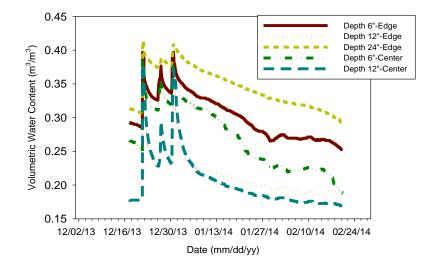


Exhibit 4.2: Pawlik North Farm Decagon ECH02) soil moisture sensors

Section 5: Economic Evaluation of Demonstrated Irrigation Practices and Technologies

Mac Young, Texas A&M AgriLife Extension Service FARM Assistance Program

Throughout 2013, the Financial and Risk Management Assistance (FARM Assistance) program of Texas A&M AgriLife Extension Service continued its support to the Texas Project for Ag Water Efficiency. The two primary realms of FARM Assistance activities have encompassed:

- collaborating with project management team and coordinating FARM Assistance efforts into the project by participating in management team meetings, planning sessions, and producer meetings, and contributing to project promotional materials. Extension faculty also supports the overall project effort of recruiting project demonstrators.
- conducting economic evaluations of demonstration sites maintained by cooperating producers to calculate the financial benefit and/or viability of water conservation practices on farming operations. Individual cooperators also are offered FARM Assistance planning services for their entire operations to demonstrate the value of longrange financial planning.

Texas AWE cooperators on FARM Assistance:

"an excellent tool in helping me evaluate the direction I need to proceed with my farm operation."

"this tool gives me the confidence to expand my operation, maximize my resources, and increase my net income."

2013 ECONOMIC ANALYSES

In FY 2013, FARM Assistance specialists completed analyses for four AWE cooperators involving three whole-farm and 13 demonstration sites.

All but one of the demonstration sites involved citrus production using a variety of irrigation technologies: traditional large pan flood, narrow border flood, two-line drip, and micro-jet spray.

The non-citrus site was planted in onions (furrow irrigation) but was not an active field crop demonstration in 2013.

Summaries of financial projections for all demonstration sites are provided in Exhibit 5.1, following.

The demonstration site evaluations completed in FY 2013 continue to support the major findings of economic analyses conducted of 2005-2012 field crop demonstrations and presented in previous annual reports.

In summary, field demonstrations of alternatives to using furrow in field crops have shown potential for water savings under "per event" pricing structures. Prior to 2013, savings in water did not necessarily translated into savings in cost for producers. With no significant differences in yields, the additional fixed or variable costs related to a surge valve or a drip system, for example, reduces the net returns per acre compared to furrow flood. An exception is onions, where drip technology has shown water savings as well as economic incentives.

Nevertheless, FARM Assistance analyses in 2013 indicate possible existing economic incentives for adopting conservation practices in field crops. These demonstrations have illustrated the value of water saving methods under conditions of limited water availability, water restrictions, and/or volume pricing. As reported in *FARM Assistance Focus 2013-1* (on sugar cane) and *2013-4* (on cotton), results indicate that economic incentives currently exist to invest in and adopt surge irrigation under 2013 water prices. Based on Net Cash Farm Income (NCFI), the advantage of surge over furrow now exists and improves significantly as the price for irrigation water increases. The three *FARM Assistance Focus* reports on Texas AWE results published in FY 2013 are presented in Appendix A.

Cost savings and water savings had already converged, however, in citrus production, where economic analyses of the 2005-2013 demonstrations show economic incentives to adopt alternatives to traditional large pan flood irrigation. As emphasized in the 2011 Annual Report and *Focus 2013-5* (on citrus), evaluations of differences in fruit quality and yields show clear economic incentives to adopting micro-jet spray, drip, and, in particular, narrow border flood (NBF) technologies. And given the ease with which producers can adopt narrow border flood management practices, this practice may offer the best economical option for water savings, assuming 2010 and current water pricing.

As noted in earlier reports, NBF has the economic advantage over micro-jet and drip systems due to their costs and over traditional flood because it produces higher yields and pack-out quality, both of which are reflected in price.

Exhibit 5.1: Demonstration Site Economic Summaries of Financial Projections (2013-2022)

Notes:

- For all citrus sites, orchards were presumed to have mature trees.
- For all sites, prices were held constant for the 10-year period. This constant affects "10-Year Average NCFI."
- "10-Year Average Probability of Negative NCFI" is based on risk associated with prices and yields.
- All 2013 producer costs & overhead charges are producer-estimated.

Acronyms:

- NCFI = Net Cash Farm Income
- IC = irrigation costs
- EA = expensed at
- VIC = variable irrigation costs
- ANFC = assuming no financing costs

Сгор	Site Data	Price/Ton	Irrigation Techniques	10-Year Average Cash Receipts/Acre	10-Year Average Cash Costs/Acre (\$/ac IC in 2013)	10-Year Average NCFI/Acre	Possible Range of NCFI/Acre	10-Year Average Probability of Negative NCFI	10-Year Average Probability of Carry-Over Debt
Rio Red	1A	\$165	narrow border flood	\$3,300	\$1,820	\$1,480	-\$268 to \$3,505	7.0%	1% or less
grapefruit	48.5 ac				(\$220/ac IC)				
	1C 15 ac	\$165	narrow border flood	\$3,340	\$1,820 (\$220/ac IC)	\$1,480	-\$213 to \$3,467	6.8%	1% or less
	4A 16.5 ac	\$175	2-line drip costing \$2,081/ac (EA \$208/ac per year, ANFC)	\$3,850	\$2,680 (\$264/acre IC)	\$840	-\$532 to \$2,798	17.3%	2.7
	4B 6 ac	\$175	micro-jet spray costing \$2,500/ac (EA \$250/ac/year, ANFC)	\$3,850	\$2,970 (\$272/ac I)	\$880	-\$392 to \$2,762	14.3%	1.8%
	4C 14 ac	\$175	large-pan flood	\$3,850	\$2,620 (\$142/ac IC)	\$1,220	-\$15 to \$3,168	4.7%	1% or less
	28B2 3 ac	\$120	2-line drip costing \$1,000/ac (EA \$100/ac/year, ANFC)	\$2,640	\$2,130 (\$341/ac IC)	\$510	-\$1,217 to \$3,400	44.9%	17.2%
	28C 8 ac	\$120	micro-jet spray costing \$1,000/ac (EA \$100/ac per year, ANFC)	\$2,640	\$2,130 (\$341/ac IC)	\$510	-\$1,213 to \$3,388	44.9%	17.2%
Valencia oranges	1B 15 ac	\$140	narrow border flood	\$2,100	\$1,830 (\$220/ac IC)	\$270	-\$573 to \$1,193	29.6%	10.8%
	28A 8 ac	\$180	micro-jet spray costing \$1,000/ac	\$1,980	\$2,040 (\$313/ac IC)	-\$60	-\$1,500 to \$1,250	60.5%	51.8%

			(EA \$100/ac/yr, ANFC)						
Marrs oranges	28B1 5 ac	\$180	2-line drip system costing \$1,000/ac (EA \$100/ac/year, ANFC)	\$2,888	\$1,890 (\$313/ac IC)	\$980	-\$380 to \$3,200	12.8%	1.6%
	28D2 3.5 ac	\$180	2-line drip system costing \$1,000/ac (EA \$100/ac/year, ANFC)	\$3,060/ac	\$1,890 (\$313/ac IC)	\$1,170	-\$257 to \$3,400	8.3%	1.0% or less
Navel oranges	28D1 3.5 ac	\$180	2-line drip system costing \$1,000/ac (EA \$100/ac/year, ANFC)	\$2,520	\$1,890 (\$313/ac IC)	\$630	-\$571 to \$2,571	29.0%	6.5%
Onions	1F 30 ac		furrow irrigation	\$2,000	\$1,440 (\$213/ac IC)	\$560	-\$.33 to \$1,000	1% or less	1% or less

Appendix A: Water Savings & Increased Profitability

Texas A&M AgriLife Extension Service Monographs on the Economics of Surge and Narrow Border Flood Irrigation

Furrow vs. Surge Irrigation in Sugar Cane Under Restricted Water Availability in the Lower Rio Grande Valley (FARM Assistance Focus 2013-1, May 2013)

Water Savings and Higher Profit Margins Possible in Cotton and Other Field Crops in the Lower Rio Grande Valley (FARM Assistance Focus 2013-4, December 2013)

Increased Water Use Efficiency and Profitability in Citrus Production Possible in the Lower Rio Grande Valley (FARM Assistance Focus 2013-5, December 2013)









Furrow vs. Surge Irrigation in Sugar Cane Under Restricted Water Availability in the Lower Rio Grande Valley

Focus

Mac Young Shad Nelson Steven Klose Juan Enciso Tom McLemore

FARM Assistance Focus 2013-1

May 2013

Department of Agricultural Economics Texas A&M AgriLife Extension Service

farmassistance.tamu.edu

FARM Assistance

Evaluating the economic viability of water conservation practices such as surge vs. furrow irrigation in field crops is necessary to identify costeffective and efficient water delivery systems, especially in times of limited water availability.

The Lower Rio Grande Valley (LRGV) is facing water shortages and restrictions in 2013 across the four-county area for the first time since the 1999-2001 drought. The Amistad and Falcon reservoirs on the Rio Grande River have become dangerously low due to a prolonged 2011-13 drought in the U.S.-Mexico watershed. The outlook will continue to be bleak until a tropical storm in the Pacific or Gulf of Mexico changes the rainfall pattern and replenishes the reservoirs.

Agricultural producers have been notified of restrictions and/ or irrigation curtailment. Many producers where possible have scrambled to buy higher-priced water to sustain field, vegetable and citrus crops. These acquisition efforts may be for naught as water supplies continue to decline and urban needs take precedence. Most producers have been informed of irrigation cut-off dates by the providing water districts.

Limited irrigation will have a significant and negative impact on area crop production and the area economy. Being perennial crops, citrus and sugar cane production will be especially affected, and possible loss of crops and trees could occur. The overall LRGV economy and population will feel the economic pinch.

Irrigation conservation and efficient use of available water supplies will likely be critical in the future, even after drought conditions are alleviated. Growing demands in Mexico and non-agricultural uses in the LRGV will pressure more efficient use of water and delivery systems. Evaluating the economic viability of water conservation practices such as surge vs. furrow irrigation in field crops is necessary to identify cost-effective and efficient water delivery systems, especially in times of limited water availability.

The Texas Project for Ag Water Efficiency (AWE) is a multiinstitutuional effort involving the Texas Water Development Board, the Harlingen Irrigation District, South Texas agricultural producers, Texas A&M AgriLife Extension (Extension), Texas A&M AgriLife Research, Texas A&M University-Kingsville, and others. It is designed to demonstrate state-ofthe-art water distribution network management and on-farm, costeffective irrigation technologies to maximize surface water use efficiency. The project includes maximizing the efficiency of water diverted from the Rio Grande River for irrigation consumption by various field, vegetable and citrus crops.

Extension conducts the economic analyses of demonstration results to evaluate the potential impact of adopting alternative water conserving technologies. Extension works individually with agricultural producers using the Financial And Risk Management (FARM) Assistance financial planning model to analyze the impact and cost-effectiveness of the alternative irrigation technologies.

In 2012, a furrow vs. surge valve technology demonstration associated with the AWE project was completed to analyze potential water application and irrigation costs scenarios in sugar cane production (Table 1). Under surge irrigation, a producer potentially may apply less water, but a surge valve would be an added cost at about \$2,000. The following analysis evaluates the potential financial incentives for using surge technology under restricted water supplies and volumetric water pricing. For this paper, it was assumed that water delivery was metered.

Assumptions

Table 1 provides the basic per acre water use and irrigation cost assumptions for sugar cane under furrow and surge irrigation. For the purpose of evaluating these technologies, two water pricing scenarios--in-district and out-ofdistrict--were established. The water pricing scenarios represent actual 2013 conditions in the LRGV, where "in-district" pricing means the grower owns the water rights, and "out-of-district" means the grower must acquire and purchase water from another water right holder outside the district, thus leading to a higher water delivery cost.

The furrow and surge testing was conducted on the same 30.36-acre field. The average sugar cane price received in 2012 was \$25 per ton. A 43 ton average yield per acre was assumed for both irrigation methods. Costs were derived from actual producer costs and estimates of per acre overhead charges. They are assumed to be typical for the region and were not changed for analysis purposes. The in-district price of water in scenarios 1 and

Table 1: Furrow and Surge Irrigation Cost Per Acre for Surge Cane									
Irrigation Scenario	Water Source	Water Price (\$/Ac In)	Water Applied (Ac In)	Water Cost/Acre	Poly-Pipe & Labor Cost/Acre	Variable Irrigation Cost/Acre	Surge Valve Costs/Ac/Yr (Over 10 Years)	Total Irrigation Costs/Acre	
1-Furrow	In-District	1.32	46.44	\$61.30	\$26.47	\$87.77	N/A	\$87.77	
2-Surge	In-District	1.32	35.65	\$47.06	\$26.47	\$73.53	\$6.59	\$80.12	
3-Furrow	Out-of-District	5.40	46.44	\$250.78	\$26.47	\$277.25	N/A	\$277.25	
4-Surge	Out-of-District	5.40	35.65	\$192.57	\$26.47	\$219.04	\$6.59	\$225.63	

2 was \$1.32/acre inch or \$16/acre foot in 2012 and \$1.50/acre inch or \$18/acre foot in 2013. The \$5.40/ acre inch price in scenarios 3 and 4 assumes out-of-district water at \$37/acre foot with 15% water loss and a \$18/acre foot pumping charge. Based on 10 irrigations, irrigation labor was \$16.47/acre and poly-pipe \$10/acre. These assumptions are meant to make the illustration relevant to a wide range of producers in the area.

The two irrigation scenarios were conducted on the same site and considered a controlled experiment for comparison purposes. Differences in soil types, rainfall and management practices did not affect irrigation water application, production costs, and yields. The surge site assumes a surge valve cost of \$2,000. The surge valve expense is evenly distributed over the 10-year period (\$200/year or \$6.59/acre per year) with the assumption of no financing costs. For the analysis, no other major differences were assumed for the furrow and surge sites.

For each 10-year outlook projection, commodity price trends follow projections provided by the Food and Agricultural Policy Research Institute (FAPRI, at the University of Missouri) with costs adjusted for inflation over the planning horizon. Actual 2012 demonstration findings reflect no significant differences in yields between furrow and surge.

Results

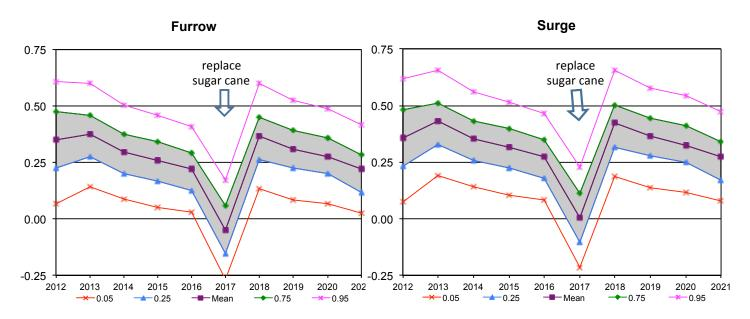
Comprehensive projections, including price and yield risk for surge irrigation, are illustrated in Table 2 and Figure 1. Table 2 presents the average outcomes for selected financial projections in all 4 scenarios. The graphical presentation in Figure 1 illustrates the full range of possibilities for net cash farm income in scenarios 3 (furrow) and 4 (surge) at the \$5.40/ acre inch out-of-district purchased water price. Cash receipts average \$853/acre over the 10-year period for all four scenarios. Average cash costs were lower for surge under current in-district and outof-district purchased water pricing scenarios.

Using average net cash farm income (NCFI) as a barometer, surge is more profitable than furrow (Table 2; Figure 1). In Figure 1, the dip in NCFI in 2017 for both furrow and surge reflect the costs of re-establishing the sugar cane. At both the \$1.32 and \$5.40 water price levels, the additional cost of a surge valve is covered by the water cost savings from using less water. The NCFI advantage under surge over furrow improves significantly as the price for irrigation water increases. The

Table 2: 10-Year Average Financial Indicators for Irrigated Sugar Cane								
			10-Ye	ear Average/A	cres	Cumulative	Cumulative	
Irrigation Scenario	Water Source	Water Price (\$/Ac In)	Total Cash Receipts (\$1000)	Total Cash Costs (\$1000)	Net Cash Farm Income (\$1000)	10-Yr Cash Flow/Acre (\$1000)	10-Yr Cash Gain/Acre (\$)	
1-Furrow	In-District	1.32	0.853	0.420	0.433	4.575		
2-Surge	In-District	1.32	0.853	0.407	0.446	4.710	135	
3-Furrow	Out-of-District	5.40	0.853	0.590	0.263	2.767		
4-Surge	Out-of-District	5.40	0.853	0.541	0.312	3.293	526	

Results indicate that incentives to invest and adopt surge irrigation currently exist and improve as water prices increase.

Figure 1. Projected Variability in Net Cash Farm Income Per Acre for Furrow vs. Surge Irrigation in Sugar Cane at \$5.40/Acre Inch Water Cost



advantage at \$1.32/acre inch is 3% and the advantage at \$5.40/acre inch is 18.6%.

Liquidity or cash flow also improves with surge irrigation at current in-district and out-ofdistrict purchased water prices (Table 2). Ending cash reserves are expected to grow to \$4,710/acre for surge, \$135/acre more than furrow in the in-district water pricing scenario. In the higher out-ofdistrict price scenario, the cash flow advantage of surge is more significant at \$526/acre.

Summary

Surge offers the opportunity to conserve irrigation water in sugar cane and other field crops. The incentive for producers to switch to the new technology has been minimal under current water delivery methods and past water pricing levels. Under water restrictions and current water pricing, surge is emerging as a viable irrigation method assuming metered water. Demonstration results indicate that incentives to invest and adopt surge irrigation currently exist and improve as water prices increase.

The incentives for producers to switch to surge become more substantial at higher prices for irrigation water. In drought or other high water demand situations where the availability of water is restricted or limited, economic forces will ration supplies through higher prices and water will likely be metered. Water use efficiency will then become more crucial in controlling water cost. This case study assumes higher water prices throughout the 10-year projection period. Scenarios 1 and 2 vs. 3 and 4 represent extremes of water availability situations. If water shortages and higher prices occur only in one year then return to previous levels, producers likely will have less incentive to change to the new surge technology. However, if longerterm expectations are for tighter water supplies and higher pricing, metering to manage water supplies and delivery by irrigation districts and surge technology will likely be more widely accepted by producers as viable alternatives for the LRGV. In summary, the economic incentives for producers to switch to surge irrigation systems will likely be determined by the future availability and cost of water.

Produced by FARM Assistance, Texas A&M AgriLife Extension Service, Visit Texas AgriLife Extension Service at: http://texasagrilife.tamu.edu Education programs conducted by The Texas AgriLife Extension Service serve people of all ages regardless of socioeconomic level, race, color, sex, religion, handicap or national origin.



TEXAS A&M GRILIFE EXTENSION





Water Savings and Higher Profit Margins Possible in Cotton and Other Field Crops in the Lower Rio Grande Valley

sista

Focus

Mac Young Shad Nelson Steven Klose Juan Enciso

Department of Agricultural Economics Texas A&M AgriLife Extension Texas A&M University System

FARM Assistance Focus 2013-4 December 2013 farmassistance.tamu.edu



"Water availability in late 2013 and 2014 is uncertain which will influence future production plans."

The 2013 crop year will be remembered for water shortages and restrictions across the four-county Lower Rio Grande Valley (LRGV). Much like 1999-2001, producers have been confronted with making planting and production decisions on depleted and limited water supplies.

Water levels in the Amistad and Falcon reservoirs on the Rio Grande River have become extremely low. A prolonged 2011-13 drought in the U.S.-Mexico watershed and new reservoirs in Mexico have diminished water flowing into the Rio Grande River. The outlook will likely continue to be bleak until rainfall from a tropical system replenishes the reservoirs.

Agricultural producers have had to cope with irrigation restrictions and curtailment by water districts. Some producers were able to purchase higher-priced, out-of-district water to sustain field, vegetable, and citrus crops early on in the spring. However, water availability in late 2013 and 2014 is uncertain which will influence future production plans.

The potential for overall crop production into 2014 may be reduced, especially citrus and sugar cane. As a result, the overall LRGV economy and population will feel the economic pinch. The availability of water to fulfill urban and agricultural needs in the LRGV will continue to be issues in the foreseeable future. Irrigation conservation and efficient use of available water supplies will likely become more and more important, even after drought conditions are alleviated. Growing demands in Mexico and non-agricultural uses in the LRGV will encourage more efficient use of water and delivery Evaluating the economic systems. viability of water conservation practices such as surge vs. furrow irrigation in field crops is necessary to identify cost-effective and efficient water delivery systems, especially in times of limited water availability.

The Texas Project for Ag Water Efficiency (AWE) has laid the groundwork for identifying and analyzing cost-effective water conservation practices. AWE is a joint effort involving the Texas Water Development Board, the Harlingen Irrigation District, South Texas agricultural producers, Texas A&M Extension (Extension), AgriLife Texas A&M AgriLife Research, Texas A&M University-Kingsville, and others.

Between 2005-13, furrow vs. surge valve technology demonstrations associated with the AWE project have been completed analyzing potential water application and irrigation costs scenarios in cotton, sugar cane, and other field crops. These demonstrations have consistently shown that under surge irrigation a producer may potentially apply 23% less water. But a surge valve would be an added cost at about \$2,000. The following analysis evaluates the potential financial incentives for using surge technology under restricted water supplies and volumetric water pricing. For this paper, it was assumed that water delivery was metered.

Assumptions

Table 1 provides the basic per acre water use and irrigation cost assumptions for cotton under furrow and surge irrigation. Irrigation application rates and vields were based on previous AWE demonstration results (Young, 2011). For the purpose of evaluating these technologies, in-district and outof-district water pricing scenarios were established. The water pricing scenarios represent actual 2013 conditions in the LRGV, where "indistrict" pricing means the grower owns the water rights, and "outof-district" means the grower must acquire and purchase water from another water right holder outside the district, thus leading to a higher water delivery cost.

Table 1. Furrow and Surge Irrigation Cost Per Acre for Cotton									
Irrigation Scenario	Water Source	Water Price (4/Acre In)	Water Applied (Acre In)	Water Cost/Acre	Poly-Pipe & Labor Cost/Acre	Variable Irrigation Cost/Acre	Surge Valve Cost/Acre/Year (Over 10 Years)	Total Irrigation Costs/Acre	
1-Furrow	In-District	1.50	18.00	\$27.00	\$37.00	\$64.00	N/A	\$64.00	
2-Surge	In-District	1.50	14.00	\$21.00	\$37.00	\$58.00	\$5.13	\$63.13	
3-Furrow	Out-of-District	5.40	18.00	\$97.20	\$37.00	\$134.20	N/A	\$134.20	
4-Surge	Out-of-District	5.40	14.00	\$75.60	\$37.00	\$112.60	\$5.13	\$117.73	

"Average cash costs were lower for surge under current in-district and out-of-district purchased water pricing scenarios. Using average net cash farm income (NCFI) as a criterion, surge is more profitable than furrow."

Table 2. 10-Year Average Financial Indicators for Irrigated Cotton									
			10-Y	10-Year Averages/Acre					
Irrigation Scenario	Water Source	Water Price (\$/Ac/In)	Total Cash Receipts (\$1000)	Total Cash Costs (\$1000)	Net Cash Farm Income (\$1000)	Cumulative 10-Yr Cash Flow/Acre (\$1000)	Cumulative 10-Yr Cash Gain/Acre (\$)		
1-Furrow	In-District	1.50	1.024	0.892	0.132	1.368			
2-Surge	In-District	1.50	1.024	0.891	0.133	1.382	14		
3-Furrow	Out-of-District	5.40	1.024	0.985	0.039	0.252			
4-Surge	Out-of-District	5.40	1.024	0.963	0.061	0.363	111		

It was assumed that the furrow and surge fields were side-by-side and 19.5 acres each. The average cotton price received in 2013 was \$.80 per pound. A five-year 1,000-lb. average yield per acre was assumed for both irrigation methods. Costs were derived from actual producer costs and estimates of per acre overhead charges. They are assumed to be typical for the region and were not changed for analysis purposes. The in-district price of water in scenarios 1 and 2 was \$1.50/acre inch or \$18/acre foot in 2013. The \$5.40/acre inch price in scenarios 3 and 4 assumes out-of-district water at \$37/acre foot with 15% water loss and a \$18/acre foot pumping charge. Based on 3 irrigations, irrigation labor was \$21/ acre and poly-pipe \$16/acre. These assumptions are meant to make the illustration relevant to a wide range of producers in the area.

The two irrigation scenarios were assumed to be on the same site and considered a relatively controlled case study for comparison purposes. Differences in soil types, rainfall and management practices did not affect irrigation water application, production costs, and yields. The surge site assumes a surge valve cost of \$2,000. The surge valve expense is evenly distributed over the 10-year period (\$200 or \$10.26/acre assuming 39 acres) with the assumption of no financing costs. For the analysis, no other major differences were assumed for the furrow and surge sites.

For each 10-year outlook projection, commodity price trends follow projections provided by the Food and Agricultural Policy Research Institute (FAPRI, at the University of Missouri) with costs adjusted for inflation over the planning horizon. Actual 2005-13 demonstration findings reflect no significant differences in yields between furrow and surge.

Results

Comprehensive projections, including price and yield risk for surge irrigation, are illustrated in Table 2 and Figure 1. Table 2 presents the average outcomes for selected financial projections in the 4 scenarios. The graphical presentation in Figure 1 illustrates the full range of possibilities for net cash farm income in scenarios 3 (furrow) and 4 (surge) at the \$5.40/acre inch out-of-district purchased water price. Cash receipts average \$1,024/acre over the 10-year period for all four scenarios. Average cash costs were lower for surge under current in-district and out-of-district purchased water pricing scenarios.

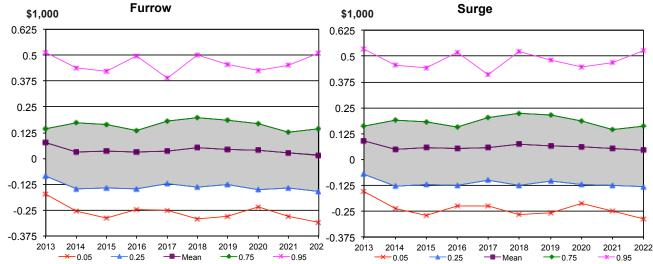
Using average net cash farm income (NCFI) as a criterion, surge is more profitable than furrow (Table 2; Figure 1). In Figure 1, at both the \$1.50 and \$5.40 water price levels, the additional cost of a surge valve is covered by the water cost savings from using less water. The NCFI advantage of surge over furrow improves significantly as the price for irrigation water increases. The advantage at \$1.50/acre inch is marginal, but the advantage at \$5.40/ acre inch is a 56% increase in NCFI/ acre.

Liquidity or cash flow also improves with surge irrigation at current indistrict and out-of-district purchased water prices (Table 2). Ending cash reserves are expected to grow to \$1,382/acre for surge, only \$14/acre more than furrow in the in-district water pricing scenario. In the higher out-of-district price scenario, the cash flow advantage of surge is more significant at \$111/acre.



"Demonstration results indicate that incentives to invest and adopt surge irrigation currently exist and improve as water prices increase."

Figure 1. Projected Variability in Net Cash Farm income Per Acre for Irrigated Cotton at \$5.40/Acre Inch Water Cost



Summary

Surge offers the opportunity to conserve irrigation water in cotton and other field crops. The incentive for producers to switch to the new technology has been minimal under current water delivery methods and past water pricing levels. Under water restrictions and current water pricing, surge is emerging as a viable irrigation method assuming metered water. Demonstration results indicate that incentives to invest and adopt surge irrigation currently exist and improve as water prices increase.

The incentives for producers to switch to surge become more substantial at higher prices for irrigation water. In drought or other high water demand situations where the availability of water is restricted or limited, economic forces will ration supplies through higher prices and water will likely be metered. Water use efficiency will then become more crucial in controlling water cost.

This case study assumes higher water prices throughout the 10-year projection period. Scenarios 1 and 2 vs. 3 and 4 were actual 2013 water availability and pricing situations. If water shortages and higher prices occur only in 2013 crop year and return to normal levels in 2014, producers likely will have little incentive to change to the new surge technology. However, if tighter water supplies and higher pricing persists, metering to manage water supplies and delivery by irrigation districts, and surge technology may be more widely accepted by producers as viable alternatives for the LRGV. In summary, the economic incentives for producers to switch to surge irrigation systems will likely be determined by the future availability and cost of water.

Reference

Young, Mac, Klose, Steven, and Reynolds, Valorie. Furrow vs. Surge Irrigation in Cotton Assuming Restricted Water Availability in the Lower Rio Grande Valley. Farm Assistance Focus Series 2011-2. Texas AgriLife Extension Service, Department of Agricultural Economics, Texas A&M University System. March 2011.









Increased Water Use Efficiency and Profitability in Citrus Production Possible in the Lower Rio Grande Valley

sistai

Focus

Mac Young, Extension Shad Nelson, TAMUK Steven Klose, Extension Juan Enciso, Extension

FARM Assistance Focus 2013-5 December 2013

Department of Agricultural Economics Texas A&M AgriLife Extension Service Texas A&M University System farmassistance.tamu.edu "With reduced water supplies, conservation efforts to increase water use efficiency and to ensure sustainability of area production are of utmost importance."

prolonged 2011-13 drought in the Texas-Mexico Rio Grande River watershed and new reservoirs constructed in Mexico in recent years have severely depleted water storage levels in the Amistad and Falcon reservoirs. This drought scenario is a repeat of 1999-2001. Declining water levels have culminated in farm-use restrictions imposed by water districts and higher irrigation costs in 2013. Yields and fruit quality issues are also concerns as restrictions limit the amounts and frequency of irrigation events.

> Citrus production in the Lower Rio Grande Valley of Texas (LRGV) is a significant part of the area

economy. It involves approximately 27,300 irrigated acres. In 2012, the estimated value of citrus production was \$69.77 million and the economic impact was estimated to be \$130.1 million (Robinson, 2013). Grapefruit accounts for 68% of the acreage and 80% of all citrus sales. Overall crop value is directly linked to the quantity and quality of the harvest or fresh fruit pack-out (fancy and choice) vs. juice market. As the percent of the crop grading fancy increases, so does the average sales price. Average prices decline as more choice and, especially, juice grade is produced. As a result, any analysis must include the impact on fresh pack-out vs. juice.

Table 1: Average 2005-2012 Grapefruit Pack-Out Percentages by Irrigation Method, Lower Rio Grande Valley								
Irrigation		Pack	Out Percen	tages				
Method	Category	Average	High	Low				
	Fancy	45.8	53.1	37.3				
Flood	Choice	22.3	19.3	23.6				
	Juice	<u>31.9</u>	<u>27.6</u>	<u>39.1</u>				
	Total	100.00	100.00	100.00				
	Fancy	48.0	56.7	45.6				
Border	Choice	23.9	21.2	26.9				
Flood	Juice	<u>28.1</u>	<u>22.1</u>	<u>27.5</u>				
	Total	100.00	100.00	100.00				
	Fancy	47.3	51.9	42.2				
Drip	Choice	16.9	11.7	22.6				
	Juice	<u>35.8</u>	<u>36.4</u>	<u>35.2</u>				
	Total	100.00	100.00	100.00				
	Fancy	46.4	48.1	41.8				
Micro-Jet	Choice	17.1	13.8	21.1				
	Juice	<u>36.5</u>	<u>38.1</u>	<u>37.1</u>				
	Total	100.00	100.00	100.00				
	Fancy	46.9	48.8	43.3				
Average	Choice	20.00	18.3	20.8				
	Juice	<u>33.1</u>	<u>32.9</u>	<u>35.9</u>				
	Total	100.00	100.00	100.00				

Irrigation supplementing annual rainfall is required to sustain grapefruit and other fruit production in the LRGV. Without irrigation, there would be no fruit production. The average annual rainfall in the LRGV is approximately 26 inches (Enciso, 2005), with normal total tree water requirements to produce a crop reaching 50 inches (Sauls, 2008). Historically, flood is the dominate irrigation method and currently accounts for 80% of all citrus.

With reduced water supplies, conservation efforts to increase water use efficiency and to ensure sustainability of area production are of utmost importance. More efficient water delivery methods, such as border flood, drip and micro-jet spray, offer the potential to save water (Young, 2010). Moreover, these irrigation methods also have other agronomic benefits such as minimizing the movement of nutrients out of the root zone and reducing pest control due to lower soil applied pesticide and fungicide loss by leaching (Nelson, 2013).

The Texas Project for Ag Water Efficiency (AWE) is a multi-faceted effort involving the Texas Water Development Board, the Harlingen Irrigation District, South Texas agricultural producers, Texas A&M AgriLife Extension (Extension), Texas A&M AgriLife Research, Texas A&M University-Kingsville, and others. The ten-year project was initiated in 2004 and was designed to demonstrate state-of-the-art water distribution network management and on-farm, cost-effective irrigation technologies to maximize surface water use efficiency. The project's scope included measuring and evaluating the efficiency of water diverted from the Rio Grande River for irrigation consumption by various field, vegetable and citrus crops.

Water use efficiency and the economics of water savings can be explained by comparing producer delivery systems. Four irrigation technologies typically used in Rio Red grapefruit production were studied as part of the AWE project-flood, border flood, micro-jet spray, and drip. These were compared to evaluate the impact on fresh pack-out and potential profitability of using various irrigation methods (Table 1). The following analysis evaluates the potential financial incentives for using the various systems. The investment costs of micro-jet spray and drip systems were also included.

"Results indicate that the highest net cash farm income (NCFI) was with border flood."

Assumptions

Table 1 provides average pack-out percentages over eight growing seasons (2005-2012) for Rio Red grapefruit by irrigation method. Pack-out percentage data for each growing season represents the average pack-out across multiple AWE participants (2 growers per irrigation method). Annual pack-out percentages were categorized (low, average or high) by the level of fruit produced. Estimated 2013 production, irrigation and systems costs were based on information provided by collaborators involved in the

AWE project and was assumed to be typical for the purpose of this case analysis. Actual yields were adjusted for 'shrink' or the loss of product weight due to dust, twigs, debris, and loss of moisture. Yields were held constant and based on 2005-12 averages—flood 18.9 tons/acre, border flood 21.2 tons/acre, micro-jet 23.0 tons/acre, and drip 21.1 tons/ acre.

Average crop prices—fancy \$285.80/ ton, choice \$99.52/ton, and juice \$5.44/ton—were calculated from actual 2005-12 prices received by AWE producers. These are net prices received by the collaborators, adjusted for harvest, packing, and commission charges. Average prices for all collaborators were used to minimize price differences due to tree age, harvest timing and management. Projected 2013-2022 prices were held constant at expected levels. These assumptions are intended to make the analysis

Lower Rio Grande Valley									
	10-Ye	Cumulative 10-Yr							
Pack-Out Scenario	Total Cash	Total Cash	Net Cash Farm	Cash Flow/Acre					
	Receipts (\$1000)	Costs (\$1000)	Income (\$1000)	(\$1000)					
Flood-High	3.33	2.20	1.13	12.04					
Flood-Average	3.01	2.20	0.81	8.55					
Flood-Low	2.60	2.20	0.40	4.22					
Border Flood-High	3.97	2.16	1.81	19.18					
Border Flood-Average	3.53	2.16	1.36	14.46					
Border Flood-Low	3.44	2.16	1.28	13.56					
Drip-High	3.52	2.28	1.24	13.17					
Drip-Average	3.35	2.28	1.07	11.36					
Drip-Low	3.16	2.28	0.88	9.33					
Micro-Jet- High	3.65	2.31	1.33	14.16					
Micro-Jet-Average	3.60	2.31	1.29	13.70					
Micro-Jet-Low	3.39	2.31	1.08	11.49					
** Decent on 2005 2012 data									

Table 2: 10-Year Average Per Acre Financial Indicators for Grapefruit

relevant to typical grapefruit and citrus producers in the Lower Rio Grande Valley area.

The cost, yield and price data utilized in the analysis included information from two or more ADI producers for each irrigation method. Soil types, rainfall and management practices were assumed identical, and except for irrigation costs, all input costs and management practices were assumed to be the same across irrigation scenarios. Irrigation costs by scenario were different primarily due to the amount of water applied under each irrigation method. For each 10-year outlook projection, input prices and overhead cost trends follow projections provided by the Food and Agricultural Policy Research Institute (FAPRI, at the University of Missouri).

Results

Comprehensive projections, including price and yield risk, for the four irrigation methods are illustrated

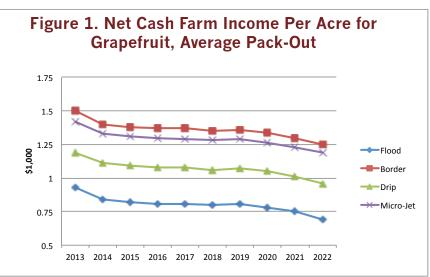
**Based on 2005-2012 data.

in Table 2 and Figure 1. Table 2 presents the average outcomes for selected financial projections, while the graphical presentation illustrates a NCFI comparison of the four irrigation systems.

By using 8-year average pack-out percentages, yields and water use data, the results reflect the extremes in annual rainfall patterns in the LRGV ranging from consecutive years of drought (2010-2012) to excessive rainfall years, which adds more credibility to the overall findings. Results indicate that the highest net cash farm income (NCFI) was with border flood (Table 2 and Figure 1). The projected 10-year average annual NCFI for border flood was \$1,360/ acre, 5.4% more than micro-jet, 27.1% more than drip, and 67.9% more than flood. An assessment of high to low pack-out also reflects similar results. Border flood's advantage over conventional flood is largely reflective of higher average annual yields (21.2 tons/acre for border flood and 18.9 tons/acre for flood) and higher



"Border flood may have a NCFI or profitability advantage over flood, drip, and micro-jet irrigation systems in grapefruit production based on fresh vs. juice pack-out harvest."



average fresh pack-out. The advantage of border flood over micro-jet and drip is directly linked to higher average fresh pack-out as well as overall costs. Average cash costs were \$2,040/acre for border flood, 5.6% less than drip and 6.85% less than micro-jet. The cost per acre differences largely reflects additional investment costs for drip and micro-jet systems that override water and operating cost savings. The downward NCFI trends in Figure 1 are largely due to projected prices and yields being held constant, whereas production costs increase over the 10-year period.

The NCFI advantage of border flood is also reflected in the ability to generate cash flow (Table 2). The 10-year cumulative cash flow balances illustrate the potential pre-tax cash

requirements or flows generated using the four irrigation methods. Border flood, on average, generated a cumulative cash flow of 5.5% more than micro-jet, 27.3% more than drip, and 69.1% more than flood. Cumulative cash flow results assessing high and low variations in pack-out also favor border flood.

Summary

The results indicate that border flood may have a NCFI or profitability advantage over flood, drip, and micro-jet irrigation systems in grapefruit production based on fresh vs. juice pack-out harvest. Border flood's cost advantage over flood, drip and micro-jet irrigation systems is also a factor. These results reaffirm the findings in Focus 2010-4 (Young, 2010) with minor differences based on 8 years vs. 5 years of production and market history.

Actual yields and pack-out percentages vary based on rainfall, soil types, tree age, pruning, and other management practices. Eight-year averages lend credence to the results that raising borders between citrus tree rows may be the best option. However, other issues such as terrain, availability of labor, and cost of water may also play a role in deciding which system is the best fit for an individual producer.

References

Enciso, Juan, Sauls, Julian, Wiedenfeld, Bob, and Nelson, Shad. 2005. Irrigation of Citrus in Texas – A Review. Subtrop. Plant Sci. 57:16-22.

Nelson, Shad D., Enciso, Juan M., Perea, Hugo, Setamou, Mamoudou, Young, Mac, and Williams, Clinton. 2013. Alternative flood irrigation strategies that improve water conservation in citrus. Subtrop. Plant Sci. (65:XX-XX accepted).

Robinson, John, and Cleaver, Matthew. Texas Estimated Value of Agricultural and Related Items, 2009-2012 and 2013 Projected. Texas AgriLife Extension Service, Department of Agricultural Economics, Texas A&M University System. May 2013.

Sauls, Julian W. Citrus Water Management. Texas AgriLife Extension Service, Department of Horticulture, Texas A&M University System. Jan. 2008.

Young, Mac, Nelson, Shad, Klose, Steven, and Enciso, Juan. Assessing Irrigation Methods Based on Grapefruit Pack-Out in the Lower Rio Grande Valley. Farm Assistance Focus Series 2010-4. Texas AgriLife Extension Service, Department of Agricultural Economics, Texas A&M University System. August 2010.

Produced by FARM Assistance, Texas A&M AgriLife Extension Service Visit Texas A&M AgriLife Extension Service at: http://AgriLifeExtension.org Education programs conducted by The Texas A&M AgriLife Extension Service serve people of all ages regardless of socioeconomic level, race, color, sex, religion, handicap or national origin.

Appendix B: Professional Papers and Presentations Pertaining to Texas AWE

JOURNAL PUBLICATIONS (PEER REVIEWED)

- 1. Perea, H., J. Enciso, J. Jifon, S. Nelson, and C. Fernandez. 2013. Performance of tensiometer and granular matrix soil moisture sensors in irrigated light, medium, and heavy textured soil. *Journal of the Subtropical Agriculture and Environments Society.* 65:1-7.
- Perea, H., J. Enciso-Medina, V. P. Singh, D. P. Dutta and B. J. Lesikar. 2013. Statistical Analysis of Non-Pressure-Compensating and Pressure-Compensating Drip Emitters. Journal of Irrigation Drainage Engineering. J. Irrig. Drain Eng. ASCE., 139(12), 986–994.
- Nelson, S.D., H.A. Ajwa, T. Trout, M. Stromberger, S.R. Yates and S. Sharma. 2013. Water and methyl isothiocyanate distribution in soil after drip fumigation. *J. Environ. Qual.* 42:1555-64.

AGRICULTURAL EXTENSION PUBLICATIONS

- Young, M., Nelson, S., Klose, S., and Enciso, J. *Increased Water Use Efficiency and Profitability in Citrus Production Possible in the Lower Rio Grande Valley*. Farm Assistance Focus Series 2013-5. Texas A&M AgriLife Extension Service, Texas A&M University System. December 2013. pp. 1-3.
- Young, M., Nelson, S., Klose, S., and Enciso, J. Water Savings and Higher Profit Margins Possible in Cotton and Other Field Crops in the Lower Rio Grande Valley. Farm Assistance Focus Series 2013-4. Texas A&M AgriLife Extension Service, Texas A&M University System. December 2013. pp. 1-3.
- Young, M., Nelson, S., Klose, S., Enciso, J., and McLemore, T. *Furrow vs. Surge Irrigation in* Sugar Cane Under Restricted Water Availability in the Lower Rio Grande Valley. Farm Assistance Focus Series 2013-1. Texas A&M AgriLife Extension Service, Department of Agricultural Economics, Texas A&M University System. May 2013. pp. 1-4.

PROFESSIONAL PRESENTATIONS

- Jan 2013 Texas AWE workshop, On-Farm Irrigation Advances for Producers. Rio Grande Center for Ag Water Efficiency, Los Indios, TX. January 24, 2013. Economics and Water Management. Farm Assistance staff.
- Mar 2013 Texas A&M AgriLife Research, Spring Seminar Series. Crop & Water Management Strategies for Sustaining Citrus Production in South Texas. S.D. Nelson. Corpus Christi, TX. March 4, 2013. (Invited)

- Apr2013Texas Citrus Showcase. Weslaco, TX. April 4, 2013. Water ConservationTechniques for Citrus: Narrow Borders. S.D. Nelson. (Invited)
- Apr 2013 Rio Grande Basin Initiative Meeting (final meeting of the RGBI partners). San Antonio, TX. April 16, 2013. Irrigation Management Strategies for Water Conservation in the Lower Rio Grande Valley. J. Enciso Nelson, S.D. Nelson, and M. Young.
- Feb 2014 68th Annual Meeting of the Subtropical Agriculture & Environments Society.
 Weslaco, TX: Contreras-Barrangan, B., A. Kusabe, J.C. Melgar, and S.D. Nelson.
 Partial-Rootzone Drying an Effective Water Saving Strategy in Citrus. (1st place winner).