
Energy Optimization of Brackish Groundwater Reverse Osmosis Desalination



Final Report for Contract Number 0804830845

by Principal Investigator: John P. MacHarg

Texas Water Development Board

P.O. Box 13231, Capital Station Austin, Texas 78711-3231 September 2011



2011 SEP 29 AM 9: 47

Energy Optimization of Brackish Groundwater Reverse Osmosis Desalination



Final Report for Contract Number 0804830845

by Principal Investigator: John P. MacHarg

Texas Water Development Board

P.O. Box 13231, Capital Station Austin, Texas 78711-3231 September 2011



This page is intentionally blank.



Texas Water Development Board Contract Report Number 0804830845

Energy Optimization of Brackish Groundwater Reverse Osmosis Desalination

by John P. MacHarg Affordable Desalination Collaboration

September 2011

This page is intentionally blank.

Table of Contents

E	xecutive	e Summary	. 1			
1	Projec	t Background	. 2			
	1.1	Introduction	. 2			
	1.2	Purpose of the study	. 3			
	1.3	Organization of the report	. 4			
2	Metho	dology	. 4			
	2.1	Problem statement	. 4			
	2.2	Project approach and optimization criteria	. 5			
3	Projec	t implementation	10			
	3.1	Pilot plant set-up	11			
	3.2	Source water characterization	13			
	3.3	Equipment	13			
	3.4	Project monitoring and reporting	13			
4	Result	S	15			
	4.1	Optimized isobaric energy configuration	15			
	4.2	Brine recirculation configuration (under-flush)	18			
	4.3	Reverse osmosis membrane scanning electron microscopy and elemental analysis				
	4.4	Energy requirements of an optimized brackish groundwater desalination system				
	4.5	Life-cycle cost analysis	27			
5	Conclu	isions and recommendations	31			
6	Dissen	nination/Outreach Activities	32			
7	Refere	nces	33			
A	Appendix A: Validation Protocol					
A	Appendix B: Data					
A	Appendix C: White Papers					
A	Appendix D: TWDB Review Comments					

List of Figures

Figure 1.	Pressure exchanger internal flow path.	5
Figure 2.	Optimized brackish water reverse osmosis system design.	
Figure 3.	Balanced flow, over and under-flushing versus pressure exchanger mixing	
-	(ERI Doc No. 80088-01)	9
Figure 4.	Aerial view of the Kay Bailey Hutchison Desalination Plant and Affordable	
-	Desalination Collaboration demonstration pilot location.	10
Figure 5.	Affordable Desalination Collaboration pilot demonstration unit	
-	(Single Stage left view, Two Stage right view)	11
Figure 6.	Process schematic with the Kay Bailey Hutchison Desalination Plant and	
-	Affordable Desalination Collaboration systems.	12
Figure 7.	Recovery and normalized permeate flow for the optimized configuration.	
Figure 8.	Balanced flow curve for reverse osmosis specific energy and water quality	
U	at various flux rates.	17
Figure 9.	Recovery and normalized permeate flow for the underflush configuration	19

Figure 10.	Unbalanced flow curve for reverse osmosis process power and water
	quality at 14.9 gallons feet per day 20
Figure 11.	Scanning Electron Microscope image of the foulant on the membrane surface 22
Figure 12.	Graphical representation of the inorganic constituents found on the
	membrane surface
Figure 13.	Reverse osmosis process specific energy comparison25
Figure 14.	Reverse osmosis process specific energy comparison for Year 0 to 5 30

List of Tables

Table 1.	Energy recovery devices in brackish water installations project reference	5
Table 2.	Affordable Desalination Collaboration study under-flush experiment matrix	9
Table 3.	Demonstration scale test potable water quality goals	. 11
Table 4.	Design feed water quality.	. 13
Table 5.	BWRO demonstration scale test equipment criteria.	. 14
Table 6.	Updated feed water quality.	. 23
Table 7.	Pump efficiencies for reverse osmosis specific energy calculations	. 27
Table 8.	Reverse osmosis power and reverse osmosis power cost comparison	. 29
Table 9.	Reverse osmosis power cost comparison	. 31
Table 10.	Conceptual capital cost to implement energy recovery for a full-scale	
	3-million gallons per day reverse osmosis train	. 31
Table 11.	Dissemination and outreach activities.	. 32

Executive Summary

A key challenge facing inland desalination today is to develop a new generation of reverse osmosis plants that deliver high quality, fresh water at reduced economic and environmental cost. Texas has a large reserve of brackish groundwater in its aquifers, approximately 125 million acre-feet in the Far West Texas region, where the Kay Bailey Hutchison Desalination plant is located. As the salinity level of the groundwater increases, the feed pressure required to desalt this water also increases in the reverse osmosis process. Membrane desalination is an energy intensive process, whereby energy is a major contribution to facility operation and maintenance cost. To reduce the cost of desalination, the key is to minimize energy consumption.

Two key areas of focus in this Texas Water Development Board study are minimizing energy consumption for brackish groundwater desalination through energy recovery and optimizing the achievable reverse osmosis recoveries of inland brackish water systems. The Affordable Desalination Collaboration was awarded a contract from the TWDB to pursue the following tasks.

- Test and demonstrate state of the art isobaric energy recovery technology in an optimized brackish water reverse osmosis design. The Affordable Desalination Collaboration-TWDB project achieved a 14 percent energy savings compared to a similar system but without energy recovery, and 24 percent compared to a traditional design without energy recovery or interstage boost.
- 2. Develop and demonstrate process designs that are possible as a result of the isobaric energy recovery technologies.

Galvanized by Affordable Desalination Collaboration's successful demonstration of incorporating isobaric energy devices in seawater reverse osmosis to reduce the energy consumption of the membrane desalination process, it is anticipated that the energy recovery technology can also be applicable to the brackish groundwater desalination market. However, traditional seawater reverse osmosis consists of single stage membrane processes, whereas brackish groundwater reverse osmosis can have two- or even three- stages. Given this difference in membrane configuration, the isobaric energy device will have to be configured differently as well. It is the purpose of this study to validate that the isobaric energy recovery device can be incorporated in brackish groundwater desalination plants and still save energy. To achieve this goal, different process configurations at different recovery points were tested.

The Affordable Desalination Collaboration Demonstration Pilot unit initially tested an optimized flow configuration. In traditional seawater designs where pressure exchangers have been primarily used the pressure exchanger booster pump is applied at outlet of the pressure exchanger unit, which is the feed to the reverse osmosis membranes. However, in a brackish water system there is an opportunity to optimize the location of the pressure exchanger booster pump by applying it in between the first and second reverse osmosis stages. In this position the pressure exchanger booster pump also acts as an interstage booster pump to help balance the flux between the first and second stages, thereby creating and optimized pressure exchanger design for brackish water applications. The optimum operating point was at 80 percent reverse osmosis Recovery. Full-scale model extrapolations to 3-million gallons per day reverse osmosis train

determined a 1.59 kilowatt hours per 1000 gallon reverse osmosis specific energy, which includes the pressure exchanger and pressure exchanger/interstage boost pump. This configuration minimizes energy consumption as compared to a similar 3-million gallons per day reverse osmosis train with permeate throttling, where the reverse osmosis specific energy was calculated to be 2.26 kilowatt hours per 1000 gallon.

The Affordable Desalination Collaboration-TWDB project also tested a brine recirculation process that is achievable by underflushing of the pressure exchanger unit. Flux decline occurred in the second stage of the reverse osmosis train during experiment runs at system recoveries over 85 percent, and repeated chemical cleaning cycles were not able to re-establish original flux conditions. The lag membrane element was sent for membrane autopsy and the results revealed presence of amorphous structures that were determined to be silicates, even though silica antiscalant was consistently dosed to prevent silica fouling.

A payback period of 5.05 years was calculated by dividing the initial capital investment over the annual energy savings for a 3-million gallon per day reverse osmosis train. A present worth analysis determined an energy savings over 20 years for \$891,415 for a 3 million gallons per day reverse osmosis train with an isobaric pressure exchanger system 80 percent reverse osmosis recovery, with a total capital cost (including debt service of 5 percent) for \$479,127. Compared to a reverse osmosis train without energy recovery, the present worth savings approximated \$412, 551.

1 Project Background

1.1 Introduction

A key challenge facing inland desalination today is to develop a new generation of reverse osmosis plants that deliver high quality, fresh water at reduced economic and environmental cost. Texas has a large reserve of brackish groundwater in its aquifers, approximately 125 million acre-feet in the Far West Texas region, where the Kay Bailey Hutchison Desalination plant is located. As the salinity level of the groundwater increases, the feed pressure required to desalt this water also increases in the reverse osmosis process. Membrane desalination is an energy intensive process, whereby energy costs makes up to 40 percent of the operating cost. To reduce the cost of desalination, the key is to minimize energy consumption.

Isobaric Pressure Exchanger energy recovery for seawater desalination is a technology that has been proven worldwide in the last decade. In United States, the Affordable Desalination Collaboration was formed in 2004 to fund and execute the first part (Affordable Desalination Collaboration I) of what has become a multiple phase Affordable Desalination Demonstration Project. The Affordable Desalination Collaboration built and operated a demonstration plant at the United States Navy's Seawater Desalination Test Facility in Pt. Hueneme, California and achieved remarkable results by desalinating seawater at energy levels between 6.0-6.9 kilowatthours per thousand gallons (1960-2250 kilowatt-hours per acre-foot). However, isobaric energy recovery for brackish groundwater systems has not been demonstrated in municipalities previously and the goal for this study is to incorporate isobaric pressure exchanger energy recovery devices in brackish groundwater reverse osmosis desalination.

The Affordable Desalination Collaboration represents a unique collaboration leading government agencies, municipalities, reverse osmosis manufacturers, consultants and professionals that are

working together to improve the designs and technology applied in state of the art desalination systems. Our demonstration plant, processes, and personnel have proven to meet project goals and produce valid data on the operation of desalination systems. A partial list of member/participants that contributed in the Affordable Desalination Collaboration-TWDB project includes:

- Carollo Engineers, Inc.
- Energy Recovery Inc.
- Hydranautics Membrane
- FilmTec Corporation
- Koch Membrane Systems
- Zenon
- Professional Water Technologies
- Toray Membrane America
- California Department of Water Resources
- City of Santa Cruz Water Department
- United States Bureau of Reclamation
- West Basin Water District
- Marin Municipal Water District
- San Diego County Water Authority
- California Energy Commission
- Municipal Water District of Orange County
- Naval Facilities Engineering Service Center
- New Water Supply Coalition (US Desal Coalition)

1.2 Purpose of the study

The objectives of the Affordable Desalination Collaboration are to demonstrate affordable, reliable, and environmentally responsible reverse osmosis desalination technologies and to provide a platform by which cutting edge technologies can be tested and measured for their ability to reduce the overall cost of the reverse osmosis treatment process. Affordable Desalination Collaboration-TWDB funded work included testing the following brackish water reverse osmosis process alternatives:

- 1. Test and demonstrate state of the art isobaric energy recovery technology in an optimized brackish water design in order to demonstrate energy savings over traditional designs.
- 2. Develop and demonstrate new process designs that are possible as a result of the isobaric energy recovery technologies. The project should use the Affordable Desalination Collaboration demonstration scale system to test and demonstrate these new flow schemes in order to push the recoveries beyond what has been traditionally achievable.

1.3 Organization of the report

This report contains five sections. Section 1 describes the background of the Affordable Desalination Collaboration and its experience on energy recovery technology, and relates how the technology will be applied for brackish water desalination in Texas. A technology review for isobaric energy recovery is included in Section 2, where an isobaric pressure exchanger will be incorporated in a brackish water reverse osmosis system to optimize energy consumption. In this section, the project approach and criteria are outlined. Section 3 consists of the pilot setup and experimentation protocols. Results and discussions for the pilot study, including a cost analysis for a full-scale (3 million gallons per day train) system are included in Section 4. Final conclusions and recommendations are summarized in Section 5.

2 Methodology

2.1 Problem statement

Brackish groundwater desalination via reverse osmosis is an energy intensive process. Encouraged by the success of reducing energy consumption for seawater reverse osmosis with isobaric energy recovery, it is anticipated that the energy recovery technology could be applied in brackish groundwater desalination. However, isobaric energy recovery has limited use in the brackish groundwater reverse osmosis market whereby the water recovery is maximized via different process configurations. In traditional isobaric energy recovery with seawater applications, the reverse osmosis process is usually a one-stage system with a water recovery of 40 to 50 percent. In brackish groundwater desalination processes, to meet the product water goals and maximize the water recovery, the reverse osmosis process is usually a two-stage system with a water recovery of 70 to 85 percent. Due to the different configurations of the brackish groundwater reverse osmosis process and the seawater reverse osmosis process, the incorporation of the isobaric energy recovery devices in the seawater to brackish groundwater systems will also differ.

Pressure exchanger isobaric energy recovery is a technology that has been used in the seawater reverse osmosis industry since 1997 (Hauge and Ludvigsen, 1999). It is currently the market leader amongst other energy recovery technologies in the seawater desalination market with over 7,000 installations in service worldwide. However, the pressure exchanger has only been applied to a relatively few brackish water systems providing little opportunity to demonstrate and optimize the technology in brackish water applications.

Pressure exchangers as energy recovery devices have been installed in brackish water treatment facilities worldwide to reduce energy consumption of desalinating water. Table 1 is a list of project references obtained from the manufacturer for the types of pressure exchangers installed.

Further follow-up indicated that while these membrane facilities mainly treat high TDS brackish water, the majority of the membrane trains are not two-stage systems like Kay Bailey Hutchison Desalination Plant. However, it is evident that the concept of energy recovery in brackish water desalination is a viable option for both single stage and two stage systems.

Quantity Installed	Туре	Location
1	PX-45SB	Mayan Desalination Services S.A.
2	PX-45SB	
2	PX-220B	St Water Purification Inc
6	PX-140SB	
7	PX-90SB	The Shores at Kohanaiki – Single Stage
3	PX-180B	Aramco Dahran Reverse Osmosis- Two Stage
3	PX-180B	Upgrade Drinking Water Production, Damman, Dahran
2	PX-70SB	DSD Shatin 1000 CMD Project
3	PX-220B	Altona – Two Stage

Table 1. Energy recovery devices in brackish water installations project reference.

2.2 Project approach and optimization criteria

2.2.1 Pressure Exchanger Isobaric Energy Recovery

The pressure exchanger unit utilizes the principle of positive displacement to pressurize filtered reverse osmosis feed water by direct contact with the concentrated high-pressure brine/reject stream from a brackish water reverse osmosis system. Pressure transfer occurs in longitudinal ducts in a ceramic rotor, which rotates inside a ceramic sleeve. Each duct operates as an individual isobaric vessel or chamber. The rotor-sleeve assembly is held between two ceramic end covers. At any given instant, half of the ducts are exposed to high pressure flow and half the ducts are exposed to the low pressure flow. As the rotor turns, ducts pass a sealing area that separates the high pressure flow from the low pressure flow. This separation allows the high and low pressure flows to operate independently at different pressures, rates and even in opposite directions. Figure 1 illustrates pressure exchanger operation, when the high and low-pressure flows are balanced i.e. B=D and I = H.

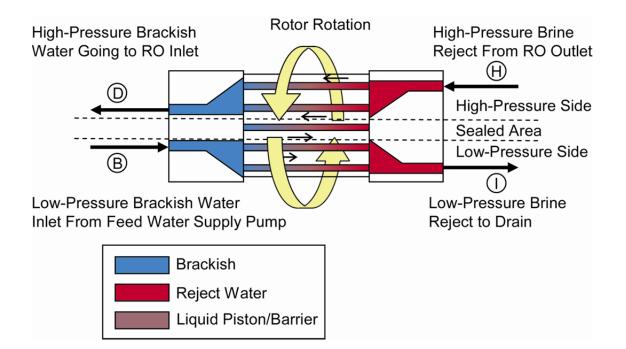


Figure 1. Pressure exchanger internal flow path.

Feed water from the supply pump flows into the low-pressure ducts on the left (B). This flow expels brine from the low-pressure ducts at the right (I). Similarly, after the rotor ducts rotate past a sealing area, high pressure brine flows into the high pressure ducts at the right (H) exposing the feed water to high pressure and expelling the feed water from the high pressure ducts on the left side (D). This two-stroke exchange process is repeated for each duct with every rotation of the rotor such that the ducts are continuously filling and discharging. At 1,200 revolutions per minute, one revolution is completed every one-twentieth seconds limiting the amount of mixing that can occur.

During each cycle the brine and reverse osmosis feed water are separated by a liquid piston barrier composed of a mixture of brine and feed water. The reverse osmosis feed is in direct contact with the liquid piston resulting in a small amount of contamination or mixing of brine and feed water and there are two ways that this mixing effect can be considered.

Considering a mass balance approach to the pressure exchanger, volumetric mixing is the ratio of the volume of brine that transfers into a volume feed water and can be calculated with the following equation independent of pressure exchanger high and low pressure flow balance:

 $Volumetric Mixing = \frac{Brine out Salinity - Feed in Salinity}{Brine in Salinity - Feed in Salinity}$

where salinity is measured at the inlet and outlet connections of the pressure exchanger device or array of pressure exchanger devices. Volumetric mixing is a function of the ratio of the high and low-pressure flow rates, but it is independent of the membrane recovery rate. Volumetric mixing in a pressure exchanger device is about 6 percent when the high and low-pressure flow rates are equal.

Practically, this volumetric mixing must be accounted for during the reverse osmosis process modeling to determine the impact to the feed pressure and permeate total dissolved solids, which both will increase as a result of the increase in feed water salinity. The percent increase in salinity at the feed to the reverse osmosis membranes can be approximated by the empirically arrived at equation below:

SI \cong R ×M×1.04 (ERI Doc. No. 80088-01)

where:

SI = salinity increase

R = membrane recovery (affects concentration difference between feed and brine)

M = volumetric mixing (approximately 6 percent @ balanced flows)

It is important to distinguish between lubrication flow (or leakage) and mixing in isobaric energy recovery devices. Lubrication flow occurs primarily at the seals, which are located at the ends of rotor ducts. High-pressure flow leaks to low pressure flow resulting in a slight loss from the high pressure inlet flow (H) to the high pressure outlet flow (D) and a corresponding gain from the low pressure inlet flow (B) to the low pressure outlet flow (I). Mixing occurs within the rotor ducts and does not change the lubrication flow rates. The lubrication flow rate may change if the seals become damaged, however, mixing will not increase with time or wear. Mixing and lubrication flow are independent and unrelated (ERI Doc. No. 80088-01)

2.2.2 Pressure exchanger system design and operation

Figure 2 shows the flow path of a typical BWRO system. A feed water supply pump provides sufficient feed flow and pressure to the inlet of the main high pressure pump and pressure exchanger. The main high-pressure pump flow (C) is equal to the permeate flow (J) plus a small amount equal to the lubrication/leakage flow in the pressure exchanger. The pressurized feed stream (D) exiting the pressure exchanger combines with the main high-pressure pump flow to feed the reverse osmosis membranes. The reject brine from the reverse osmosis membranes (H) passes into the pressure exchanger, where its pressure and flow are transferred directly to a portion of the feed water. The pressure exchanger/Interstage boost pump (not the main highpressure pump) is required to circulate the flow through the high-pressure circuit composed of flows, D, E, F/G and H. In traditional single stage seawater designs the pressure exchanger boost pump is applied at the outlet of the pressure exchanger (D). However, there is an opportunity for optimization in a 2-stage brackish water design by applying the pressure exchanger boost pump in between the first and second stages (MacHarg and McClellan, 2004). In this position, the pressure exchanger/Interstage boost pump also acts as an reverse osmosis interstage boost pump to help balance flux between the first and second stages. This booster pump location provides for an optimized isobaric energy recovery configuration for the brackish water desalination process.

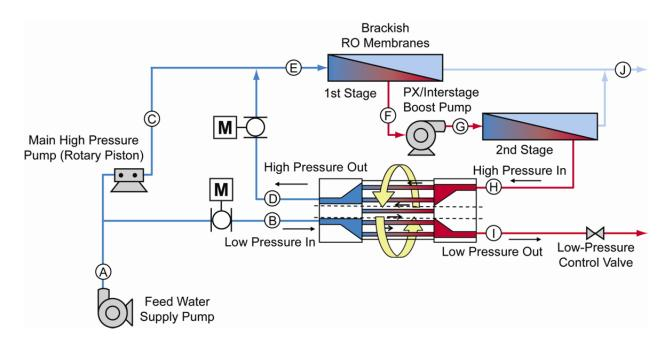


Figure 2. Optimized brackish water reverse osmosis system design.

In a brackish water reverse osmosis system with isobaric energy recovery, the main highpressure pump is sized to equal the reverse osmosis permeate flow plus the small amount of pressure exchanger lubrication/leakage flow, not the full feed flow. Therefore, the pressure exchanger significantly reduces flow through the main high-pressure pump. This point is significant because a reduction in the size of the main high-pressure pump results in lower capital and energy costs. Because of the pressure exchange process inherent in the pressure exchanger, the high and low pressure flows are independent and must be controlled separately. In Figure 2, the high pressure flow is controlled through variable frequency drive operation of the boost pump and a high pressure flow meter and the low pressure flow is controlled via the low pressure control valve and a separate flow meter. It is traditional to maintain the high pressure and low pressure flows at approximately equal rates, but in some cases, it can be desirable to create an imbalance in these flows.

2.2.3 Balanced flow, over-flush and under-flush

There are several ways in which the low and high-pressure flows can be adjusted during pressure exchanger operation.

- Balanced pressure exchanger Flows Low pressure inlet flow equals the high pressure outlet flow or B = D and H = I. At balanced flows the membrane recovery (J/E) and system recovery (J/A) are equal.
- Over-flush The ratio of low-pressure inlet flow divided by high-pressure outlet flow is greater than 1. Over-flush occurs when B > D, I > H and decreases system recovery (J/A).
- Under-flush The ratio of low-pressure inlet flow divided by high-pressure outlet flow is less than 1. Under-flush flow occurs when D > B, H > I and can be used to increase system recovery (J/A) while maintaining or decreasing reverse osmosis recovery (J/E).

Flows B and I are controlled using the low pressure control valve and are independent from flows D and H. Flows D and H are controlled by a variable frequency drive on the pressure exchanger/interstage booster pump.

To reduce mixing in isobaric devices excess feed water is supplied to over-flush the chambers of any residual brine. Over-flushing reduces mixing in the energy recovery device as illustrated in Figure 3. However, this over-flush condition will require increased feed flow, reducing system recovery. Under-flushing can be used to create a brine recirculation process to decrease reverse osmosis recovery while maintaining or increasing system recovery.

2.2.4 Brine recirculation process for higher system recovery

By incorporating the pressure exchanger into a reverse osmosis system, brine recirculation to yield an increased overall system recovery can be achieved by unbalancing the flows through the pressure exchanger device. Under-flushing can reduce reverse osmosis recovery while maintaining or increasing system recovery. Recirculation of the reverse osmosis brine with the source water will occur to produce the increase in reverse osmosis feed flow i.e. lower reverse osmosis recovery. Under-flushing the pressure exchanger to induce brine recirculation is part of the test conditions outlined for this study. The advantages of this mode of operation include:

- Improved membrane boundary layer condition by maintaining "high" velocity flows
- Maintain brine flow requirements within manufacturers' specifications
- Maximum allowable recoveries within manufacturer's specifications

Table 2 provides a matrix of system recovery to reverse osmosis recovery points that were tested at 14.9 gallons per foot per day. When under-flushing the pressure exchanger for higher system

recovery, the procedure was to set the system recovery equal to the reverse osmosis recovery and then increase the system recovery in 5 percent increments. X's represent points that were successfully tested and O's represent points that were tested but rapid scaling prevented data collection.

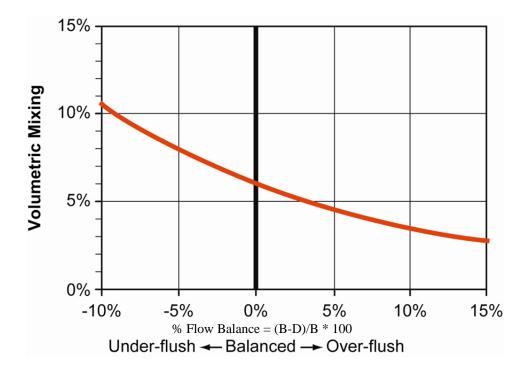


Figure 3. Balanced flow, over and under-flushing versus pressure exchanger mixing (ERI Doc No. 80088-01).

 Table 2.
 Affordable Desalination Collaboration study under-flush experiment matrix.

		Percent reverse osmosis recovery			
		75	80		
covery	75	X			
em Re	80	х	x		
Percent System Recovery	85	X	x		
Perce	90	X	0		

3 Project implementation

The Affordable Desalination Collaboration operated at the Kay Bailey Hutchison Desalination Plant and used the same feed water as the full-scale plant diverted following sand removal. The desalination plant draws feed water from a number of brackish groundwater wells from the Hueco-Mesilla Bolson (Basin) in El Paso, Texas. Figure 4 shows the location of the Affordable Desalination Collaboration demonstration pilot unit at the Kay Bailey Hutchison Desalination Plant. The demonstration system was designed to closely mimic the full-scale plant so that comparisons could be made between the pilot system performance and the full-scale plant performance. While evaluating these brackish water process alternatives, it is important that product water quality met primary and secondary standards. Potable water quality goals for this Affordable Desalination Collaboration-TWDB study are summarized in Table 3.

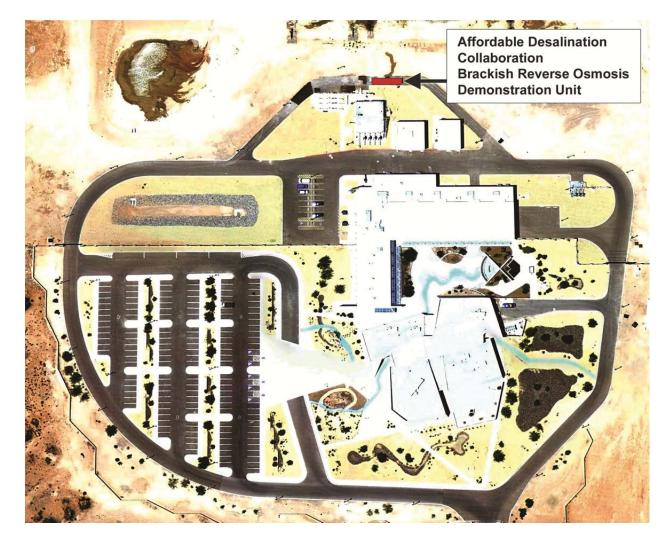


Figure 4. Aerial view of the Kay Bailey Hutchison Desalination Plant and Affordable Desalination Collaboration demonstration pilot location.

Value			
e			
e			

Table 3. Demonstration scale test potable water quality goals.

1. U.S. Environmental Protection Agency Secondary Standard

2. U.S. Environmental Protection Agency Primary Standard *Source:* EPA 816-F-09-0004, May 2009

3.1 Pilot plant set-up

In January of 2010, the Affordable Desalination Collaboration demonstration unit was reconfigured to a two-stage brackish water system and was mobilized to the Kay Bailey Hutchison Desalination Plant in El Paso, Texas (Figure 5). The startup testing initiated in February 2010, and testing continued through December 2010.



Figure 5. Affordable Desalination Collaboration pilot demonstration unit (Single Stage left view, Two Stage right view).

The Kay Bailey Hutchison Desalination Plant uses the same pretreatment and membranes (Hydranautics ESPA 1) as the Affordable Desalination Collaboration system (Figure 6). The two stage 2:1 array with seven 8-inch elements configuration in each vessel is also identical. At the Kay Bailey Hutchison Desalination Plant, the permeate flux between the reverse osmosis stages is balanced by permeate throttling. In the demonstration unit, permeate flux balance is achieved via an inter-stage boost pump. Balancing the permeate flux between membrane stages has the advantages of minimizing the rate of foulant deposition over the greatest membrane area and improving the permeate quality when the flux is increased in the later stages. To maintain the flux balance between stages, first stage permeate can be throttled to generate sufficient permeate back-pressure to balance flux, the rule of thumb is not to exceed 30 pressure per square inch permeate back-pressure. At permeate back-pressures beyond 30 pressure per square inch, operating cost savings can be realized by investing capital costs into an inter-stage boost pump or an energy recovery device.

The significant differences in the pilot unit are the pump type for the feed water into the reverse osmosis, inter-stage boost pump, energy recovery system, and motor and pump efficiency. Recovery for the Affordable Desalination Collaboration system included the identical 80 percent recovery operating point as Kay Bailey Hutchison Desalination Plant.

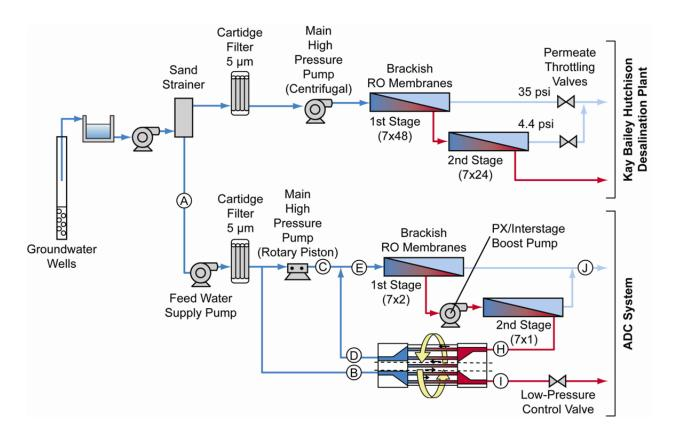


Figure 6. Process schematic with the Kay Bailey Hutchison Desalination Plant and Affordable Desalination Collaboration systems.

3.2 Source water characterization

The Kay Bailey Hutchison Desalination Plant is supplied by brackish groundwater wells from the Hueco-Mesilla Basin, where the total dissolved solids of the combined feed into the plant averages a total dissolved solids of approximately 2,000 milligrams per liter. Table 4 lists the water quality constituents in the design feed water for the demonstration testing.

Constituent	Unit	Concentration		
Calcium	milligrams per liter	135		
Magnesium	milligrams per liter	35		
Sodium	milligrams per liter	609		
Potassium	milligrams per liter	19		
Barium	milligrams per liter	0.11		
Strontium	milligrams per liter	2		
Carbonate	milligrams per liter as	0.2		
	Calcium Carbonate			
Bicarbonate	milligrams per liter as	57		
	Calcium Carbonate			
Sulfate	milligrams per liter	187		
Chloride	milligrams per liter	1093		
Fluoride	milligrams per liter	0.6		
Nitrate	milligrams per liter	0.1		
Silica	milligrams per liter	32		
Temperature	degrees Celsius	26		
pH	pH unit	7.2		
TDS	milligrams per liter	2183		
Turbidity	Nephelometric Turbidity Unit	< 1		

Table 4.Design feed water quality.

3.3 Equipment

This section will describe the major equipment that make up the demonstration test unit. The criteria used to size the demonstration scale brackish water reverse osmosis and cartridge pretreatment equipment are presented in Table 5.

3.4 Project monitoring and reporting

Deliverables for the Affordable Desalination Collaboration-TWDB project were provided in the form of monthly reports. According to TWDB Contract Number 0804830845 Sect II, Art III.5, "The contractor will submit progress reports with submittal of payments according to the payment submission schedule. Progress reports shall be in written form and shall include a brief statement of the overall progress made since the last status report; a brief description of any problems that have been encountered during the previous reporting period that will affect the study, delay the timely completion of any portion of this contract, inhibit the completion of or cause a change in any of the study's products or objectives; and a description of any action the contractor plans to take to correct any problems that have been encountered."

Parameter	Value
Feed, flush, cleaning pump	
Manufacturer/model	AMPCO, ZC2 2.5 x 2
Duty range	170 gallons per minute @
Duty range	80 feet Total Dynamic Head
Cartridge filter	
Manufacturer/model	Eden Excel, 88EFCT4-4C150
Quantity	22
String wound cartridge specs	#XL1-EP050-PLC40, 5 micron
Pressure vessels	
Manufacturer/model	Codeline, 80A100-7
Quantity	3
No. of membrane elements per vessel	7
Membrane elements	
Manufacturer/model	Hydranautics ESPA1-7
Quantity	21
Diameter	8 inches
Surface area	400 square feet
Total membrane area (A_{svs})	8,400 square feet
Permeate Flow	12,000 gpd
Salt Rejection	99.3%
Maximum Operating Temperature	113 °F (45 °C)
pH Tolerance	2-10
The stated performance is initial (data taken after 30 minutes of operation), based on the following conditions:	1500 PPM NaCl solution 150 psi (1.05 MPa) Applied Pressure 77 °F (25 °C) Operating Temperature 15% Permeate Recovery 6.5 - 7.0 pH Range
	Reference
High pressure pump	
Pump type Manufacturer/model	Positive Displacement, Variable Frequency Drive Danfoss 2 x APP-10.2
High pressure pump flow	40-90 gallons per minute (7-15 gallons per square foot of membrane per day)
High pressure nump total dynamic head	349 – 2,698 feet water
High pressure pump total dynamic head	(150 - 1, 160 pounds per square inch)
pressure exchanger boost pump	
Pump type	Multi-stage centrifugal, VFD
Manufacturer/model	Energy Recovery, Inc. HP-8504
pressure exchanger boost pump total	70– 115 feet water
dynamic head	(30 - 50 pounds per square inch)
Energy recovery device	
	Pressure Exchanger
Manufacturer/model	Energy Recovery, Inc. PX-45S BW
Quantity	1
Pump type Manufacturer/model pressure exchanger boost pump total dynamic head <i>Energy recovery device</i> Type Manufacturer/model	Energy Recovery, Inc. HP-8504 70–115 feet water (30 – 50 pounds per square inch) Pressure Exchanger Energy Recovery, Inc. PX-45S BW

Table 5.BWRO demonstration scale test equipment criteria.

4 Results

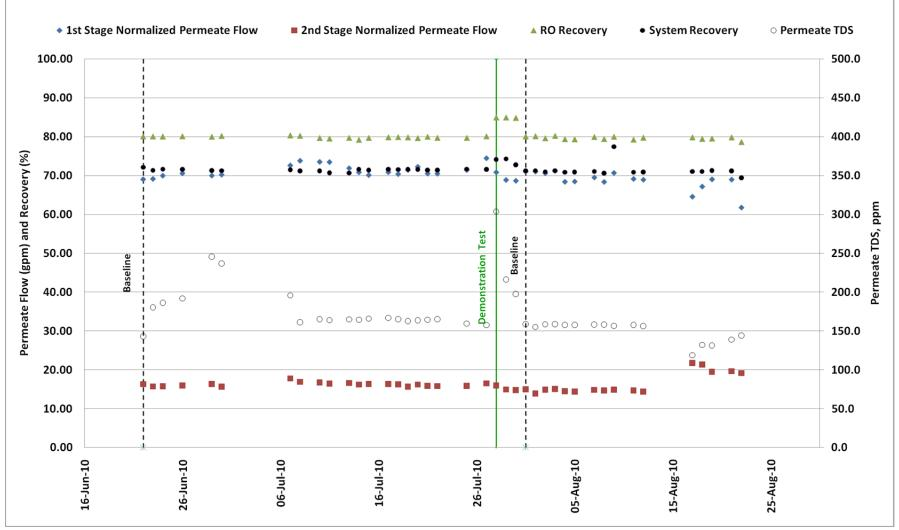
4.1 Optimized isobaric energy configuration

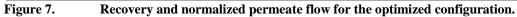
To achieve and mimic the 80 percent reverse osmosis recovery at the Kay Bailey Hutchison Desalination Plant, the resulting reverse osmosis brine flow was below the normal operating range of the energy recovery (PX-45S) unit. To simulate full-scale pressure exchanger operation and maintain the manufacturer recommended of less than 5 percent salinity increase at the reverse osmosis feed, over flushing of the pressure exchanger system was performed. Figure 7 illustrates the results of the reverse osmosis, overall system recovery, and the normalized permeate flows from each stage of the demonstration pilot unit in the optimized pressure exchanger/interstage booster configuration. Relative stable operation was observed during the demonstration period. Optimization experiments were conducted from February 2010 to August 2010. Due to over flushing of the pressure exchanger, the reverse osmosis recovery is greater than the system recovery. The 80 percent reverse osmosis recovery was established as baseline for the system during optimization experiments. Periodically the system would be operated at 80 percent recovery to ensure that the system was maintaining stable performance between operating points.

Figure 8 shows how the reverse osmosis specific energy consumption and water quality vary with varying recovery and flux at balanced pressure exchanger flows i.e., System recovery = reverse osmosis recovery. The following points of interest can be observed from the graphs:

- There is an optimum point or low energy point that occurs around 80 percent recovery as shown in Figure 8. This appears to be analogous to a similar optimum point that occurs in single stage seawater systems at around 35-40 percent recovery (MacHarg, 2003).
- Energy consumption appears to increase proportionally with increasing flux between 12-16 gallons feet per day.
- As expected, water quality improved with increasing flux according to membrane solubility laws and decreased with increasing recovery due to the increase in brine concentration.

New membranes were tested and therefore produced the best possible results in terms of energy consumption. Extended testing could be conducted to determine the effect of membrane aging on energy consumption between cleaning cycles, however, membrane projections can provide designers with a good understanding of system performance over time if long-term experiments cannot be executed due to time constraints.





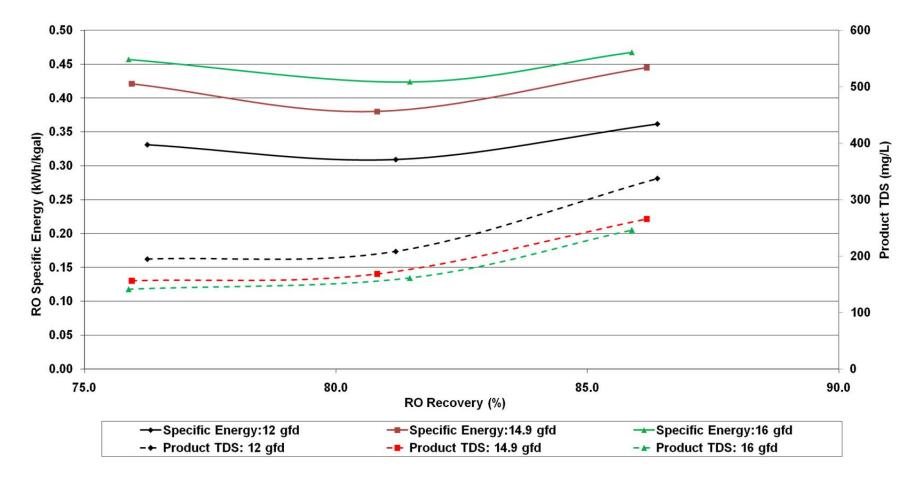


Figure 8. Balanced flow curve for reverse osmosis specific energy and water quality at various flux rates.

4.2 Brine recirculation configuration (under-flush)

To exceed the 80 percent system recovery, a 2-month long-term test was carried out that included brine recirculation by under-flushing. The resulting reverse osmosis recovery in this configuration will be lower than the system recovery, and in this unbalanced flow scheme, the system is synonymous to brine recycling where the reverse osmosis unit produces more reject flow to feed the pressure exchanger unit. Figure 9 illustrates the results of the reverse osmosis and overall system recovery, and the normalized permeate flows from each stage in the pilot unit for the under-flushing configuration. Under-flush flow testing was conducted from August 2010 to December 2010.

Second stage flux decline was continually observed despite several cycles of high pH cleaning to remove possible organic foulants. Although the reverse osmosis recovery was returned to baseline conditions after each clean, flux decline continued to affect the optimal operation of the pilot. In September, the lag membrane element in the second stage was sent for membrane autopsy to determine the cause for flux decline and new second stage membranes were installed in the reverse osmosis unit. Membrane autopsy results were received in November 2010, and revealed no visible foulants or mineral scalants on the membrane surface. Energy dispersive X-ray analysis showed a high concentration of silica presence (45.8 percent). Even with silica-specific anti-scalant dosing, fouling in the second stage was persistent at system recoveries of 85 percent due to super-saturation of silica in the brine concentrate.

Figure 10 shows how the energy consumption and water quality vary as the system recovery increased, while maintaining a constant reverse osmosis recovery with brine recirculation through under-flushing the pressure exchanger. A flux of 14.9 gallons per feet per day was maintained for the 75 percent and 80 percent reverse osmosis recovery regimes. The following points of interest can be observed from the graphs:

- At 75 percent reverse osmosis recovery increasing system recovery resulted in a steady increase in energy use, compared to the balanced flow conditions where their appeared to be a low energy inflection point around 80 percent recovery.
- Between 80-85 percent system recovery, there was minimal difference in performance between the 75 percent and 80 percent reverse osmosis recovery points. However, with 75 percent reverse osmosis recovery we were able to achieve 90 percent system recovery, while at 80 percent reverse osmosis recovery the system recovery could not exceed 85 percent without rapid scaling.
- Permeate water quality decreased significantly with increasing system recovery due to increasing brine salinity.

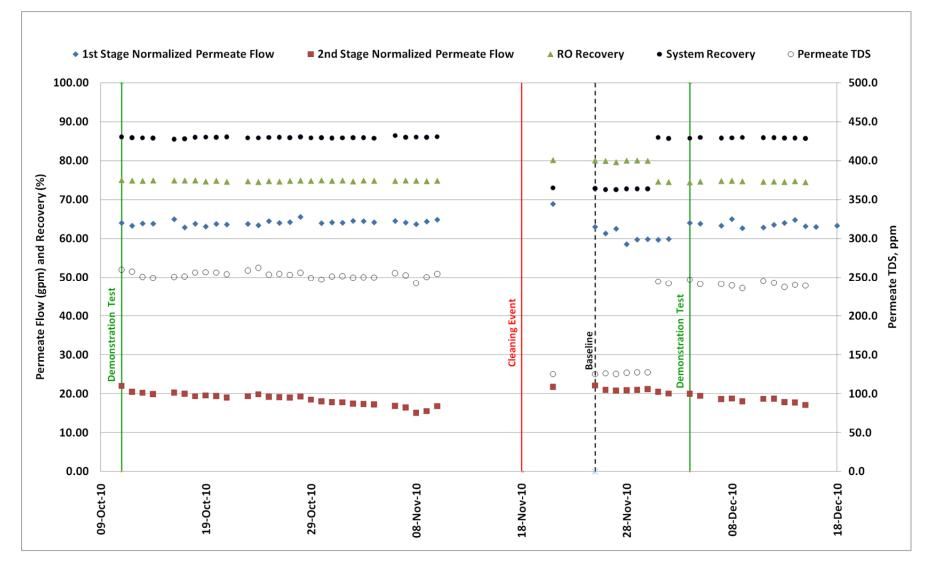


Figure 9. Recovery and normalized permeate flow for the underflush configuration.

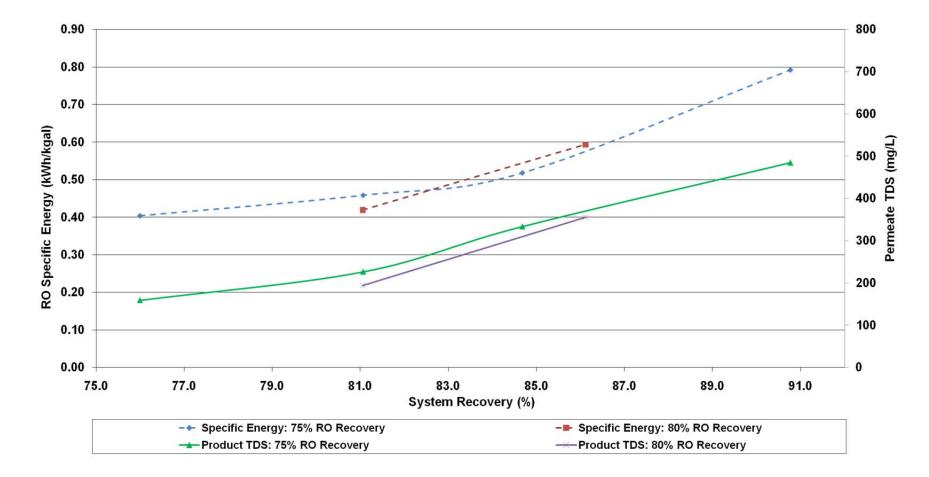


Figure 10. Unbalanced flow curve for reverse osmosis process power and water quality at 14.9 gallons feet per day.

4.3 Reverse osmosis membrane scanning electron microscopy and elemental analysis

Experiments conducted between February 2010 and August 2010 to determine the optimum operating points for the Affordable Desalination Collaboration Demonstration Unit included higher reverse osmosis recovery runs up to 90 percent. During this testing period, a continuous permeate flux decline in the second stage of the reverse osmosis train was observed as reverse osmosis recovery was increased. The reduction in the permeate production in the second stage membranes was compensated by an increased permeate production in the first stage membranes at the set reverse osmosis recovery. Despite several cleaning cycles to remove organic foulants, the gradual decline in the second stage flux could not recovered completely. In September 2010, the lag membrane element in the second stage reverse osmosis train was removed for Scanning Electron Microscopy and elemental analysis for membrane autopsy.

No visible foulants, mineral scalants, or membrane discoloration was observed when the membrane sheets were dissembled from the element casing. Under 1050X magnification on the Scanning Electron Microscopy, amorphous structures on the membrane surface were detected as seen in Figure 11. Further elemental analysis conducted for the membrane surface revealed a high presence of silica and sulfur, as shown in Figure 12.

The antiscalant dosed in the pilot is reported to be effective for silica concentrations up to 300 milligrams per liter, and the manufacturer has cited other cases where stable reverse osmosis operation was observed for silica concentrations up to 340 milligrams per liter. At 80 percent and 85 percent reverse osmosis recoveries, the silica concentrations in the reject were 156 and 208 milligrams per liter, respectively. Once the reverse osmosis recovery approached 90 percent, the silica concentration in the reject stream increased to 312 milligrams per liter. However, trivalent ions in the water, such as iron and aluminum can effectively bind with silica in the water and form silica-metal complexes even before silica reaches its supersaturation level in the presence of antiscalants, as seen from the presence of iron and silica on the membrane surface in Figure 12. Sulfur presence can be attributed to the polysulfone support layer of the membranes.

4.4 Energy requirements of an optimized brackish groundwater desalination system

4.4.1 Model assumptions

During the testing period from February 2010 to December 2010, feed water quality fluctuated from the projected design water quality due to the activation of higher salinity brackish wells to supply feed water into the plant. A separate feed water analysis was conducted in July 2010 and the results indicated that the feed water TDS increased by 1,000 milligrams per liter compared to the design water quality data (Shown in Table 4). The updated feed water analysis is presented in Table 6.




Figure 11. Scanning Electron Microscope image of the foulant on the membrane surface.

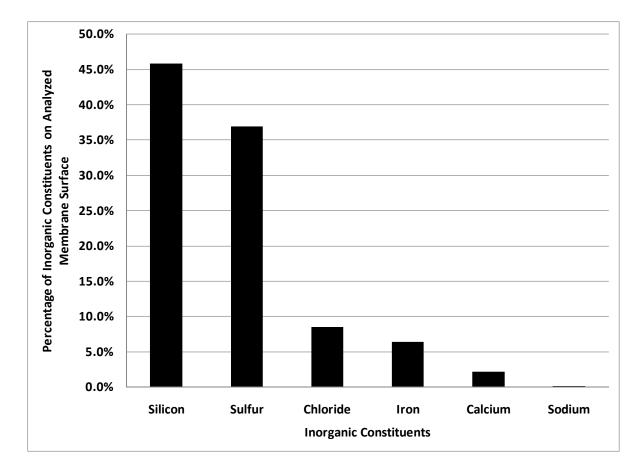


Figure 12. Graphical representation of the inorganic constituents found on the membrane surface.

. .

		Updated	Original
Constituent	Unit	Concentration	Concentration
Calcium	milligrams per liter	147	135
Magnesium	milligrams per liter	38	35
Sodium	milligrams per liter	963.6	609
Potassium	milligrams per liter	34	19
Barium	milligrams per liter	0.05	0.11
Aluminum	micrograms per liter	70	-
Strontium	milligrams per liter	4.45	2
Iron	micrograms per liter	679	-
Carbonate	milligrams per liter as Calcium Carbonate	0.6	0.2
Bicarbonate	milligrams per liter as Calcium Carbonate	89.6	57
Sulfate	milligrams per liter	320	187
Chloride	milligrams per liter	1600	1093
Fluoride	milligrams per liter	0.5	0.6
Nitrate	milligrams per liter	2.0	0.1
Silica	milligrams per liter	31.2	32
Temperature	degrees Celsius	26.5	26
pH	pH unit	7.8	7.2
TDS	milligrams per liter	3231	2183
Turbidity	Nephelometric Turbidity Unit	< 1	< 1

Table 6.Updated feed water quality.

Reverse osmosis membrane modeling simulations for the demonstration unit operations was calibrated against the actual demonstration data at the 80 percent recovery baseline condition. The predicted feed pressure for the projected high-pressure pump and reject/brine pressure were within 1-5 percent of the actual operating data. Given the level of accuracy of our model predictions, full-scale extrapolation was simulated for the 80 percent reverse osmosis Recovery with and without pressure exchanger.

The energy required to produce fresh water from brackish water is defined by the specific power consumption of the desalination system, (i.e., the power per unit of time required to produce a unit of water.) The specific energy for the reverse osmosis process includes the main horsepower pump power and pressure exchanger interstage/booster pump power divided by the permeate flow rate. The power required for brackish raw water supply, pretreatment, post treatment and distribution is not included. We have chosen to isolate the reverse osmosis process specific energy for the following reasons:

- The reverse osmosis process specific energy is the least understood and most over estimated energy number in the total treatment process.
- The pre-treatment, concentrate disposal and post treatment energy requirements varies from site to site for brackish water treatment.

In Figure 13, the reverse osmosis process specific energies were compared. The actual Affordable Desalination Collaboration test results are presented on the left, while the extrapolations to a full-scale 3 million gallons per day system are presented on the right. Several scenarios were considered:

- Affordable Desalination Collaboration Actual:
 - "80 percent reverse osmosis Recovery Baseline (pressure exchanger + Boost Pump)": Actual demonstration test results from the Affordable Desalination Collaboration demonstration unit for the overflush configuration with pilot pump and motor efficiencies.
 - "75 percent reverse osmosis-85 percent System Recovery (pressure exchanger + Boost Pump):

Actual demonstration test results from the Affordable Desalination Collaboration demonstration unit for the underflush configuration with pilot pump and motor efficiencies.

- Affordable Desalination Collaboration Calculated:
 - "Full-Scale 80 percent reverse osmosis Recovery (pressure exchanger + Boost Pump)":

3 million gallons per day full-scale reverse osmosis train projection using pump energy requirements from the pilot 80 percent reverse osmosis Recovery Baseline (pressure exchanger) test data, accounting for additional 5 percent salinity increase of the reverse osmosis feed due to mixing in the pressure exchanger. Pump and motor efficiencies for the high pressure feed pumps were obtained from Kay Bailey Hutchison Desalination Plant's pump data, whereas assumptions for the interstage boost pump and motor efficiencies were obtained from manufacturer pump curves.

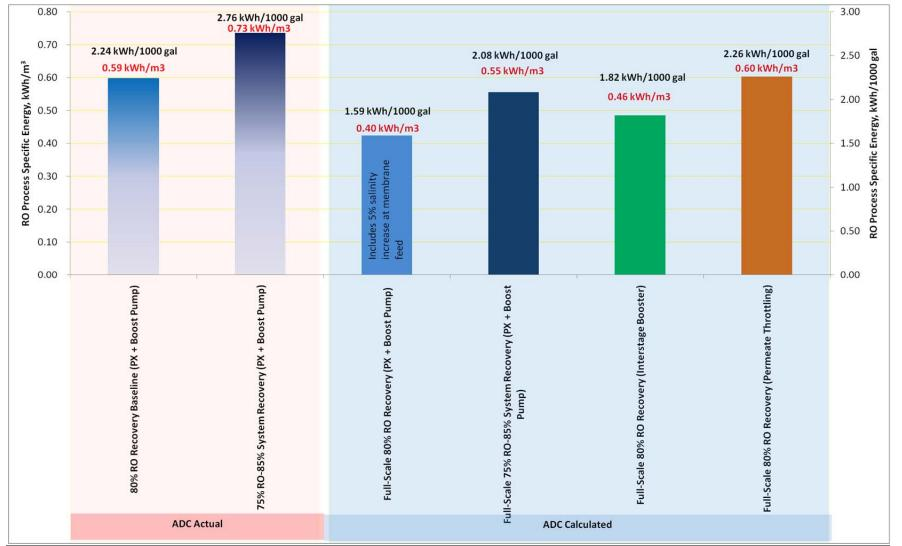


Figure 13. Reverse osmosis process specific energy comparison.

• "Full-Scale 75 percent reverse osmosis-95 percent System Recovery (pressure exchanger + Boost Pump)":

3 million gallons per day full-scale reverse osmosis train projection using pump energy requirements from the pilot 75 percent reverse osmosis-85 percent system Recovery (pressure exchanger) test data. Pump and motor efficiencies for the high pressure feed pumps were obtained from Kay Bailey Hutchison Desalination Plant's pump data, whereas assumptions for the interstage boost pump and motor efficiencies were obtained from manufacturer pump curves.

• "Full-Scale 80 percent reverse osmosis Recovery with Interstage Boost":

3 million gallons per day full-scale reverse osmosis train projection for a reverse osmosis recovery of 80 percent without pressure exchanger, but with an interstage boost pump to achieve flux balance in between two stages. Pump and motor efficiencies for the high pressure feed pumps were obtained from Kay Bailey Hutchison Desalination Plant's pump data, whereas assumptions for the interstage boost pump and motor efficiencies were obtained from manufacturer pump curves.

"Full-Scale 80 percent reverse osmosis Recovery with Permeate Throttling":
 3 million gallons per day full-scale reverse osmosis train projection for a reverse osmosis recovery of 80 percent without either pressure exchanger or an interstage boost pump. Permeate throttling was modeled here to simulate Kay Bailey Hutchison reverse osmosis process conditions. Pump and motor efficiencies for the high pressure feed pumps were obtained from Kay Bailey Hutchison Desalination Plant's pump data.

The assumed pump efficiencies are presented in Table 7. At the same feed total dissolved solids and system pump efficiency into the system, in decreasing specific energy ranking:

- Full-Scale 80 percent reverse osmosis Recovery with Permeate Throttling
- Full-Scale 75 percent reverse osmosis-85 percent System Recovery with pressure exchanger + Boost Pump
- Full-Scale 80 percent reverse osmosis Recovery with Interstage Boost
- Full-Scale 80 percent reverse osmosis Recovery with pressure exchanger + Boost Pump

An energy savings comparison was performed for the full-scale 3 million gallons per day flow scenario using the Full-Scale 80 percent reverse osmosis Recovery with pressure exchanger + Boost Pump as a baseline. At full-scale flows, the Full-Scale 80 percent reverse osmosis Recovery with pressure exchanger + Boost Pump configuration will save 13 percent energy consumed compared to the Full-Scale 80 percent reverse osmosis Recovery with Interstage Boost configuration, 24 percent compared to Full-Scale 75 percent reverse osmosis-85 percent System Recovery with pressure exchanger + Boost Pump configuration, and 30 percent compared to the Full-Scale 80 percent reverse osmosis Recovery with Permeate Throttling configuration.

	High Pressure / Feed Pump		Boost Pump			
VFD Efficiency 95%	Flow (gpm)	Pressure (psi)	Assumed Pump/Motor Efficiencies (%)	Flow (gpm)	Pressure (psi)	Assumed Pump/Motor Efficiencies (%)
80% reverse osmosis Recovery (pressure exchanger + Boost Pump)	2088	133	81/94.5	809	40	77/95
80% reverse osmosis Recovery (Interstage Boost)	2604	109	81/94.5	1159	90	77/95
80% reverse osmosis Recovery (Permeate Throttling)	2604	187	81/94.5	-	-	-
75% reverse osmosis- 85% System Recovery (pressure exchanger + Boost Pump)	2090	177	81/94.5	1180	46	77/95

Table 7. Pump efficiencies for reverse osmosis specific energy calculations.

4.5 Life-cycle cost analysis

Incorporating isobaric energy recovery to an existing brackish water desalination facility provides the opportunity to reduce power consumption and power cost over the life of the facility. Cost savings associated with a reduction in specific energy in a desalination system with an integrated energy recovery device may offset the additional capital cost when compared to a brackish water desalination system with permeate thottling. Figure 14 provides a specific energy modeled comparison at year 0 and year 5 membrane life for a 3 million gallon per day brackish desalination train. The specific energy data was calculated based on the same water quality conditions as outlined in Table 6. In order to evaluate the life-cycle cost, year 0 and year 5 specific energy were averaged for both the Full Scale 80 percent recovery with Energy Recovery and the Full Scale 80 percent recovery with permeate thottling as shown in Figure 13.

One must consider the additional capital cost associated with implementing energy recovery technology to an existing system and the debt service associated with the cost of the capital. Table 10 provides a conceptual cost to implement energy recovery into a 3 million gallon per day train (Similar to the Kay Bailey Hutchison Desalination Plant's train configuration)

Factors that affect the capital and energy cost include the facilities on-line use, energy cost, rebate incentive from power suppliers, interest/ bond rate for capital improvement, and inflation rate.

The following assumptions are made for this conceptual life-cycle cost analysis:

- On-line use factor = 90 percent
- Energy Cost = \$0.095 per kilowatt hour (United States Energy Information Administration).
- Annual energy inflation rate of 3 percent used based on Texas average annual energy inflation from 1990 to 2009 (United States Energy Information Administration).
- No utility rebate incentive used in cost analysis.
- 5 percent annual interest rate for interest rate for energy recovery device capital improvement.
- 20 year project life cycle
- Membrane life of 5 years (Used to determine the Average Specific Energy)
- 5 year average Reverse Osmosis specific energy for 3 million gallon per day train at 80 percent recovery with Energy Recovery Device is 1.70 kilowatt hour per 1000 gallons
- 5 year average Reverse Osmosis specific energy for 3 million gallon per day train at 80 percent recovery with Permeate Thottling for Stage flux balance is 2.34 kilowatt hour per 1000 gallons

The following calculation shows the specific energy savings of a 3 million gallons per day train with Energy Recovery when compared with a 3 million gallons per day train with Permeate Thottling using the assumptions above:

Average reverse osmosis specific energy savings=

- =2.34 kilowatt hours per 1000 gallons 1.70 kilowatt hour per 1000 gallons
- = 0.64 kilowatt hour per 1000 gallons

Payback period is defined as the length of time for the cumulative net annual profit to equal the initial investment. Therefore:

Payback = <u>initial investment</u> Net annual profit

To determine the payback period in implementing energy recovery a conceptual capital cost is use as the initial investment and the net annual profit is the energy saving realized by energy recovery technology. Therefore:

Initial investment = \$302,500.00 (*Refer to Table 10 for breakdown of conceptual cost*)

3 million gallons per day Train Permeate Production with 90 percent online use factor = 112,500 gallons per hour.

Table 8 below outlines the reverse osmosis power cost associated with a permeate thottled train configurations and train with energy recovery. The table provides a resulting annual power cost savings using energy recovery of (\$219,077 - \$159,158)= \$59,919.

Configuration for 3 MGD train at 80% recovery	Specific Energy Kwh/1000 gallons	reverse osmosis Power Consumed (based on 5 year Average Specific Energy and 90% online use)		reverse osmosis Power Cost per year (based on Energy cost of \$0.095/KWh)	
Train with Permeate Thottling	2.34	263.25 kw	\$	219,077	
Train with Energy Recovery MGD = million gallons per day % = percent kw = kilowatt	1.70	191.25 kw	\$	159,158	
Payback = <u>initial investmer</u> Net annual profi	nt t (Energy Savings)	<u>= \$302,500.00 = 5</u> .05 yea \$59,934.81	r		

Table 8. Reverse osmosis power and reverse osmosis power cost comparison.

In addition to determining the simple payback, a 20 year life cycle analysis is important to determine the anticipated 20 year present worth of the investment. This conceptual project cost analysis accounts for energy inflation over time as well as the cost to finance the capital investment. The same 90 percent on-line use factor is used for the life cycle analysis.

The uniform series present worth calculation is used to determine the impact of inflation over time and is shown as present worth reverse osmosis power cost for a 20 year life cycle. An annual energy inflation rate of 3 percent is used based on Texas average annual energy inflation from 1990 to 2009.

In Table 9, a present worth comparison reveals an energy saving over 20 year of \$891,415. The present worth total capital cost (from Table 10 below), including debt service (5 percent, 20 year loan) is \$479,127.

The 20 year present worth life cycle savings for a 3 million gallons per day Train with energy recovery when comparing to a 3 million gallons per day train with permeate thottling will be approximately \$412,288.00

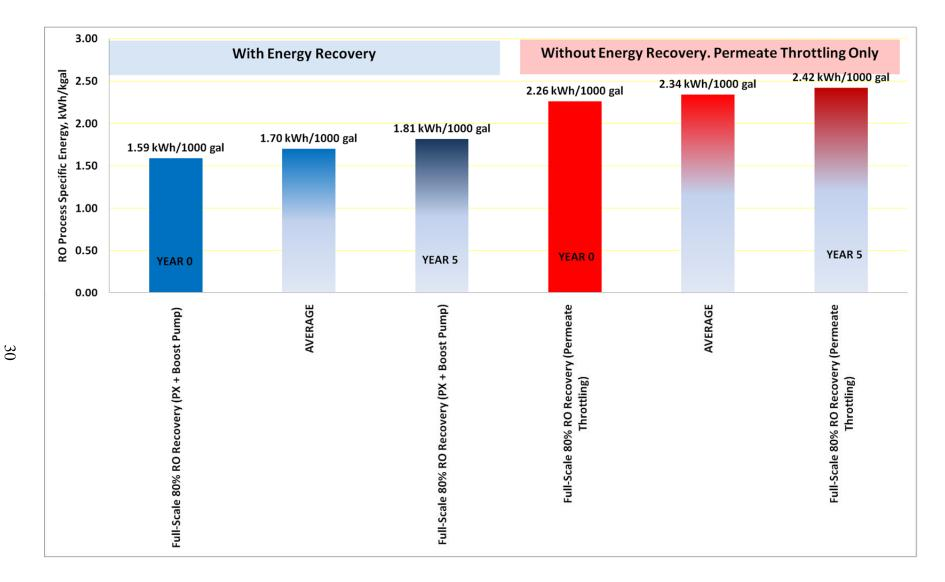


Figure 14. Reverse osmosis process specific energy comparison for Year 0 to 5.

Table 9.Reverse osmosis power cost comparison.

Train Configuration	Pov	ver Cost annual amount	Present Worth reverse osmosis Power Cost (P/A, 3% Energy Inflation, Discount rate of 6%,20 years)	Capital Cost including debt			
3MGD, 80% recovery with		amount	ycars)	20 yea	п раубаск		
Permeate Throttling			\$3,259,208		\$0		
C	\$	219,077					
3MGD,80% recovery with				Capital Cost	\$302,500.00		
Energy Recovery	\$	159,158	\$2,367,793	Debt Service	\$176,627.00		
				Total Cost	\$479,127.00		

Table 10.Conceptual capital cost to implement energy recovery for a full-scale 3-million gallons per
day reverse osmosis train

Quantity	Description	Unit budgetary price	Final price/ train		
2	BPX-300 device	32,000		64,000	
1	Interstage/Boost pump	55,000		55,000	
1	Instrumentation	15,000		15,000	
1	Boost pump variable frequency drive	7,500		7,500	
1	316 SS Fittings	3,500		3,500	
1	Piping Manifolds	20,000		20,000	
1	Miscellaneous Valving	15,000		15,000	
1	Programming	7,000		7,000	
1	Engineering	25,000		25,000	
1	Construction Installation	60,000		60,000	
1	Start-up and Commissioning	3,000		3,000	
		Subtotal	\$	275,000.00	
		10% Contingency	\$	27,500.00	
		Total ERD Capital Cost	\$	302,500.00	

5 Conclusions and recommendations

- 80 percent reverse osmosis recovery was determined to be the optimum operating point for the isobaric energy recovery with brackish groundwater reverse osmosis process to give the lowest reverse osmosis specific energy. Projected energy savings are 23 percent.
- Under flush (concentrate recycle) may improve boundary layer conditions at the reverse osmosis; however, high concentrations of silica in the presence of heavy metals limited recovery.

- Feed water quality challenges with respect to silica supersaturation prevented system recovery from exceeding 80 percent, despite antiscalant dosing.
- At the optimum 80 percent reverse osmosis Recovery, a 3 million gallons per day fullscale simulation revealed significant energy savings for incorporating pressure exchanger with brackish water reverse osmosis system
- Isobaric Energy Recovery can provide significant energy savings when compared to traditional two stage brackish groundwater reverse osmosis using permeate throttling to balance flux between stages.
- Optimizing the position of the pressure exchanger booster between the first and second reverse osmosis stages successfully provided interstage boost pressure and flux balance while simultaneously circulating flow through the pressure exchanger system.

6 Dissemination/Outreach Activities

During the Affordable Desalination Collaboration -TWDB contract period of performance the Affordable Desalination Collaboration provided the papers, presentation and/or articles as listed in Table 11 and Appendix C for copies of the papers, articles, and press releases.

Trade show/conference/publication	Date(s)	Author(s)	Presenter	TWDB submittal
Innovative Designs to Be Tested in Affordable Desalination Collaboration, D&WR	Sept/Nov 2007	John P. MacHarg	n/a	Q2-09
Joint Affordable Desalination Collaboration -AMTA workshop, Annual Conference, Austin, Texas	July 2009	n/a	Various	Q2-09
IDA Annual Conference, Dubai-2009, Optimizing Low Energy Seawater Desalination	Aug-2009	S. Dundorf, J. MacHarg, B. Sessions, T. Seacord	S. Dundorf	Final Report
Texas Water Innovation Presentation	Sept-2010	John MacHarg	n/a	Oct-2010
Multi-State Salinity Coalition	March 2011	Sessions, Shih, MacHarg	n/a	Final Report
Joint Affordable Desalination Collaboration -AMTA workshop, Annual Conference, Miami, FL	July-2011	n/a	Various	Final Report
Optimizing Brackish Water Reverse Osmosis for Affordable Desalination, AMTA-SEDA Annual Conference	July-2011	Sessions, Shih, MacHarg, Dundorf and Arroyo	Sessions	Final Report

Table 11.Dissemination and outreach activities.

7 References


ERI Technical Bulletin Isobaric Device Mixing, Doc. No. 80088-01

- Hauge, L. J. and F. Ludvigsen. 1999. "Field Installation of Pressure Exchanger in an 80 m3/D SWRO Plant" Costa Teguise, Lanzarote, Canary Islands, 1999 IDA San Diego
- Hauge, L. J. and F. Ludvigsen. 1999. "Field Installation of Pressure Exchanger in an 80 m3/D SWRO Plant" Costa Teguise, Lanzarote, Canary Islands, 1999 IDA San Diego
- MacHarg, J.P. 2003. Exchanger Test Verifies 2.0 kWh/m3 SWRO Energy Use. *Desalination and Water Reuse* Vol 11/1, June-2003
- MacHarg, J.P. and S.A. McClellan, 2004, Pressure Exchanger Helps Reduce Energy Consumption in Brackish Water Design, *Journal AWWA*, November 2004
- USEPA, 2009, U.S. Environmental Protection Agency Primary Standard 816-F-09-0004, May 2009
- USEPA, 2009, U.S. Environmental Protection Agency Secondary Standard 816-F-09-0004, May 2009
- U.S. Energy Information Administration, Form EIA-861, "Annual Electric Power Industry Report.

Appendix A: Validation Protocol

AFFORDABLE DESALINATION COLLABORATION TEXAS WATER DEVELOPMENT BOARD BRACKISH GROUNDWATER RO DEMONSTRATION STUDY LOCATION: EL PASO DESALINATION PLANT

VALIDATION PROTOCOL



ADC Demonstration Pilot System



Affordable Desalination Collaboration, 2419 E. Harbor Blvd, #173, Ventura, CA 93001 Tel: 650-283-7976 – Fax: 805-658-8060 – <u>www.affordabledesal.com</u> – <u>jmacharg@affordabledesal.com</u>

TABLE OF CONTENTS

<u>Page</u>

1.0	INTE	RODUCTION	1
	1.1	Background	1
	1.2	TWDB-ADC Demonstration Study Objectives	2
2.0	VALI	IDATION PROTOCOL	3
	2.1	Demonstration Scale Brackish RO Equipment	3
		2.1.1 Optimized Isobaric Energy Recovery Demonstration	4
		2.1.2 Brine Recirculation Process for Higher Recovery in Single Stage	e Array.10
	2.2	Testing Operation and Monitoring	14
	2.3	Membrane Cleaning & Storage	19
		2.3.1 RO Membranes	19
	2.4	Determining Affordability	20

APPENDIX A: Process and Instrumentation Diagrams

Affordable Desalination Collaboration

ADC-TWDB BRACKISH GROUNDWATER RO DEMONSTRATION STUDY

1.0 INTRODUCTION

1.1 Background

The Affordable Desalination Collaboration (ADC) is a California non - profit organization comprised of state and federal government agencies, water districts, and industry leaders working together to demonstrate seawater desalination as a reliable, affordable, an environmentally sound source of potable water. The original objective of the ADC was to design, build and test a scalable SWRO plant using commercially available technology that can demonstrate efficient energy consumption. The ADC's demonstration scale SWRO plant (rated seawater capacity of 48,000 gpd to 75,600 gpd) was tested at the U.S. Navy's Desalination Research Center, located in Port Hueneme, California, and operated from May 2005 through July 2009. Key achievements of our initial seawater testing included:

- Demonstrating that SWRO is a viable water supply alternative for Southern California, as shown in Figure 1.1.
- Setting a world record low SWRO process energy consumption of 6.0 kWh/kgal of permeate produced.
- Test and demonstrate 7 membrane models from four manufacturers providing performance comparison under similar feed water conditions.
- Test and demonstrate Dow Filmtec's "hybrid membrane" design, by staging membranes of various performance in a single seven element vessel
- Test and demonstrate Dow Filmtec's high boron rejection membrane for seawater

- Demonstrate new process design configurations to achieve higher system recoveries in seawater (i.e., over 50%)
- Test and demonstrate the performance of GE/Zenon ZeeWeed[®] 1000 ultrafiltration (UF) membrane technology as a reliable method of pretreatment for SWRO systems for feed water conditions at the Port Hueneme Test Facility.

By testing and demonstrating these new technologies and designs and sharing the results, the ADC has been able to provide information to SWRO designers and industry stake holders that seawater desalination is an affordable, viable and reliable source of potable water for the future. The ADC website: <u>www.affordabledesal.com</u> details the goals, previous publications and information related to the ADC.

1.2 TWDB-ADC Demonstration Study Objectives

The objectives of this Texas Water Development Board Brackish (TWDB) Ground Water Demonstration Projects are as follows:

- Develop and demonstrate new process designs that are possible as a result of the isobaric energy recovery technologies. As a natural result of the pressure exchanger (PX) technology in particular, there are new kinds of flow schemes that can improve the performance of higher recovery brackish water systems. We will use the ADC pilot system to test and demonstrate these new flow schemes in order to push the recoveries beyond what has been traditionally achievable.
- 2. Test and demonstrate state of the art isobaric energy recovery technology in an optimized brackish water design. The ADC expects to achieve 15-30% energy savings over traditional brackish water systems even where energy recovery turbines are applied.

The ADC will operate at the El Paso Brackish Water Desalination facility and use the same feed water as the full scale plant. In so far as possible, the pilot system design will mimic the full scale plant so that comparisons may be made between the pilot system performance and the full scale plant performance.

While evaluating these brackish water process alternatives, it is important that potable water quality meets primary and secondary standards. Potable water quality goals for this ADC TWDB study are summarized in Table 1.2.

Table 1.2Demonstration Scale Test Potable Water Quality GoalsBrackish RO Demonstration StudyAffordable Desalination Collaboration Part II							
Parameter		Unit	Value	Basis			
TDS		mg/L	< 500	Federal Secondary Standard			
Chloride		mg/L	< 250	Federal Secondary Standard			

2.0 VALIDATION PROTOCOL

This section describes the materials and methods used to validate that the following process design concepts and their potential to reduce either or both capital costs or energy consumption while meeting potable water quality goals.

- Optimized brackish water design with isobaric energy recovery
- Higher recovery operation through isobaric brine recirculation

2.1 Demonstration Scale Brackish RO Equipment

Criteria used to size the demonstration scale Brackish RO and UF Pretreatment equipment are presented in Table 2.1. A process flow diagrams are presented in Figures 2.1, 2.2, and 2.3.

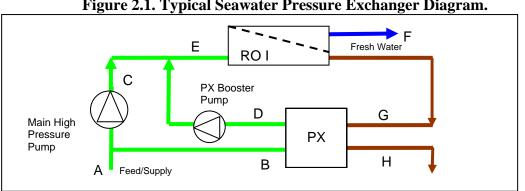
Table 2.1BWRO Demonstration Scale Test Equipment Criteria Brackish water RO Demonstration Study ADC-TWDB Brackish Water Demonstration Project									
Parameter	Unit	Value							
Feed, Flush, Cleaning Pump									
Manufacture/Model		AMPCO, ZC2 2.5x2							
Duty Range	gpm @ ft H ₂ O	170gpm @ 80 ft TDH							
Media Filter									
Manufacturer		ALAMO							
Quantity	No.	2							
Diameter	Inch	48							
Height	Inch	72							
Loading Rate	gpm/ft ²	3 to 6							
Cartridge Filter									
Manufacturer/Model		Eden Excel, 88EFCT4-4C150							
Quantity	No.	22							
String Wound Cartridge Specs		#XL1-EP050-PLC40, 5 micron							
Pressure Vessels									
Manufacturer/Model		Codeline, 80A100-7							
Quantity	No.	3							
No. of Membrane Elements per Vessel	No.	7							
Membrane Element									

Table 2.1BWRO Demonstration ScaBrackish water RO DemonADC-TWDB Brackish Water	stration Study	
Parameter	Unit	Value
Manufacturers/ Models		Hydranautics ESPA1-7
Quantity	No.	21
Diameter	inch	8
Surface Area	ft ²	400
Total Membrane Area (A _{SYS})	ft ²	8400
High Pressure Pump		
High Pressure Feed Pump Type		Positive Displacement
Manufacturer		Danfoss
Model		2 x APP-10.2
Driver		VFD
High Pressure Pump flow	gpm	40-90 (7-15 gfd)
High Pressure Pump TDH	ft H ₂ O (psi)	349 to 2698 (150 to 1160)
PX Booster Pump		
PX Booster Pump Type		Multi-stage Centrifugal
Manufacturer		Energy Recovery, Inc.
Model		HP-8504
Driver		VFD
PX Booster Pump TDH		70 to 115 (30 to 50)
Energy Recovery		
Energy Recovery Devise Type		Pressure Exchanger
Manufacturer		Energy Recovery, Inc.
Model		PX-70S SW / PX-?? BW
Quantity	No.	2
Notes:		

2.1.1 Optimized Isobaric Energy Recovery Demonstration

An isobaric energy recovery system utilizes the principle of positive displacement to pressurize filtered feed water by direct contact with the high-pressure concentrate (waste) stream or reject from an RO system. Within a pressure exchanger (PX) pressure transfer occurs in the longitudinal ducts of a ceramic rotor that spins inside a ceramic sleeve. The rotor-sleeve assembly is held between two ceramic end covers. At any given instant, half of the ducts are

exposed to the high pressure fluid side and half the ducts are exposed to the low pressure fluid side. Figure 2.1 shows the flow path of a typical seawater reverse osmosis (SWRO) PX system. The concentrate from the RO membranes (G) passes through the PX, where its pressure is transferred directly to a portion of the incoming feed water at up to 97% efficiency. This pressurized feed water stream (D), which is approximately equal in volume and pressure to the reject stream, passes through a PX auxiliary pump (not the main high-pressure pump) to add the small amount of pressure lost due to the differential pressure across the membranes and to friction in the associated piping and the PX. The PX booster pump drives the flow through the high-pressure side (G and D) of the PX. Fully pressurized feed water then merges with the main feed water line of the RO system after the main high-pressure pump. In an RO-PX system, the main pump is sized to equal the RO permeate flow plus a small amount of rotor lubrication flow, not the full RO feed flow. Therefore, the PX significantly reduces flow through the main pump. This point is significant because a reduction in the size of the main pump results in lower power consumption and operating costs.





The RO-PX system requires a booster pump to make up the small amount of pressure losses through the membranes, PX, and the associated piping circuit. In the standard single stage seawater system this pump is applied at the outlet of the PX. However, in a 2 stage brackish water system the PX booster pump can serve 2 purposes by being installed in between stages 1 and 2 as shown in Figure 2-2. In this configuration the PX booster pump also acts as an interstage booster pump helping to reduce the required pressure from the main high pressure feed pump, by balancing the flux between the 1st and 2nd stages

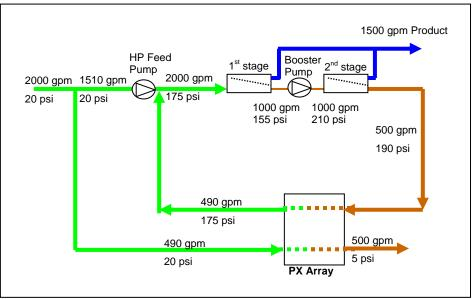


Figure 2-2. Example Interstage Booster PX Design @ 75% RO Recovery

The example in figure 2-2 (see Appendix A for detail P&ID) shows that while the PX booster is supplying the energy to drive the water around the PX circuit it is also conveniently providing 55 psi of interstage boost pressure. In addition to improving the flux balance, it also results in significant savings by both the PX reducing the main HP pump size and the lower 1st stage feed pressure inherent to an interstage booster design. Table 1 shows the PX power savings verses a standard interstage booster design.

Std	ERI						
83%	83%						
94%	94%						
172.9	130.3						
80%	80%						
94%	94%						
23.2	31.8						
175	175						
75%	75%						
2.19	1.82						
17% savings yields \$17,500/year @ \$0.06/kWh							
	83% 94% 172.9 80% 94% 23.2 175 75%						

Table 2-2. Projected PX Savings in Interstage Booster system

In conclusion, an optimally designed brackish water PX system can provide many benefits including energy savings and flux balance. These concepts could save operators of brackish water systems as much 10-30% of the operating energy compared to traditional systems while simultaneously improving the performance of the RO membranes.

2.1.1.1 - Procedure for testing Brine Recirculation Process

Demonstration scale tests of the Optimized Isobaric Energy Recovery system will occur over an approximate 6 month period. As presented in Table 2-3, each phase of testing consists of the following:

- Two weeks (weeks 1-2) of "ripening" at a typical flux and recovery rate. This "ripening" period has been included based upon past experience operating new membranes. Experience has indicated that approximately two and one half weeks are required before some new membrane's performance (e.g., pressure and salt rejection) reaches a steady state condition. It is possible that pre-ripened membranes will be used in this test and this period may be shortened or omitted accordingly.
- Four weeks (weeks 3-6) of testing at different system flux and RO recovery points. Each flux and recovery point will be operated for 1 day to obtain the approximate energy and water quality performance at a given point.
- 2 month demonstration at a single flux and recovery point.

Tables 2-3 indicates the desired flux and recovery that will be set for this test. The applicable equations are as follows:

 $R = \frac{Q_{P-SYS}}{Q_{F-SYS}} * 100$ Equation 2.4

 $Q_{F-SYS} = Q_{P-SYS} + Q_{REJECT}$ Equation 2.5

 $Q_{PX-HP-out} = = Q_{REJECT} + 1.5 gpm_{leakage}$ Equation 2.6

$$Q_{P-SYS} = Q_{F-HP-Pump} - 1.5gpm_leakage$$
 Equation 2.7

Where: R = Recovery, % Q_{F-SYS} = RO system feed flow, gpm $Q_{F-HP-Pump}$ = High pressure positive displacement pump flow, gpm $Q_{PX-HP-out}$ = $Q_{PX-Pump}$ = PX High Pressure Outlet, gpm

Q_{Reject} = RO membrane reject flow, gpm

Between each system flux and recovery matrix, the original/ripening flux and recovery (i.e., the flux and recovery tested during weeks 1-2) will be retested to confirm membrane performance at baseline conditions.

Approximately 8 weeks of operating at the RO-System recovery point determined, <u>through</u> <u>testing</u>, to 1) meet water quality goals for TDS and 2) results in the most affordable operation, as determined by a net present value analysis, or 3) and operating point that best matches the current operating conditions of full scale EI Paso plant.

The data gathered from these tests shall be used to develop graphs that show the power consumption rate and water quality that can be achieved at each condition. Power consumption rate shall be measured to include the following electrical loads:

• High Pressure RO Pump (P2)

• PX Booster Pump (P3)

The following will not be included in the power consumption rate measurements

- Intake Lift Pump (P1)
- Chemical Metering Pumps
- Instrumentation and Controls
- Product water pumping
- Pretreatment pumping

While the intake lift pump may provide suction side pressure to the High Pressure Positive Displacement pump, thereby reducing the overall TDH, it will not be included in the power monitoring. For the affordability analysis, an intake pump's horsepower will be assumed based upon flow and overall lift TDH of 200 ft of H_2O .

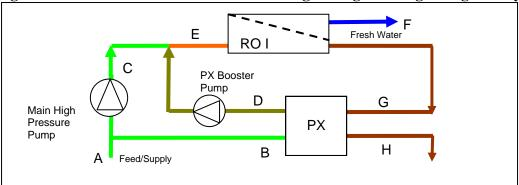
Table 2-3	Schedule of Testing Conditions Optimized Isobaric Energy Recovery Demonstration ADC TWDB Desalination Demonstration Project									
Parameter	1-2 Weeks Ripening	Day 1	Day 2	Day 3	Day 4	Day 5	Day 6	Day 7	Day 8	
Membrane sq-ft	400			_	Base Line		_	_	Base Line	
Flux, gfd	14.9	12	12	12	14.9	14.9	14.9	14.9	14.9	
RO recovery	80.0%	75.0%	80.0%	85.0%	80.0%	75.0%	80.0%	85.0%	80.0%	
System Recovery	80.0%	75.0%	80.0%	85.0%	80.0%	75.0%	80.0%	85.0%	80.0%	
High Pressure RO Pump (Q _{F-HP Pump}), gpm	88.4	71.5	71.5	71.5	88.4	88.4	88.4	88.4	88.4	
PX HP Outlet, (Q _{PX-HP-Out}), gpm	20.2	21.8	16.0	10.9	20.2	27.5	20.2	13.8	20.2	
Permeate (Q _{P-SYS}), gpm	86.9	70.0	70.0	70.0	86.9	86.9	86.9	86.9	86.9	
PX Low Pressure Inlet, gpm	20.2	21.8	16.0	10.9	20.2	27.5	20.2	13.8	20.2	
Concentrate, gpm	21.7	23.3	17.5	12.4	21.7	29.0	21.7	15.3	21.7	
				Base Line						
_	Day 9	Day 10	Day 11	Day 12	2 Month Demo Point					
Flux, gfd	16	16	16	14.9	TBD					
RO recovery	75.0%	80.0%	85.0%	80.0%	TBD					
System Recovery	75.0%	80.0%	85.0%	80.0%	TBD					
High Pressure RO Pump (Q _{F-HP Pump}), gpm	94.8	94.8	94.8	88.4	TBD					
PX HP Outlet, (Q _{PX-HP-Out}), gpm	29.6	21.8	15.0	20.2	TBD					
Permeate (Q _{P-SYS}), gpm	93.3	93.3	93.3	86.9	TBD					
PX Low Pressure Inlet, gpm	29.6	21.8	15.0	20.2	TBD					
Concentrate, gpm	31.1	23.3	16.5	21.7	TBD					
Notes: 1. Maximum system pressure is 600 psi. If a 2. Flows assume 400 sq-ft membrane 3. Q _{F-HP Pump} = High pressure positive displace			-			be skippe	ed.			

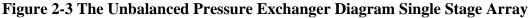
4. $Q_{PX-HP-Out} = PX$ booster pump flow= Concentrate flow gpm - 1.5 gpm (PX leakage).

5. Q_{P-SYS} = SWRO system permeate flow.

2.1.2 Brine Recirculation Process for Higher Recovery in Single Stage Array

The brine recirculation process is achieved through unbalancing the flows through an isobaric energy recovery device. As a natural result of isobaric energy recovery systems there are new kinds of flow schemes that may improve the performance of higher recovery seawater and brackish water systems. One example is shown in Figure 2-3 below where a PX is intentionally unbalanced yielding an overall system recovery (F divided by A) of 85% and 2000 tds feed water, but the membrane recovery (F divided by E) is at 65% and 4,886 tds feed water.





					covery r				
		A	В	С	D	E	F	G	Н
Flow	gpm	1774	250	1524	775	2299	1500	799	274
	gpd	2,554,560	360,000	2,194,560	1,116,000	3,310,560	2,160,000	1,150,560	394,560
Pressure	PSI	25	25	241	221	241	5	231	10
Quality	mg/I TDS	2,000	2,000	2,000	10,563	4,886	92.0	14,000	14,000
					PX Brine	cross flow =	549	gpm	
PX-70		QTY	4		Temperature	e = 25°C			
PX UNIT FL	ow	GPM	200		Flux ~ 13 g	fd			
PX Internal I	Bypass	GPM	24						
Membrane [Differential	PSI	10						
RO Recover	У	%	65%						
System Red	covery	%	85%						
HIGH PRE	SS. PUMP								
Feed Pump	eff	%	90%						
Motor eff		%	93%						
VFD eff		%	97%		Total RO Pr	ocess (kW)		189.1	
Power		kW	176.2						
BOOSTER	PUMP				kWh/m3 Pe	ermeate		0.55	
Boost Pump	o Eff	%	60%		kWh/1000 g	gal Permeate		2.10	
Motor Eff		%	90%		kWh/acre-ft	Permeate		684	
VFD eff		%	97%						
Power		kW	12.9						
Supply/Feed	d Pump kW		0.0						

Mechanisms associated with this novel mode of operation that might lead to improved performance at higher recoveries include:

• Improved boundary layer conditions by maintaining "high" velocities/flow

- Balanced membrane flux through increased lead element velocities
- Balanced membrane flux through increased lead element salinity
- Minimum brine flow requirements within manufacturers specifications
- Maximum allowable recoveries within manufacturers specifications

Testing this brine recirculation process is straight forward and will be achieved with the ADC Demonstration system in its Optimized Isobaric Energy Recovery Configuration as shown in Figure 2-2 and the detailed P&ID in Appendix A.

2.1.2.1 - Procedure for testing Brine Recirculation Process

Demonstration scale tests of the unbalance PX system will occur over an approximate 6 month period. As presented in Table 2-5, each phase of testing consists of the following:

- Two weeks (weeks 1-2) of "ripening" at a typical flux and recovery rate. This "ripening" period has been included based upon past experience operating new membranes. Experience has indicated that approximately two and one half weeks are required before some new membrane's performance (e.g., pressure and salt rejection) reaches a steady state condition. It is possible that pre-ripened membranes will be used in this test and this period may be shortened or omitted accordingly.
- Four weeks (weeks 3-6) of testing at different system and RO recovery points. Each recovery point will be operated for 1 day. The flux rates will be maintained at a constant 14.9 gallons per square foot of membrane area per day (gfd).
- 2 month demonstration at a single flux and recovery point

As indicated in Tables 2.6, two separate recovery rates will need to be determined and set for this test. These are the RO membrane recovery, which is determined by the PX booster pump flow and the total system recovery, which is determined by the PX LP inlet flow. The applicable equations are as follows:

RO R =
$$Q_{P-SYS} / Q_{RO feed flow}$$

System
$$R = \frac{Q_{P-SYS}}{Q_{F-SYS}} * 100$$
 Equation 2.4

$$Q_{F-SYS} = Q_{P-SYS} + Q_{REJECT}$$
 Equation 2.5

 $Q_{PX-Pump} = Q_{REJECT} + 1.5 gpm _leakage$ Equation 2.6

$$Q_{P-SYS} = Q_{F-HP-Pump} - 1.5 gpm_leakage$$
 Equation 2.7

Where: R = Recovery, % Q_{F-SYS} = RO system feed flow, gpm $\begin{array}{ll} Q_{F\text{-SYS}} &= Q_{PX\text{-HP-out}} + Q_{F\text{-HP-Pump}} \\ Q_{F\text{-HP-Pump}} &= \text{High pressure positive displacement pump flow, gpm} \\ Q_{PX\text{-HP-out}} &= PX \text{ High Pressure Outlet, gpm} \\ Q_{\text{Reject}} &= \text{RO membrane reject flow, gpm} \end{array}$

Between each system recovery matrix, the original/ripening flux and recovery (i.e., the flux and recovery tested during weeks 1-2) will be retested to confirm membrane performance at baseline conditions.

Approximately 8 weeks of operating at the RO-System recovery point determined, <u>through</u> <u>testing</u>, to 1) meet water quality goals for TDS and 2) results in the most affordable operation, as determined by a net present value analysis or 3) an operating point that best matches the current operating conditions of full scale EI Paso plant.

The data gathered from these tests shall be used to develop graphs that show the power consumption rate and water quality that can be achieved at each condition. Power consumption rate shall be measured to include the following electrical loads:

- High Pressure RO Pump (P2)
- PX Booster Pump (P3)

The following will not be included in the power consumption rate measurements

- Intake Lift Pump (P1)
- Chemical Metering Pumps
- Instrumentation and Controls
- Product water pumping
- Pretreatment pumping

While the intake lift pump may provide suction side pressure to the High Pressure Positive Displacement pump, thereby reducing the overall TDH, it will not be included in the power monitoring. For the affordability analysis, an intake pump's horsepower will be assumed based upon flow and a overall lift TDH of 200 ft of H_2O .

Table 2.5	Schedule of Testing Conditions Brine Recirculation Process for Higher Recovery in two Stage Array ADC TWDB Desalination Demonstration Project									
Parameter Membrane sq-ft	1-2 Weeks Ripening 400	Day 1	Day 2	Day 3	Day 4	Day 5	Day 6 Base Line	Day 7	Day 8	Day 9
Flux, gfd	14.9	14.9	14.9	14.9	14.9	14.9	14.9	14.9	14.9	14.9
RO recovery	80.0%	75.0%	75.0%	75.0%	75.0%	75.0%	80.0%	80.0%	80.0%	80.0%
System Recovery	80.0%	75.0%	80.0%	85.0%	90.0%	95.0%	80.0%	80.0%	85.0%	90.0%
High Pressure RO Pump (Q _{F-HP Pump}), gpm	88.4	88.4	88.4	88.4	88.4	88.4	88.4	88.4	88.4	88.4
PX HP Outlet, (Q _{PX-HP-Out}), gpm	20.2	27.5	27.5	27.5	27.5	27.5	20.2	20.2	20.2	20.2
Permeate (Q _{P-SYS}), gpm	86.9	86.9	86.9	86.9	86.9	86.9	86.9	86.9	86.9	86.9
PX Low Pressure Inlet, gpm	20.2	27.5	20.2	13.8	8.2	3.1	20.2	20.2	13.8	8.2
Concentrate, gpm	21.7	29.0	21.7	15.3	9.7	4.6	21.7	21.7	15.3	9.7
		Base Line				Base Line			Base Line	
_	Day 10	Day 11	Day 12	Day 13	Day 14	Day 15	Day 16	Day 17	Day 18	2 Month Demo Point
Flux, gfd	14.9	14.9	14.9	14.9	14.9	14.9	14.9	14.9	14.9	TBD
RO recovery	80.0%	80.0%	85.0%	85.0%	85.0%	80.0%	90.0%	95.0%	80.0%	TBD
System Recovery	95.0%	80.0%	85.0%	90.0%	95.0%	80.0%	90.0%	90.0%	80.0%	TBD
High Pressure RO Pump ($Q_{F-HP Pump}$), gpm	88.4	88.4	88.4	88.4	88.4	88.4	88.4	88.4	88.4	TBD
PX HP Outlet, (Q _{PX-HP-Out}), gpm	20.2	20.2	13.8	13.8	13.8	20.2	8.2	3.1	20.2	TBD
Permeate (Q _{P-SYS}), gpm	86.9	86.9	86.9	86.9	86.9	86.9	86.9	86.9	86.9	TBD
PX Low Pressure Inlet, gpm	3.1	20.2	13.8	8.2	3.1	20.2	8.2	8.2	20.2	TBD
Concentrate, gpm	4.6	21.7	15.3	9.7	4.6	21.7	9.7	9.7	21.7	TBD

Notes:

1. Maximum system pressure is 600 psi. If any point exceeds 600 psi system will shutdown and point will need to be skipped.

2. Flows assume 400 sq-ft membrane

3. $Q_{F-HP Pump}$ = High pressure positive displacement pump flow = Product flow +1.5 gpm (PX leakage).

4. Q_{PX-HP-Out} = PX booster pump flow= Concentrate flow gpm - 1.5 gpm (PX leakage).

5. Q_{P-SYS} = SWRO system permeate flow.

2.2 Testing Operation and Monitoring

Hydraulic and water quality data will be collected to evaluate the operation of the demonstration scale equipment relative to the project goals for power consumption and treated water quality. These data shall be collected and evaluated by Carollo Engineers, P.C.

Tables 2.6-2.7 presents a matrix for monitoring hydraulic data from the demonstration scale brackish water RO equipment. Hydraulic data collected from this equipment consists of both pressure and flow data. The frequency of monitoring for each type of data is presented based upon the type/phase of operation. In general, data shall be collected once daily or at each individual flux and recovery during the 18 point data matrixes and 3 times per week during the 2 month demonstration phases. When applicable, flow meter calibration shall be checked at least weekly using a graduated bucket and a stop watch.

Hydraulic data shall be recorded in the data spreadsheet presented in Appendix B. The data spreadsheet shall be emailed weekly (i.e., Friday) to Carollo Engineers, P.C. Bradley Sessions (<u>bsessions@carollo.com</u>) and the ADC's, P.C. John MacHarg (<u>johnmacharg@gmail.com</u>) for data evaluation.

Water quality data shall be collected at the locations and frequencies presented in Tables 2.7 and analyzed by the methods presented in Table 2.8. These data shall then be recorded in the the spreadsheet in Appendix B. The data spreadsheet shall be emailed weekly (i.e., Friday) to Carollo Engineers, P.C. Bradley Sessions (<u>bsessions@carollo.com</u>) and the ADC's, P.C. John MacHarg (<u>johnmacharg@gmail.com</u>). One sampling for TOC, iron, manganese, and aluminum from location SC-1 every nine weeks will also be provided.

		Each Flux/recovery _		Demonstrat	ion and Ripeni	ng Periods		Data Logge
Parameter	Unit	point	Monday	Tuesday	Wednesday	Thursday	Friday	-
Pressure								
P _{MF-in} (PI1)	psig	1x	1x	-	1x	-	1x	
$P_{MF-out} / P_{CF-in} (PI1)$	psig	1x	1x	-	1x	-	1x	
P _{CF-out} (PI1)	psig	1x	1x	-	1x	-	1x	
P _{PX-HP-out} (PI2)	psig	1x	1x	-	1x	-	1x	PT1
P _{Stage1-out} (PI4)	psig	1x	1x	-	1x	-	1x	PT2
P _{Stage2-In} (PI4)	psig	1x	1x	-	1x	-	1x	PT2
P _{Stage2-out} (PI2)	psig	1x	1x	-	1x	-	1x	PT2
P _{P-SYS} (PI3)	psig	1x	1x	-	1x	-	1x	
Flow								
Q _{F-HP Pump} (FI3)	gpm	1x	1x	-	1x	-	1x	
Q _{PX-LP-IN} (FI2)	gpm	1x	1x	-	1x	-	1x	FT2
Q _{PX-HP-Out} (FI5)	gpm	1x	1x	-	1x	-	1x	FT5
Q _{P-stage1} (FI6)	gpm	1x	1x	-	1x	-	1x	FT4
Q _{P-stage2} (FI7)	kWh	1x	1x	-	1x	-	1x	AM1
Q _{P-SYS} (FI4)	kWh	1x	1x	-	1x	-	1x	AM1
Power Consumption	kWh	1x	1x	-	1x	-	1x	AM1

Table 2.6 Hydraulic Monitoring – Brackish water RO System

		Each Flux/recovery _		Demonstrat	ion and Ripeni	ng Periods		Data Logge
Parameter	Unit	point	Monday	Tuesday	Wednesday	Thursday	Friday	
Notes:			-	-		-		
1. $P_{MF-in} = Pressure on$	the influent sid	de of the media filt	ers (PI1a)					
2. $P_{MF-out}/P_{CF-in} = Press$				ressure on the	inlet side of the c	artridge filters (PI1b)	
B. $P_{CF-out} = Pressure or$								
 P_{PX-HP-out} = Feed wat 	er pressure at	the PX high press	sure outlet and	l inlet to Stage	1 membranes (Pl	2).		
5. P _{Stage1-out} = Stage 1					· ·	,		
6. P _{Stage2-in} = Stage 2 in								
PStage 2 courses of the stage 2 courses of								
B. P _{PX-LP-out} = Discharge	e pressure at t	ne PX low pressur	e outlet, befor	e the system re	ecovery control va	alve (PI3b)		
P. $P_{P-SYS} = RO$ system	permeate pres	sure						
0. Q _{F-HP Pump} = High pre	ssure positive	displacement pun	np flow (FI3)					
11. Q _{PX-LP-IN} = Low press	sure flow into t	he PX (FI2)						
12. Q _{PX-HP-Out} = High pres	sure flow out	of PX (FI5)						
13. Q _{P-Stage1} = Product fle	ow from stage	1 array						
14. Q _{P-Stage2} = Product fle	ow from stage	2 array						
15. Q _{P-SYS} = RO system								
16. Power consumption			unio doto coll			a talcan frans th	o Amn Moto	
	will be calcula	leu baseu on nyur	aulic data coll	ectea. On line	measurements ar	e taken from tr	e Amp were	ч.

		Each Flux a	and				Demo	nstration and R	ipening P	eriods				Data Loggei
		Recovery P	oint	Monda	у	Tueso	day	Wednesd	lay	Thurs	day	Friday		
Parameter	Unit	Location	No. of Times	Location	No. of Times	Location	No. of Times	Location	No. of Times	Location	No. of Times	Location	No. of Times	
Temperature	°C (°F)	SC5, SC6, SC11	1x	SC5, SC6, SC11	1x	-	-	SC5, SC6, SC11	1x	-	-	SC5, SC6, SC11	1x	
рН		SC3, SC4, SC5, SC6, SC7, SC11	1x	SC3, SC4, SC5, SC6, SC7, SC11	1x	-	-	SC3, SC4, SC5, SC6, SC7, SC11	1x	-	-	SC3, SC4, SC5, SC6, SC7, SC11	1x	
Conductivity	mS/cm	SC3, SC5, SC6, SC7, SC11, SC12, SC13	1x	SC3, SC5, SC6, SC7, SC11, SC12, SC13	1x	-	-	SC3, SC5, SC6, SC7, SC11, SC12, SC13	1x	-	-	SC3, SC5, SC6, SC7, SC11, SC12, SC13	1x	
Total Dissolved Solids	mg/L	SC3, SC5, SC6, SC7, SC11, SC12, SC13	1x	SC3, SC5, SC6, SC7, SC11, SC12, SC13	1x	-	-	SC3, SC5, SC6, SC7, SC11, SC12, SC13	1x	-	-	SC3, SC5, SC6, SC7, SC11, SC12, SC13	1x	
Turbidity	NTU	Meter	1x	Meter	1x	-	-	Meter	1x	-	-	Meter	1x	NTU1
Silt Density Index		SC3	1x	SC3	1x	-	-	SC3	1x	-	-	SC3	1x	

Table 2.8	Brackish wate	Testing Methods r RO Demonstration Study salination Collaboration	
			Method
Pa	rameter	Seawater	RO Permeate
Temperature	e, ⁰C	SM 2550	N/A
рН		SM 4500-H ⁺	SM 4500-H ⁺
Conductivity	, μS/cm	SM 2510	SM 2510
TDS, mg/L		SM 2540C	SM 2540C
Turbidity, N	ΓU	SM 2130	N/A
Silt Density	Index	ASTM D4189-95	N/A
Boron, mg/L		EPA 200.7	EPA 200.7
Bromide, mg	g/L	EPA 300.0	EPA 300.0
Total Organi	ic Carbon, mg/L	SM 5310C	SM 5310C
Iron, mg/L		EPA 200.7	EPA 200.7
Manganese,	mg/L	EPA 200.7	EPA 200.7
Aluminum, n	ng/L	EPA 200.7	EPA 200.7
Calcium, mg	J/L	EPA 200.7	EPA 200.7
Magnesium,	mg/L	EPA 200.7	EPA 200.7
Sodium, mg	/L	EPA 200.7	EPA 200.7
Potassium, r	mg/L	EPA 200.7	EPA 200.7
Alkalinity, m	g/L as CaCO₃	SM 2320B/EPA 310.1	SM 2320B/EPA 310.1
Carbon Diox	kide, mg/L	SM4500-CO2-D	SM4500-CO2-D
Carbonate, r	mg/L	SM 2320B/EPA 310.1	SM 2320B/EPA 310.1
Bicarbonate	, mg/L	SM 2320B/EPA 310.1	SM 2320B/EPA 310.1
Sulfate, mg/	L	EPA 300.0	EPA 300.0
Chloride, mg	g/L	EPA 300	EPA 300.0
Fluoride, mg	ı/L	SM4500F-C	SM4500F-C/EPA 300.0

SM = *Standard Methods* for the Examination of Water and Wastewater, 20th Edition ASTM = American Society for Testing and Materials N/A = Not applicable

Water quality samples requiring analysis by a local, outside lab shall be shipped to a certified testing laboratory (to be determined).

Samples should be collected in a 125 ml polypropylene bottle, filled to the top with no head space. Preserve samples in accordance with the standards reference in Table 2.16, bubble rapped and shipped in a cooler overnight to the address above. Label sample bottles using a permanent marker with the:

- Location they were collected (e.g., "Raw", "Feed", "Permeate", "PX Booster Pump Discharge"),
- Date collected
- Return authorization number (RA #) provided by lab.

Standard laboratory quality assurance and quality control procedures shall be practiced. Laboratory instruments shall be calibrated in a manner consistent with the Standard or EPA method procedure. Duplicate and blank samples shall be analyzed as required by the testing method. On-line instruments shall be calibrated as recommended by the instrument manufacturer's specifications.

2.3 Membrane Cleaning & Storage

2.3.1 RO Membranes

Membrane cleaning will be performed if bench-mark testing (i.e., conducted between test during weeks 3-5) indicates a higher differential pressure across the RO system when compared to the initial (Weeks1 through 3) test performance. Membrane cleaning procedures will be per the recommendations of the respective membrane supplier. A summary of cleaning procedures provided by each membrane supplier is provided in Appendix C.

The ADC may conduct more testing at other sites in the future. Membranes shall be stored to ensure that they will be able to perform for these future studies. The following procedures shall be followed for membrane storage:

- Unless the elements have experienced significant performance decline it should not be necessary to clean the elements prior to storage. However, elements will be flushed with stored permeate (in the CIP/suck back tank) until a TDS less than 800 mg/L is recorded from sample location SC5 (Refer to Appendix B).
- If enough stored permeate remains, the CIP tank will be used to flush the membrane elements with a 1 to 1.5% bisulfite solution. If there is not enough stored permeate remaining, upon removal from the pressure vessels, the elements should be drained of excess water by standing on end after removal from the pressure vessel. The elements should then be submerged in a small tank or barrel of 1 to 1.5% sodium bisulfite/permeate solution for a minimum of 1 hour. Distribution of the preservative solution is enhanced if the element is lifted, drained, and re-submerged 2-3 times during the soak time.

- The elements will arrive sealed in oxygen barrier bags that can be reused to store the elements. As much excess air as possible should be removed from the bag prior to sealing it with tape. If possible, bags should be vacuum-sealed.
- For optimal storage conditions the bagged elements should be stored out of direct sunlight at a temperature <25°C.
- For long-term storage, 2 elements should be opened and the pH determined of the residual preservative solution every 2-3 months. If the pH drops below 3, the elements should be re-preserved.

2.4 Determining Affordability

After completion of the variable flux and recovery tests, a present value analysis will be conducted to establish the most affordable operating condition, which accounts for both capital and operations costs.

Table 2-9	Present Value Analysis Criteria Brackish Water RO Demonstratior Affordable Desalination Collabora	•
	Criteria	Value
Project Size		25 MGD
Capital Cost		
	Pretreatment	Media followed by cartridge
	Desalination Plant	To be developed using WTCOST based upon demonstration test condition
Project Life		20 years
Bond Payme	nt Period	20 years
Interest		3.5%
Inflation		3%
Construction	Contingencies	15% of capital cost
Contractor O	H&P	10% of capital cost
Engineering a	& Const. Mgmt.	25% of capital cost
Annual Maint	enance Costs	1.5% of the capital cost
Power Cost		\$0.12 per kWhr
Intake Lift Pu	mp TDH	200 ft H ₂ O
High Service	Pump TDH	200 ft H ₂ O
Intake/High S	Service Pump Efficiency	TBD
Intake/High S	Service Lift Pump Motor Efficiency	TBD

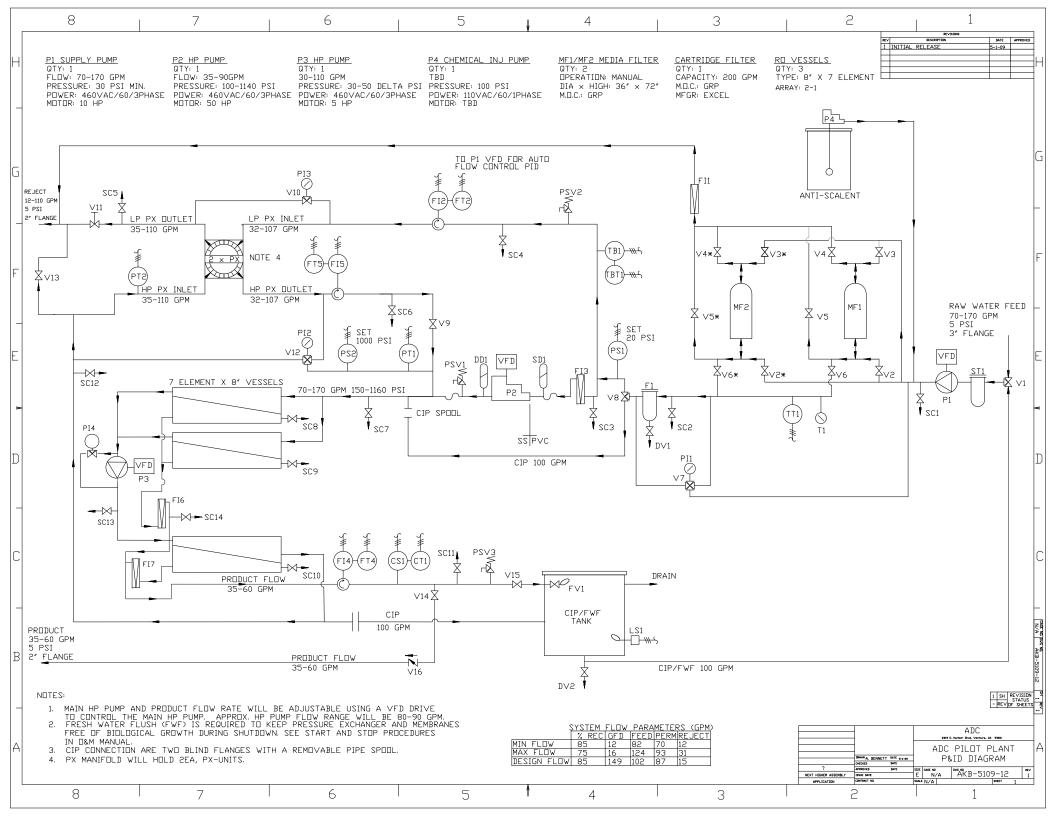
The criteria presented in Table 2-9 shall be the basis for the present value analysis.

Table 2-9Present Value AnalBrackish Water ROAffordable Desalina	Demonstration Study
Criteria	Value
Membrane Life	5 years
Membrane Element Cost	TBD
No. of Plant Staff and Salary	TBD
Labor overhead multiplier	x 1.75
Cartridge Filter Loading Rate	3 gpm per 10-inches
Cartridge Filter Cost	\$3 per 10-inches
Cartridge Filter Life	Determined during demonstration test
Carbon Dioxide Dose	16 mg/L
Carbon Dioxide Cost	\$0.04 per pound
Lime Dose	44 mg/L
Lime Cost	\$0.05 per pound
Sodium Hypochlorite Dose (post tre	eatment) 1.5 mg/L

yard piping, post treatment chemical facilities, 5-MG of ground storage and high service pumping.
Inflation based upon historic ENR cost index inflation over 50 years. Inflation will be applied annually.
Assumes no chlorine demand. 4.6 mg/L of SBS will quench 2 mg/L of Cl₂.

Appendix A

PROCESS AND INSTRUMENTATION DIAGRAMS



Appendix B: Data

TIME				CALCULAT	ED PARAM	IETERS			TEMP	PRESSRE									FLOWS					1	MAIN PAN	EL KW MET	ER		VFD KW M	METER		
-					Ave. Sys.	1st Stage	2nd Stage																							HP	Feed	
		Operation	System	RO	Flux	Flux	Flux	Power	Influent	P _{CF-in}	P _{CF-out}					P _{C-RO1 PX Booster inlet}	P _{C-RO2}	P _{P-SYS}	$Q_{\text{F-HP Pump}}$	$Q_{PXHP-out}$	$Q_{\text{Feed PX-In}}$	Q _{P-Stage 1}		Q _{P-SYS}	-)-	-		Power	PX power	Power	Pump	
Date	Time	Time	Recovery %	Recovery %	Gfd	Gfd	Gfd	kWh/m3	Temp F	(psi)	(psi)		(psi)	(psi)	(psi)	(psi)	(psi)	(psi)	(gpm)	(gpm)	(gpm)			(gpm)	amp			Factor	(kw)	(kw)	(kw)	Notes
MM/DD/YY		hh.hh	y Demonstrat	ion Urdron	outice FSD	A 1 Mombro	noc		17	3	4 Mombron	-	6	7	8	9	10	11	12	13	14	15	16	17	18	19	20	21	22	23	24	
02/11/10	13:00	12335.8	69.0%	79.7%	14.14	14.91	12.60	0.69	70.0	32.5	30 5	e Ripening Pe 29.0	23.8	175	200	150	178	21.3	80.0	21.00	37.02	58.00	24.50	82.50	19.50	12.90	4.1	0.700	1.70	10.1	3.4	
02/11/10	17:06	12339	74.4%	80.0%	12.09	13.37	9.51	0.59	71.0	31.5	29.7	29.0	26.5	155	170	133.7	158	14.5	70.5	17.62	24.26	52.00	18.50	70.50	14.50	9.48	3.3	0.753	1.10	7.5	2.2	
02/12/10	9:01	12355.1	73.2%	79.9%	14.06	14.91	12.34	0.67	70.5	32.5	30.0	29.2	25.5	175	195	150	178	20.5	80.0	20.64	30.01	58.00	24.00	82.00	19.40	12.54	4.3	0.775	1.60	9.9	3.6	
02/18/10	15:41	12357.5	76.1%	80.5%	14.14	14.91	12.60	0.67	71.0	32.5	30.0		26.5	170	190		172	17.2	80.0	20.02	25.97	58.00	24.50	82.50	19.15	12.49	3.86	0.771	1.60	9.8	2.6	Total product data is calculated.
02/25/10 02/26/10	13:10	12375.3 124000	76.0% 76.3%	80.2% 80.2%	14.14	15.04	12.34	0.66	70.0	32.3 32.5			26.5 26.3	171	190 190		172	17.2	81.0	20.40	26.02 25.78	58.50 59.00	24.00 24.00	82.50	18.77 18.94	12.40 12.52	3.12	0.779	1.60	9.7 9.8	2.4	Plant was shut off when arrived due to lo
02/27/10	12:27	124000	76.0%	80.2%	14.13	15.04	12.34	0.66	72.0	32.3	30.0		26.2	172	190		172.5	17.3	81.0	20.50	26.03	58.50	23.90	82.40	19.30	12.32	3.19	0.778	1.60	9.7	1.9	r fait was shut off when arrived due to it
02/28/10	12:00	12444.2	76.1%	79.9%	14.23	15.17	12.34	0.65	71.5	32.5			26.5	172	191		175	17.3	80.0	20.93	26.03	59.00	24.00	83.00	19.23	12.27	3.27	0.776	1.50	9.6	2	
03/01/10	14:04	12470.4	76.1%	80.1%	14.13	15.04	12.29	0.65	71.0	32.5			26.3	172	191	150	175	17.2	80.0	20.48	25.89	58.50	23.90	82.40	18.86	12.21	3.147	0.787	1.50	9.6	1.8	
03/02/10	12:05	12492.4	76.1%	80.3%	14.23	15.30	12.09	0.65	71.0	32.2		=,	26.5	172	191	150	175	17.0	81.0	20.37	26.05	59.50	23.50	83.00 82.20	18.76	12.24	3.43	0.784	1.40	9.7	2.2	
03/03/10	15:06	12519.4 12540.6	75.8%	80.0% 79.9%	14.09	15.17	11.93	0.65	73.0	32.2		29.3 29.3	26.2 26.3	173	191		175	17.3	80.0	20.56	26.22	59.00 59.50	23.20	82.20	19.44 19.28	12.19	3.33	0.780	1.50	9.7	2.1	Vessel 1 is leaking water from end cap
03/05/10	14:25	12563.8	75.8%	79.9%	14.19	15.38	11.98	0.65	73.0	32.5			20.3	172	191	150	170	17.2	80.0	20.84	26.54	59.80	23.20	83.00	19.28	12.27	3.14	0.784	1.50	9.7	1.6	Plant was shut off when arrived due to lo
03/06/10	11:20	12584.8	76.1%	80.1%	14.14	15.17	12.09	0.65	73.0	32.3	29.9	29.4	26.3	172	192		178	17.3	80.0	20.51	25.95	59.00	23.50	82.50	18.60	12.22	3.11	0.783	1.50	9.7	1.8	
03/07/10	13:42	12611.1	75.7%	79.7%	14.09	15.17	11.93	0.65	74.0	32.5			26.2	174	192	150	178	17.3	80.0	20.97	26.34	59.00	23.20	82.20	18.89	12.21	3.15	0.782	1.50	9.7	1.7	
03/08/10	15:20	12636.8	76.0%	80.2% 80.4%	14.40	15.43	12.34	0.64	73.0	32.5	30.0		26.3	175	193		179	17.2	79.0	20.74	26.49	60.00	24.00	84.00	18.44	12.28	3.36	0.784	1.40	9.8	1.9	
03/09/10 03/10/10	14:02	12659.5 12681.7	76.2%	80.4% 80.3%	14.38	15.43	12.29	0.64	73.0	33.0 32.5			26.2 26.1	175	193	151	179	17.1	80.0	20.48 20.90	26.23 26.04	60.00	23.90 24.00	83.90 85.00	18.66	12.25	3.25	0.784	1.50	9.7 9.7	1.8	
03/16/10	15:50	12081.7	76.3%	80.5%	14.57	16.71	10.70	0.67	70.0	32.8			26.5	179	194	152	178	17.1	88.0	20.90	26.60	65.00	20.80	85.80	19.89	13.07	2.7	0.775	1.30	10.6	1.9	Plant start up after replacing old rotor an
03/26/10	16:18	12718.1	75.8%	79.7%	14.43	16.51	10.29	0.70	74.0	32.2	30.0	29.5	26.5	186	207	162	190	17.6	87.0	21.45	26.88	64.20	20.00	84.20	20.06	13.47	2.722	0.782	1.50	10.8	0.8	plant start up after new filters, cleaned or
03/27/10	16:20	12720.45	72.2%	79.7%	13.89	16.20	9.26	0.67	72.0	31.0		27.2	25.8	182	200		188	17.5	85.0	20.68	31.13	63.00	18.00	81.00	18.85	12.27	2.566	0.773	1.20	10.1	1	Cartridge Filget Pressure Gause has a cra
04/02/10 04/02/10	15:26 17:50	12726	67.1%	71.3%	12.17	12.86	10.80	0.62	72.0	32.2 33.0	30.0 30.2		25.0 22.0	142	171	120	149	15.0	73.0	28.64	34.88 45.04	50.00 50.00	21.00	71.00	15.41 15.32	9.92 9.81	2.7	0.765	2.00	6.9 6.8	1.1	
04/02/10	17:50	12728.4	62.0%	71.0%	12.17	12.86	10.80	0.60	72.0	33.0	30.2		22.0	141	1/0	119	145	15.0	73.0	28.93	43.04	50.00	21.00	71.00	15.32	9.81	2.725	0.765	2.00	0.8 6.6	1.2	
04/09/10	15:00	12740.1	62.1%	72.4%	12.26	12.86	11.06	0.60	75.0	32.9			22.5	135	165		139	11.0	73.0	27.23	43.61	50.00	21.50	71.50	15.50	9.70	3.921	0.752	2.00	6.6	3.2	
04/10/10	12:00	12761.2	62.1%	71.6%	12.26	12.86	11.06	0.60	75.0	32.8	30.2	29.3	22.7	136	165	111	139	10.9	74.0	28.42	43.61	50.00	21.50	71.50	15.32	9.68	3.709	0.754	2.10	6.6	2.9	
04/11/10	13:11	12786.3	62.0%	71.7%	12.27	12.86	11.11	0.60	76.0	32.9	30.3	29.2	23.3	135	165	111	139	11.0	73.0	28.21	43.85	50.00	21.60	71.60	16.19	9.71	3.14	0.753	2.10	6.6	2.8	
04/12/10	17:07	12814.3	62.1%	71.5%	12.26	12.86	11.06	0.60	77.0	32.9	30.3		22.5	135	165		140	11.1	73.0	28.49	43.68	50.00	21.50	71.50	14.90	9.78	3.649	0.751	2.20	6.7	2.9	
04/21/10	15:33	12833	62.2%	71.7%	12.26	12.86	11.06	0.59	76.0	32.9	30.3	29.3	22.6	130	160		135	11.2	73.0	28.17	43.37	50.00	21.50	71.50	14.85	9.55	3.344	0.756	2.10	6.4	2.5	
04/23/10	15:50	12853.3	62.6%	70.6%	12.31	12.86	11.21	0.60	70.0	33.0			22.8	131	161		136	11.3	73.0	29.94	42.98	50.00	21.80	71.80	15.59	9.74	3.915	0.750	2.20	6.6	2.7	
04/24/10	11:38	12873.1	62.5%	71.1%	12.31	12.93	11.06	0.59	73.0	32.9		27.1	22.6	131	161	10)	136	11.2	73.0	29.16	43.11	50.30	21.50	71.80	15.64	9.65	3.883	0.750	2.10	6.5	2.7	
04/25/10	10:55	12896.4	62.5%	71.4%	12.34	13.11	10.80	0.59	74.0	33.0	30.2	29.3	22.6	131	161	109	138	11.0	73.0	28.84	43.22	51.00	21.00	72.00	15.47	9.60	3.808	0.750	2.20	6.5	2.7	
04/26/10 04/27/10	17:11	12926.2 12946.5	62.1%	71.6%	12.17	12.86	10.80	0.59	78.0	32.9 32.9	30.3 30.3		22.7 22.5	131	161		138	11.0	73.0	28.13 28.37	43.41 43.26	50.00	21.00 20.90	71.00 73.10	15.15 14.94	9.56 9.46	3.768 3.254	0.746	2.10	6.5 6.4	2.6	N. C
04/27/10	13:32	12946.5	62.8% 71.4%	72.0%	12.55	15.69	10.75	0.57	75.0	32.9	30.3		22.5	152	162		158	11.3	74.0 85.0	28.37	43.20	51.00 61.0	20.90	82.70	14.94	9.46	3.254	0.755	2.10	6.4 8.8		New flow rate/totalizer fixed and registe Adjusted flows to baseline 80% recovery
04/28/10	10:24	12973.4	71.4%	79.8%	14.18	15.94	9.93	0.60	76.0	32.9	30.2		25.3	159.0	178.0		161.0	14.3	84.5	20.87	33.29	62.00	19.8	82.90	17.75	11.24	3.457	0.765	1.40	8.9	2.4	Adjusted flows to baseline 80% fectovery
04/20/10	17:02	13017.5	71.3%	79.8%	14.16	16.20	9.51	0.00	70.0	33.0	30.2		25.2	162.0	180.0		165.0	11.5	84.5	20.88	33.20	63.00	18.5	82.60	17.10	11.28	2.814	0.769	1.40	9.0	1.1	
05/01/10	17:02	13036.6	71.5%	79.8%	14.14	16.25	9.41	0.60	73.0	32.8	30.1		25.2	167.0	183.0	144.0	170.0	13.8	84.5	20.86	33.10	63.20	18.3	82.50	16.85	11.20	2.524	0.772	1.30	8.9	0.8	
05/02/10	13:07	13061.6	71.2%	79.4%	14.09	16.28	9.21	0.60	74.0	32.9	30.0		24.5	168.0	185.0	145.0	170.0	13.8	84.5	21.33	33.18	63.30	17.9	82.20	17.66	11.27	2.94	0.770	1.30	9.0	1.6	
05/03/10	17:06	13089.6	71.2%	79.6%	14.18	16.35	9.05	0.60	76.0	33.0			25.0	168.0	186.0	145.0	170.0	13.6	84.5	21.22	33.38	63.60	17.6	82.70	17.26	11.25	2.487	0.772	1.30	9.8	0.8	
05/05/10	16:00	13112.6	70.9%	79.8%	14.14	16.38	9.15	0.60	77.0	34.5	32.0		27.0	168.0	185.0	145.0	170.0	13.8	84.0	20.86	33.91	63.70	17.8	82.50	16.50	11.28	2.52	0.781	1.30	9.1	1.2	
05/06/10	16:32	13137.2	70.3%	79.6%	14.07	16.41	8.85	0.60	78.0	35.0	32.2	31.0	26.8	169.0	186.0	145.0	171.0	14.0	84.0	21.10	34.74	63.80	17.2	82.10	17.42	11.27	2.473	0.781	1.30	8.9	0.9	
05/07/10	15:03	13155.8	71.2%	79.6%	14.14	16.46	8.85	0.59	79.0	33.2	30.1	29.5	25.1	161.0	180.0	139.0	165.0	6.1	84.5	21.17	33.38	64.00	17.2	82.50	16.34	11.02	2.537	0.785	1.30	8.7	1	Pressures reflect permeate deflection to p
05/08/10	13:15	13178	71.2%	79.7%	14.09	16.71	8.74	0.59	76.0	33.0	30.2		25.3	162.0	181.0	140.0	165.0	5.7	85.0	20.98	33.19	65.00	17.0	82.20	16.92	11.06	2.598	0.774	1.20	8.8	1.1	
05/09/10	14:06	13202.8	71.1%	79.1%	14.13	16.53	8.69	0.59	79.0	33.1	30.1	29.4	25.2	161.0	181.0	140.0	166.0	5.8	85.0	21.76	33.44	64.30	16.9	82.40	15.61	11.02	2.45	0.776	1.30	8.7	0.9	
05/10/10	17:44	13230.5	71.2%	79.2%	14.09	16.66	8.38	0.59	79.0	33.2	30.1		25.2	162.0	181.0	141.0	167.0	5.9	84.5	21.64	33.29	64.80	16.3	82.20	15.53	11.06	2.508	0.776	1.30	8.8	0.9	
05/11/10	14:52	13251.6	71.2%	79.1%	14.11	16.71	8.33	0.59	79.0	33.3	30.2		25.2	163.0	182.0	141.0	168.0	5.7	84.0	21.68	33.21	65.00	16.2	82.30	16.10	11.04	2.597	0.779	1.20	8.9	1.1	
05/12/10	16:00	13276.7	71.3%	79.4%	14.13	16.84	8.28	0.59	77.0	33.5			25.2	165.0	182.0		168.0	5.8		21.42	33.20	65.50	16.1	82.40	17.17	11.10	2.62	0.778	1.20	8.8	1.1	
05/13/10 05/20/10	14:20	13299.2	71.1%	79.2% 79.6%	14.09	16.92	8.18	0.60	78.0	33.7 32.8	30.2 30.2		25.1 25.0	165.0	183.0	142.0 129.0	169.0 154.0	5.7	84.0	21.55 21.05	33.41 33.96	65.80 59.20	15.9 22.0	82.20 82.30	17.28 17.01	11.13	2.971	0.773	1.20	8.8 8.4	1.6	Data reflects 19 hrs running after cleanin
05/20/10	12:18	13360.4	70.8%	79.6%	14.11	15.22	11.51	0.58	79.0	32.8	30.2		25.0	151.0	171.0	129.0	154.0	5.8	85.0	20.53	33.03	63.80	22.0	82.30	17.01	10.92	2.922	0.773	1.50	8.4 9.3	2.1	Data renects 19 his funning after cleanin
05/22/10	12:49	13360.4	72.4%	80.8%	14.85	16.41	11.52	0.60	79.0	33.0	30.2	29.3	25.2	160.0	179.0	138.0	162.0	6.8	88.0	20.53	33.03	63.70	22.4	86.00	17.90	11.91	2.905	0.774	1.40	9.3	1.4	
05/23/10	13:39	13383.2	72.2%	81.0%	14.85	16.38		0.60	79.0	22.1	30.2		25.0	161.0	180.0		163.0	6.8		20.32	33.01	64.00	22.2	86.60	17.71	11.88	2.593	0.781	1.50	9.4 9.4	1.4	
			y Demonstrat					0.01			12 gfd flu		20.0	101.0	100.0	150.0	101.0	0.0		20.20	55.01	01.00		00.00	17.71		0.070	0.701	1.10	2.7		
05/25/10	12:40		70.9%	81.2%	12.10	13.89		0.50	78.0	32.0	-		26.0	138	151	120	139	3.5	71.7	16.36	28.92	54.00	16.00	70.6	11.08	7.96	2.105	0.740	0.80	6.1	0.9	
Ontinuing 11	ohonio Ec	Deser Deser	. Domonot (on Hude	outies FCD	A 1 Mamb			I		BASELIN	F				I			<u> </u>													
Optimized Is	12.00	13455.5	y Demonstrat	80 8%	14 89	A 1 Membra	anes 11.31	0.61	70.0	33.1	BASELIN 30.2	-	25.1	162	191	120	165	6.0	881	20.60	33 75	64.00	22.00	86.8	17.67	12.05	2 612	0.784	1.50	0.5	1.4	
Optimized Is	obaric Ener		y Demonstrat	ion - Hydran	autics ESP	A 1 Membra		0.01	79.0	.55.1	30.2 14.9 gfd fl		23.1	102	181	139	105	0.9	00.1	20.00	55.75	04.00	22.00	00.0	17.07	12.05	2.012	0.780	1.50	7.5	1.4	
		~		,					1				1		1		<u> </u>		1		I	I		Г	1	1	1	1		I		

| TIME |

 | - | CALCULATED PARA

 | METERS

 | 1
 | | TEMP | PRESSRE | - | - | | 1 | | | | FLOWS
 | | |
 | 1 | I | MAIN PAN | JEL KW M | ETER
 | 1 | VED KW | METER |

 | | |
 | |

 | | | | | | | | |
 | | | | | | | | |
 | | | | |
 | | | | | | | |

--
--
---|---
--
--
--
--
--
--
--

--
--
--|---|--|--
--|--|--|--|---|---|---|---
--|---|--
--|--|--|--
---|---|--
--|---
--
--
--
--
---|--|---|---|---
--
--
--
---|---|---|--|--|--
--|--|--|---|---|---|---|--
---|--|---|---|---
--	--	---	--
TIME			

 | | Ave. Sys

 | . 1st Stage

 | 2nd Stage
 | | 1 LIVII | TRESSRE | | | | | | | | I LOWS
 | | |
 | | | | | LILK
 | | VID RU | HP | Feed

 | | |
 | |

 | | | | | | | | |
 | | | | | | | | |
 | | | | |
 | | | | | | | |
| | Operation

 | System | RO Flux

 | Flux

 | Flux
 | Power | Influent | P _{CF-in} P | CF-out PPX | X-Feed In P | PX-conc out PX | HP out RO 1 feed | P _{C-RO1 PX Booster inlet} | P _{C-RO2} | $P_{P\text{-}SYS}$ | Q _{F-HP Pump}
 | Q _{PX HP-out} | Q Feed PX-In | Q _{P-Stage 1}
 | QP-Stage 2 | Q _{P-SYS} | A _{sys} | P HP/PX | P booster
 | Power | PX powe | r Power | Pump

 | | |
 | |

 | | | | | | | | |
 | | | | | | | | |
 | | | | |
 | | | | | | | |
| | ime Time

 | Recovery % | Recovery % Gfd

 | Gfd

 | Gfd
 | kWh/m3 | Temp F | (psi) (| psi) (J | (psi) | (psi) | (psi) (psi) | (psi) | (psi) | (psi) | (gpm)
 | (gpm) | (gpm) | (gpm)
 | (gpm) | (gpm) | amp | (kw) | (kw)
 | Factor | (kw) | (kw) | (kw)

 | Notes | |
 | |

 | | | | | | | | |
 | | | | | | | | |
 | | | | |
 | | | | | | | |
| MM/DD/YY hh: | :mm hh.hh

 | |

 |

 |
 | | 17 | 3 | 4 | 5 | 6 | 7 8 | 9 | 10 | 11 | 12
 | 13 | 14 | 15
 | 16 | 17 | 18 | 19 | 20
 | 21 | 22 | 23 | 24

 | | |
 | |

 | | | | | | | | |
 | | | | | | | | |
 | | | | |
 | | | | | | | |
| |

 | |

 |

 |
 | | | | | | | | | | |
 | | |
 | | | | |
 | | | |

 | | |
 | |

 | | | | | | | | |
 | | | | | | | | |
 | | | | |
 | | | | | | | |
| Optimized Isobari | c Energy Recover

 | y Demonstra | tion - Hydranautics ES

 | PA 1 Membr

 | anes
 | | | BA | SELINE | - | - | | 1 | | |
 | | |
 | | | | |
 | 1 | 1 | 1 | -

 | 1 | |
 | |

 | | | | | | | | |
 | | | | | | | | |
 | | | | |
 | | | | | | | |
| Ontimized Isobari | c Energy Recover

 | v Demonstra | tion - Hydranautics ES

 | PA 1 Membr

 | anes
 | | | 16 9 | fd flux | | | | | | |
 | | |
 | | | | |
 | | | |

 | 1 | |
 | |

 | | | | | | | | |
 | | | | | | | | |
 | | | | |
 | | | | | | | |
| 05/27/10 | 9:19 13476.8

 | |

 |

 |
 | 0.66 | 78.0 | 33.5 | 30.2 | 29.5 | 24.9 | 177 193 | 150 | 180 | 8.5 | 95.0
 | 21.20 | 34.56 | 79.60
 | 24.00 | 93.2 | 20.65 | 13.98 | 3.374
 | 0.793 | 3 1.7 | 70 11 | .2 2

 | 6 | |
 | |

 | | | | | | | | |
 | | | | | | | | |
 | | | | |
 | | | | | | | |
| |

 | |

 |

 |
 | | | | | | | | | | |
 | | |
 | | | | |
 | | | |

 | | |
 | |

 | | | | | | | | |
 | | | | | | | | |
 | | | | |
 | | | | | | | |
| |

 | |

 |

 |
 | | | | | | | | | | |
 | | |
 | | | | |
 | | | |

 | | |
 | |

 | | | | | | | | |
 | | | | | | | | |
 | | | | |
 | | | | | | | |
| | 19:05 13486.6

 | | tion - Hydranautics ES

 |

 |
 | 0.61 | 79.0 | 33 1 | SELINE | 20.5 | 25.1 | 1/2 10 | 1.40 | 1/20 | (7 | 00.1
 | 20.57 | 33.09 | 64.00
 | 21.20 | 86.8 | 15.39 | 11.00 | 2.094
 | 0.765 | 5 14 | 0 9 | 2

 | al | |
 | |

 | | | | | | | | |
 | | | | | | | | |
 | | | | |
 | | | | | | | |
| 05/2//10 | 19:05 13486.0

 | 72.4% | 80.8% 14.8

 |

 | 10.95
 | 0.61 | 79.0 | 33.0 | 30.2 | 29.5
29.4 | 25.1 | 163 182
164 183 | | | 6.7 | 88.1
88.3
 | 20.57 | 33.09 | 64.00
 | 21.30 | 80.8 | 15.39 | 11.98 | 2.984
 | 0.765 | 5 1.4 | | .5

 | 7 | |
 | |

 | | | | | | | | |
 | | | | | | | | |
 | | | | |
 | | | | | | | |
| | 11:40 13532.2

 | 72.4% | 80.8% 14.8

 | 0 10.57

 | 10.90
 | 0.61 | 80.0 | 33.1 | 30.2 | 29.6 | 25.1 | 165 184 | | | 6.9 | 88.2
 | 20.55 | 33.04 | 64.20
 | 21.00 | 86.7 | 17.38 | 12.05 | 2.882
 | 0.776 | 5 1.4 | | .5 1

 | 9 | |
 | |

 | | | | | | | | |
 | | | | | | | | |
 | | | | |
 | | | | | | | |
| 05/31/10 | 11:00 13555.5

 | 72.4% | 81.2% 14.8

 | 6 16.71

 | 10.75
 | 0.61 | 79.0 | 33.0 | 30.1 | 29.4 | 25.1 | 166 185 | 5 141 | 170 | 7.0 | 88.0
 | 20.13 | 33.07 | 65.00
 | 20.90 | 86.7 | 17.97 | 12.09 | 2.997
 | 0.777 | 7 1.4 | 0 9 | .6 2

 | 1 | |
 | |

 | | | | | | | | |
 | | | | | | | | |
 | | | | |
 | | | | | | | |
| | 12:01 13580.5

 | 72.4% | 80.8% 14.8

 |

 | 10.59
 | 0.62 | 79.0 | 33.0 | 30.2 | 29.3 | 25.0 | 168 185 | | | 6.9 | 88.0
 | 20.64 | 33.08 | 65.50
 | 20.60 | 86.6 | 20.90 | | 2.762
 | 0.770 |) 1.4 | , v | .6 1

 | 7 | |
 | |

 | | | | | | | | |
 | | | | | | | | |
 | | | | |
 | | | | | | | |
| | 13:00 13605.5
12:25 13628 9

 | 72.4% | 81.1% 14.8

 |

 | 10.39
 | 0.62 | 80.0 | 33.2 | 30.1
30.2 | 29.3
29.3 | 25.0 | 168 18 | | | 7.2 | 88.2
88.0
 | 20.23 | 33.13
33.15 | 65.80
 | 20.20 | 86.7
86.9 | 20.07
20.49 | 12.19 | 3.092
 | 0.776 | 5 1.4 | | .6 2

 | 2 | |
 | |

 | | | | | | | | |
 | | | | | | | | |
 | | | | |
 | | | | | | | |
| | 12:25 13628.9
13:24 13653.6

 | 72.4% | 80.8% 14.9
80.5% 14.8

 |

 | 10.29
 | 0.62 | 79.5 | 33.1 | 30.2 | 29.3 | 25.1 | 168 18
168 180 | | | 7.0 | 88.0
 | 20.67 | 33.15 | 00.00
 | 20.00 | 86.9
86.7 | 20.49 | | 2.761
 | 0.777 | 1.4 | 10 |

 | 6 | |
 | |

 | | | | | | | | |
 | | | | | | | | |
 | | | | |
 | | | | | | | |
| 00/05/10 | 13:24 13677.6

 | 72.1% | 80.3% 14.8

 | 0 10.77

 | 10.13
 | 0.62 | 81.0 | 33.2 | 30.1 | 29.3 | 25.0 | 169 183 | | | 7.0 | 88.0
 | 21.19 | 33.49 | 66.00
 | 19.70 | 86.4 | 17.18 | | 2.941
 | 0.111 | 5 1.4 | |

 | 1 | |
 | |

 | | | | | | | | |
 | | | | | | | | |
 | | | | |
 | | | | | | | |
| 06/07/10 | 12:32 13700.7

 | 72.3% | 80.8% 14.8

 | 5 17.10

 | 9.87
 | 0.62 | 80.0 | 33.1 | 30.1 | 29.4 | 25.0 | 170 188 | | 172 | 7.2 | 88.0
 | 20.54 | 33.25 | 66.50
 | 19.20 | 86.6 | 19.95 | 12.19 | 3.196
 | 0.784 | | | .6 2

 | 6 | |
 | |

 | | | | | | | | |
 | | | | | | | | |
 | | | | |
 | | | | | | | |
| | 12:00 13724.2

 | 72.2% | 80.6% 14.8

 |

 | 9.77
 | 0.62 | 80.0 | 33.2 | 30.1 | 29.4 | 25.1 | 170 189 | | 172 | 7.2 | 88.0
 | 20.73 | 33.34 | 66.60
 | 19.00 | 86.4 | 18.97 | 12.26 | 3.376
 | 0.788 | 3 1.3 | /0 | .0 2

 | 7 | |
 | |

 | | | | | | | | |
 | | | | | | | | |
 | | | | |
 | | | | | | | |
| 00000000 | 11:03 13747.2
11:00 13771.2

 | 72.2% | 80.6% 14.8
80.8% 14.8

 |

 | 9.67
9.46
 | 0.62 | 80.5
80.0 | 33.3
33.5 | 30.2
30.3 | 29.2
29.4 | 25.0
25.1 | 171 189
172 190 | | | 7.0 | 88.1
 | 20.89 | 33.40
33.74 | 67.00
67.30
 | 18.80
18.40 | 86.6
86.8 | 18.77
18.91 | 12.27 | 3.363
 | 0.784 | 1 1.3
) 1.4 | | .8 2

 | 6 | |
 | |

 | | | | | | | | |
 | | | | | | | | |
 | | | | |
 | | | | | | | |
| | 12:30 13796.5

 | 72.0% | 81.2% 14.8

 |

 | 9.40
 | 0.62 | 80.0 | 33.5 | 30.3 | 29.4 | 25.0 | 172 190 | | | 7.0 | 88.0
 | 20.09 | 33.50 | 67.40
 | 18.40 | 86.8 | 19.48 | | 3.442
 | 0.78 | | | .8 2

 | 8 | |
 | |

 | | | | | | | | |
 | | | | | | | | |
 | | | | |
 | | | | | | | |
| 06/13/10 | 16:07 13824.2

 | 72.1% | 80.2% 14.8

 | 1 17.49

 | 9.26
 | 0.63 | 80.0 | 33.8 | 30.1 | 29.5 | 25.0 | 173 19 | 149 | 176 | 7.0 | 88.0
 | 21.30 | 33.39 | 68.00
 | 18.00 | 86.4 | 18.66 | 12.34 | 3.538
 | 0.781 | 1.3 | | .9 2

 | 7 | |
 | |

 | | | | | | | | |
 | | | | | | | | |
 | | | | |
 | | | | | | | |
| | 12:16 13862.6

 | 71.9% | 80.5% 14.7

 | 9 17.54

 | 8.85
 | 0.62 | 80.0 | 34.0 | 30.1 | 29.3 | 25.2 | 174 191 | 150 | 178 | 7.0 | 88.0
 | 20.84 | 33.78 | 68.20
 | 17.20 | 86.3 | 19.78 | 12.22 | 3.373
 | 0.782 | 2 1.3 | 30 9 | .9 2

 | 8 | |
 | |

 | | | | | | | | |
 | | | | | | | | |
 | | | | |
 | | | | | | | |
| |

 | | tion - Hydranautics ES

 |

 |
 | | | | fd flux 75% | | | | | | |
 | | |
 | | | | |
 | | | -1 - | _

 | | |
 | |

 | | | | | | | | |
 | | | | | | | | |
 | | | | |
 | | | | | | | |
| | 11:40 13886

 | 67.4% | 76.2% 12.0
tion - Hydranautics ES

 |

 |
 | 0.53 | 80.0 | | 30.5
gfd flux 75 | 29.4 | | 141 160 | 121 | 145 | 3.5 | 71.8
 | 21.90 | 33.94 | 55.50
 | 14.20 | 70.3 | 12.82 | 8.38 | 2.795
 | 0.756 | 5 1.1 | .0 6 | .3 2

 | 1 | |
 | |

 | | | | | | | | |
 | | | | | | | | |
 | | | | |
 | | | | | | | |
| | 12:18 13910.7

 | 67.5% |

 |

 | 9.82
 | 0.66 | 80.0 | | | 29.4 | 24.0 | 171 190 | 5 143 | 176 | 7.0 | 88.0
 | 27.53 | 41.76 | 67.00
 | 19.10 | 86.9 | 19.35 | 12.95 | 4.169
 | 0.787 | / 1.9 | 0 9 | .8 3

 | 8 Raw water feed pressure very low about | |
 | |

 | | | | | | | | |
 | | | | | | | | |
 | | | | |
 | | | | | | | |
| |

 | | tion - Hydranautics ES

 |

 | anes
 | | | | fd flux 75% | | | | | | |
 | | | 0.100
 | | | | |
 | | | -1 - |

 | -1 | |
 | |

 | | | | | | | | |
 | | | | | | | | |
 | | | | |
 | | | | | | | |
| 06/18/10 | 8:39 13931

 | | 75.9% 16.0

 | 3 18.46

 | 11.26
 | 0.72 | 70.5 | 26.0 | | | | | | | |
 | | |
 | | | | |
 | | | |

 | | |
 | |

 | | | | | | | | |
 | | | | | | | | |
 | | | | |
 | | | | | | | |
| |

 | |

 |

 |
 | 0.72 | 19.3 | | | 29.3 | 21.0 | 182 212 | 150 | 189 | 8.1 | 94.5
 | 29.73 | 46.66 | 71.80
 | 21.90 | 93.5 | 22.70 | 15.26 | 4.615
 | 0.809 | 2.5 | 50 11 | .7 4

 | 8 Raw water feed pressure very low about | |
 | |

 | | | | | | | | |
 | | | | | | | | |
 | | | | |
 | | | | | | | |
| |

 | y Demonstra | tion - Hydranautics ES

 | PA 1 Membr

 | anes
 | 0.72 | 19.5 | | SELINE | | | | | | 8.1 |
 | | |
 | | | | |
 | | | |

 | 8 Raw water feed pressure very low about | |
 | |

 | | | | | | | | |
 | | | | | | | | |
 | | | | |
 | | | | | | | |
| 06/22/10 | 11:38 13972.7

 | y Demonstra
72.5% | tion - Hydranautics ES
81.1% 14.8

 | PA 1 Membr
8 17.74

 | anes
8.38
 | 0.72 | 81.0 | BA:
35.2 | SELINE
30.1 | 29.3 | 25.0 | 178 195 | 5 154 | 180 | 8.1
7.1
7.0 | 88.2
 | 20.21 | 32.94 | 69.00
 | 16.30 | 86.8 | 19.41 | 12.45 | 3.07
 | 0.782 | 2 1.3 | 30 10 | .1 2

 | 5 | |
 | |

 | | | | | | | | |
 | | | | | | | | |
 | | | | |
 | | | | | | | |
| 06/22/10
06/23/10 | 11:38 13972.7
12:32 13997.6

 | 72.5%
71.5% | tion - Hydranautics ES
81.1% 14.8
81.0% 14.8

 | PA 1 Membr
8 17.74
6 18.26

 | anes
 | 0.63 | 81.0
81.0
80.0 | BA:
35.2
35.3 | 30.1
30.2 | 29.3
29.4 | 25.0
25.1 | 178 199
188 203 | 5 154
8 165 | 180
190 | 8.1
7.1
7.0
7.0 | 88.2
88.3
 | 20.21
20.34 | 32.94
34.50 | 69.00
71.00
 | | 86.8
86.7 | 19.41
19.23 | 12.45
12.64 | 3.07
 | 0.782 | | 30 10
0 10 | .1 2

 | 8 Raw water feed pressure very low about
5
6 Main plant switched one well 97 to 512
9 | |
 | |

 | | | | | | | | |
 | | | | | | | | |
 | | | | |
 | | | | | | | |
| 06/22/10
06/23/10
06/24/10 | 11:38 13972.7

 | y Demonstra
72.5%
71.5%
71.6%
71.5% | tion - Hydranautics ES
81.1% 14.8
81.0% 14.8

 | PA 1 Membr
8 17.74
6 18.26
1 18.44

 | anes
8.38
7.66
 | 0.63
0.64
0.65
0.65 | 81.0 | BA:
35.2 | SELINE
30.1 | 29.3 | 25.0 | 178 195 | 154
165
169 | 180
190
192 | 8.1
7.1
7.0
7.0
6.9 | 88.2
 | 20.21 | 32.94 | 69.00
 | 16.30
14.90 | 86.8 | 19.41 | 12.45 | 3.07
2.474
2.748
 | 0.782
0.787
0.785 | 2 1.3
7 1.1 | 80 10
10 10
20 10 | .1 2
.3 1
.6 1

 | 5 | |
 | |

 | | | | | | | | |
 | | | | | | | | |
 | | | | |
 | | | | | | | |
| 06/22/10
06/23/10
06/24/10
06/26/10
06/29/10 | 11:38 13972.7 12:32 13997.6 22:48 14019.3 12:17 14042.0 11:46 14073.6

 | 72.5%
71.5%
71.6% | tion - Hydranautics ES
81.1% 14.8
81.0% 14.8
80.8% 14.8

 | PA 1 Membr 8 17.74 6 18.26 1 18.44 5 18.49 5 18.51

 | anes
8.38
7.66
7.66
 | 0.65 | 81.0
80.0 | BA
35.2
35.3
35.3
35.5
35.1 | SELINE 30.1 30.2 30.1 30.2 30.1 30.2 30.1 | 29.3
29.4
29.5
29.2
29.3 | 25.0
25.1
25.0
24.8
24.8 | 178 193 188 203 190 208 190 208 200 213 | 154
165
169
169
169
179 | 180
190
192
192
202 | 8.1
7.1
7.0
7.0
6.9
7.0 | 88.2
88.3
88.1
88.3
88.4
 | 20.21
20.34
20.54
20.50
20.48 | 32.94
34.50
34.27
34.48
34.65 | 69.00
71.00
71.70
71.90
72.00
 | 16.30
14.90
14.90
14.90
14.00 | 86.8
86.7
86.4
86.6
86.6 | 19.41
19.23
19.25
20.25
19.94 | 12.45
12.64
12.85
12.84
13.12 | 3.07
2.474
2.748
2.483
3.135
 | 0.782
0.787
0.785
0.783
0.783 | 2 1.3
7 1.1
5 1.2
8 1.1
8 1.1 | 30 10 30 10 30 10 30 10 30 10 30 10 30 10 30 10 30 10 | .1 2
.3 1
.6 1
.7 1
.9 2

 | 5 | |
 | |

 | | | | | | | | |
 | | | | | | | | |
 | | | | |
 | | | | | | | |
| 06/22/10
06/23/10
06/24/10
06/26/10
06/29/10
06/30/10 | 11:38 13972.7 12:32 13997.6 22:48 14019.3 12:17 14042.0 11:46 14073.6 11:32 14096.1

 | 72.5%
71.5%
71.6%
71.5%
71.4%
71.4% | ion - Hydranautics ES 81.1% 14.8 81.0% 14.8 80.8% 14.8 80.9% 14.8 80.9% 14.8 80.9% 14.8 81.1% 14.8

 | PA 1 Membr 8 17.74 6 18.26 1 18.44 5 18.49 5 18.51 6 18.62

 | anes
8.38
7.66
7.66
7.66
7.20
7.10
 | 0.65
0.65
0.65
0.67
0.67 | 81.0
80.0 | BA3
35.2
35.3
35.3
35.5
35.1
35.1
35.2 | SELINE 30.1 30.2 30.1 30.2 30.1 30.2 30.1 30.2 30.1 30.2 | 29.3
29.4
29.5
29.2
29.3
29.4 | 25.0
25.1
25.0
24.8
24.8
24.9 | 178 199 188 200 190 200 190 200 200 211 200 211 | 154
165
169
169
179
180 | 180
190
192
192
202
203 | 8.1
7.1
7.0
7.0
6.9
7.0
7.1 | 88.2
88.3
88.1
88.3
88.4
88.4
88.2
 | 20.21
20.34
20.54
20.50
20.48
20.25 | 32.94
34.50
34.27
34.48
34.65
34.78 | 69.00
71.00
71.70
71.90
72.00
72.40
 | 16.30
14.90
14.90
14.90
14.00
13.80 | 86.8
86.7
86.4
86.6
86.6
86.7 | 19.41
19.23
19.25
20.25
19.94
20.39 | 12.45
12.64
12.85
12.84
13.12
13.15 | 3.07
2.474
2.748
2.483
3.135
2.889
 | 0.782
0.787
0.785
0.783
0.778
0.778 | 2 1.3
7 1.1
5 1.2
8 1.1
8 1.1
8 1.0 | 30 10 30 10 30 10 30 10 30 10 30 10 30 10 30 10 30 10 30 10 30 10 30 10 30 10 | .1 2
.3 1
.6 1
.7 1
.9 2
.1 2

 | 5 | |
 | |

 | | | | | | | | |
 | | | | | | | | |
 | | | | |
 | | | | | | | |
| 06/22/10
06/23/10
06/24/10
06/26/10
06/29/10
06/30/10
07/07/10 | 11:38 13972.7 12:32 13997.6 22:48 14019.3 12:17 14042.0 11:46 14073.6 11:32 14096.1 11:34 14119.5

 | 72.5%
71.5%
71.6%
71.5%
71.4%
71.4%
71.4% | tion - Hydranautics ES 81.1% 14.8 81.0% 14.8 80.8% 14.8 80.9% 14.8 80.9% 14.8 81.1% 14.8 81.1% 14.8 81.1% 14.8

 | PA 1 Membr 8 17.74 6 18.26 1 18.44 5 18.49 5 18.51 6 18.62 3 18.51

 | anes
8.38
7.66
7.66
 | 0.63
0.64
0.65
0.65
0.67
0.67
0.66 | 81.0
80.0
80.0
79.0
79.0
79.0 | BA:
35.2
35.3
35.3
35.5
35.1
35.2
35.1 | SELINE 30.1 30.2 30.1 30.2 30.1 30.2 30.1 30.2 30.1 30.2 30.1 30.2 30.1 30.2 | 29.3
29.4
29.5
29.2
29.3
29.4
29.2 | 25.0
25.1
25.0
24.8
24.8
24.9
24.7 | 178 195 188 200 190 200 190 200 200 211 200 211 195 211 | 5 154
5 165
8 169
5 179
7 180
7 180
173 | 180
190
192
202
203
198 | 8.1
7.0
7.0
6.9
7.0
7.1
7.0
7.1
7.1 | 88.2
88.3
88.1
88.3
88.4
88.4
88.2
88.2
 | 20.21
20.34
20.54
20.50
20.48
20.25
20.22 | 32.94
34.50
34.27
34.48
34.65
34.78
34.60 | 69.00
71.00
71.70
71.90
72.00
72.40
72.00
 | 16.30
14.90
14.90
14.90
14.00
13.80
14.80 | 86.8
86.7
86.4
86.6
86.6
86.7
86.5 | 19.41
19.23
19.25
20.25
19.94
20.39
20.02 | 12.45
12.64
12.85
12.84
13.12
13.15
13.03 | 3.07
2.474
2.748
2.483
3.135
2.889
3.18
 | 0.782
0.787
0.785
0.785
0.785
0.778
0.778
0.778 | 2 1.3
7 1.1
5 1.2
8 1.1
8 1.1
8 1.1
2 1.1 | 30 10 30 10 0 10 20 10 0 10 0 10 0 10 0 10 0 10 00 11 0 10 | .1 2 .3 1 .6 1 .7 1 .9 2 .1 2 .8 2

 | 5 | |
 | |

 | | | | | | | | |
 | | | | | | | | |
 | | | | |
 | | | | | | | |
| 06/22/10
06/23/10
06/24/10
06/26/10
06/29/10
06/30/10
07/07/10
07/08/10 | 11:38 13972.7 12:32 13997.6 22:48 14019.3 12:17 14042.0 11:46 14073.6 11:32 14096.1

 | 72.5%
71.5%
71.6%
71.5%
71.4%
71.4% | ion - Hydranautics ES 81.1% 14.8 81.0% 14.8 80.8% 14.8 80.9% 14.8 80.9% 14.8 80.9% 14.8 81.1% 14.8

 | PA 1 Membr 8 17.74 6 18.26 1 18.44 5 18.49 5 18.51 6 18.62 3 18.51 0 18.21

 | anes
8.38
7.66
7.66
7.66
7.20
7.10
 | 0.65
0.65
0.65
0.67
0.67 | 81.0
80.0 | BA3
35.2
35.3
35.3
35.5
35.1
35.1
35.2 | SELINE 30.1 30.2 30.1 30.2 30.1 30.2 30.1 30.2 30.1 30.2 | 29.3
29.4
29.5
29.2
29.3
29.4 | 25.0
25.1
25.0
24.8
24.8
24.9 | 178 199 188 200 190 200 190 200 200 211 200 211 | 154
165
166
169
179
180
173
173
173 | 180
190
192
202
203
198
183 | 8.1
7.1
7.0
7.0
6.9
7.0
7.1
7.0
7.1
7.1
7.1 | 88.2
88.3
88.1
88.3
88.4
88.4
88.2
 | 20.21
20.34
20.54
20.50
20.48
20.25 | 32.94
34.50
34.27
34.48
34.65
34.78 | 69.00
71.00
71.70
71.90
72.00
72.40
 | 16.30
14.90
14.90
14.90
14.00
13.80 | 86.8
86.7
86.4
86.6
86.6
86.7 | 19.41
19.23
19.25
20.25
19.94
20.39 | 12.45
12.64
12.85
12.84
13.12
13.15 | 3.07
2.474
2.748
2.483
3.135
2.889
 | 0.782
0.787
0.785
0.783
0.778
0.778 | 2 1.3
7 1.1
5 1.2
8 1.1
8 1.1
8 1.0 | 30 10 30 10 10 10 20 10 0 10 0 10 0 10 0 10 0 10 0 10 0 10 20 10 | .1 2 .3 1 .6 1 .7 1 .9 2 .1 2 .8 2 .2 2

 | 5 | |
 | |

 | | | | | | | | |
 | | | | | | | | |
 | | | | |
 | | | | | | | |
| 06/22/10
06/23/10
06/24/10
06/26/10
06/29/10
06/30/10
07/07/10
07/07/10
07/10/10
07/10/10 | 11:38 13972.7 12:32 13997.6 22:48 14019.3 12:17 14042.0 11:46 14073.6 11:32 14096.1 11:32 14096.1 15:30 14143.2 10:47 14143.2 15:00 14182.8 10:26 14202.3

 | 72.5%
71.5%
71.6%
71.5%
71.4%
71.4%
71.4%
71.3% | tion - Hydranautics ES
81.1% 14.8
81.0% 14.8
80.9% 14.8
80.9% 14.8
80.9% 14.8
81.1% 14.8
81.1% 14.8
81.1% 14.5

 | PA 1 Membr 8 17.74 6 18.26 1 18.44 5 18.51 6 18.62 3 18.51 0 18.21 5 18.51 1 18.49

 | anes
8.38
7.66
7.66
7.66
7.20
7.10
 | 0.63
0.64
0.65
0.65
0.67
0.67
0.66
0.63 | 81.0
80.0
79.0
79.0
79.0
79.0
78.0 | BA:
35.2
35.3
35.5
35.1
35.2
35.1
35.2
35.1
34.9
34.8
34.8 | SELINE 30.1 30.2 30.1 30.2 30.1 30.2 30.1 30.2 30.1 30.2 30.1 30.2 30.1 30.2 30.1 30.2 30.2 | 29.3
29.4
29.5
29.2
29.3
29.4
29.2
29.4
29.2
29.4 | 25.0
25.1
25.0
24.8
24.8
24.9
24.7
24.8
24.9
24.7 | 178 199 188 200 190 208 190 200 200 211 200 211 195 211 181 199 181 199 181 199 | 154
165
169
169
177
188
188
173
160
160
160 | 180
190
192
202
203
198
183
185 | 8.1
7.1
7.0
7.0
6.9
7.0
7.1
7.0
7.1
7.1
7.1
7.1
7.1 | 88.2
88.3
88.1
88.3
88.4
88.2
88.2
88.2
88.2
88.1
88.0
88.0
88.0
 | 20.21
20.34
20.54
20.50
20.48
20.25
20.22
20.22
20.23 | 32.94
34.50
34.27
34.48
34.65
34.78
34.60
34.92 | 69.00
71.00
71.70
71.90
72.00
72.40
72.00
70.80
 | 16.30
14.90
14.90
14.90
14.00
13.80
14.80
15.50
15.50
15.30 | 86.8
86.7
86.4
86.6
86.6
86.7
86.5
86.9
86.9
86.6
86.7 | 19.41
19.23
19.25
20.25
19.94
20.39
20.02
18.91
19.36
18.90 | 12.45
12.64
12.85
12.84
13.12
13.15
13.03
12.45
12.53
12.46 | 3.07
2.474
2.748
2.483
3.135
2.889
3.18
2.918
3.132
3.106
 | 0.782
0.787
0.785
0.785
0.778
0.778
0.778
0.778
0.778
0.778
0.782
0.791 | 2 1.3
7 1.1
5 1.2
8 1.1
8 1.1
8 1.0
2 1.1
1 1.2
1 1.2
1 1.2
1 1.2
1 1.2 | 30 10 30 10 10 10 10 10 10 10 10 10 10 10 10 10 10 10 20 10 20 10 20 10 | .1 2 .3 1 .6 1 .7 1 .9 2 .1 2 .8 2 .2 2 .2 2

 | 5 | |
 | |

 | | | | | | | | |
 | | | | | | | | |
 | | | | |
 | | | | | | | |
| 06/22/10
06/23/10
06/24/10
06/24/10
06/29/10
06/29/10
06/29/10
07/07/10
07/08/10
07/10/10
07/11/10
07/11/10 | 11:38 13972.7 12:32 13997.6 22:48 14019.3 12:17 14042.0 11:46 14073.6 11:32 14096.1 11:34 14119.9 10:47 14143.2 15:00 14182.2 10:26 14202.3 12:17 14252.1

 | 72.5%
71.5%
71.6%
71.5%
71.4%
71.4%
71.4%
71.3%
71.4%
71.3%
71.4% | ion Hydranautics ES 81.1% 14.8 81.0% 14.8 80.9% 14.8 80.9% 14.8 80.9% 14.8 81.1% 14.8 81.1% 14.8 81.1% 14.8 81.1% 14.8 81.1% 14.8 80.6% 14.8 80.6% 14.8 80.6% 14.4 80.8% 14.5

 | PA 1 Membr 8 17.74 6 18.26 1 18.44 5 18.49 5 18.51 6 18.62 3 18.51 0 18.21 0 18.08 6 18.00 0 18.00

 | anes
8.38
7.66
7.66
7.66
7.20
7.10
7.61
7.97
7.97
 | 0.63
0.64
0.65
0.65
0.67
0.66
0.63
0.64
0.63
0.63 | 81.0
80.0
79.0
79.0
79.0
79.0
78.0
78.0
78.0
78.0
78.0
79.0 | BA:
35.2
35.3
35.5
35.5
35.1
35.2
35.1
34.9
34.8
34.8
34.8 | SELINE 30.1 30.2 30.1 30.2 30.1 30.2 30.1 30.2 30.1 30.2 30.1 30.2 30.2 30.2 30.2 30.2 30.2 30.2 30.2 | 29.3
29.4
29.5
29.2
29.3
29.4
29.2
29.4
29.3
29.4
29.3
29.2
29.2 | 25.0
25.1
25.0
24.8
24.8
24.9
24.7
24.8
24.9
24.7
24.8
24.9
24.7
24.5 | 178 199 188 203 190 200 190 200 200 213 195 213 181 198 181 199 181 199 181 199 181 199 181 199 180 199 | 154
165
169
169
177
180
173
160
173
160
175
155 | 180
190
192
202
203
198
183
185
184
184 | 8.1
7.1
7.0
6.9
7.0
7.1
7.0
7.1
7.1
7.1
7.0
5.9
5.9 | 88.2
88.3
88.1
88.3
88.4
88.2
88.2
88.1
88.0
88.0
88.0
88.0
88.0
 | 20.21
20.34
20.54
20.50
20.48
20.25
20.22
20.23
20.23
20.84
20.93
20.71 | 32.94
34.50
34.27
34.48
34.65
34.78
34.60
34.92
34.72
35.34
35.53 | 69.00
71.00
71.70
71.90
72.00
72.40
72.00
70.80
70.80
70.30
70.00
70.00
 | 16.30
14.90
14.90
14.90
14.00
13.80
14.80
15.50
15.50
15.30 | 86.8
86.7
86.4
86.6
86.6
86.7
86.5
86.9
86.6
86.9
86.6
86.7
86.9 | 19.41
19.23
19.25
20.25
19.94
20.39
20.02
18.91
19.36
18.90
19.28 | 12.45
12.64
12.85
12.84
13.12
13.15
13.03
12.45
12.53
12.46
12.44 | 3.07
2.474
2.748
2.483
3.135
2.889
3.18
2.918
3.132
3.106
3.111
 | 0.782
0.785
0.785
0.778
0.778
0.778
0.778
0.778
0.782
0.791
0.780
0.784
0.786 | 2 1.3
7 1.1
5 1.2
8 1.1
8 1.1
8 1.1
8 1.1
9 1.2
1.1
1 1.2
1.2
1.1
1 1.2
1.2
1.3
1.3
1.3
1.1
1.3
1.1
1.3
1.1
1.3
1.1
1.3
1.1
1.3
1.3 | 30 10 30 10 10 10 10 10 10 10 10 10 10 10 10 10 10 10 10 10 20 10 20 10 20 10 | 1 2 .3 1 .6 1 .7 1 .9 2 .1 2 .8 2 .2 2 .3 2 .3 2 .2 2 .3 2 .2 2

 | 5 | |
 | |

 | | | | | | | | |
 | | | | | | | | |
 | | | | |
 | | | | | | | |
| 06/22/10
06/23/10
06/24/10
06/26/10
06/30/10
07/07/10
07/07/10
07/07/10
07/10/10
07/11/10
07/11/10 | 11:38 13972.7 12:32 13997.6 22:48 14019.3 12:17 14042.0 11:34 14019.3 11:34 14096.1 11:34 1419.9 10:47 14143.2 15:00 14182.8 10:26 14202.3 12:17 14252.1 12:12 14276.0

 | 72.5%
71.5%
71.6%
71.5%
71.4%
71.4%
71.4%
71.3%
71.4%
71.3%
71.0%
71.9% | ion Hydranautics ES 81.1% 14.8 81.0% 14.8 80.8% 14.8 80.9% 14.8 81.1% 14.8 81.1% 14.8 81.1% 14.8 81.1% 14.8 81.1% 14.8 81.1% 14.8 81.1% 14.8 81.1% 14.8 80.6% 14.8 80.6% 14.8 80.8% 45.8 80.8% 45.8 80.2% 14.8

 | PA 1 Membr 8 17.74 6 18.26 1 18.44 5 18.51 6 18.62 3 18.51 0 18.21 5 18.00 0 18.00 0 18.00 6 18.00

 | anes
8.38
7.66
7.66
7.66
7.20
7.10
7.61
7.97
7.97
7.97
7.97
7.97
7.97
 | 0.63
0.64
0.65
0.65
0.67
0.67
0.66
0.63
0.64 | 81.0
80.0
79.0
79.0
79.0
78.0
78.0
78.0
78.0
78.0
80.0 | BA:
35.2
35.3
35.3
35.5
35.1
35.1
34.9
34.8
34.8
34.8
34.8 | SELINE 30.1 30.2 30.1 30.2 30.1 30.2 30.1 30.2 30.1 30.2 30.1 30.2 30.2 30.2 30.2 30.2 30.2 30.2 30.2 30.2 30.2 30.1 | 29.3
29.4
29.5
29.2
29.3
29.4
29.2
29.4
29.2
29.4
29.3
29.2
29.2
29.2 | 25.0
25.1
25.0
24.8
24.8
24.9
24.7
24.8
24.9
24.7
24.8
24.9
24.7
24.5
25.0 | 178 199 188 200 190 200 200 211 200 211 195 211 181 199 181 199 181 199 181 199 180 198 180 199 | 154
165
169
169
177
180
177
180
173
160
160
155
155
155 | 180
190
192
202
203
198
183
185
184
182
182 | 8.1
7.1
7.0
6.9
7.0
7.1
7.0
7.1
7.1
7.1
7.1
7.0
5.9
5.9 | 88.2
88.3
88.1
88.3
88.4
88.2
88.2
88.2
88.1
88.0
88.0
88.0
88.1
88.0
 | 20.21
20.34
20.54
20.50
20.48
20.25
20.22
20.23
20.23
20.84
20.93
20.71
21.41 | 32.94
34.50
34.27
34.48
34.65
34.78
34.60
34.92
34.72
35.34
35.53
33.95 | 69.00
71.00
71.70
72.00
72.40
72.00
70.80
70.30
70.00
70.00
70.00
 | 16.30
14.90
14.90
14.90
14.00
13.80
14.80
15.50
15.50
15.50
15.50 | 86.8
86.7
86.4
86.6
86.6
86.7
86.5
86.5
86.5
86.6
86.7
86.9
86.7
86.9
86.7 | 19.41
19.23
19.25
20.25
19.94
20.39
20.02
18.91
19.36
18.90
19.28
19.04 | 12.45
12.64
12.85
12.84
13.12
13.15
13.03
12.45
12.53
12.46
12.44
12.40 | 3.07
2.474
2.748
2.483
3.135
2.889
3.18
2.918
3.132
3.106
3.111
3.084
 | 0.782
0.785
0.785
0.785
0.778
0.778
0.778
0.778
0.782
0.791
0.780
0.784
0.786
0.784 | 2 1.3
7 1.1
5 1.2
8 1.1
8 1.1
8 1.1
8 2 1.1
1 1.2
1 1. | 30 10 10 10 20 10 20 10 20 10 10 10 10 10 10 10 20 10 20 10 20 10 20 10 20 10 20 10 20 10 | 1 2 .3 1 .6 1 .7 1 .9 2 .1 2 .2 2 .2 2 .3 2 .2 2 .3 2 .1 2 .2 2 .3 2 .1 2 .1 2

 | 5 | | | |

 | | | | | | | | |
 | | | | | | | | |
 | | | | | |
 | | | | | |
| 06/22/10
06/23/10
06/24/10
06/26/10
06/29/10
06/30/10
07/08/10
07/10/10
07/10/10
07/11/10
07/13/10
07/14/10
07/15/10 | 11:38 13972.7 12:32 13997.6 22:48 14019.3 12:17 14042.0 11:46 14073.6 11:32 14096.1 11:34 14119.9 10:47 14143.2 15:00 14182.8 10:26 14202.3 12:17 14252.1

 | 72.5%
71.5%
71.6%
71.5%
71.4%
71.4%
71.4%
71.3%
71.4%
71.3%
71.4% | ion Hydranautics ES 81.1% 14.8 81.0% 14.8 80.9% 14.8 80.9% 14.8 80.9% 14.8 81.1% 14.8 81.1% 14.8 81.1% 14.8 81.1% 14.8 81.1% 14.8 80.6% 14.8 80.6% 14.8 80.6% 14.4 80.8% 14.5

 | PA 1 Membr 8 17.74 6 18.26 1 18.44 5 18.51 6 18.62 3 18.51 0 18.21 5 18.00 0 18.00 0 18.00 6 18.00 5 18.08

 | anes
8.38
7.66
7.66
7.66
7.20
7.10
7.61
7.97
7.97
 | 0.63
0.64
0.65
0.65
0.67
0.66
0.63
0.64
0.63
0.63 | 81.0
80.0
79.0
79.0
79.0
79.0
78.0
78.0
78.0
78.0
78.0
79.0 | BA:
35.2
35.3
35.5
35.5
35.1
35.2
35.1
34.9
34.8
34.8
34.8 | SELINE 30.1 30.2 30.1 30.2 30.1 30.2 30.1 30.2 30.1 30.2 30.1 30.2 30.2 30.2 30.2 30.2 30.2 30.2 30.2 | 29.3
29.4
29.5
29.2
29.3
29.4
29.2
29.4
29.3
29.4
29.3
29.2
29.2 | 25.0
25.1
25.0
24.8
24.8
24.9
24.7
24.8
24.9
24.7
24.8
24.9
24.7
24.5 | 178 199 188 203 190 200 190 200 200 213 195 213 181 198 181 199 181 199 181 199 181 199 181 199 180 199 | 154
165
169
177
188
173
173
160
160
155
155
158
155 | 180
190
192
202
203
198
183
185
184
185
184
182
182
182 | 8.1
7.1
7.0
7.0
7.0
7.0
7.1
7.1
7.0
7.1
7.1
7.0
7.0
7.1
7.0
7.0
5.9
5.5
5.5
5.5 | 88.2
88.3
88.1
88.3
88.4
88.2
88.2
88.1
88.0
88.0
88.0
88.0
88.0
 | 20.21
20.34
20.54
20.50
20.48
20.25
20.22
20.23
20.23
20.84
20.93
20.71 | 32.94
34.50
34.27
34.48
34.65
34.78
34.60
34.92
34.72
35.34
35.53 | 69.00
71.00
71.70
71.90
72.00
72.40
72.00
70.80
70.80
70.30
70.00
70.00
 | 16.30
14.90
14.90
14.90
14.00
13.80
14.80
15.50
15.50
15.30 | 86.8
86.7
86.4
86.6
86.6
86.7
86.5
86.9
86.6
86.9
86.6
86.7
86.9 | 19.41
19.23
19.25
20.25
19.94
20.39
20.02
18.91
19.36
18.90
19.28 | 12.45
12.64
12.85
12.84
13.12
13.15
13.03
12.45
12.53
12.46
12.44 | 3.07
2.474
2.748
2.483
3.135
2.889
3.18
2.918
3.132
3.101
3.101
3.084
2.984
 | 0.782
0.785
0.785
0.785
0.778
0.778
0.778
0.778
0.782
0.791
0.780
0.784
0.786
0.784 | 2
1.1.3
1.1.3
1.1.3
1.1.3
1.1.3
1.1.3
1.1.3
1.1.3
1.1.3
1.1.3
1.1.3
1.1.3
1.1.3
1.1.3
1.1.3
1.1.3
1.1.3
1.1.3
1.1.3
1.1.3
1.1.3
1.1.3
1.1.3
1.1.3
1.1.3
1.1.3
1.1.3
1.1.3
1.1.3
1.1.3
1.1.3
1.1.3
1.1.3
1.1.3
1.1.3
1.1.3
1.1.3
1.1.3
1.1.3
1.1.3
1.1.3
1.1.3
1.1.3
1.1.3
1.1.3
1.1.3
1.1.3
1.1.3
1.1.3
1.1.3
1.1.3
1.1.3
1.1.3
1.1.3
1.1.3
1.1.3
1.1.3
1.1.3
1.1.3
1.1.3
1.1.3
1.1.3
1.1.3
1.1.3
1.1.3
1.1.3
1.1.3
1.1.3
1.1.3
1.1.3
1.1.3
1.1.3
1.1.3
1.1.3
1.1.3
1.1.3
1.1.3
1.1.3
1.1.3
1.1.3
1.1.3
1.1.3
1.1.3
1.1.3
1.1.3
1.1.3
1.1.3
1.1.3
1.1.3
1.1.3
1.1.3
1.1.3
1.1.3
1.1.3
1.1.3
1.1.3
1.1.3
1.1.3
1.1.3
1.1.3
1.1.3
1.1.3
1.1.3
1.1.3
1.1.3
1.1.3
1.1.3
1.1.3
1.1.3
1.1.3
1.1.3
1.1.3
1.1.3
1.1.3
1.1.3
1.1.3
1.1.3
1.1.3
1.1.3
1.1.3
1.1.3
1.1.3
1.1.3
1.1.3
1.1.3
1.1.3
1.1.3
1.1.3
1.1.3
1.1.3
1.1.3
1.1.3
1.1.3
1.1.3
1.1.3
1.1.3
1.1.3
1.1.3
1.1.3
1.1.3
1.1.3
1.1.3
1.1.3
1.1.3
1.1.3
1.1.5
1.1.5
1.1.5
1.1.5
1.1.5
1.1.5
1.1.5
1.1.5
1.1.5
1.1.5
1.1.5
1.1.5
1.1.5
1.1.5
1.1.5
1.1.5
1.1.5
1.1.5
1.1.5
1.1.5
1.1.5
1.1.5
1.1.5
1.1.5
1.1.5
1.1.5
1.1.5
1.1.5
1.1.5
1.1.5
1.1.5
1.1.5
1.1.5
1.1.5
1.1.5
1.1.5
1.1.5
1.1.5
1.1.5
1.1.5
1.1.5
1.1.5
1.1.5
1.1.5
1.1.5
1.1.5
1.1.5
1.1.5
1.1.5
1.1.5
1.1.5
1.1.5
1.1.5
1.1.5
1.1.5
1.1.5
1.1.5
1.1.5
1.1.5
1.1.5
1.1.5
1.1.5
1.1.5
1.1.5
1.1.5
1.1.5
1.1.5
1.1.5
1.1.5
1.1.5
1.1.5
1.1.5
1.1.5
1.1.5
1.1.5
1.1.5
1.1.5
1.1.5
1.1.5
1.1.5
1.1.5
1.1.5
1.1.5
1.1.5
1.1.5
1.1.5
1.1.5
1.1.5
1.1.5
1.1.5
1.1.5
1.1.5
1.1.5
1.1.5
1.1.5
1.1.5
1.1.5
1.1.5
1.1.5
1.1.5
1.1.5
1.1.5
1.1.5
1.1.5
1.1.5
1.1.5
1.1.5
1.1.5
1.1.5
1.1.5
1.1.5
1.1.5
1.1.5
1.1.5
1.1.5
1.1.5
1.1.5
1.1.5
1.1.5
1.1.5
1.1.5
1.1.5
1.1.5
1.1.5
1.1.5
1.1.5
1.1.5
1.1.5
1.1.5
1.1.5
1.1.5
1.1.5
1.1.5
1.1.5
1.1.5
1.1.5
1.1.5
1.1.5
1.1.5
1.1.5
1.1.5
1.1.5
1.1.5
1.1.5
1.1.5
1.1.5
1.1.5 | 60 100 00 100 00 100 00 100 00 100 00 100 00 100 00 100 00 100 00 100 00 100 00 100 00 100 00 100 00 100 | .1 2 .3 1 .6 1 .7 1 .9 2 .1 2 .2 2 .2 2 .2 2 .2 2 .1 2 .1 2 .1 2

 | 5 | |
 | |

 | | | | | | | | |
 | | | | | | | | |
 | | | | |
 | | | | | | | |
| 06/22/10
06/23/10
06/23/10
06/29/10
06/29/10
06/29/10
06/29/10
06/29/10
06/29/10
06/29/10
06/29/10
06/29/10
07/10/10
07/11/10
07/11/10 | 11:38 13972.7 12:32 13997.6 22:48 14019.3 12:17 14042.0 11:34 14073.6 11:32 14096.1 11:34 14119.5 10:47 14143.2 15:00 14143.2 10:26 14202.3 12:17 14252.1 12:12 14276.0 12:14 14300.1

 | 72.5%
71.5%
71.6%
71.5%
71.4%
71.4%
71.4%
71.4%
71.3%
71.0%
71.0%
71.0%
71.6% | ion Hydranautics ES 81.1% 14.8 81.0% 14.8 80.8% 14.8 80.9% 14.8 80.9% 14.8 81.1% 14.8 81.9% 14.8 81.1% 14.8 81.1% 14.8 81.1% 14.8 80.6% 14.8 80.6% 14.8 80.6% 14.8 80.2% 14.8 80.2% 14.8 80.2% 14.8

 | PA 1 Membr 8 17.74 6 18.26 1 18.44 5 18.51 6 18.62 3 18.51 0 18.21 5 18.08 6 18.00 0 18.00 5 18.00 6 18.00 5 18.00 6 18.00 5 18.00

 | anes
8.38
7.66
7.66
7.66
7.20
7.10
7.61
7.97
7.97
7.97
7.97
7.97
7.97
 | 0.63
0.64
0.65
0.65
0.67
0.67
0.66
0.63
0.63
0.63
0.63
0.63 | 81.0
80.0
79.0
79.0
79.0
78.0
78.0
78.0
78.0
78.0
80.0
80.0 | BA:
35.2
35.3
35.3
35.1
35.1
35.1
34.9
34.8
34.8
34.8
34.8
34.8
34.8
34.8
34.8 | SELINE 30.1 30.2 30.1 30.2 30.1 30.2 30.1 30.2 30.2 30.2 30.2 30.2 30.2 30.2 30.2 30.2 30.2 30.2 30.2 30.3 | 29.3
29.4
29.5
29.2
29.3
29.4
29.2
29.4
29.2
29.4
29.2
29.2
29.2 | 25.0
25.1
25.0
24.8
24.8
24.9
24.7
24.8
24.9
24.7
24.5
25.0
25.0
25.0 | 178 192 188 20: 190 200 190 200 200 21: 195 21: 181 199 181 199 181 199 181 199 181 199 180 198 180 198 180 198 181 199 180 198 181 199 180 198 181 199 | 154
165
169
169
177
180
177
180
173
100
160
160
159
159
159
159
159 | 180
190
192
202
203
198
183
185
184
185
184
182
182
182 | 8.1
7.0
7.0
7.0
6.9
7.0
7.1
7.0
7.1
7.0
7.1
7.0
5.5
5.5
5.7
5.5.5 | 88.2
88.3
88.1
88.3
88.4
88.2
88.2
88.2
88.1
88.0
88.0
88.0
88.1
88.0
88.1
88.0
88.1
 | 20.21
20.34
20.54
20.50
20.48
20.25
20.22
20.23
20.84
20.93
20.71
21.41
20.77 | 32.94
34.50
34.27
34.48
34.65
34.78
34.60
34.92
34.72
35.34
35.53
33.95
34.30 | 69.00
71.00
71.70
72.00
72.00
72.40
70.80
70.30
70.00
70.00
70.00
70.00
70.00
 | 16.30
14.90
14.90
14.00
13.80
14.80
15.50
15.50
15.50
15.50
15.50
15.50 | 86.8
86.7
86.4
86.6
86.5
86.5
86.9
86.6
86.6
86.7
86.7
86.7
86.7
86.7 | 19.41
19.23
19.25
20.25
20.25
20.39
20.02
18.91
19.94
18.90
19.28
19.04
18.74
18.74
20.15 | 12.45
12.64
12.85
12.84
13.12
13.15
13.03
12.45
12.45
12.44
12.40
12.43
12.44
12.40 | 3.07
2.474
2.748
2.483
3.135
2.889
3.18
2.918
3.106
3.111
3.084
2.984
3.125
3.121
 | 0.782
0.787
0.785
0.778
0.778
0.778
0.778
0.778
0.778
0.784
0.784
0.786
0.784
0.786 | 2
1.1.3
1.1.3
1.1.3
1.1.3
1.1.3
1.1.3
1.1.3
1.1.3
1.1.3
1.1.3
1.1.3
1.1.3
1.1.3
1.1.3
1.1.3
1.1.3
1.1.3
1.1.3
1.1.3
1.1.3
1.1.3
1.1.3
1.1.3
1.1.3
1.1.3
1.1.3
1.1.3
1.1.3
1.1.3
1.1.3
1.1.3
1.1.3
1.1.3
1.1.3
1.1.3
1.1.3
1.1.3
1.1.3
1.1.3
1.1.3
1.1.3
1.1.3
1.1.3
1.1.3
1.1.3
1.1.3
1.1.3
1.1.3
1.1.3
1.1.3
1.1.3
1.1.3
1.1.3
1.1.3
1.1.3
1.1.3
1.1.3
1.1.3
1.1.3
1.1.3
1.1.3
1.1.3
1.1.3
1.1.3
1.1.3
1.1.3
1.1.3
1.1.3
1.1.3
1.1.3
1.1.3
1.1.3
1.1.3
1.1.3
1.1.3
1.1.3
1.1.3
1.1.3
1.1.3
1.1.3
1.1.3
1.1.3
1.1.3
1.1.3
1.1.3
1.1.3
1.1.3
1.1.3
1.1.3
1.1.3
1.1.3
1.1.3
1.1.3
1.1.3
1.1.3
1.1.3
1.1.3
1.1.3
1.1.3
1.1.3
1.1.3
1.1.3
1.1.3
1.1.3
1.1.3
1.1.3
1.1.3
1.1.3
1.1.3
1.1.3
1.1.3
1.1.3
1.1.3
1.1.3
1.1.3
1.1.3
1.1.3
1.1.3
1.1.3
1.1.3
1.1.3
1.1.3
1.1.3
1.1.3
1.1.3
1.1.3
1.1.3
1.1.3
1.1.3
1.1.3
1.1.3
1.1.3
1.1.3
1.1.3
1.1.3
1.1.3
1.1.3
1.1.3
1.1.3
1.1.3
1.1.3
1.1.3
1.1.3
1.1.3
1.1.3
1.1.5
1.1.5
1.1.5
1.1.5
1.1.5
1.1.5
1.1.5
1.1.5
1.1.5
1.1.5
1.1.5
1.1.5
1.1.5
1.1.5
1.1.5
1.1.5
1.1.5
1.1.5
1.1.5
1.1.5
1.1.5
1.1.5
1.1.5
1.1.5
1.1.5
1.1.5
1.1.5
1.1.5
1.1.5
1.1.5
1.1.5
1.1.5
1.1.5
1.1.5
1.1.5
1.1.5
1.1.5
1.1.5
1.1.5
1.1.5
1.1.5
1.1.5
1.1.5
1.1.5
1.1.5
1.1.5
1.1.5
1.1.5
1.1.5
1.1.5
1.1.5
1.1.5
1.1.5
1.1.5
1.1.5
1.1.5
1.1.5
1.1.5
1.1.5
1.1.5
1.1.5
1.1.5
1.1.5
1.1.5
1.1.5
1.1.5
1.1.5
1.1.5
1.1.5
1.1.5
1.1.5
1.1.5
1.1.5
1.1.5
1.1.5
1.1.5
1.1.5
1.1.5
1.1.5
1.1.5
1.1.5
1.1.5
1.1.5
1.1.5
1.1.5
1.1.5
1.1.5
1.1.5
1.1.5
1.1.5
1.1.5
1.1.5
1.1.5
1.1.5
1.1.5
1.1.5
1.1.5
1.1.5
1.1.5
1.1.5
1.1.5
1.1.5
1.1.5
1.1.5
1.1.5
1.1.5
1.1.5
1.1.5
1.1.5
1.1.5
1.1.5
1.1.5
1.1.5
1.1.5
1.1.5
1.1.5
1.1.5
1.1.5
1.1.5
1.1.5
1.1.5
1.1.5
1.1.5
1.1.5
1.1.5
1.1.5
1.1.5
1.1.5
1.1.5
1.1.5
1.1.5
1.1.5
1.1.5
1.1.5
1.1.5
1.1.5
1.1.5
1.1.5
1.1.5
1.1.5
1.1.5
1.1.5
1.1.5
1.1.5
1.1.5
1.1.5
1.1.5 | 80 10 00 10 00 10 00 10 00 10 00 10 00 10 00 10 00 10 00 10 00 10 00 10 00 10 00 10 00 10 00 10 | .1 2 .3 1 .6 1 .7 1 .9 2 .1 2 .2 2 .3 2 .2 2 .2 2 .1 2 .1 2 .1 2 .1 2 .1 2 .1 2 .1 2 .1 2 .3 2

 | 5 | |
 | |

 | | | | | | | | |
 | | | | | | | | |
 | | | | |
 | | | | | | | |
| 06/22/10
06/23/10
06/23/10
06/26/10
06/29/10
06/29/10
06/29/10
06/29/10
06/29/10
06/29/10
06/29/10
06/29/10
07/10/10
07/11/10
07/13/10
07/13/10
07/13/10
07/18/10 | $\begin{array}{c} 11:38 & 13972.2 \\ 12:32 & 13997.6 \\ 22:48 & 14019.3 \\ 12:17 & 14042.0 \\ 11:46 & 14073.6 \\ 11:54 & 14073.6 \\ 11:54 & 14096.1 \\ 11:54 & 14096.0 \\ 11:54 & 14195.0 \\ 11:54 & 14195.0 \\ 10:26 & 14202.2 \\ 12:17 & 14252.1 \\ 12:12 & 14276.0 \\ 12:11 & 14252.1 \\ 12:12 & 14276.0 \\ 12:10 & 14322.4 \\ 12:32 & 14348.2 \\ 12:32$

 | 72.5%
71.5%
71.6%
71.5%
71.4%
71.4%
71.4%
71.3%
71.4%
71.0%
71.0%
71.0%
71.6%
71.9% | ion Hydranautics ES 81.1% 14.8 81.0% 14.8 80.8% 14.8 80.9% 14.8 80.9% 14.8 81.1% 14.8 81.1% 14.8 81.1% 14.8 81.1% 14.8 81.1% 14.8 81.1% 14.8 80.6% 14.8 80.6% 14.8 80.2% 14.5 80.2% 14.8 80.9% 14.8 80.9% 14.8 80.9% 14.8 80.9% 14.8 80.9% 14.8 80.9% 14.8 80.9% 14.8 80.6% 14.8

 | PA 1 Membr/
8 17.74 / 18.26 6 1 18.24 5 18.51 18.44 5 18.51 18.62 6 1 18.51 6 18.62 18.62 7 18.51 10 18.25 18.00 18.20 6 18.00 18.00 6 18.00 18.00 5 18.00 18.00 6 18.00 18.00 7 18.00 18.00

 | anes
8.38
7.66
7.66
7.66
7.20
7.10
7.61
7.97
7.97
7.97
7.97
7.97
7.97
 | 0.63
0.64
0.65
0.65
0.67
0.67
0.66
0.63
0.63
0.63
0.63
0.63 | 81.0
80.0
79.0
79.0
79.0
78.0
78.0
78.0
78.0
78.0
78.0
78.0
80.0
80 | BA:
35.2
35.3
35.3
35.5
35.1
35.1
34.9
34.8
34.8
34.8
34.8
34.8
34.8
34.8
34.8 | SELINE 30.1 30.2 30.1 30.1 30.2 30.1 30.2 30.1 30.1 30.2 30.2 30.2 30.2 30.2 30.2 30.2 30.2 30.3 30.2 30.3 30.3 30.3 30.2 30.3 30.2 30.3 30.2 30.3 30.2 30.3 30.2 30.3 30.2 30.3 30.2 30.3 30.2 30.3 30.2 30.3 30.2 30.3 30.2 30.3 30.2 30.3 30.3 30.2 30.3 < | 29.3
29.4
29.5
29.2
29.3
29.4
29.2
29.4
29.2
29.4
29.2
29.2
29.2 | 25.0
25.1
25.0
24.8
24.9
24.7
24.8
24.9
24.7
24.8
24.9
24.7
24.5
25.0
25.0
25.0
25.0
25.0 | 178 192 188 200 190 200 200 211 200 212 195 211 195 211 181 199 181 199 181 199 180 192 180 192 180 192 180 192 180 192 180 192 181 199 180 194 180 194 180 194 180 194 180 194 180 197 | 154
155
169
169
177
188
173
160
160
155
159
155
155
155
155
155
155 | 180
190
192
202
203
198
183
185
184
182
182
182
182
182
182
182 | 8.1
7.1
7.0
7.0
6.9
7.0
7.1
7.1
7.1
7.1
7.1
7.1
7.1
7.1
7.1
7.1 | 88.2
88.3
88.3
88.4
88.2
88.2
88.1
88.0
88.0
88.0
88.0
88.0
88.0
88.0
 | 20.21
20.34
20.54
20.55
20.25
20.23
20.23
20.84
20.93
20.71
21.41
20.77
20.53
20.73 | 32.94
34.50
34.27
34.48
34.65
34.78
34.60
34.92
34.72
35.34
35.53
33.95
34.30
33.92
34.30
34.16 | 69.00
71.00
71.70
72.00
72.40
72.00
70.30
70.00
70.00
70.00
70.00
70.00
70.00
70.00
70.00
70.00
70.00
70.00
71.00
 | 16.30
14.90
14.90
14.00
13.80
15.50
15.50
15.50
15.50
15.50
15.50
15.50
15.50
15.50 | 86.8
86.7
86.4
86.6
86.6
86.5
86.9
86.5
86.9
86.6
86.7
86.9
86.7
86.9
86.7
86.6
86.6
86.6
86.5
86.4 | 19.41
19.23
19.25
20.25
20.25
19.94
20.39
20.02
18.91
19.36
18.90
19.28
19.04
18.74
18.74
18.74
20.15
18.93 | 12.45
12.64
12.85
12.84
13.12
13.15
13.03
12.45
12.53
12.46
12.44
12.40
12.43
12.44
12.43
12.44 | 3.07
2.474
2.748
2.483
3.135
2.889
3.18
2.918
3.106
3.101
3.100
3.111
3.084
2.984
3.125
3.112
3.125
 | 0.782
0.783
0.785
0.775
0.775
0.778
0.782
0.782
0.784
0.786
0.784
0.786
0.782
0.785
0.782
0.785
0.782
0.782
0.782 | 2 1.3
7 1.1
8 1.1
8 1.1
8 1.1
9 1.2
1.2
1.2
1.2
1.2
1.2
1.2
1.2 | 60 100 00 100 00 100 00 100 00 100 00 100 00 100 00 100 00 100 00 100 00 100 00 100 00 100 00 100 00 100 00 100 00 100 | 1 2 .3 1 .6 1 .7 1 .9 2 .1 2 .2 2 .2 2 .2 2 .1 2 .1 2 .2 2 .1 2 .1 2 .1 2 .1 2 .1 2 .1 2 .1 2 .1 2 .1 2 .1 2

 | 5 | |
 | |

 | | | | | | | | |
 | | | | | | | | |
 | | | | |
 | | | | | | | |
| 06/22/10
06/23/10
06/23/10
06/29/10
06/29/10
06/30/10
07/07/10
07/07/10
07/10/10
07/11/10
07/11/10
07/11/10
07/11/10
07/11/10
07/11/10
07/11/10
07/19/10
07/12/10 | $\begin{array}{c} 11:38 & 13972.2\\ 12:32 & 13977.6\\ 22:48 & 14019.3\\ 12:17 & 14042.0\\ 11:36 & 14073.6\\ 11:34 & 14073.6\\ 11:34 & 1419.9\\ 10:47 & 14143.2\\ 11:34 & 1419.9\\ 10:47 & 14143.2\\ 11:32 & 1409.4\\ 11:32 & 1412.2\\ 12:17 & 14252.2\\ 12:12 & 14276.0\\ 12:12 & 14276.2\\ 12:$

 | 72.5%
71.5%
71.6%
71.4%
71.4%
71.4%
71.4%
71.0%
71.9%
71.9%
71.9%
71.8%
71.9%
71.7% | ion Hydranautics ES 81.1% 14.8 81.0% 14.8 80.9% 14.8 80.9% 14.8 80.9% 14.8 81.1% 14.8 81.1% 14.8 81.1% 14.8 81.1% 14.8 81.1% 14.8 81.1% 14.8 80.6% 14.8 80.6% 14.8 80.7% 14.4 80.7% 14.8 80.9% 14.8 80.9% 14.8 80.6% 14.8 80.6% 14.8 80.5% 14.8

 | PA 1 Membr 8 17.74 Nembr 8 17.74 Nembr 6 18.26 Nembr 5 18.49 Second 5 18.49 Second 3 18.51 Nembr 5 18.08 Nembr 6 18.02 Nembr 5 18.00 Nembr 6 18.00 Nembr 5 18.00 Nembr 1 18.22 Nembr

 | anes
8.38
7.66
7.66
7.66
7.20
7.10
7.61
7.97
7.97
7.97
7.97
7.97
7.97
 | 0.63
0.64
0.65
0.65
0.67
0.67
0.66
0.63
0.63
0.63
0.63
0.63 | 81.0
80.0
79.0
79.0
79.0
78.0
78.0
78.0
78.0
79.0
80.0
80.0
80.0
80.0
80.0
79.0 | BA:
35.2
35.3
35.3
35.3
35.2
35.1
34.9
34.8
34.8
34.8
34.8
34.8
34.8
34.8
34.8 | SELINE 30.1 30.2 30.1 30.2 30.1 30.2 30.1 30.2 30.2 30.2 30.2 30.2 30.2 30.2 30.2 30.3 30.3 30.3 30.4 30.3 30.3 30.2 30.3 30.2 30.1 30.2 30.3 30.2 30.1 30.2 | 29.3
29.4
29.5
29.3
29.4
29.2
29.4
29.2
29.4
29.2
29.2
29.2 | 25.0
25.1
25.0
24.8
24.8
24.9
24.7
24.8
24.9
24.7
24.8
24.9
24.7
24.5
25.0
25.0
25.0
25.0
25.0
25.0
25.0 | 178 199 188 200 190 200 200 211 200 211 200 211 195 211 181 199 181 199 181 199 180 199 180 199 180 199 180 199 180 199 180 199 180 199 180 199 180 199 180 199 180 199 180 191 | 154
165
169
169
177
180
177
180
173
160
160
160
155
155
155
155
155
155
155
155 | 180
190
192
202
203
198
183
185
184
182
182
182
182
182
182
182
182
183
183 | 8.1
7.1
7.0
7.0
7.0
7.0
7.0
7.1
7.1
7.1
7.1
7.1
7.1
7.0
5.9
5.5
5.5
5.5
5.5
5.5
5.5
5.5
5.5
5.5 | 88.2
88.3
88.3
88.3
88.4
88.2
88.1
88.0
88.0
88.0
88.0
88.0
88.0
88.0
 | 20.21
20.34
20.54
20.50
20.48
20.25
20.22
20.23
20.84
20.93
20.71
21.41
20.77
20.53
20.48
20.73
20.48
20.73
20.90 | 32.94
34.50
34.27
34.48
34.65
34.78
34.60
34.92
34.72
35.34
35.53
33.95
34.30
33.92
34.30
33.92
34.00 |
69.00
71.00
71.70
71.70
72.00
72.00
72.00
70.80
70.30
70.00
70.00
70.00
70.00
70.00
70.00
70.00
70.00
70.00
70.00
70.00
70.00
70.00
70.00
70.00
70.00
70.00
70.00
70.00
70.00
70.00
70.00
70.00
70.00
70.00
70.00
70.00
70.00
70.00
70.00
70.00
70.00
70.00
70.00
70.00
70.00
70.00
70.00
70.00
70.00
70.00
70.00
70.00
70.00
70.00
70.00
70.00
70.00
70.00
70.00
70.00
70.00
70.00
70.00
70.00
70.00
70.00
70.00
70.00
70.00
70.00
70.00
70.00
70.00
70.00
70.00
70.00
70.00
70.00
70.00
70.00
70.00
70.00
70.00
70.00
70.00
70.00
70.00
70.00
70.00
70.00
70.00
70.00
70.00
70.00
70.00
70.00
70.00
70.00
70.00
70.00
70.00
70.00
70.00
70.00
70.00
70.00
70.00
70.00
70.00
70.00
70.00
70.00
70.00
70.00
70.00
70.00
70.00
70.00
70.00
70.00
70.00
70.00
70.00
70.00
70.00
70.00
70.00
70.00
70.00
70.00
70.00
70.00
70.00
70.00
70.00
70.00
70.00
70.00
70.00
70.00
70.00
70.00
70.00
70.00
70.00
70.00
70.00
70.00
70.00
70.00
70.00
70.00
70.00
70.00
70.00
70.00
70.00
70.00
70.00
70.00
70.00
70.00
70.00
70.00
70.00
70.00
70.00
70.00
70.00
70.00
70.00
70.00
70.00
70.00
70.00
70.00
70.00
70.00
70.00
70.00
70.00
70.00
70.00
70.00
70.00
70.00
70.00
70.00
70.00
70.00
70.00
70.00
70.00
70.00
70.00
70.00
70.00
70.00
70.00
70.00
70.00
70.00
70.00
70.00
70.00
70.00
70.00
70.00
70.00
70.00
70.00
70.00
70.00
70.00
70.00
70.00
70.00
70.00
70.00
70.00
70.00
70.00
70.00
70.00
70.00
70.00
70.00
70.00
70.00
70.00
70.00
70.00
70.00
70.00
70.00
70.00
70.00
70.00
70.00
70.00
70.00
70.00
70.00
70.00
70.00
70.00
70.00
70.00
70.00
70.00
70.00
70.00
70.00
70.00
70.00
70.00
70.00
70.00
70.00
70.00
70.00
70.00
70.00
70.00
70.00
70.00
70.00
70.00
70.00
70.00
70.00
70.00
70.00
70.00
70.00
70.00
70.00
70.00
70.00
70.00
70.00
70.00
70.00
70.00
70.00
70.00
70.00
70.00
70.00
70.00
70.00
70.00
70.00
70.00
70.00
70.00
70.00
70.00
70.00
70.00
70.00
70.00
70.00
70.00
70.00
70.00
70.00
70.00
70.00
70.00
70.00
70.00
70.00
70.00
70.00
70.00
70.00
70.00
70.00
70.00
70.00
70.00
70.00
70.00
70.00
70.00
70.00
70.00
70.00
70.00
70.00
70.00
70.00
70.00
70.00
70.00
70.00
70.00
70.00
70.00
70.000 | 16.30
14.90
14.90
14.00
13.80
15.50
15.50
15.50
15.50
15.50
15.50
15.50
15.50
15.50
15.50
15.50 | 86.8
86.7
86.4
86.6
86.5
86.7
86.9
86.6
86.7
86.9
86.7
86.9
86.6
86.6
86.6
86.5
86.4
86.4 | 19.41
19.23
19.25
20.25
19.94
20.39
20.02
18.91
19.36
18.90
19.28
19.04
18.74
18.74
18.74
18.74
18.74
18.74
18.74 | 12.45
12.64
12.85
12.84
13.12
13.15
12.05
12.53
12.45
12.53
12.46
12.44
12.40
12.43
12.44
12.43
12.44
12.43
12.44
 | 3.07
2.474
2.474
2.483
3.135
2.889
3.18
3.132
3.106
3.111
3.084
2.984
3.125
3.112
3.193
2.934 | 0.782
0.783
0.785
0.775
0.775
0.775
0.778
0.778
0.786
0.784
0.786
0.788
0.786
0.788
0.782
0.782
0.782
0.782
0.782
0.782
0.782
0.782
0.782
0.782
0.783
0.775
0.775
0.775
0.775
0.775
0.775
0.775
0.775
0.775
0.775
0.775
0.775
0.775
0.775
0.775
0.775
0.775
0.775
0.775
0.775
0.775
0.775
0.775
0.775
0.775
0.775
0.775
0.775
0.775
0.775
0.775
0.775
0.775
0.775
0.775
0.775
0.775
0.775
0.775
0.775
0.775
0.775
0.775
0.775
0.775
0.775
0.775
0.775
0.775
0.775
0.775
0.775
0.775
0.775
0.775
0.775
0.775
0.775
0.775
0.775
0.775
0.775
0.775
0.775
0.775
0.775
0.775
0.775
0.775
0.775
0.775
0.775
0.775
0.775
0.775
0.775
0.775
0.775
0.778
0.778
0.778
0.778
0.778
0.778
0.778
0.778
0.778
0.778
0.778
0.778
0.778
0.778
0.778
0.778
0.778
0.778
0.778
0.778
0.778
0.778
0.778
0.778
0.778
0.778
0.778
0.778
0.778
0.778
0.778
0.778
0.778
0.778
0.778
0.778
0.778
0.778
0.778
0.778
0.778
0.778
0.778
0.778
0.778
0.778
0.778
0.778
0.778
0.778
0.778
0.778
0.778
0.778
0.778
0.778
0.778
0.778
0.778
0.778
0.778
0.7780
0.7780
0.7780
0.7780
0.7780
0.7780
0.7780
0.7780
0.7780
0.7780
0.7780
0.7780
0.7780
0.7780
0.7780
0.7780
0.7780
0.7780
0.7780
0.7780
0.7780
0.7780
0.7780
0.7780
0.7780
0.7780
0.7780
0.7780
0.7780
0.7780
0.7780
0.7780
0.7780
0.7780
0.7780
0.7780
0.7780
0.7780
0.7780
0.7780
0.7780
0.7780
0.7780
0.7780
0.7780
0.7780
0.7780
0.7780
0.7780
0.7780
0.7780
0.7780
0.7780
0.7780
0.7780
0.7780
0.7780
0.7780
0.7780
0.7780
0.7780
0.7780
0.7780
0.7780
0.7780
0.7780
0.7780
0.7780
0.7780
0.7780000000000 | 2 1.3
7 1.1
5 1.2
8 1.1
8 1.4
9 1.1
1 1.2
1 | 60 100 60 100 60 100 60 100 60 100 60 100 60 100 60 100 60 100 60 100 60 100 60 100 60 100 60 100 60 100 60 100 60 100 60 100 | .1 2 .3 1 .6 1 .7 1 .9 2 .1 2 .2 2 .2 2 .2 2 .2 2 .1 2 .1 2 .1 2 .2 2 .1 2 .2 2 .1 2 .1 2 .2 2 .1 2 .2 .2 .1 .2 .1 .2 .2 .2 .2 .2 .2 .2 .2 .2 .1 .2 .2 .2 .2 .2 .2 .2 .2 .2

 | 5 | | |
 |

 | | | | | | | | |
 | | | | | | | | |
 | | | | | | |
 | | | | | |
| 06/22/10
06/23/10
06/23/10
06/26/10
06/20/10
06/20/10
06/20/10
07/07/10
07/07/10
07/07/10
07/13/10
07/13/10
07/13/10
07/13/10
07/13/10
07/13/10
07/13/10
07/13/10
07/13/10
07/12/10 | 11:38 13972.7 12:32 13997.6 12:32 13997.6 12:41 1407.8 11:34 1417.9 11:34 14119.5 10:37 1443.2 10:36 14202.2 12:12 1427.6 12:12 1427.6 12:12 1427.6 12:12 1427.6 12:12 1427.6 12:12 1437.2 12:20 1437.2 12:32 14348.8 12:32 14348.2 12:32 14348.2 12:32 14348.2 12:32 14348.3 12:32 14348.3 12:32 14348.3 12:32 14348.3

 | 72.5%
71.5%
71.6%
71.4%
71.4%
71.4%
71.3%
71.4%
71.3%
71.9%
71.9%
71.9%
71.8%
71.7% | ion Hydranautics ES 81.1% 14.8 81.0% 14.8 80.8% 14.8 80.9% 14.8 80.9% 14.8 80.9% 14.8 81.1% 14.8 81.1% 14.8 81.1% 14.8 81.1% 14.8 80.6% 14.8 80.6% 14.8 80.6% 14.8 80.7% 14.8 80.7% 14.8 80.7% 14.8 80.6% 14.8 80.5% 14.8 80.6% 14.8 80.5% 14.8 80.6% 14.8 80.6% 14.8 80.6% 14.8 80.6% 14.8 80.6% 14.8 80.6% 14.8 80.6% 14.8 80.6% 14.8 80.6% 14.8

 | PA 1 Membr PA 1 Membr 8 17.74 % 8 17.74 % 6 18.26 % 6 18.27 % 5 18.51 % 5 18.51 % 6 18.62 % 7 18.21 % 8 18.21 % 9 18.00 % 18.00 % 18.00 % 5 18.00 % 5 18.00 % 5 18.00 % 1 18.24 % 1 18.13 % 3 18.00 %

 | anes
8.38
7.66
7.66
7.66
7.20
7.10
7.61
7.97
7.97
7.97
7.97
7.97
7.97
 | 0.63
0.64
0.65
0.65
0.67
0.67
0.66
0.63
0.63
0.63
0.63
0.63 | 81.0
80.0
79.0
79.0
79.0
78.0
78.0
78.0
78.0
78.0
80.0
80.0
80 | BA:
35.2
35.3
35.5
35.1
35.2
35.1
34.9
34.8
34.8
34.8
34.8
34.8
34.8
34.8
34.8 | SELINE 30.1 30.2 30.1 30.3 30.2 30.1 30.2 30.2 30.2 30.2 30.2 30.2 30.2 30.2 30.2 30.2 30.2 30.2 30.2 30.3 30.2 30.2 30.2 30.2 30.2 30.2 30.2 30.2 30.2 30.3 30.3 | 29.3
29.4
29.5
29.2
29.3
29.4
29.4
29.4
29.4
29.2
29.2
29.2
29.2 | 25.0
25.1
25.0
24.8
24.9
24.7
24.8
24.9
24.7
24.5
25.0
25.0
25.0
25.0
25.0
25.0
25.0
25 | 178 192 188 200 190 200 200 211 200 211 195 211 195 211 181 199 181 199 180 199 180 199 180 199 180 199 180 199 180 199 180 199 180 199 180 191 180 192 180 191 180 192 180 191 180 192 180 194 180 194 180 194 180 194 180 194 180 194 180 194 180 194 180 194 180 194 180 | 154
155
165
165
177
180
177
180
177
180
177
180
177
180
177
180
185
185
155
155
155
155
155
155
155
155 | 180
190
192
202
203
198
188
185
184
182
182
182
182
182
182
182
182
183 | 8.1
7.1
7.0
7.0
6.9
7.0
7.1
7.0
7.1
7.0
5.9
5.5
5.5
5.5
5.5
5.5
5.5
5.5
5.5
5.5 | 88.2
88.3
88.1
88.3
88.4
88.2
88.2
88.2
88.2
88.0
88.0
88.0
88.0
 | 20.21
20.34
20.54
20.55
20.48
20.25
20.22
20.23
20.84
20.97
20.71
21.41
20.77
20.53
20.71
21.44
20.77
20.53
20.48
20.73
20.948 | 32.94
34.50
34.27
34.48
34.65
34.78
34.60
34.92
34.72
35.34
35.53
33.95
34.30
33.92
34.30
34.16 | 69.00
71.00
71.70
71.90
72.00
72.40
72.00
70.80
70.00
70.00
70.00
70.00
70.00
70.00
70.00
70.00
70.00
70.00
70.00
70.00
70.00
70.00
70.50
 | 16.30
14.90
14.90
14.00
13.80
14.00
15.50
15.50
15.50
15.50
15.50
15.50
15.50
15.50
15.50
15.50
15.50
15.50
15.20 | 86.8
86.7
86.4
86.6
86.7
86.5
86.9
86.6
86.7
86.9
86.6
86.7
86.9
86.6
86.6
86.6
86.6
86.4
86.4
86.4
86.5 | 19.41
19.23
19.25
20.25
19.94
20.39
20.02
18.91
19.36
18.91
19.36
18.92
19.04
18.74
18.74
18.74
18.74
18.74
18.74
18.73
18.53 | 12.45
12.64
12.85
12.84
13.12
13.15
13.03
12.45
12.53
12.46
12.44
12.40
12.43
12.44
12.43
12.44
12.43
12.44
12.43 | 3.07
2.474
2.748
2.488
3.135
2.889
3.18
2.918
3.132
3.106
3.111
3.084
3.125
3.112
3.123
3.193
3.193
3.294
3.06
 | 0.782
0.783
0.785
0.778
0.778
0.778
0.778
0.778
0.784
0.788
0.784
0.788
0.784
0.788
0.782
0.782
0.782
0.782
0.782
0.788
0.788
0.788
0.788
0.782
0.782
0.782
0.778
0.778
0.778
0.778
0.778
0.778
0.778
0.778
0.778
0.778
0.778
0.778
0.778
0.778
0.778
0.778
0.778
0.778
0.778
0.778
0.778
0.778
0.778
0.778
0.778
0.778
0.778
0.778
0.778
0.778
0.778
0.778
0.778
0.778
0.778
0.778
0.778
0.778
0.778
0.778
0.778
0.778
0.778
0.778
0.778
0.778
0.778
0.778
0.778
0.778
0.778
0.778
0.778
0.778
0.778
0.778
0.778
0.778
0.778
0.778
0.778
0.778
0.778
0.778
0.778
0.778
0.778
0.778
0.778
0.778
0.778
0.778
0.778
0.778
0.778
0.778
0.778
0.778
0.778
0.778
0.778
0.778
0.778
0.778
0.778
0.778
0.778
0.778
0.778
0.788
0.784
0.788
0.788
0.788
0.788
0.788
0.788
0.788
0.788
0.788
0.788
0.788
0.788
0.788
0.788
0.788
0.788
0.788
0.788
0.788
0.788
0.788
0.788
0.788
0.788
0.788
0.788
0.788
0.788
0.788
0.788
0.788
0.788
0.788
0.788
0.788
0.788
0.788
0.788
0.788
0.788
0.788
0.788
0.788
0.788
0.788
0.788
0.788
0.788
0.788
0.788
0.788
0.788
0.788
0.788
0.788
0.788
0.788
0.788
0.788
0.788
0.788
0.788
0.788
0.788
0.788
0.789
0.789
0.789
0.789
0.789
0.789
0.789
0.789
0.789
0.789
0.789
0.789
0.789
0.789
0.789
0.789
0.789
0.789
0.789
0.789
0.789
0.789
0.789
0.789
0.789
0.789
0.789
0.789
0.789
0.789
0.789
0.789
0.789
0.789
0.789
0.789
0.789
0.789
0.789
0.789
0.789
0.789
0.789
0.789
0.789
0.789
0.789
0.789
0.789
0.789
0.789
0.789
0.789
0.789
0.789
0.789
0.789
0.789
0.789
0.789
0.789
0.789
0.789
0.789
0.789
0.789
0.789
0.789
0.789
0.789
0.789
0.789
0.789
0.789
0.789
0.789
0.789
0.789
0.789
0.789
0.789
0.789
0.789
0.789
0.789
0.789
0.789
0.789
0.789
0.789
0.789
0.789
0.789
0.789
0.789
0.789
0.789
0.789
0.789
0.789
0.789
0.789
0.789
0.789
0.789
0.789
0.789
0.789
0.789
0.789
0.789
0.789
0.789
0.789
0.789
0.789
0.789
0.789
0.789
0.789
0.789
0.789
0.789
0.789
0.789
0.789
0.789
0.789
0.789
0.789
0.789
0.789
0.789
0.789
0.789
0.789
0.789
0.789
0.789
0.789
0.789
0.789
0.789
0.789
0.789
0.789
0.789
0.789
0.78900000000000000000000000000000000000 | 2 1.3
7 1.1
7 1.1
8 1.1
8 1.1
8 1.1
8 1.0
9 1.1
9 1.2
9 1.1
9 1.2
9 1.1
9 1.1 | 60 100 00 100 | .1 2 .3 1 .6 1 .7 1 .9 2 .1 2 .2 2 .2 2 .2 2 .1 2 .1 2 .2 2 .2 2 .1 2 .2 2 .2 2 .2 2 .2 2 .2 2 .2 2 .2 2 .2 2 .2 2 .2 2 .2 2 .2 2 .2 2 .2 .2

 | 5 | | | |

 | | | | | | | | |
 | | | | | | | | |
 | | | | | |
 | | | | | |
| 06/22/10
06/23/10
06/23/10
06/23/10
06/29/10
06/29/10
06/29/10
06/29/10
06/29/10
06/29/10
06/29/10
07/10/10
07/10/10
07/11/10
07/13/10
07/13/10
07/13/10
07/19/10
07/22/10 | $\begin{array}{c} 11:38 & 13972.2\\ 12:32 & 13977.6\\ 22:48 & 14019.3\\ 12:17 & 14042.0\\ 11:36 & 14073.6\\ 11:34 & 14073.6\\ 11:34 & 1419.9\\ 10:47 & 14143.2\\ 11:34 & 1419.9\\ 10:47 & 14143.2\\ 11:32 & 1409.4\\ 11:32 & 1412.2\\ 12:17 & 14252.2\\ 12:12 & 14276.0\\ 12:12 & 14276.2\\ 12:$

 | 72.5%
71.5%
71.6%
71.4%
71.4%
71.4%
71.4%
71.0%
71.9%
71.9%
71.9%
71.8%
71.9%
71.7% | ion Hydranautics ES 81.1% 14.8 81.0% 14.8 80.9% 14.8 80.9% 14.8 80.9% 14.8 81.1% 14.8 81.1% 14.8 81.1% 14.8 81.1% 14.8 81.1% 14.8 81.1% 14.8 80.6% 14.8 80.6% 14.8 80.7% 14.4 80.7% 14.8 80.9% 14.8 80.9% 14.8 80.6% 14.8 80.6% 14.8 80.5% 14.8

 | PA 1 Membr PA 1 Membr 8 17.74 % 8 17.74 % 6 18.26 % 6 18.27 % 5 18.51 % 5 18.51 % 6 18.62 % 7 18.21 % 8 18.21 % 9 18.00 % 18.00 % 18.00 % 5 18.00 % 5 18.00 % 5 18.00 % 1 18.24 % 1 18.13 % 3 18.00 %

 | anes
8.38
7.66
7.66
7.20
7.10
7.97
7.97
7.97
7.97
7.97
7.97
7.97
7.9
 | 0.63
0.64
0.65
0.67
0.66
0.66
0.63
0.63
0.63
0.63
0.63
0.63 | 81.0
80.0
79.0
79.0
78.0
78.0
78.0
78.0
78.0
80.0
80.0
80 | BA:
35.2
35.3
35.3
35.3
35.2
35.1
35.2
35.1
34.9
34.8
34.8
34.8
34.8
34.8
34.8
34.8
34.8 | SELINE 30.1 30.2 30.1 30.2 30.1 30.2 30.1 30.2 30.2 30.2 30.2 30.2 30.2 30.2 30.2 30.3 30.3 30.3 30.4 30.3 30.3 30.2 30.3 30.2 30.1 30.2 30.3 30.2 30.1 30.2 | 29.3
29.4
29.5
29.3
29.4
29.2
29.4
29.2
29.4
29.2
29.2
29.2 | 25.0
25.1
25.0
24.8
24.8
24.9
24.7
24.8
24.9
24.7
24.8
24.9
24.7
24.5
25.0
25.0
25.0
25.0
25.0
25.0
25.0 | 178 199 188 200 190 200 200 211 200 211 200 211 195 211 181 199 181 199 181 199 180 199 180 199 180 199 180 199 180 199 180 199 180 199 180 199 180 199 180 199 180 199 180 191 | 154
155
169
169
180
177
188
173
160
160
159
159
159
159
159
159
159
159 | 180
190
192
202
203
198
188
185
184
182
182
182
182
182
182
182
182
183 | 8.1
7.1.
7.0
7.0
6.9
7.0
7.1
7.1
7.1
7.1
7.1
7.1
7.1
7.1
7.1
7.1 | 88.2
88.3
88.3
88.3
88.4
88.2
88.1
88.0
88.0
88.0
88.0
88.0
88.0
88.0
 | 20.21
20.34
20.54
20.50
20.48
20.25
20.22
20.23
20.84
20.93
20.71
21.41
20.77
20.53
20.48
20.73
20.48
20.73
20.90 | 32.94
34.50
34.27
34.48
34.65
34.78
34.60
34.92
34.72
35.34
35.53
33.95
34.30
33.92
34.00
34.16
34.08
34.16 |
69.00
71.00
71.70
71.70
72.00
72.00
72.00
70.80
70.00
70.00
70.00
70.00
70.00
70.00
70.00
70.00
70.00
70.00
70.00
70.00
70.00
70.00
70.00
70.00
70.00
70.00
70.00
70.00
70.00
70.00
70.00
70.00
70.00
70.00
70.00
70.00
70.00
70.00
70.00
70.00
70.00
70.00
70.00
70.00
70.00
70.00
70.00
70.00
70.00
70.00
70.00
70.00
70.00
70.00
70.00
70.00
70.00
70.00
70.00
70.00
70.00
70.00
70.00
70.00
70.00
70.00
70.00
70.00
70.00
70.00
70.00
70.00
70.00
70.00
70.00
70.00
70.00
70.00
70.00
70.00
70.00
70.00
70.00
70.00
70.00
70.00
70.00
70.00
70.00
70.00
70.00
70.00
70.00
70.00
70.00
70.00
70.00
70.00
70.00
70.00
70.00
70.00
70.00
70.00
70.00
70.00
70.00
70.00
70.00
70.00
70.00
70.00
70.00
70.00
70.00
70.00
70.00
70.00
70.00
70.00
70.00
70.00
70.00
70.00
70.00
70.00
70.00
70.00
70.00
70.00
70.00
70.00
70.00
70.00
70.00
70.00
70.00
70.00
70.00
70.00
70.00
70.00
70.00
70.00
70.00
70.00
70.00
70.00
70.00
70.00
70.00
70.00
70.00
70.00
70.00
70.00
70.00
70.00
70.00
70.00
70.00
70.00
70.00
70.00
70.00
70.00
70.00
70.00
70.00
70.00
70.00
70.00
70.00
70.00
70.00
70.00
70.00
70.00
70.00
70.00
70.00
70.00
70.00
70.00
70.00
70.00
70.00
70.00
70.00
70.00
70.00
70.00
70.00
70.00
70.00
70.00
70.00
70.00
70.00
70.00
70.00
70.00
70.00
70.00
70.00
70.00
70.00
70.00
70.00
70.00
70.00
70.00
70.00
70.00
70.00
70.00
70.00
70.00
70.00
70.00
70.00
70.00
70.00
70.00
70.00
70.00
70.00
70.00
70.00
70.00
70.00
70.00
70.00
70.00
70.00
70.00
70.00
70.00
70.00
70.00
70.00
70.00
70.00
70.00
70.00
70.00
70.00
70.00
70.00
70.00
70.00
70.00
70.00
70.00
70.00
70.00
70.00
70.00
70.00
70.00
70.00
70.00
70.00
70.00
70.00
70.00
70.00
70.00
70.00
70.00
70.00
70.00
70.00
70.00
70.00
70.00
70.00
70.00
70.00
70.00
70.00
70.00
70.00
70.00
70.00
70.00
70.00
70.00
70.00
70.00
70.00
70.00
70.00
70.00
70.00
70.00
70.00
70.00
70.00
70.00
70.00
70.00
70.00
70.00
70.00
70.00
70.00
70.00
70.00
70.00
70.00
70.00
70.00
70.00
70.00
70.00
70.00
70.00
70.00
70.00
70.00
70.00
70.00
70.00
70.00
70.00
70.00
70.00
70.00
70.00
70.00
70.00
70.00
70.00
70.00
70.00
70.00
70.00
70.00
70.00
70.000 | 16.30
14.90
14.90
14.00
13.80
15.50
15.50
15.50
15.50
15.50
15.50
15.50
15.50
15.50
15.50
15.50 | 86.8
86.7
86.4
86.6
86.5
86.7
86.9
86.6
86.7
86.9
86.7
86.9
86.6
86.6
86.6
86.5
86.4
86.4 | 19.41
19.23
19.25
20.25
19.94
20.39
20.02
18.91
19.36
18.90
19.28
19.04
18.74
18.74
18.74
18.74
18.74
18.74
18.74 | 12.45
12.64
12.85
12.84
13.12
13.15
12.05
12.53
12.45
12.53
12.46
12.44
12.40
12.43
12.44
12.43
12.44
12.43
12.44
 | 3.07
2.474
2.474
2.483
3.135
2.889
3.18
3.132
3.106
3.111
3.084
2.984
3.125
3.112
3.193
2.934 | 0.782
0.783
0.785
0.775
0.775
0.775
0.778
0.778
0.786
0.784
0.786
0.788
0.786
0.788
0.782
0.782
0.782
0.782
0.782
0.782
0.782
0.782
0.782
0.782
0.783
0.775
0.775
0.775
0.775
0.775
0.775
0.775
0.775
0.775
0.775
0.775
0.775
0.775
0.775
0.775
0.775
0.775
0.775
0.775
0.775
0.775
0.775
0.775
0.775
0.775
0.775
0.775
0.775
0.775
0.775
0.775
0.775
0.775
0.775
0.775
0.775
0.775
0.775
0.775
0.775
0.775
0.775
0.775
0.775
0.775
0.775
0.775
0.775
0.775
0.775
0.775
0.775
0.775
0.775
0.775
0.775
0.775
0.775
0.775
0.775
0.775
0.775
0.775
0.775
0.775
0.775
0.775
0.775
0.775
0.775
0.775
0.775
0.775
0.775
0.775
0.775
0.775
0.775
0.778
0.778
0.778
0.778
0.778
0.778
0.778
0.778
0.778
0.778
0.778
0.778
0.778
0.778
0.778
0.778
0.778
0.778
0.778
0.778
0.778
0.778
0.778
0.778
0.778
0.778
0.778
0.778
0.778
0.778
0.778
0.778
0.778
0.778
0.778
0.778
0.778
0.778
0.778
0.778
0.778
0.778
0.778
0.778
0.778
0.778
0.778
0.778
0.778
0.778
0.778
0.778
0.778
0.778
0.778
0.778
0.778
0.778
0.778
0.778
0.778
0.7780
0.7780
0.7780
0.7780
0.7780
0.7780
0.7780
0.7780
0.7780
0.7780
0.7780
0.7780
0.7780
0.7780
0.7780
0.7780
0.7780
0.7780
0.7780
0.7780
0.7780
0.7780
0.7780
0.7780
0.7780
0.7780
0.7780
0.7780
0.7780
0.7780
0.7780
0.7780
0.7780
0.7780
0.7780
0.7780
0.7780
0.7780
0.7780
0.7780
0.7780
0.7780
0.7780
0.7780
0.7780
0.7780
0.7780
0.7780
0.7780
0.7780
0.7780
0.7780
0.7780
0.7780
0.7780
0.7780
0.7780
0.7780
0.7780
0.7780
0.7780
0.7780
0.7780
0.7780
0.7780
0.7780
0.7780
0.7780
0.7780
0.7780000000000 | 2 1.3
7 1.1
7 1.1
8 1.1
8 1.1
8 1.1
8 1.0
9 1.1
9 1.2
9 1.1
9 1.2
9 1.1
9 1.1 | 00 100 | .1 2 .3 1 .6 1 .7 1 .9 2 .1 2 .2 2 .2 2 .3 2 .1 2 .1 2 .1 2 .1 2 .1 2 .2 2 .1 2 .2 2 .1 2 .2 2 .2 2 .2 2 .2 2 .1 2 .2 2 .2 2 .2 2 .2 2 .2 .2 .2 .2 .2 .2 .2 .2 .2 .2 .2 .2 .2 .2 .2 .2 .2

 | 5 | | |
 |

 | | | | | | | | |
 | | | | | | | | |
 | | | | | | |
 | | | | | |
| 06/22/10
06/23/10
06/23/10
06/26/10
06/26/10
06/29/10
06/29/10
07/07/10
07/07/10
07/10/10
07/11/10
07/13/10
07/13/10
07/13/10
07/13/10
07/13/10
07/13/10
07/12/10
07/22/10 | $\begin{array}{c} 11:38 & 13972.2\\ 12:32 & 13997.6\\ 22:48 & 14019.3\\ 12:17 & 14042.0\\ 11:46 & 14073.6\\ 11:47 & 14042.0\\ 11:48 & 14073.6\\ 11:54 & 14096.1\\ 11:54 & 14096.1\\ 11:54 & 14096.0\\ 11:54 & 14143.3\\ 15:00 & 14182.8\\ 10:26 & 14202.2\\ 12:17 & 14252.1\\ 12:12 & 14276.0\\ 14:22 & 14276.0\\ 12:10 & 14276.0\\ 12:10 & 14276.0\\ 12:10 & 142776.0\\ 12:10 & 1$

 | 72.5%
71.5%
71.5%
71.4%
71.4%
71.4%
71.4%
71.4%
71.0%
71.0%
71.0%
71.0%
71.9%
71.7%
71.7%
71.7%
71.7% | ion Hydranautics ES 81.1% 14.8 81.0% 14.8 80.8% 14.8 80.9% 14.8 80.9% 14.8 80.9% 14.8 81.1% 14.8 81.1% 14.8 81.1% 14.8 81.1% 14.8 81.1% 14.8 80.6% 14.8 80.6% 14.8 80.2% 14.4 80.7% 14.8 80.5% 14.5 80.6% 14.8 80.5% 14.8 80.6% 14.8 80.7% 14.8 80.7% 14.8 80.7% 14.8 80.7% 14.8 80.7% 14.8 80.7% 14.8 80.7% 14.8 80.7% 14.8

 | PA I Membr PA I Membr 8 17.74 8 17.74 11 18.44 12 18.44 13 18.44 14 18.44 15 18.51 16 18.62 17 18.62 18 18.62 18.00 18.00 18.00 18.00 18.00 18.00 18.01 18.26 13 18.00 13 18.00 14.8.01 18.00 15 18.00

 | anes
8.38
7.66
7.66
7.20
7.10
7.61
7.97
7.97
7.97
7.97
7.97
7.97
7.97
7.9
 | 0.63
0.64
0.65
0.67
0.66
0.66
0.63
0.63
0.63
0.63
0.63
0.63 | 81.0
80.0
79.0
79.0
78.0
78.0
78.0
78.0
78.0
80.0
80.0
80 | BA:
35.2
35.3
35.3
35.5
35.1
35.1
35.2
35.1
34.9
34.8
34.8
34.8
34.8
34.8
34.8
34.8
34.8 | SELINE 30.1 30.2 30.1 30.3 30.1 30.1 30.2 30.1 30.2 30.2 30.2 30.2 30.2 30.2 30.2 30.2 30.2 30.3 30.2 30.3 30.2 30.3 30.2 30.3 30.2 30.3 30.2 30.2 30.2 30.2 30.2 | 29.3
29.4
29.5
29.2
29.3
29.4
29.2
29.2
29.2
29.2
29.2
29.2
29.2 | 25.0
25.1
25.0
24.8
24.8
24.9
24.7
24.8
24.7
24.5
25.0
25.0
25.0
25.0
25.0
25.0
25.0
25 | 178 192 188 200 190 200 200 211 200 211 200 211 195 211 181 199 181 199 181 199 180 199 181 199 180 199 181 199 180 | 154
154
165
169
169
177
188
177
188
177
188
166
160
160
160
160
155
155
155
155
155
155
155
155
155 | 180
190
192
202
203
198
183
185
184
182
182
182
182
182
182
182
182
183
184
184
184 | 8.1
7.1.
7.0
6.9.9
7.0
7.1.
7.1.
7.1.
7.1.
7.1.
7.1.
7.1. | 88.2
88.3
88.1
88.3
88.4
88.2
88.2
88.2
88.2
88.0
88.0
88.0
88.0
 | 20.21
20.34
20.54
20.55
20.25
20.22
20.23
20.23
20.23
20.23
20.93
20.71
21.41
20.77
20.53
20.48
20.73
20.73
20.90
20.27
20.63 | 32.94
34.50
34.27
34.48
34.65
34.78
34.60
34.92
34.72
35.34
35.53
33.95
34.30
33.92
34.00
34.16
34.08
34.16 | 69.00
71.00
71.70
71.90
72.00
72.00
72.00
72.00
70.00
70.00
70.00
70.00
70.00
70.00
70.00
70.00
70.00
70.00
70.00
70.00
 | 16.30
14.90
14.90
14.90
14.00
13.80
15.50
15.50
15.50
15.50
15.50
15.50
15.50
15.50
15.50
15.50
15.50
15.50
15.20 | 86.8
86.7
86.4
86.6
86.5
86.5
86.6
86.7
86.6
86.7
86.6
86.6
86.6
86.6 | 19.41
19.23
19.25
19.94
20.39
20.02
18.91
19.36
18.90
19.28
19.04
18.74
18.74
18.74
18.74
18.73
18.54
18.93
18.54 | 12.45
12.64
12.85
12.84
13.12
13.15
12.53
12.45
12.53
12.46
12.44
12.40
12.43
12.44
12.43
12.40
12.43
12.40
12.41
12.41
12.43
12.40 | 3.07
2.474
2.748
2.483
3.135
2.889
3.18
2.918
3.106
3.111
3.084
3.125
3.112
3.106
3.112
3.193
2.934
3.063
3.2934
3.065
3.857
3.915
 | 0.783
0.787
0.785
0.785
0.778
0.778
0.778
0.778
0.778
0.778
0.778
0.788
0.788
0.788
0.788
0.788
0.788
0.788
0.788
0.788
0.788
0.788
0.788
0.788
0.788
0.788
0.788
0.789
0.789
0.780
0.780
0.780
0.780
0.780
0.780
0.780
0.780
0.780
0.780
0.780
0.780
0.780
0.780
0.780
0.780
0.780
0.780
0.780
0.780
0.780
0.780
0.780
0.780
0.780
0.780
0.780
0.780
0.780
0.780
0.780
0.780
0.780
0.780
0.780
0.780
0.780
0.780
0.780
0.780
0.780
0.780
0.780
0.780
0.780
0.780
0.780
0.780
0.780
0.780
0.780
0.780
0.780
0.780
0.780
0.780
0.780
0.780
0.780
0.780
0.780
0.780
0.780
0.780
0.780
0.780
0.780
0.780
0.780
0.780
0.780
0.780
0.780
0.780
0.780
0.780
0.780
0.780
0.780
0.780
0.780
0.780
0.780
0.780
0.780
0.780
0.780
0.780
0.780
0.780
0.780
0.780
0.780
0.780
0.780
0.780
0.780
0.780
0.780
0.780
0.780
0.780
0.780
0.780
0.780
0.780
0.780
0.780
0.780
0.780
0.780
0.780
0.780
0.780
0.780
0.780
0.780
0.780
0.780
0.780
0.780
0.780
0.780
0.780
0.780
0.780
0.780
0.780
0.780
0.780
0.780
0.780
0.780
0.780
0.780
0.780
0.780
0.780
0.780
0.780
0.780
0.780
0.780
0.780
0.780
0.780
0.780
0.780
0.780
0.780
0.780
0.780
0.780
0.780
0.780
0.780
0.780
0.780
0.780
0.780
0.780
0.780
0.780
0.780
0.780
0.780
0.780
0.780
0.780
0.780
0.780
0.780
0.780
0.780
0.780
0.780
0.780
0.780
0.780
0.780
0.780
0.780
0.780
0.780
0.780
0.780
0.780
0.780
0.780
0.780
0.780
0.780
0.780
0.780
0.780
0.780
0.780
0.780
0.780
0.780
0.780
0.780
0.780
0.780
0.780
0.780
0.780
0.780
0.780
0.780
0.780
0.780
0.780
0.780
0.780
0.780
0.780
0.780
0.780
0.780
0.780
0.780
0.780
0.780
0.780
0.780
0.780
0.780
0.780
0.780
0.780
0.780
0.780
0.780
0.780
0.780
0.780
0.780
0.780
0.780
0.780
0.780
0.780
0.780
0.780
0.780
0.780
0.780
0.780
0.780
0.780
0.780
0.780
0.780
0.780
0.780
0.780
0.780000000000 | 2 1.3
2 1.3
2 1.1
2 1.1
3 1.1
3 1.1
3 1.1
3 1.1
3 1.1
5 1.1
5 1.1
5 1.1
5 1.1
5 1.1
5 1.1
5 1.1
5 1.2
1.2
1.2
1.2
1.2
1.2
1.2
1.2 | 00 100 | .1 2 .3 1 .6 1 .7 1 .9 2 .1 2 .8 2 .2 2 .3 2 .3 2 .3 2 .3 2 .1 2 .1 2 .2 2 .3 2 .1 2 .2 2 .2 2 .2 2 .2 2 .1 2 .1 2 .2 2 .2 2 .2 2 .2 2 .1 .3

 | 5 | |
 | |

 | | | | | | | | |
 | | | | | | | | |
 | | | | |
 | | | | | | | |
| 06/22/10
06/23/10
06/23/10
06/29/10
06/29/10
06/29/10
06/29/10
06/29/10
07/07/10
07/07/10
07/10/10
07/11/10
07/11/10
07/13/10
07/13/10
07/13/10
07/12/10
07/22/10
07/22/10
07/22/10
07/22/10
07/22/10
07/22/10 | $\begin{array}{c} 11:38 & 13972.2 \\ 11:38 & 13972.4 \\ 12:32 & 13997.6 \\ 12:32 & 13977.6 \\ 11:46 & 14073.4 \\ 11:32 & 14096.1 \\ 11:34 & 14073.4 \\ 11:32 & 14096.1 \\ 11:34 & 14193.4 \\ 11:32 & 14096.1 \\ 11:32$

 | 72.5%
71.5%
71.5%
71.4%
71.4%
71.4%
71.4%
71.4%
71.9%
71.9%
71.9%
71.9%
71.9%
71.9%
71.9%
71.9%
71.9%
71.9%
71.9%
71.9%
71.8%
71.7%
71.8%
71.7% | ion Hydranautics ES 81.1% 14.8 81.0% 14.8 80.8% 14.8 80.9% 14.8 80.9% 14.8 80.9% 14.8 81.1% 14.8 81.1% 14.8 81.1% 14.8 81.1% 14.8 81.1% 14.8 80.6% 14.8 80.6% 14.8 80.8% 14.4 80.8% 14.5 80.7% 14.8 80.5% 14.8 80.5% 14.8 80.7% 14.8 80.7% 14.8 81.0% 14.8 80.7% 14.8 81.0% 14.8 81.0% 14.8 81.0% 14.8 81.0% 14.8 81.0% 14.8 81.0% 14.8 81.0% 14.8 81.0% 14.8 81.0% 14.8 <td>PA 1
Membr PA 1 Membr 8 17.74 8 17.74 8 17.74 1 18.44 5 18.51 6 18.62 3 18.62 6 18.62 6 18.00 1 18.01 6 18.000 6 18.000 6 18.000 5 18.000 5 18.000 1 18.22 1 18.13 1 18.13 7 18.13</td> <td>anes
8.38
7.66
7.66
7.20
7.10
7.97
7.97
7.97
7.97
7.97
7.97
7.97
7.9</td> <td>0.63
0.64
0.65
0.67
0.67
0.67
0.63
0.63
0.63
0.63
0.63
0.63
0.63
0.63</td> <td>81.0
80.0
79.0
79.0
78.0
78.0
78.0
78.0
80.0
80.0
80.0
80</td> <td>BA:
35.2
35.3
35.3
35.3
35.3
35.1
34.9
34.8
34.8
34.8
34.8
34.8
34.8
34.8
34.8
34.8
34.8
34.8
34.7
34.7
34.6
34.9
34.7
34.8
34.8
34.8
34.8
34.8
34.8
34.8
34.8
34.8
34.8
34.8
34.8
34.8
34.8
34.8
34.8
34.8
34.8
34.8
34.8
34.8
34.8
34.8
34.8
34.8
34.8
34.8
34.8
34.8
34.8
34.8
34.8
34.8
34.8
34.8
34.8
34.8
34.8
34.8
34.8
34.8
34.8
34.8
34.8
34.8
34.8
34.8
34.8
34.8
34.8
34.8
34.8
34.8
34.8
34.8
34.8
34.8
34.8
34.8
34.8
34.8
34.8
34.8
34.8
34.8
34.8
34.8
34.8
34.8
34.8
34.8
34.8
34.8
34.8
34.8
34.8
34.8
34.8
34.8
34.8
34.8
34.8
34.8
34.8
34.8
34.8
34.8
34.8
34.8
34.8
34.8
34.8
34.8
34.8
34.8
34.8
34.8
34.8
34.8
34.8
34.8
34.8
34.8
34.8
34.8
34.8
34.8
34.8
34.8
34.8
34.8
34.8
34.8
34.8
34.8
34.8
34.8
34.8
34.8
34.8
34.8
34.8
34.8
34.9
34.9
34.9
34.8
34.8
34.9
34.8
34.8
34.8
34.8
34.8
34.8
34.8
34.8
34.8
34.8
34.8
34.8
34.8
34.8
34.8
34.8
34.8
34.8
34.8
34.8
34.8
34.8
34.8
34.8
34.8
34.8
34.8
34.8
34.8
34.8
34.8
34.8
34.8
34.8
34.8
34.8
34.8
34.8
34.8
34.8
34.8
34.8
34.8
34.8
34.8
34.8
34.8
34.8
34.8
34.8
34.8
34.8
34.8
34.8
34.8
34.8
34.8
34.8
34.8
34.8
34.8
34.8
34.8
34.8
34.8
34.8
34.8
34.8
34.8
34.8
34.8
34.8
34.8
34.8
34.8
34.8
34.8
34.8
34.8
34.8
34.8
34.8
34.8
34.8
34.8
34.8
34.8
34.8
34.8
34.8
34.8
34.8
34.8
34.8
34.8
34.8
34.8
34.8
34.8
34.8
34.8
34.8
34.8
34.8
34.8
34.8
34.8
34.8
34.8
34.8
34.8
34.8
34.8
34.8
34.8
34.8
34.8
34.8
34.8
34.8
34.8
34.8
34.8
34.8
34.8
34.8
34.8
34.8
34.8
34.8
34.8
34.8
34.8
34.8
34.8
34.8
34.8
34.8
34.8
34.8
34.8
34.8
34.8
34.8
34.8
34.8
34.8
34.8
34.8
34.8
34.8
34.8
34.8
34.8
34.8
34.8
34.8
34.8
34.8
34.8
34.8
34.8
34.8
34.8
34.8
34.8
34.8
34.8
34.8
34.8
34.8
34.8
34.8
34.8
34.8
34.8
34.8
34.8
34.8
34.8
34.8
34.8
34.8
34.8
34.8
34.8
34.8
34.8
3</td> <td>SELINE
30.1
30.2
30.1
30.1
30.1
30.1
30.1
30.2
30.2
30.2
30.2
30.2
30.2
30.2
30.2
30.2
30.2
30.2
30.2
30.2
30.2
30.2
30.2
30.2
30.2
30.2
30.2
30.2
30.2
30.2
30.2
30.2
30.2
30.2
30.2
30.2
30.2
30.2
30.2
30.2
30.2
30.2
30.2
30.2
30.2
30.2
30.2
30.2
30.2
30.2
30.2
30.2
30.2
30.2
30.2
30.2
30.2
30.2
30.2
30.2
30.2
30.2
30.2
30.2
30.2
30.2
30.2
30.2
30.2
30.2
30.2
30.2
30.2
30.2
30.2
30.2
30.2
30.2
30.2
30.2
30.2
30.2
30.2
30.2
30.2
30.2
30.2
30.2
30.2
30.2
30.2
30.2
30.2
30.2
30.2
30.2
30.2
30.2
30.2
30.2
30.2
30.2
30.2
30.2
30.2
30.2
30.2
30.2
30.2
30.2
30.2
30.2
30.2
30.2
30.2
30.2
30.2
30.2
30.2
30.2
30.2
30.2
30.2
30.2
30.2
30.2
30.2
30.2
30.2
30.2
30.2
30.2
30.2
30.2
30.2
30.2
30.2
30.2
30.2
30.2
30.2
30.2
30.2
30.2
30.2
30.2
30.2
30.2
30.2
30.2
30.2
30.2
30.2
30.2
30.2
30.2
30.2
30.2
30.2
30.2
30.2
30.2
30.2
30.2
30.2
30.2
30.2
30.2
30.2
30.2
30.2
30.2
30.2
30.2
30.2
30.2
30.2
30.2
30.2
30.2
30.2
30.2
30.2
30.2
30.2
30.2
30.2
30.2
30.2
30.2
30.2
30.2
30.2
30.2
30.2
30.2
30.2
30.2
30.2
30.2
30.2
30.2
30.2
30.2
30.2
30.2
30.2
30.2
30.2
30.2
30.2
30.2
30.2
30.2
30.2
30.2
30.2
30.2
30.2
30.2
30.2
30.2
30.2
30.2
30.2
30.2
30.2
30.2
30.2
30.2
30.2
30.2
30.2
30.2
30.2
30.2
30.2
30.2
30.2
30.2
30.2
30.2
30.2
30.2
30.2
30.2
30.2
30.2
30.2
30.2
30.2
30.2
30.2
30.2
30.2
30.2
30.2
30.2
30.2
30.2
30.2
30.2
30.2
30.2
30.2
30.2
30.2
30.2
30.2
30.2
30.2
30.2
30.2
30.2
30.2
30.2
30.2
30.2
30.2
30.2
30.2
30.2
30.2
30.2
30.2
30.2
30.2
30.2
30.2
30.2
30.2
30.2
30.2
30.2
30.2
30.2
30.2
30.2
30.2
30.2
30.2
30.2
30.2
30.2
30.2
30.2
30.2
30.2
30.2
30.2
30.2
30.2
30.2
30.2
30.2
30.2
30.2
30.2
30.2
30.2
30.2
30.2
30.2
30.2
30.2
30.2
30.2
30.2
30.2
30.2
30.2
30.2
30.2
30.2
30.2
30.2
30.2
30.2
30.2
30.2</td> <td>29.3
29.4
29.5
29.2
29.3
29.4
29.2
29.2
29.2
29.2
29.2
29.2
29.2</td> <td>25.0
25.1
25.0
24.8
24.8
24.9
24.7
24.7
24.7
24.9
24.7
24.5
25.0
25.0
25.0
25.0
25.0
25.0
25.0
25</td> <td>178 192 188 200 190 200 200 211 200 211 200 211 195 211 181 199 181 199 181 199 181 199 180</td> <td>154
155
169
169
177
188
173
160
160
160
159
155
158
155
155
155
155
155
155
155
155</td> <td>180
190
192
202
203
198
183
185
184
182
182
182
182
182
182
183
184
182
182
182
182
183
184
182
182</td> <td>7.1
7.0
7.0
7.0
7.0
7.0
7.1
7.1
7.1
7.1
7.1
7.1
7.1
7.1
7.1
7.1</td>
<td>88.2
88.3
88.4
88.3
88.4
88.2
88.2
88.1
88.0
88.0
88.0
88.0
88.0
88.0
88.0
88.0
88.1
88.2
88.2
88.3
88.4
88.3
88.4
88.3
88.4
88.3
88.4
88.3
88.4
88.3
88.4
88.3
88.4
88.3
88.4
88.3
88.4
88.4
88.3
88.4
88.4
88.4
88.4
88.4
88.4
88.4
88.4
88.4
88.4
88.4
88.4
88.4
88.4
88.4
88.4
88.4
88.4
88.4
88.4
88.4
88.4
88.4
88.4
88.4
88.4
88.4
88.4
88.4
88.4
88.4
88.4
88.4
88.4
88.4
88.4
88.4
88.4
88.4
88.4
88.4
88.4
88.4
88.4
88.4
88.4
88.4
88.4
88.4
88.4
88.4
88.4
88.4
88.4
88.4
88.4
88.4
88.4
88.4
88.4
88.4
88.4
88.4
88.4
88.4
88.4
88.4
88.4
88.4
88.4
88.4
88.4
88.4
88.4
88.4
88.4
88.4
88.4
88.4
88.4
88.4
88.4
88.4
88.4
88.4
88.4
88.4
88.4
88.4
88.4
88.4
88.4
88.4
88.4
88.4
88.4
88.4
88.4
88.4
88.4
88.4
88.4
88.4
88.4
88.4
88.4
88.4
88.4
88.4
88.4
88.4
88.4
88.4
88.4
88.4
88.4
88.4
88.4
88.4
88.4
88.4
88.4
88.4
88.4
88.4
88.4
88.4
88.4
88.4
88.4
88.4
88.4
88.4
88.4
88.4
88.4
88.4
88.4
88.4
88.4
88.4
88.4
88.4
88.4
88.4
88.4
88.4
88.4
88.4
88.4
88.4
88.4
88.4
88.4
88.4
88.4
88.4
88.4
88.4
88.4
88.4
88.4
88.4
88.4
88.4
88.4
88.4
88.4
88.4
88.4
88.4
88.4
88.4
88.4
88.4
88.4
88.4
88.4
88.4
88.4
88.4
88.4
88.4
88.4
88.4
88.4
88.4
88.4
88.4
88.4
88.4
88.4
88.4
88.4
88.4
88.4
88.4
88.4
88.4
88.4
88.4
88.4
88.4
88.4
88.4
88.4
88.4
88.4
88.4
88.4
88.4
88.4
88.4
88.4
88.4
88.4
88.4
88.4
88.4
88.4
88.4
88.4
88.4
88.4
88.4
88.4
88.4
88.4
88.4
88.4
88.4
88.4
88.4
88.4
88.4
88.4
88.4
88.4
88.4
88.4
88.4
88.4
88.4
88.4
88.4
88.4
88.4
88.4
88.4
88.4
88.4
88.4
88.4
88.4
88.4
88.4
88.4
88.4
88.4
88.4
88.4
88.4
88.4
88.4
88.4
88.4
88.4
88.4
88.4
88.4
88.4
88.4
88.4
88.4
88.4
88.4
88.4
88.4
88.4
88.4
88.4
88.4
88.4
88.4
88.4
88.4
88.4
88.4
88.4
88.4
88.4
88.4
88.4
88.4
88.4
88.4
88.4
88.4
88.4
88.4
88.4
88.4</td> <td>20.21
20.34
20.54
20.55
20.25
20.22
20.23
20.84
20.93
20.71
21.41
20.73
20.53
20.73
20.48
20.93
20.71
20.53
20.90
20.27
20.68
20.68
20.30</td> <td>32.94
34.50
34.27
34.48
34.65
34.78
34.62
34.72
35.34
35.53
34.30
34.92
34.92
34.92
34.92
34.90
34.10
34.10
34.10
34.10
34.10
34.10</td> <td>69.00
71.00
71.70
71.70
72.00
72.40
72.40
70.30
70.30
70.30
70.00
70.00
70.00
70.00
70.00
70.00
70.00
70.00
70.00
70.00
70.00
70.00
70.00
70.00
70.00</td> <td>16.30
14.90
14.90
14.90
14.90
14.00
13.80
15.50
15.50
15.50
15.50
15.50
15.50
15.50
15.50
15.50
15.20
15.20
15.20</td> <td>86.8 86.7 86.4 86.6 86.7 86.8 86.6 86.7 86.6 86.7 86.6 86.7 86.6 86.7 86.8 86.5 86.6 86.6 86.6</td> <td>19.41
19.23
19.25
20.25
19.94
20.09
20.02
18.91
19.36
18.90
19.28
19.04
18.74
18.74
18.74
18.74
18.73
18.54
18.53
18.54
18.55
18.95
18.95
18.95</td> <td>12.45
12.64
12.85
12.84
13.15
13.03
12.45
12.53
12.46
12.44
12.40
12.43
12.44
12.40
12.43
12.44
12.43
12.40
12.43
12.40
12.41</td> <td>3.07
2.474
2.748
2.483
3.135
2.889
3.18
2.918
3.132
3.106
3.111
3.084
2.984
3.125
3.112
3.193
2.934
3.06
3.857
3.915
3.838</td> <td>0.782
0.787
0.787
0.785
0.778
0.778
0.782
0.778
0.778
0.778
0.782
0.784
0.788
0.784
0.788
0.788
0.788
0.788
0.788
0.788
0.788
0.788
0.788
0.785
0.785
0.782
0.782
0.782
0.781
0.781
0.781
0.781
0.781
0.781
0.781
0.781
0.781
0.781
0.781
0.778
0.778
0.778
0.778
0.778
0.778
0.778
0.778
0.778
0.778
0.778
0.778
0.778
0.778
0.778
0.778
0.778
0.778
0.778
0.778
0.778
0.778
0.778
0.778
0.778
0.778
0.778
0.778
0.778
0.778
0.778
0.778
0.778
0.778
0.778
0.778
0.778
0.778
0.778
0.778
0.778
0.778
0.778
0.778
0.778
0.778
0.778
0.778
0.778
0.778
0.778
0.778
0.778
0.778
0.778
0.778
0.778
0.778
0.778
0.778
0.778
0.778
0.778
0.778
0.778
0.778
0.778
0.778
0.778
0.778
0.778
0.778
0.778
0.778
0.778
0.778
0.778
0.778
0.778
0.778
0.778
0.778
0.778
0.778
0.778
0.778
0.778
0.778
0.778
0.778
0.778
0.778
0.778
0.778
0.778
0.778
0.778
0.778
0.778
0.778
0.778
0.778
0.778
0.778
0.778
0.778
0.778
0.778
0.778
0.778
0.778
0.778
0.778
0.778
0.778
0.778
0.778
0.778
0.778
0.778
0.778
0.778
0.778
0.778
0.778
0.778
0.778
0.778
0.778
0.778
0.778
0.778
0.778
0.778
0.778
0.778
0.778
0.778
0.778
0.778
0.778
0.778
0.778
0.778
0.778
0.778
0.778
0.778
0.778
0.778
0.778
0.778
0.778
0.778
0.778
0.778
0.778
0.778
0.778
0.778
0.778
0.778
0.778
0.778
0.778
0.778
0.778
0.778
0.778
0.778
0.778
0.778
0.778
0.778
0.778
0.778
0.778
0.778
0.778
0.778
0.778
0.778
0.778
0.7780
0.7780
0.7780
0.7780
0.7780
0.7780
0.7780
0.7780
0.7780
0.7780
0.7780
0.7780
0.7780
0.7780
0.7780
0.7780
0.7780
0.7780
0.7780
0.7780
0.7780
0.7780
0.7780
0.7780
0.7780
0.7780
0.7780
0.7780
0.77800
0.7780
0.7780
0.7780
0.7780
0.7780
0.7780
0.7780
0.7780
0.7780
0.7780
0.7780
0.7780
0.7780
0.7780
0.7780
0.7780
0.7780
0.7780
0.7780
0.7780
0.7780
0.7780000000000</td> <td>2 1.3
2 1.3
2 1.1
2 1.1
3 1.2
3 1.1
3 1.2
3 1.1
3 1.2
3 1.2
3 1.2
3 1.1
3 1.2
3 1.2
3 1.1
3 1.2
3 1.2
3</td> <td>00 100 00 100</td> <td>1 2 3 1 6 1 7 1 9 2 1 2 2 2 2 2 2 2 3 2 3 2 2 2 1 2 2 2 1 2 2 2</td> <td>5</td>

 | PA 1 Membr PA 1 Membr 8 17.74 8 17.74 8 17.74 1 18.44 5 18.51 6 18.62 3 18.62 6 18.62 6 18.00 1 18.01 6 18.000 6 18.000 6 18.000 5 18.000 5 18.000 1 18.22 1 18.13 1 18.13 7 18.13

 | anes
8.38
7.66
7.66
7.20
7.10
7.97
7.97
7.97
7.97
7.97
7.97
7.97
7.9
 | 0.63
0.64
0.65
0.67
0.67
0.67
0.63
0.63
0.63
0.63
0.63
0.63
0.63
0.63 | 81.0
80.0
79.0
79.0
78.0
78.0
78.0
78.0
80.0
80.0
80.0
80 | BA:
35.2
35.3
35.3
35.3
35.3
35.1
34.9
34.8
34.8
34.8
34.8
34.8
34.8
34.8
34.8
34.8
34.8
34.8
34.7
34.7
34.6
34.9
34.7
34.8
34.8
34.8
34.8
34.8
34.8
34.8
34.8
34.8
34.8
34.8
34.8
34.8
34.8
34.8
34.8
34.8
34.8
34.8
34.8
34.8
34.8
34.8
34.8
34.8
34.8
34.8
34.8
34.8
34.8
34.8
34.8
34.8
34.8
34.8
34.8
34.8
34.8
34.8
34.8
34.8
34.8
34.8
34.8
34.8
34.8
34.8
34.8
34.8
34.8
34.8
34.8
34.8
34.8
34.8
34.8
34.8
34.8
34.8
34.8
34.8
34.8
34.8
34.8
34.8
34.8
34.8
34.8
34.8
34.8
34.8
34.8
34.8
34.8
34.8
34.8
34.8
34.8
34.8
34.8
34.8
34.8
34.8
34.8
34.8
34.8
34.8
34.8
34.8
34.8
34.8
34.8
34.8
34.8
34.8
34.8
34.8
34.8
34.8
34.8
34.8
34.8
34.8
34.8
34.8
34.8
34.8
34.8
34.8
34.8
34.8
34.8
34.8
34.8
34.8
34.8
34.8
34.8
34.8
34.8
34.8
34.8
34.8
34.9
34.9
34.9
34.8
34.8
34.9
34.8
34.8
34.8
34.8
34.8
34.8
34.8
34.8
34.8
34.8
34.8
34.8
34.8
34.8
34.8
34.8
34.8
34.8
34.8
34.8
34.8
34.8
34.8
34.8
34.8
34.8
34.8
34.8
34.8
34.8
34.8
34.8
34.8
34.8
34.8
34.8
34.8
34.8
34.8
34.8
34.8
34.8
34.8
34.8
34.8
34.8
34.8
34.8
34.8
34.8
34.8
34.8
34.8
34.8
34.8
34.8
34.8
34.8
34.8
34.8
34.8
34.8
34.8
34.8
34.8
34.8
34.8
34.8
34.8
34.8
34.8
34.8
34.8
34.8
34.8
34.8
34.8
34.8
34.8
34.8
34.8
34.8
34.8
34.8
34.8
34.8
34.8
34.8
34.8
34.8
34.8
34.8
34.8
34.8
34.8
34.8
34.8
34.8
34.8
34.8
34.8
34.8
34.8
34.8
34.8
34.8
34.8
34.8
34.8
34.8
34.8
34.8
34.8
34.8
34.8
34.8
34.8
34.8
34.8
34.8
34.8
34.8
34.8
34.8
34.8
34.8
34.8
34.8
34.8
34.8
34.8
34.8
34.8
34.8
34.8
34.8
34.8
34.8
34.8
34.8
34.8
34.8
34.8
34.8
34.8
34.8
34.8
34.8
34.8
34.8
34.8
34.8
34.8
34.8
34.8
34.8
34.8
34.8
34.8
34.8
34.8
34.8
34.8
34.8
34.8
34.8
34.8
34.8
34.8
34.8
34.8
34.8
34.8
34.8
34.8
34.8
34.8
34.8
34.8
34.8
34.8
34.8
34.8
34.8
34.8
34.8
34.8
34.8
3 | SELINE
30.1
30.2
30.1
30.1
30.1
30.1
30.1
30.2
30.2
30.2
30.2
30.2
30.2
30.2
30.2
30.2
30.2
30.2
30.2
30.2
30.2
30.2
30.2
30.2
30.2
30.2
30.2
30.2
30.2
30.2
30.2
30.2
30.2
30.2
30.2
30.2
30.2
30.2
30.2
30.2
30.2
30.2
30.2
30.2
30.2
30.2
30.2
30.2
30.2
30.2
30.2
30.2
30.2
30.2
30.2
30.2
30.2
30.2
30.2
30.2
30.2
30.2
30.2
30.2
30.2
30.2
30.2
30.2
30.2
30.2
30.2
30.2
30.2
30.2
30.2
30.2
30.2
30.2
30.2
30.2
30.2
30.2
30.2
30.2
30.2
30.2
30.2
30.2
30.2
30.2
30.2
30.2
30.2
30.2
30.2
30.2
30.2
30.2
30.2
30.2
30.2
30.2
30.2
30.2
30.2
30.2
30.2
30.2
30.2
30.2
30.2
30.2
30.2
30.2
30.2
30.2
30.2
30.2
30.2
30.2
30.2
30.2
30.2
30.2
30.2
30.2
30.2
30.2
30.2
30.2
30.2
30.2
30.2
30.2
30.2
30.2
30.2
30.2
30.2
30.2
30.2
30.2
30.2
30.2
30.2
30.2
30.2
30.2
30.2
30.2
30.2
30.2
30.2
30.2
30.2
30.2
30.2
30.2
30.2
30.2
30.2
30.2
30.2
30.2
30.2
30.2
30.2
30.2
30.2
30.2
30.2
30.2
30.2
30.2
30.2
30.2
30.2
30.2
30.2
30.2
30.2
30.2
30.2
30.2
30.2
30.2
30.2
30.2
30.2
30.2
30.2
30.2
30.2
30.2
30.2
30.2
30.2
30.2
30.2
30.2
30.2
30.2
30.2
30.2
30.2
30.2
30.2
30.2
30.2
30.2
30.2
30.2
30.2
30.2
30.2
30.2
30.2
30.2
30.2
30.2
30.2
30.2
30.2
30.2
30.2
30.2
30.2
30.2
30.2
30.2
30.2
30.2
30.2
30.2
30.2
30.2
30.2
30.2
30.2
30.2
30.2
30.2
30.2
30.2
30.2
30.2
30.2
30.2
30.2
30.2
30.2
30.2
30.2
30.2
30.2
30.2
30.2
30.2
30.2
30.2
30.2
30.2
30.2
30.2
30.2
30.2
30.2
30.2
30.2
30.2
30.2
30.2
30.2
30.2
30.2
30.2
30.2
30.2
30.2
30.2
30.2
30.2
30.2
30.2
30.2
30.2
30.2
30.2
30.2
30.2
30.2
30.2
30.2
30.2
30.2
30.2
30.2
30.2
30.2
30.2
30.2
30.2
30.2
30.2
30.2
30.2
30.2
30.2
30.2
30.2
30.2
30.2
30.2
30.2
30.2
30.2
30.2
30.2
30.2
30.2
30.2
30.2
30.2
30.2
30.2
30.2
30.2
30.2
30.2
30.2
30.2
30.2
30.2
30.2
30.2
30.2
30.2
30.2
30.2
30.2 | 29.3
29.4
29.5
29.2
29.3
29.4
29.2
29.2
29.2
29.2
29.2
29.2
29.2 | 25.0
25.1
25.0
24.8
24.8
24.9
24.7
24.7
24.7
24.9
24.7
24.5
25.0
25.0
25.0
25.0
25.0
25.0
25.0
25 | 178 192 188 200 190 200 200 211 200 211 200 211 195 211 181 199 181 199 181 199 181 199 180 | 154
155
169
169
177
188
173
160
160
160
159
155
158
155
155
155
155
155
155
155
155 | 180
190
192
202
203
198
183
185
184
182
182
182
182
182
182
183
184
182
182
182
182
183
184
182
182 | 7.1
7.0
7.0
7.0
7.0
7.0
7.1
7.1
7.1
7.1
7.1
7.1
7.1
7.1
7.1
7.1 |
88.2
88.3
88.4
88.3
88.4
88.2
88.2
88.1
88.0
88.0
88.0
88.0
88.0
88.0
88.0
88.0
88.1
88.2
88.2
88.3
88.4
88.3
88.4
88.3
88.4
88.3
88.4
88.3
88.4
88.3
88.4
88.3
88.4
88.3
88.4
88.3
88.4
88.4
88.3
88.4
88.4
88.4
88.4
88.4
88.4
88.4
88.4
88.4
88.4
88.4
88.4
88.4
88.4
88.4
88.4
88.4
88.4
88.4
88.4
88.4
88.4
88.4
88.4
88.4
88.4
88.4
88.4
88.4
88.4
88.4
88.4
88.4
88.4
88.4
88.4
88.4
88.4
88.4
88.4
88.4
88.4
88.4
88.4
88.4
88.4
88.4
88.4
88.4
88.4
88.4
88.4
88.4
88.4
88.4
88.4
88.4
88.4
88.4
88.4
88.4
88.4
88.4
88.4
88.4
88.4
88.4
88.4
88.4
88.4
88.4
88.4
88.4
88.4
88.4
88.4
88.4
88.4
88.4
88.4
88.4
88.4
88.4
88.4
88.4
88.4
88.4
88.4
88.4
88.4
88.4
88.4
88.4
88.4
88.4
88.4
88.4
88.4
88.4
88.4
88.4
88.4
88.4
88.4
88.4
88.4
88.4
88.4
88.4
88.4
88.4
88.4
88.4
88.4
88.4
88.4
88.4
88.4
88.4
88.4
88.4
88.4
88.4
88.4
88.4
88.4
88.4
88.4
88.4
88.4
88.4
88.4
88.4
88.4
88.4
88.4
88.4
88.4
88.4
88.4
88.4
88.4
88.4
88.4
88.4
88.4
88.4
88.4
88.4
88.4
88.4
88.4
88.4
88.4
88.4
88.4
88.4
88.4
88.4
88.4
88.4
88.4
88.4
88.4
88.4
88.4
88.4
88.4
88.4
88.4
88.4
88.4
88.4
88.4
88.4
88.4
88.4
88.4
88.4
88.4
88.4
88.4
88.4
88.4
88.4
88.4
88.4
88.4
88.4
88.4
88.4
88.4
88.4
88.4
88.4
88.4
88.4
88.4
88.4
88.4
88.4
88.4
88.4
88.4
88.4
88.4
88.4
88.4
88.4
88.4
88.4
88.4
88.4
88.4
88.4
88.4
88.4
88.4
88.4
88.4
88.4
88.4
88.4
88.4
88.4
88.4
88.4
88.4
88.4
88.4
88.4
88.4
88.4
88.4
88.4
88.4
88.4
88.4
88.4
88.4
88.4
88.4
88.4
88.4
88.4
88.4
88.4
88.4
88.4
88.4
88.4
88.4
88.4
88.4
88.4
88.4
88.4
88.4
88.4
88.4
88.4
88.4
88.4
88.4
88.4
88.4
88.4
88.4
88.4
88.4
88.4
88.4
88.4
88.4
88.4
88.4
88.4
88.4
88.4
88.4
88.4
88.4
88.4
88.4
88.4
88.4
88.4
88.4
88.4
88.4
88.4
88.4
88.4
88.4
88.4
88.4
88.4
88.4
88.4
88.4
88.4
88.4 | 20.21
20.34
20.54
20.55
20.25
20.22
20.23
20.84
20.93
20.71
21.41
20.73
20.53
20.73
20.48
20.93
20.71
20.53
20.90
20.27
20.68
20.68
20.30 | 32.94
34.50
34.27
34.48
34.65
34.78
34.62
34.72
35.34
35.53
34.30
34.92
34.92
34.92
34.92
34.90
34.10
34.10
34.10
34.10
34.10
34.10 | 69.00
71.00
71.70
71.70
72.00
72.40
72.40
70.30
70.30
70.30
70.00
70.00
70.00
70.00
70.00
70.00
70.00
70.00
70.00
70.00
70.00
70.00
70.00
70.00
70.00
 | 16.30
14.90
14.90
14.90
14.90
14.00
13.80
15.50
15.50
15.50
15.50
15.50
15.50
15.50
15.50
15.50
15.20
15.20
15.20 | 86.8 86.7 86.4 86.6 86.7 86.8 86.6 86.7 86.6 86.7 86.6 86.7 86.6 86.7 86.8 86.5 86.6 86.6 86.6 | 19.41
19.23
19.25
20.25
19.94
20.09
20.02
18.91
19.36
18.90
19.28
19.04
18.74
18.74
18.74
18.74
18.73
18.54
18.53
18.54
18.55
18.95
18.95
18.95 | 12.45
12.64
12.85
12.84
13.15
13.03
12.45
12.53
12.46
12.44
12.40
12.43
12.44
12.40
12.43
12.44
12.43
12.40
12.43
12.40
12.41 | 3.07
2.474
2.748
2.483
3.135
2.889
3.18
2.918
3.132
3.106
3.111
3.084
2.984
3.125
3.112
3.193
2.934
3.06
3.857
3.915
3.838
 | 0.782
0.787
0.787
0.785
0.778
0.778
0.782
0.778
0.778
0.778
0.782
0.784
0.788
0.784
0.788
0.788
0.788
0.788
0.788
0.788
0.788
0.788
0.788
0.785
0.785
0.782
0.782
0.782
0.781
0.781
0.781
0.781
0.781
0.781
0.781
0.781
0.781
0.781
0.781
0.778
0.778
0.778
0.778
0.778
0.778
0.778
0.778
0.778
0.778
0.778
0.778
0.778
0.778
0.778
0.778
0.778
0.778
0.778
0.778
0.778
0.778
0.778
0.778
0.778
0.778
0.778
0.778
0.778
0.778
0.778
0.778
0.778
0.778
0.778
0.778
0.778
0.778
0.778
0.778
0.778
0.778
0.778
0.778
0.778
0.778
0.778
0.778
0.778
0.778
0.778
0.778
0.778
0.778
0.778
0.778
0.778
0.778
0.778
0.778
0.778
0.778
0.778
0.778
0.778
0.778
0.778
0.778
0.778
0.778
0.778
0.778
0.778
0.778
0.778
0.778
0.778
0.778
0.778
0.778
0.778
0.778
0.778
0.778
0.778
0.778
0.778
0.778
0.778
0.778
0.778
0.778
0.778
0.778
0.778
0.778
0.778
0.778
0.778
0.778
0.778
0.778
0.778
0.778
0.778
0.778
0.778
0.778
0.778
0.778
0.778
0.778
0.778
0.778
0.778
0.778
0.778
0.778
0.778
0.778
0.778
0.778
0.778
0.778
0.778
0.778
0.778
0.778
0.778
0.778
0.778
0.778
0.778
0.778
0.778
0.778
0.778
0.778
0.778
0.778
0.778
0.778
0.778
0.778
0.778
0.778
0.778
0.778
0.778
0.778
0.778
0.778
0.778
0.778
0.778
0.778
0.778
0.778
0.778
0.778
0.778
0.778
0.778
0.778
0.778
0.778
0.778
0.778
0.778
0.778
0.778
0.778
0.778
0.778
0.778
0.778
0.778
0.778
0.778
0.778
0.778
0.778
0.778
0.7780
0.7780
0.7780
0.7780
0.7780
0.7780
0.7780
0.7780
0.7780
0.7780
0.7780
0.7780
0.7780
0.7780
0.7780
0.7780
0.7780
0.7780
0.7780
0.7780
0.7780
0.7780
0.7780
0.7780
0.7780
0.7780
0.7780
0.7780
0.77800
0.7780
0.7780
0.7780
0.7780
0.7780
0.7780
0.7780
0.7780
0.7780
0.7780
0.7780
0.7780
0.7780
0.7780
0.7780
0.7780
0.7780
0.7780
0.7780
0.7780
0.7780
0.7780000000000 | 2 1.3
2 1.3
2 1.1
2 1.1
3 1.2
3 1.1
3 1.2
3 1.1
3 1.2
3 1.2
3 1.2
3 1.1
3 1.2
3 1.2
3 1.1
3 1.2
3 | 00 100 | 1 2 3 1 6 1 7 1 9 2 1 2 2 2 2 2 2 2 3 2 3 2 2 2 1 2 2 2 1 2 2 2

 | 5 | | |
 |

 | | | | | | | | |
 | | | | | | | | |
 | | | | | | |
 | | | | | |
| 06/22/10
06/22/10
06/23/10
06/24/10
06/29/10
06/29/10
06/29/10
07/07/10
07/07/10
07/07/10
07/13/10
07/13/10
07/13/10
07/14/10
07/13/10
07/14/10
07/15/10
07/12/10
07/22/10
07/22/10
07/22/10
07/22/10
07/22/10 | 11:38 13972.7 12:32 1397.6 12:32 1397.6 12:17 14042.0 12:17 14042.0 11:34 14073.6 11:34 14073.6 11:34 1419.9 10:47 14143.2 12:17 1425.2 12:16 1420.2.3 12:17 1425.2 12:12 1427.6 12:12 1427.6 12:12 1427.6 12:12 1432.4 12:10 1432.4 12:20 1432.4 12:20 1432.6 12:20 1432.6 12:20 1432.4 12:20 1432.4 12:20 1432.4 12:30 14442.9 12:10 1433.7 12:10 1433.7 12:20 1432.4 12:30 14442.9 12:41 14560.0

 | 72.5%
71.5%
71.5%
71.4%
71.4%
71.4%
71.4%
71.4%
71.0%
71.0%
71.0%
71.0%
71.9%
71.8%
71.7%
71.7%
71.7%
71.7%
71.7%
71.7%
71.7%
71.7%
71.7%
71.7%
71.7%
71.7% | ion Hydranautics ES 81.1% 14.8 81.0% 14.8 80.8% 14.8 80.9% 14.8 80.9% 14.8 80.9% 14.8 81.9% 14.8 81.9% 14.8 81.9% 14.8 81.1% 14.8 81.1% 14.5 80.6% 14.8 80.6% 14.8 80.7% 14.8 80.9% 14.8 80.9% 14.8 80.9% 14.8 80.9% 14.8 80.9% 14.8 80.9% 14.8 80.9% 14.8 81.0% 14.8 80.7% 14.8 80.7% 14.8 81.0% 14.8 81.0% 14.8 81.0% 14.8 81.0% 14.8 81.0% 14.8 81.0% 14.8 81.0% 14.8 <td>PA 1
Membr PA 1 Membr 8 17.74 8 17.74 8 17.74 8 17.74 11 18.44 5 18.49 5 18.51 6 18.62 6 18.62 6 18.62 6 18.60 6 18.00 6 18.00 6 18.00 5 18.00 5 18.00 5 18.00 5 18.00 5 18.00 5 18.00 5 18.00 5 18.00 5 18.00 5 18.13 5 18.13 7 18.13 7 18.13</td> <td>anes
8.38
7.66
7.66
7.20
7.10
7.97
7.97
7.97
7.97
7.97
7.97
7.97
7.97
7.97
7.97
7.97
7.97
7.97
7.97
7.97
7.97
7.97
7.97
7.97
7.97
7.97
7.97
7.97
7.97
7.97
7.97
7.97
7.97
7.97
7.97
7.97
7.97
7.97
7.97
7.97
7.97
7.97
7.97
7.97
7.97
7.97
7.97
7.97
7.97
7.97
7.97
7.97
7.97
7.97
7.97
7.97
7.97
7.97
7.97
7.97
7.97
7.97
7.97
7.97
7.97
7.97
7.97
7.97
7.97
7.97
7.97
7.97
7.97
7.97
7.97
7.97
7.97
7.97
7.97
7.97
7.97
7.97
7.97
7.97
7.97
7.97
7.97
7.97
7.97
7.97
7.97
7.97
7.97
7.97
7.97
7.97
7.97
7.97
7.97
7.97
7.97
7.97
7.82
7.82
7.82
7.82
7.87
7.87
7.82
7.87
7.87
7.82
7.87
7.87
7.82
7.87
7.87
7.87
7.87
7.87
7.82
7.87
7.87
7.87
7.87
7.87
7.87
7.87
7.87
7.87
7.87
7.87
7.87
7.87
7.87
7.87
7.87
7.87
7.87
7.87
7.87
7.87
7.87
7.87
7.87
7.87
7.87
7.87
7.87
7.87
7.87
7.87
7.87
7.87
7.87
7.87
7.87
7.87
7.87
7.87
7.87
7.87
7.87
7.87
7.87
7.87
7.87
7.87
7.87
7.87
7.87
7.87
7.87
7.87
7.87
7.87
7.87
7.87
7.87
7.87
7.87
7.87
7.87
7.87
7.87
7.87
7.87
7.87
7.87
7.87
7.87
7.87
7.87
7.87
7.87
7.87
7.87
7.87
7.87
7.87
7.87
7.87
7.87
7.87
7.87
7.87
7.87
7.87
7.87
7.87
7.87
7.87
7.87
7.87
7.87
7.87
7.87
7.87
7.87
7.87
7.87
7.87
7.87
7.87
7.87
7.87
7.87
7.87
7.87
7.87
7.87
7.87
7.87
7.87
7.87
7.87
7.87
7.87
7.87
7.87
7.87
7.87
7.87
7.87
7.87
7.87
7.87
7.87
7.87
7.87
7.87
7.87
7.87
7.87
7.87
7.87
7.87
7.87
7.87
7.87
7.87
7.87
7.87
7.87
7.87
7.87
7.87
7.87
7.87
7.87
7.87
7.87
7.87
7.87
7.87
7.87
7.87
7.87
7.87
7.87
7.87
7.87
7.87
7.87
7.87
7.87
7.87
7.87
7.87
7.87
7.87
7.87
7.87
7.87
7.87
7.87
7.87
7.87
7.87
7.87
7.87
7.87
7.87
7.87
7.87
7.87
7.87
7.87
7.87
7.87
7.87
7.87
7.87
7.87
7.87
7.87
7.87
7.87
7.87
7.87
7.87
7.87
7.87
7.87</td> <td>0.63
0.64
0.65
0.67
0.67
0.66
0.63
0.63
0.63
0.63
0.63
0.63
0.63</td> <td>81.0
80.0
79.0
79.0
78.0
78.0
78.0
78.0
80.0
80.0
80.0
80</td> <td>BA:
35.2
35.3
35.5
35.1
35.5
35.1
34.9
34.8
34.8
34.8
34.8
34.8
34.8
34.8
34.8
34.8
34.8
34.7
34.6
34.9
34.7
34.6
34.9
34.7
34.8
34.7
34.8
34.9
32.7
33.0
34.9
34.9
34.9
34.9
34.9
34.9
34.9
34.9
34.9
34.9
34.9
34.9
34.9
34.9
34.9
34.9
34.9
34.9
34.9
34.9
34.9
34.9
34.9
34.9
34.8
34.8
34.8
34.8
34.8
34.8
34.8
34.8
34.8
34.8
34.8
34.8
34.8
34.8
34.8
34.8
34.8
34.8
34.8
34.8
34.8
34.8
34.8
34.8
34.8
34.8
34.8
34.8
34.8
34.8
34.8
34.8
34.9
34.9
34.9
34.9
34.9
34.9
34.9
34.9
34.9
34.9
34.9
34.9
34.9
34.9
34.9
34.9
34.9
34.9
34.9
34.9
34.9
34.9
34.9
34.9
34.9
34.9
34.9
34.9
34.9
34.9
34.9
34.9
34.9
34.9
34.9
34.9
34.9
34.9
34.9
34.9
34.9
34.9
34.9
34.9
34.9
34.9
34.9
34.9
34.9
34.9
34.9
34.9
34.9
34.9
34.9
34.9
34.9
34.9
34.9
34.9
34.9
34.9
34.9
34.9
34.9
34.9
34.9
34.9
34.9
34.9
34.9
34.9
34.9
34.9
34.9
34.9
34.9
34.9
34.9
34.9
34.9
34.9
34.9
34.9
3.0
3.0
3.0
3.0
3.0
3.0
3.0
3.0</td> <td>SELINE
30.1
30.2
30.1
30.2
30.1
30.2
30.1
30.2
30.2
30.2
30.2
30.2
30.2
30.2
30.2
30.2
30.2
30.2
30.2
30.2
30.2
30.2
30.2
30.2
30.2
30.2
30.2
30.2
30.2
30.2
30.2
30.2
30.2
30.2
30.2
30.2
30.2
30.2
30.2
30.2
30.2
30.2
30.2
30.2
30.2
30.2
30.2
30.2
30.2
30.2
30.2
30.2
30.2
30.2
30.2
30.2
30.2
30.2
30.2
30.2
30.2
30.2
30.2
30.2
30.2
30.2
30.2
30.2
30.2
30.2
30.2
30.2
30.2
30.2
30.2
30.2
30.2
30.2
30.2
30.2
30.2
30.2
30.2
30.2
30.2
30.2
30.2
30.2
30.2
30.2
30.2
30.2
30.2
30.2
30.2
30.2
30.2
30.2
30.2
30.2
30.2
30.2
30.2
30.2
30.2
30.2
30.2
30.2
30.2
30.2
30.2
30.2
30.2
30.2
30.2
30.2
30.2
30.2
30.2
30.2
30.2
30.2
30.2
30.2
30.2
30.2
30.2
30.2
30.2
30.2
30.2
30.2
30.2
30.2
30.2
30.2
30.2
30.2
30.2
30.2
30.2
30.2
30.2
30.2
30.2
30.2
30.2
30.2
30.2
30.2
30.2
30.2
30.2
30.2
30.2
30.2
30.2
30.2
30.2
30.2
30.2
30.2
30.2
30.2
30.2
30.2
30.2
30.2
30.2
30.2
30.2
30.2
30.2
30.2
30.2
30.2
30.2
30.2
30.2
30.2
30.2
30.2
30.2
30.2
30.2
30.2
30.2
30.2
30.2
30.2
30.2
30.2
30.2
30.2
30.2
30.2
30.2
30.2
30.2
30.2
30.2
30.2
30.2
30.2
30.2
30.2
30.2
30.2
30.2
30.2
30.2
30.2
30.2
30.2
30.2
30.2
30.2
30.2
30.2
30.2
30.2
30.2
30.2
30.2
30.2
30.2
30.2
30.2
30.2
30.2
30.2
30.2
30.2
30.2
30.2
30.2
30.2
30.2
30.2
30.2
30.2
30.2
30.2
30.2
30.2
30.2
30.2
30.2
30.2
30.2
30.2
30.2
30.2
30.2
30.2
30.2
30.2
30.2
30.2
30.2
30.2
30.2
30.2
30.2
30.2
30.2
30.2
30.2
30.2
30.2
30.2
30.2
30.2
30.2
30.2
30.2
30.2
30.2
30.2
30.2
30.2
30.2
30.2
30.2
30.2
30.2
30.2
30.2
30.2
30.2
30.2
30.2
30.2
30.2
30.2
30.2
30.2
30.2
30.2
30.2
30.2
30.2
30.2
30.2
30.2
30.2
30.2
30.2
30.2
30.2
30.2
30.2
30.2
30.2
30.2
30.2
30.2
30.2
30.2
30.2
30.2
30.2
30.2
30.2
30.2
30.2
30.2
30.2
30.2
30.2
30.2
30.2
30.2
30.2
30.2
30.2
30.2
30.2
30.2
30.2</td> <td>29.3
29.4
29.5
29.2
29.4
29.4
29.2
29.4
29.2
29.2
29.2</td> <td>25.0
25.1
25.0
24.8
24.9
24.7
24.8
24.9
24.7
24.8
24.9
24.7
24.5
25.0
25.0
25.0
25.0
25.0
25.0
25.0
25</td> <td>178 192 188 200 190 200 190 200 200 211 200 211 181 199 181 199 181 199 181 199 180 199 180 199 180 199 180 199 180 199 180 199 180 199 180 199 180 199 180 199 180 199 180 199 180 199 180 199 180 199 180 199 180 199 180 199 180 191 180 191 180 191</td> <td>154
155
169
169
177
188
173
160
160
160
159
155
158
155
155
155
155
155
155
155
155</td>
<td>180
190
192
202
203
198
183
185
184
182
182
182
182
182
182
183
184
182
182
182
183
184
182
183</td> <td>8.1
7.1
7.0
7.0
7.0
7.0
7.0
7.0
7.0
7.1
7.1
7.1
7.1
7.1
7.0
5.9
5.5
5.5
5.5
5.5
5.5
5.5
5.5
5.5
5.5</td> <td>88.2
88.3
88.4
88.3
88.4
88.2
88.1
88.2
88.1
88.0
88.0
88.0
88.0
88.0
88.0
88.0
88.1
88.1
88.2
88.2
88.3
88.4
88.3
88.4
88.3
88.4
88.3
88.4
88.3
88.4
88.4
88.3
88.4
88.4
88.3
88.4
88.4
88.4
88.4
88.4
88.4
88.4
88.4
88.4
88.4
88.4
88.4
88.4
88.4
88.4
88.4
88.4
88.4
88.4
88.4
88.4
88.4
88.4
88.4
88.4
88.4
88.4
88.4
88.4
88.4
88.4
88.4
88.4
88.4
88.4
88.4
88.4
88.4
88.4
88.4
88.4
88.4
88.4
88.4
88.4
88.4
88.4
88.4
88.4
88.4
88.4
88.4
88.4
88.4
88.4
88.4
88.4
88.4
88.4
88.4
88.4
88.4
88.4
88.4
88.4
88.4
88.4
88.4
88.4
88.4
88.4
88.4
88.4
88.4
88.4
88.4
88.4
88.4
88.4
88.4
88.4
88.4
88.4
88.4
88.4
88.4
88.4
88.4
88.4
88.4
88.4
88.4
88.4
88.4
88.4
88.4
88.4
88.4
88.4
88.4
88.4
88.4
88.4
88.4
88.4
88.4
88.4
88.4
88.4
88.4
88.4
88.4
88.4
88.4
88.4
88.4
88.4
88.4
88.4
88.4
88.4
88.4
88.4
88.4
88.4
88.4
88.4
88.4
88.4
88.4
88.4
88.4
88.4
88.4
88.4
88.4
88.4
88.4
88.4
88.4
88.4
88.4
88.4
88.4
88.4
88.4
88.4
88.4
88.4
88.4
88.4
88.4
88.4
88.4
88.4
88.4
88.4
88.4
88.4
88.4
88.4
88.4
88.4
88.4
88.4
88.4
88.4
88.4
88.4
88.4
88.4
88.4
88.4
88.4
88.4
88.4
88.4
88.4
88.4
88.4
88.4
88.4
88.4
88.4
88.4
88.4
88.4
88.4
88.4
88.4
88.4
88.4
88.4
88.4
88.4
88.4
88.4
88.4
88.4
88.4
88.4
88.4
88.4
88.4
88.4
88.4
88.4
88.4
88.4
88.4
88.4
88.4
88.4
88.4
88.4
88.4
88.4
88.4
88.4
88.4
88.4
88.4
88.4
88.4
88.4
88.4
88.4
88.4
88.4
88.4
88.4
88.4
88.4
88.4
88.4
88.4
88.4
88.4
88.4
88.4
88.4
88.4
88.4
88.4
88.4
88.4
88.4
88.4
88.4
88.4
88.4
88.4
88.4
88.4
88.4
88.4
88.4
88.4
88.4
88.4
88.4
88.4
88.4
88.4
88.4
88.4
88.4
88.4
88.4
88.4
88.4
88.4
88.4
88.4
88.4
88.4
88.4
88.4
88.4
88.4
88.4
88.4
88.4
88.4
88.4
88.4
88.4
88.4
88.4
88.4
88.4
88.4
88.4
88.4
88.4
88.4
88.4
88.4
88.4
88.4
88.4
88.4
88.4
88.4
88.4
88.4</td> <td>20.21
20.34
20.54
20.55
20.25
20.22
20.23
20.84
20.93
20.71
21.41
20.73
20.53
20.73
20.48
20.93
20.73
20.93
20.93
20.93
20.93
20.93
20.93
20.93
20.93
20.93
20.93
20.93
20.93
20.93
20.93
20.93
20.93
20.93
20.93
20.93
20.93
20.93
20.93
20.93
20.93
20.93
20.93
20.93
20.93
20.93
20.93
20.93
20.93
20.93
20.93
20.93
20.93
20.93
20.93
20.93
20.93
20.93
20.93
20.93
20.93
20.93
20.93
20.93
20.93
20.93
20.93
20.93
20.93
20.93
20.93
20.93
20.93
20.93
20.93
20.93
20.93
20.93
20.93
20.93
20.93
20.93
20.93
20.93
20.93
20.93
20.93
20.93
20.93
20.93
20.93
20.93
20.93
20.93
20.93
20.93
20.93
20.93
20.93
20.93
20.93
20.93
20.93
20.93
20.93
20.93
20.93
20.93
20.93
20.93
20.93
20.93
20.93
20.93
20.93
20.93
20.93
20.93
20.93
20.93
20.93
20.93
20.93
20.93
20.93
20.93
20.93
20.93
20.93
20.93
20.93
20.93
20.93
20.93
20.93
20.93
20.93
20.93
20.93
20.93
20.93
20.93
20.93
20.93
20.93
20.93
20.93
20.93
20.93
20.93
20.93
20.93
20.93
20.93
20.93
20.93
20.93
20.93
20.93
20.93
20.93
20.93
20.93
20.93
20.93
20.93
20.93
20.93
20.93
20.93
20.93
20.93
20.93
20.93
20.93
20.93
20.93
20.93
20.93
20.93
20.93
20.93
20.93
20.93
20.93
20.93
20.93
20.93
20.93
20.93
20.93
20.93
20.93
20.93
20.93
20.93
20.93
20.93
20.93
20.93
20.93
20.93
20.93
20.93
20.93
20.93
20.93
20.93
20.93
20.93
20.93
20.93
20.93
20.93
20.93
20.93
20.93
20.93
20.93
20.93
20.93
20.93
20.93
20.93
20.93
20.93
20.93
20.93
20.93
20.93
20.93
20.93
20.93
20.93
20.93
20.93
20.93
20.93
20.93
20.93
20.93
20.93
20.93
20.93
20.93
20.93
20.93
20.93
20.93
20.93
20.93
20.93
20.93
20.93
20.93
20.93
20.93
20.93
20.93
20.93
20.93
20.93
20.93
20.93
20.93
20.93
20.93
20.93
20.93
20.93
20.93
20.93
20.93
20.93
20.93
20.93
20.93
20.93
20.93
20.93
20.93
20.93
20.93
20.93
20.93
20.93
20.93
20.93
20.93
20.93
20.93
20.93
20.93
20.93
20.93
20.93
20.93
20.93
20.93
20.93
20.93
20.93
20.93
20.93
20.93
20.93
20.93
20.93
20.93
20.93
20.93
20.93
20.93
20.93
20.93
20.93
20.93
20.93
20.93
20.93
20.93
20.93
20.93
20.93
20.93
20.93
20.93
20.93
20.93
20.93
20.93
20.93
20.93
20.93
20.93
20.93
20.93
20.93
20.93
20.93
20.93</td> <td>32.94
34.50
34.27
34.48
34.65
34.78
34.62
34.72
35.34
35.53
34.30
34.92
34.92
34.92
34.92
34.90
34.10
34.10
34.10
34.10
34.10
34.10</td> <td>69.00
71.00
71.70
71.70
72.00
72.40
72.40
70.30
70.30
70.30
70.00
70.00
70.00
70.00
70.00
70.00
70.00
70.00
70.00
70.00
70.00
70.00
70.00
70.00
70.00</td> <td>16.30
14.90
14.90
14.90
14.00
13.80
14.00
15.50
15.50
15.50
15.50
15.50
15.50
15.50
15.50
15.50
15.50
15.50
15.20
15.20</td> <td>86.8 86.7 86.4 86.6 86.7 86.8 86.6 86.7 86.6 86.7 86.6 86.7 86.6 86.7 86.8 86.5 86.6 86.6</td> <td>19.41
19.23
19.25
20.25
19.94
20.39
20.02
18.91
19.36
18.90
19.28
19.04
18.74
20.15
18.74
20.15
18.73
18.54
18.59
18.59
18.55</td> <td>12.45
12.64
12.85
12.84
13.15
13.03
12.45
12.53
12.46
12.44
12.40
12.43
12.44
12.40
12.43
12.44
12.43
12.40
12.43
12.40
12.41</td> <td>3.07
2.474
2.748
2.483
3.135
2.889
3.18
2.918
3.106
3.111
3.084
3.125
3.112
3.106
3.112
3.193
2.934
3.063
3.2934
3.065
3.857
3.915</td>
<td>0.782
0.787
0.787
0.785
0.778
0.778
0.782
0.778
0.778
0.778
0.782
0.784
0.788
0.784
0.788
0.788
0.788
0.788
0.788
0.788
0.788
0.788
0.788
0.785
0.785
0.782
0.782
0.782
0.781
0.781
0.781
0.781
0.781
0.781
0.781
0.781
0.781
0.781
0.781
0.778
0.778
0.778
0.778
0.778
0.778
0.778
0.778
0.778
0.778
0.778
0.778
0.778
0.778
0.778
0.778
0.778
0.778
0.778
0.778
0.778
0.778
0.778
0.778
0.778
0.778
0.778
0.778
0.778
0.778
0.778
0.778
0.778
0.778
0.778
0.778
0.778
0.778
0.778
0.778
0.778
0.778
0.778
0.778
0.778
0.778
0.778
0.778
0.778
0.778
0.778
0.778
0.778
0.778
0.778
0.778
0.778
0.778
0.778
0.778
0.778
0.778
0.778
0.778
0.778
0.778
0.778
0.778
0.778
0.778
0.778
0.778
0.778
0.778
0.778
0.778
0.778
0.778
0.778
0.778
0.778
0.778
0.778
0.778
0.778
0.778
0.778
0.778
0.778
0.778
0.778
0.778
0.778
0.778
0.778
0.778
0.778
0.778
0.778
0.778
0.778
0.778
0.778
0.778
0.778
0.778
0.778
0.778
0.778
0.778
0.778
0.778
0.778
0.778
0.778
0.778
0.778
0.778
0.778
0.778
0.778
0.778
0.778
0.778
0.778
0.778
0.778
0.778
0.778
0.778
0.778
0.778
0.778
0.778
0.778
0.778
0.778
0.778
0.778
0.778
0.778
0.778
0.778
0.778
0.778
0.778
0.778
0.778
0.778
0.778
0.778
0.778
0.778
0.778
0.778
0.778
0.778
0.778
0.778
0.778
0.778
0.778
0.778
0.778
0.778
0.778
0.778
0.778
0.778
0.778
0.778
0.778
0.778
0.778
0.778
0.778
0.778
0.778
0.778
0.778
0.778
0.778
0.778
0.7780
0.7780
0.7780
0.7780
0.7780
0.7780
0.7780
0.7780
0.7780
0.7780
0.7780
0.7780
0.7780
0.7780
0.7780
0.7780
0.7780
0.7780
0.7780
0.7780
0.7780
0.7780
0.7780
0.7780
0.7780
0.7780
0.7780
0.7780
0.77800
0.7780
0.7780
0.7780
0.7780
0.7780
0.7780
0.7780
0.7780
0.7780
0.7780
0.7780
0.7780
0.7780
0.7780
0.7780
0.7780
0.7780
0.7780
0.7780
0.7780
0.7780
0.7780000000000</td> <td>2 1.3
2 1.3
2 1.1
2 1.1
3 1.2
3 1.1
3 1.2
3 1.1
3 1.2
3 1.2
3 1.2
3 1.2
3 1.2
3 1.2
3 1.1
3 1.2
3 1.2
3</td> <td>00 100 00 100</td> <td>1 2 3 1 6 1 7 1 9 2 1 2 2 2 2 2 2 2 3 2 3 2 2 2 1 2 2 2 1 2 2 2</td> <td>5</td>

 | PA 1 Membr PA 1 Membr 8 17.74 8 17.74 8 17.74 8 17.74 11 18.44 5 18.49 5 18.51 6 18.62 6 18.62 6 18.62 6 18.60 6 18.00 6 18.00 6 18.00 5 18.00 5 18.00 5 18.00 5 18.00 5 18.00 5 18.00 5 18.00 5 18.00 5 18.00 5 18.13 5 18.13 7 18.13 7 18.13

 |
anes
8.38
7.66
7.66
7.20
7.10
7.97
7.97
7.97
7.97
7.97
7.97
7.97
7.97
7.97
7.97
7.97
7.97
7.97
7.97
7.97
7.97
7.97
7.97
7.97
7.97
7.97
7.97
7.97
7.97
7.97
7.97
7.97
7.97
7.97
7.97
7.97
7.97
7.97
7.97
7.97
7.97
7.97
7.97
7.97
7.97
7.97
7.97
7.97
7.97
7.97
7.97
7.97
7.97
7.97
7.97
7.97
7.97
7.97
7.97
7.97
7.97
7.97
7.97
7.97
7.97
7.97
7.97
7.97
7.97
7.97
7.97
7.97
7.97
7.97
7.97
7.97
7.97
7.97
7.97
7.97
7.97
7.97
7.97
7.97
7.97
7.97
7.97
7.97
7.97
7.97
7.97
7.97
7.97
7.97
7.97
7.97
7.97
7.97
7.97
7.97
7.97
7.97
7.82
7.82
7.82
7.82
7.87
7.87
7.82
7.87
7.87
7.82
7.87
7.87
7.82
7.87
7.87
7.87
7.87
7.87
7.82
7.87
7.87
7.87
7.87
7.87
7.87
7.87
7.87
7.87
7.87
7.87
7.87
7.87
7.87
7.87
7.87
7.87
7.87
7.87
7.87
7.87
7.87
7.87
7.87
7.87
7.87
7.87
7.87
7.87
7.87
7.87
7.87
7.87
7.87
7.87
7.87
7.87
7.87
7.87
7.87
7.87
7.87
7.87
7.87
7.87
7.87
7.87
7.87
7.87
7.87
7.87
7.87
7.87
7.87
7.87
7.87
7.87
7.87
7.87
7.87
7.87
7.87
7.87
7.87
7.87
7.87
7.87
7.87
7.87
7.87
7.87
7.87
7.87
7.87
7.87
7.87
7.87
7.87
7.87
7.87
7.87
7.87
7.87
7.87
7.87
7.87
7.87
7.87
7.87
7.87
7.87
7.87
7.87
7.87
7.87
7.87
7.87
7.87
7.87
7.87
7.87
7.87
7.87
7.87
7.87
7.87
7.87
7.87
7.87
7.87
7.87
7.87
7.87
7.87
7.87
7.87
7.87
7.87
7.87
7.87
7.87
7.87
7.87
7.87
7.87
7.87
7.87
7.87
7.87
7.87
7.87
7.87
7.87
7.87
7.87
7.87
7.87
7.87
7.87
7.87
7.87
7.87
7.87
7.87
7.87
7.87
7.87
7.87
7.87
7.87
7.87
7.87
7.87
7.87
7.87
7.87
7.87
7.87
7.87
7.87
7.87
7.87
7.87
7.87
7.87
7.87
7.87
7.87
7.87
7.87
7.87
7.87
7.87
7.87
7.87
7.87
7.87
7.87
7.87
7.87
7.87
7.87
7.87
7.87
7.87
7.87
7.87
7.87
7.87
7.87
7.87
7.87
7.87
7.87
7.87
7.87
7.87
7.87
7.87
7.87
7.87
7.87
7.87 | 0.63
0.64
0.65
0.67
0.67
0.66
0.63
0.63
0.63
0.63
0.63
0.63
0.63 | 81.0
80.0
79.0
79.0
78.0
78.0
78.0
78.0
80.0
80.0
80.0
80 | BA:
35.2
35.3
35.5
35.1
35.5
35.1
34.9
34.8
34.8
34.8
34.8
34.8
34.8
34.8
34.8
34.8
34.8
34.7
34.6
34.9
34.7
34.6
34.9
34.7
34.8
34.7
34.8
34.9
32.7
33.0
34.9
34.9
34.9
34.9
34.9
34.9
34.9
34.9
34.9
34.9
34.9
34.9
34.9
34.9
34.9
34.9
34.9
34.9
34.9
34.9
34.9
34.9
34.9
34.9
34.8
34.8
34.8
34.8
34.8
34.8
34.8
34.8
34.8
34.8
34.8
34.8
34.8
34.8
34.8
34.8
34.8
34.8
34.8
34.8
34.8
34.8
34.8
34.8
34.8
34.8
34.8
34.8
34.8
34.8
34.8
34.8
34.9
34.9
34.9
34.9
34.9
34.9
34.9
34.9
34.9
34.9
34.9
34.9
34.9
34.9
34.9
34.9
34.9
34.9
34.9
34.9
34.9
34.9
34.9
34.9
34.9
34.9
34.9
34.9
34.9
34.9
34.9
34.9
34.9
34.9
34.9
34.9
34.9
34.9
34.9
34.9
34.9
34.9
34.9
34.9
34.9
34.9
34.9
34.9
34.9
34.9
34.9
34.9
34.9
34.9
34.9
34.9
34.9
34.9
34.9
34.9
34.9
34.9
34.9
34.9
34.9
34.9
34.9
34.9
34.9
34.9
34.9
34.9
34.9
34.9
34.9
34.9
34.9
34.9
34.9
34.9
34.9
34.9
34.9
34.9
3.0
3.0
3.0
3.0
3.0
3.0
3.0
3.0 | SELINE
30.1
30.2
30.1
30.2
30.1
30.2
30.1
30.2
30.2
30.2
30.2
30.2
30.2
30.2
30.2
30.2
30.2
30.2
30.2
30.2
30.2
30.2
30.2
30.2
30.2
30.2
30.2
30.2
30.2
30.2
30.2
30.2
30.2
30.2
30.2
30.2
30.2
30.2
30.2
30.2
30.2
30.2
30.2
30.2
30.2
30.2
30.2
30.2
30.2
30.2
30.2
30.2
30.2
30.2
30.2
30.2
30.2
30.2
30.2
30.2
30.2
30.2
30.2
30.2
30.2
30.2
30.2
30.2
30.2
30.2
30.2
30.2
30.2
30.2
30.2
30.2
30.2
30.2
30.2
30.2
30.2
30.2
30.2
30.2
30.2
30.2
30.2
30.2
30.2
30.2
30.2
30.2
30.2
30.2
30.2
30.2
30.2
30.2
30.2
30.2
30.2
30.2
30.2
30.2
30.2
30.2
30.2
30.2
30.2
30.2
30.2
30.2
30.2
30.2
30.2
30.2
30.2
30.2
30.2
30.2
30.2
30.2
30.2
30.2
30.2
30.2
30.2
30.2
30.2
30.2
30.2
30.2
30.2
30.2
30.2
30.2
30.2
30.2
30.2
30.2
30.2
30.2
30.2
30.2
30.2
30.2
30.2
30.2
30.2
30.2
30.2
30.2
30.2
30.2
30.2
30.2
30.2
30.2
30.2
30.2
30.2
30.2
30.2
30.2
30.2
30.2
30.2
30.2
30.2
30.2
30.2
30.2
30.2
30.2
30.2
30.2
30.2
30.2
30.2
30.2
30.2
30.2
30.2
30.2
30.2
30.2
30.2
30.2
30.2
30.2
30.2
30.2
30.2
30.2
30.2
30.2
30.2
30.2
30.2
30.2
30.2
30.2
30.2
30.2
30.2
30.2
30.2
30.2
30.2
30.2
30.2
30.2
30.2
30.2
30.2
30.2
30.2
30.2
30.2
30.2
30.2
30.2
30.2
30.2
30.2
30.2
30.2
30.2
30.2
30.2
30.2
30.2
30.2
30.2
30.2
30.2
30.2
30.2
30.2
30.2
30.2
30.2
30.2
30.2
30.2
30.2
30.2
30.2
30.2
30.2
30.2
30.2
30.2
30.2
30.2
30.2
30.2
30.2
30.2
30.2
30.2
30.2
30.2
30.2
30.2
30.2
30.2
30.2
30.2
30.2
30.2
30.2
30.2
30.2
30.2
30.2
30.2
30.2
30.2
30.2
30.2
30.2
30.2
30.2
30.2
30.2
30.2
30.2
30.2
30.2
30.2
30.2
30.2
30.2
30.2
30.2
30.2
30.2
30.2
30.2
30.2
30.2
30.2
30.2
30.2
30.2
30.2
30.2
30.2
30.2
30.2
30.2
30.2
30.2
30.2
30.2
30.2
30.2
30.2
30.2
30.2
30.2
30.2
30.2
30.2
30.2
30.2
30.2
30.2
30.2
30.2
30.2
30.2
30.2
30.2
30.2
30.2
30.2
30.2
30.2 | 29.3
29.4
29.5
29.2
29.4
29.4
29.2
29.4
29.2
29.2
29.2 | 25.0
25.1
25.0
24.8
24.9
24.7
24.8
24.9
24.7
24.8
24.9
24.7
24.5
25.0
25.0
25.0
25.0
25.0
25.0
25.0
25 | 178 192 188 200 190 200 190 200 200 211 200 211 181 199 181 199 181 199 181 199 180 199 180 199 180 199 180 199 180 199 180 199 180 199 180 199 180 199 180 199 180 199 180 199 180 199 180 199 180 199 180 199 180 199 180 199 180 191 180 191 180 191 | 154
155
169
169
177
188
173
160
160
160
159
155
158
155
155
155
155
155
155
155
155
 | 180
190
192
202
203
198
183
185
184
182
182
182
182
182
182
183
184
182
182
182
183
184
182
183 | 8.1
7.1
7.0
7.0
7.0
7.0
7.0
7.0
7.0
7.1
7.1
7.1
7.1
7.1
7.0
5.9
5.5
5.5
5.5
5.5
5.5
5.5
5.5
5.5
5.5 | 88.2
88.3
88.4
88.3
88.4
88.2
88.1
88.2
88.1
88.0
88.0
88.0
88.0
88.0
88.0
88.0
88.1
88.1
88.2
88.2
88.3
88.4
88.3
88.4
88.3
88.4
88.3
88.4
88.3
88.4
88.4
88.3
88.4
88.4
88.3
88.4
88.4
88.4
88.4
88.4
88.4
88.4
88.4
88.4
88.4
88.4
88.4
88.4
88.4
88.4
88.4
88.4
88.4
88.4
88.4
88.4
88.4
88.4
88.4
88.4
88.4
88.4
88.4
88.4
88.4
88.4
88.4
88.4
88.4
88.4
88.4
88.4
88.4
88.4
88.4
88.4
88.4
88.4
88.4
88.4
88.4
88.4
88.4
88.4
88.4
88.4
88.4
88.4
88.4
88.4
88.4
88.4
88.4
88.4
88.4
88.4
88.4
88.4
88.4
88.4
88.4
88.4
88.4
88.4
88.4
88.4
88.4
88.4
88.4
88.4
88.4
88.4
88.4
88.4
88.4
88.4
88.4
88.4
88.4
88.4
88.4
88.4
88.4
88.4
88.4
88.4
88.4
88.4
88.4
88.4
88.4
88.4
88.4
88.4
88.4
88.4
88.4
88.4
88.4
88.4
88.4
88.4
88.4
88.4
88.4
88.4
88.4
88.4
88.4
88.4
88.4
88.4
88.4
88.4
88.4
88.4
88.4
88.4
88.4
88.4
88.4
88.4
88.4
88.4
88.4
88.4
88.4
88.4
88.4
88.4
88.4
88.4
88.4
88.4
88.4
88.4
88.4
88.4
88.4
88.4
88.4
88.4
88.4
88.4
88.4
88.4
88.4
88.4
88.4
88.4
88.4
88.4
88.4
88.4
88.4
88.4
88.4
88.4
88.4
88.4
88.4
88.4
88.4
88.4
88.4
88.4
88.4
88.4
88.4
88.4
88.4
88.4
88.4
88.4
88.4
88.4
88.4
88.4
88.4
88.4
88.4
88.4
88.4
88.4
88.4
88.4
88.4
88.4
88.4
88.4
88.4
88.4
88.4
88.4
88.4
88.4
88.4
88.4
88.4
88.4
88.4
88.4
88.4
88.4
88.4
88.4
88.4
88.4
88.4
88.4
88.4
88.4
88.4
88.4
88.4
88.4
88.4
88.4
88.4
88.4
88.4
88.4
88.4
88.4
88.4
88.4
88.4
88.4
88.4
88.4
88.4
88.4
88.4
88.4
88.4
88.4
88.4
88.4
88.4
88.4
88.4
88.4
88.4
88.4
88.4
88.4
88.4
88.4
88.4
88.4
88.4
88.4
88.4
88.4
88.4
88.4
88.4
88.4
88.4
88.4
88.4
88.4
88.4
88.4
88.4
88.4
88.4
88.4
88.4
88.4
88.4
88.4
88.4
88.4
88.4
88.4
88.4
88.4
88.4
88.4
88.4
88.4
88.4
88.4
88.4
88.4
88.4
88.4
88.4
88.4
88.4
88.4
88.4
88.4
88.4
88.4
88.4
88.4
88.4
88.4
88.4 | 20.21
20.34
20.54
20.55
20.25
20.22
20.23
20.84
20.93
20.71
21.41
20.73
20.53
20.73
20.48
20.93
20.73
20.93
20.93
20.93
20.93
20.93
20.93
20.93
20.93
20.93
20.93
20.93
20.93
20.93
20.93
20.93
20.93
20.93
20.93
20.93
20.93
20.93
20.93
20.93
20.93
20.93
20.93
20.93
20.93
20.93
20.93
20.93
20.93
20.93
20.93
20.93
20.93
20.93
20.93
20.93
20.93
20.93
20.93
20.93
20.93
20.93
20.93
20.93
20.93
20.93
20.93
20.93
20.93
20.93
20.93
20.93
20.93
20.93
20.93
20.93
20.93
20.93
20.93
20.93
20.93
20.93
20.93
20.93
20.93
20.93
20.93
20.93
20.93
20.93
20.93
20.93
20.93
20.93
20.93
20.93
20.93
20.93
20.93
20.93
20.93
20.93
20.93
20.93
20.93
20.93
20.93
20.93
20.93
20.93
20.93
20.93
20.93
20.93
20.93
20.93
20.93
20.93
20.93
20.93
20.93
20.93
20.93
20.93
20.93
20.93
20.93
20.93
20.93
20.93
20.93
20.93
20.93
20.93
20.93
20.93
20.93
20.93
20.93
20.93
20.93
20.93
20.93
20.93
20.93
20.93
20.93
20.93
20.93
20.93
20.93
20.93
20.93
20.93
20.93
20.93
20.93
20.93
20.93
20.93
20.93
20.93
20.93
20.93
20.93
20.93
20.93
20.93
20.93
20.93
20.93
20.93
20.93
20.93
20.93
20.93
20.93
20.93
20.93
20.93
20.93
20.93
20.93
20.93
20.93
20.93
20.93
20.93
20.93
20.93
20.93
20.93
20.93
20.93
20.93
20.93
20.93
20.93
20.93
20.93
20.93
20.93
20.93
20.93
20.93
20.93
20.93
20.93
20.93
20.93
20.93
20.93
20.93
20.93
20.93
20.93
20.93
20.93
20.93
20.93
20.93
20.93
20.93
20.93
20.93
20.93
20.93
20.93
20.93
20.93
20.93
20.93
20.93
20.93
20.93
20.93
20.93
20.93
20.93
20.93
20.93
20.93
20.93
20.93
20.93
20.93
20.93
20.93
20.93
20.93
20.93
20.93
20.93
20.93
20.93
20.93
20.93
20.93
20.93
20.93
20.93
20.93
20.93
20.93
20.93
20.93
20.93
20.93
20.93
20.93
20.93
20.93
20.93
20.93
20.93
20.93
20.93
20.93
20.93
20.93
20.93
20.93
20.93
20.93
20.93
20.93
20.93
20.93
20.93
20.93
20.93
20.93
20.93
20.93
20.93
20.93
20.93
20.93
20.93
20.93
20.93
20.93
20.93
20.93
20.93
20.93
20.93
20.93
20.93
20.93
20.93
20.93
20.93
20.93
20.93
20.93
20.93
20.93
20.93
20.93
20.93
20.93
20.93
20.93
20.93
20.93
20.93
20.93
20.93
20.93
20.93
20.93
20.93
20.93
20.93
20.93
20.93
20.93
20.93
20.93
20.93 | 32.94
34.50
34.27
34.48
34.65
34.78
34.62
34.72
35.34
35.53
34.30
34.92
34.92
34.92
34.92
34.90
34.10
34.10
34.10
34.10
34.10
34.10 | 69.00
71.00
71.70
71.70
72.00
72.40
72.40
70.30
70.30
70.30
70.00
70.00
70.00
70.00
70.00
70.00
70.00
70.00
70.00
70.00
70.00
70.00
70.00
70.00
70.00
 | 16.30
14.90
14.90
14.90
14.00
13.80
14.00
15.50
15.50
15.50
15.50
15.50
15.50
15.50
15.50
15.50
15.50
15.50
15.20
15.20 | 86.8 86.7 86.4 86.6 86.7 86.8 86.6 86.7 86.6 86.7 86.6 86.7 86.6 86.7 86.8 86.5 86.6 86.6 | 19.41
19.23
19.25
20.25
19.94
20.39
20.02
18.91
19.36
18.90
19.28
19.04
18.74
20.15
18.74
20.15
18.73
18.54
18.59
18.59
18.55 | 12.45
12.64
12.85
12.84
13.15
13.03
12.45
12.53
12.46
12.44
12.40
12.43
12.44
12.40
12.43
12.44
12.43
12.40
12.43
12.40
12.41 | 3.07
2.474
2.748
2.483
3.135
2.889
3.18
2.918
3.106
3.111
3.084
3.125
3.112
3.106
3.112
3.193
2.934
3.063
3.2934
3.065
3.857
3.915
 | 0.782
0.787
0.787
0.785
0.778
0.778
0.782
0.778
0.778
0.778
0.782
0.784
0.788
0.784
0.788
0.788
0.788
0.788
0.788
0.788
0.788
0.788
0.788
0.785
0.785
0.782
0.782
0.782
0.781
0.781
0.781
0.781
0.781
0.781
0.781
0.781
0.781
0.781
0.781
0.778
0.778
0.778
0.778
0.778
0.778
0.778
0.778
0.778
0.778
0.778
0.778
0.778
0.778
0.778
0.778
0.778
0.778
0.778
0.778
0.778
0.778
0.778
0.778
0.778
0.778
0.778
0.778
0.778
0.778
0.778
0.778
0.778
0.778
0.778
0.778
0.778
0.778
0.778
0.778
0.778
0.778
0.778
0.778
0.778
0.778
0.778
0.778
0.778
0.778
0.778
0.778
0.778
0.778
0.778
0.778
0.778
0.778
0.778
0.778
0.778
0.778
0.778
0.778
0.778
0.778
0.778
0.778
0.778
0.778
0.778
0.778
0.778
0.778
0.778
0.778
0.778
0.778
0.778
0.778
0.778
0.778
0.778
0.778
0.778
0.778
0.778
0.778
0.778
0.778
0.778
0.778
0.778
0.778
0.778
0.778
0.778
0.778
0.778
0.778
0.778
0.778
0.778
0.778
0.778
0.778
0.778
0.778
0.778
0.778
0.778
0.778
0.778
0.778
0.778
0.778
0.778
0.778
0.778
0.778
0.778
0.778
0.778
0.778
0.778
0.778
0.778
0.778
0.778
0.778
0.778
0.778
0.778
0.778
0.778
0.778
0.778
0.778
0.778
0.778
0.778
0.778
0.778
0.778
0.778
0.778
0.778
0.778
0.778
0.778
0.778
0.778
0.778
0.778
0.778
0.778
0.778
0.778
0.778
0.778
0.778
0.778
0.778
0.778
0.778
0.778
0.778
0.778
0.778
0.778
0.778
0.778
0.778
0.778
0.778
0.778
0.778
0.778
0.778
0.778
0.778
0.778
0.778
0.7780
0.7780
0.7780
0.7780
0.7780
0.7780
0.7780
0.7780
0.7780
0.7780
0.7780
0.7780
0.7780
0.7780
0.7780
0.7780
0.7780
0.7780
0.7780
0.7780
0.7780
0.7780
0.7780
0.7780
0.7780
0.7780
0.7780
0.7780
0.77800
0.7780
0.7780
0.7780
0.7780
0.7780
0.7780
0.7780
0.7780
0.7780
0.7780
0.7780
0.7780
0.7780
0.7780
0.7780
0.7780
0.7780
0.7780
0.7780
0.7780
0.7780
0.7780000000000 | 2 1.3
2 1.3
2 1.1
2 1.1
3 1.2
3 1.1
3 1.2
3 1.1
3 1.2
3 1.2
3 1.2
3 1.2
3 1.2
3 1.2
3 1.1
3 1.2
3 | 00 100 | 1 2 3 1 6 1 7 1 9 2 1 2 2 2 2 2 2 2 3 2 3 2 2 2 1 2 2 2 1 2 2 2

 | 5 | | |
 |

 | | | | | | | | |
 | | | | | | | | |
 | | | | | | |
 | | | | | |
| 06/22/10
06/23/10
06/23/10
06/24/10
06/26/10
06/29/10
06/29/10
07/07/10
07/07/10
07/17/10
07/17/10
07/13/10
07/13/10
07/13/10
07/13/10
07/13/10
07/12/10
07/22/10
07/22/10
07/23/10
07/23/10
07/23/10 | 11:38 13972.2 12:32 13997.6 12:32 13997.6 12:42 1397.6 12:17 14042.0 11:46 14073.6 11:34 14195.3 11:35 14096.6 11:34 14195.3 10:04 14143.1 10:07 14142.2 10:26 14202.3 12:17 14252.1 12:10 14324.4 12:12 14276.0 12:10 14324.4 12:20 14370.5 12:21 14340.8 12:30 14342.4 12:30 14342.4 12:30 14442.5 12:30 14442.8 12:30 14442.4 12:30 14442.4 12:30 14442.4 12:30 14442.4 12:30 1442.4 12:30 1442.4 12:30 1442.4 12:4 14560.0 12:44

 | 72.5%
71.5%
71.5%
71.4%
71.4%
71.4%
71.4%
71.9%
71.9%
71.9%
71.9%
71.9%
71.9%
71.9%
71.9%
71.9%
71.9%
71.9%
71.7%
72.0%
72.0%
72.0%
72.7%
9 Demostra | ion Hydranautics ES 81.1% 14.8 81.0% 14.8 80.8% 14.8 80.9% 14.8 80.9% 14.8 80.9% 14.8 81.1% 14.8 81.1% 14.8 81.1% 14.8 81.1% 14.8 81.1% 14.8 80.6% 14.8 80.6% 14.8 80.7% 14.8 80.7% 14.8 80.7% 14.8 80.7% 14.8 80.7% 14.8 80.7% 14.8 80.7% 14.8 80.7% 14.8 80.7% 14.8 81.0% 14.8 80.7% 14.8 81.0% 14.8 81.0% 14.8 81.0% 14.8 81.0% 14.8 81.0% 14.8 81.0% 14.8 81.0% 12.2 <td>PA 1
Membr PA 1 Membr 8 17.74 8 17.74 8 17.74 11 18.44 12 18.44 13 18.44 14 18.44 15 18.51 16 18.62 17 18.00 18.000 18.000 18.000 18.000 18.13 18.000 18.13 18.000 18.14 18.000 19 18.000 19 18.000 19 18.000 19 18.000 19 18.000 10 18.38 11 18.000 12 18.000 13 18.000 14 18.000 15 18.13 18.000 15.33 14 14</td> <td>anes
8.38
7.66
7.66
7.20
7.10
7.61
7.97
7.97
7.97
7.97
7.97
7.97
7.97
7.97
7.97
7.97
7.97
7.97
7.97
7.97
7.97
7.97
7.97
7.97
7.97
7.97
7.97
7.97
7.97
7.97
7.97
7.97
7.97
7.97
7.97
7.97
7.97
7.97
7.97
7.97
7.97
7.97
7.97
7.97
7.97
7.97
7.97
7.97
7.97
7.97
7.97
7.97
7.97
7.97
7.97
7.97
7.97
7.97
7.97
7.97
7.97
7.97
7.97
7.97
7.97
7.97
7.97
7.97
7.97
7.97
7.97
7.97
7.97
7.97
7.97
7.97
7.97
7.97
7.97
7.97
7.97
7.97
7.97
7.97
7.97
7.97
7.97
7.97
7.97
7.97
7.97
7.97
7.97
7.97
7.97
7.97
7.97
7.97
7.97
7.97
7.97
7.97
7.97
7.97
7.97
7.97
7.97
7.97
7.97
7.97
7.97
7.97
7.97
7.97
7.97
7.97
7.97
7.97
7.97
7.97
7.97
7.97
7.97
7.97
7.97
7.92
7.82
7.82
7.82
7.82
7.82
7.82
7.82
7.82
7.82
7.82
7.82
7.82
7.82
7.82
7.82
7.82
7.82
7.82
7.82
7.82
7.82
7.82
7.82
7.82
7.82
7.82
7.82
7.82
7.82
7.82
7.82
7.82
7.82
7.82
7.82
7.82
7.82
7.82
7.82
7.82
7.82
7.82
7.82
7.82
7.82
7.82
7.82
7.82
7.82
7.82
7.82
7.82
7.82
7.82
7.82
7.82
7.82
7.82
7.82
7.82
7.82
7.82
7.82
7.82
7.82
7.82
7.82
7.82
7.82
7.82
7.82
7.82
7.82
7.82
7.82
7.82
7.82
7.82
7.82
7.82
7.82
7.82
7.82
7.82
7.82
7.82
7.82
7.82
7.82
7.82
7.82
7.82
7.82
7.82
7.82
7.82
7.82
7.82
7.82
7.82
7.82
7.82
7.82
7.82
7.82
7.82
7.82
7.82
7.82
7.82
7.82
7.82
7.82
7.82
7.82
7.82
7.82
7.82
7.82
7.82
7.82
7.82
7.82
7.82
7.82
7.82
7.82
7.82
7.82
7.82
7.82
7.82
7.82
7.82
7.82
7.82
7.82
7.82
7.82
7.82
7.82
7.82
7.82
7.82
7.82
7.82
7.82
7.82
7.82
7.82
7.82
7.82
7.82
7.82
7.82
7.82
7.82
7.82
7.82
7.82
7.82
7.82
7.82
7.82
7.82
7.82
7.82
7.82
7.82
7.82
7.82
7.82
7.82
7.82
7.82
7.82
7.82
7.82
7.82
7.82
7.82
7.82
7.82
7.82
7.82
7.82
7.82
7.82
7.82
7.82
7.82
7.82
7.82
7.82
7.82
7.82
7.82
7.82
7.82
7.82
7.82
7.82
7.82
7.82
7.82
7.82
7.82
7.82
7.82
7.82
7.82
7.82
7.82
7.82</td> <td>0.63
0.64
0.65
0.67
0.66
0.63
0.63
0.63
0.63
0.63
0.63
0.63</td> <td>81.0
80.0
79.0
79.0
78.0
78.0
78.0
80.0
80.0
80.0
80.0
80</td> <td>BA:
35.2
35.3
35.5
35.1
35.2
35.1
34.9
34.8
34.8
34.8
34.8
34.8
34.8
34.8
34.8
34.8
34.8
34.8
34.8
34.7
34.6
34.9
34.7
34.6
34.9
34.7
34.7
34.7
34.7
34.7
34.7
34.7
34.7
34.7
34.7
34.7
34.7
34.7
34.7
34.7
34.7
34.7
34.7
34.7
34.7
34.7
34.7
34.7
34.7
34.7
34.7
34.8
34.8
34.8
34.8
34.8
34.8
34.8
34.8
34.8
34.8
34.8
34.8
34.8
34.8
34.8
34.8
34.8
34.8
34.8
34.8
34.8
34.8
34.8
34.8
34.8
34.8
34.8
34.8
34.8
34.8
34.8
34.8
34.8
34.8
34.8
34.8
34.8
34.8
34.8
34.8
34.8
34.8
34.8
34.8
34.8
34.8
34.8
34.8
34.8
34.8
34.8
34.8
34.8
34.8
34.8
34.8
34.8
34.8
34.8
34.8
34.8
34.8
34.8
34.8
34.7
34.7
34.7
34.7
34.7
34.7
34.7
34.7
34.7
34.7
34.7
34.7
34.7
34.7
34.7
34.7
34.7
34.7
34.7
34.7
34.7
34.7
34.7
34.7
34.7
34.7
34.7
34.7
34.7
34.7
34.7
34.7
34.7
34.7
34.7
34.7
34.7
34.7
34.7
34.7
34.7
34.7
34.7
34.7
34.7
34.8
12
33.0
14
34.7
34.8
34.7
34.8
34.8
34.8
34.7
34.8
34.8
34.8
34.8
34.8
34.8
34.8
34.8
34.8
34.8
34.8
34.7
34.8
34.8
34.8
34.7
34.8
34.7
34.8
34.7
34.8
34.7
34.8
34.7
34.8
34.7
34.8
34.7
34.8
34.7
34.8
34.7
34.8
34.7
34.8
34.7
34.8
34.7
34.8
34.7
34.8
34.7
34.8
34.7
34.8
34.7
34.8
34.7
34.8
34.7
34.8
34.7
34.8
34.7
34.8
34.7
34.8
34.7
34.8
34.7
34.8
34.7
34.8
34.7
34.8
34.7
34.8
34.7
34.8
34.7
34.8
34.7
34.8
34.7
34.8
34.7
34.8
34.7
34.8
34.7
34.8
34.7
34.8
34.7
34.8
34.7
34.7
34.8
34.7
34.8
34.7
34.7
34.8
34.7
34.7
34.8
34.7
34.8
34.7
34.8
34.7
34.8
34.8
34.8
34.8
34.8
34.8
34.8
34.8
34.8
34.8
34.8
34.8
34.8
34.8
34.8
34.8
34.8
34.8
34.8
34.8
34.8
34.8
34.8
34.8
34.8
34.8
34.8
34.8
34.8
34.8
34.8
34.8
34.8
34.8
34.8
34.8
34.8
34.8
34.8
34.8
34.8
34.8
34.8
34.8
34.8
34.8
34.8
34.8
34.8
34.8
34.8
34.8
34.8
34.8
34.8
34.8
34.8
34.8
34.8
34.8
34.8
34.8
34.8
34.8
34.8
34.8
34.8
34.8
34.8</td>
<td>SELINE
30.1
30.2
30.1
30.2
30.1
30.1
30.1
30.1
30.2
30.2
30.2
30.2
30.2
30.2
30.2
30.2
30.2
30.3
30.2
30.3
30.2
30.3
30.2
30.2
30.2
30.2
30.2
30.2
30.2
30.2
30.2
30.2
30.2
30.2
30.2
30.2
30.2
30.2
30.2
30.2
30.2
30.2
30.2
30.2
30.2
30.2
30.2
30.2
30.2
30.2
30.2
30.2
30.2
30.2
30.2
30.2
30.2
30.2
30.2
30.2
30.2
30.2
30.2
30.2
30.2
30.2
30.2
30.2
30.2
30.2
30.2
30.2
30.2
30.2
30.2
30.2
30.2
30.2
30.2
30.2
30.2
30.2
30.2
30.2
30.2
30.2
30.2
30.2
30.2
30.2
30.2
30.2
30.2
30.2
30.2
30.2
30.2
30.2
30.2
30.2
30.2
30.2
30.2
30.2
30.2
30.2
30.2
30.2
30.2
30.2
30.2
30.2
30.2
30.2
30.2
30.2
30.2
30.2
30.2
30.2
30.2
30.2
30.2
30.2
30.2
30.2
30.2
30.2
30.2
30.2
30.2
30.2
30.2
30.2
30.2
30.2
30.2
30.2
30.2
30.2
30.2
30.2
30.2
30.2
30.2
30.2
30.2
30.2
30.2
30.2
30.2
30.2
30.2
30.2
30.2
30.2
30.2
30.2
30.2
30.2
30.2
30.2
30.2
30.2
30.2
30.2
30.2
30.2
30.2
30.2
30.2
30.2
30.2
30.2
30.2
30.2
30.2
30.2
30.2
30.2
30.2
30.2
30.2
30.2
30.2
30.2
30.2
30.2
30.2
30.2
30.2
30.2
30.2
30.2
30.2
30.2
30.2
30.2
30.2
30.2
30.2
30.2
30.2
30.2
30.2
30.2
30.2
30.2
30.2
30.2
30.2
30.2
30.2
30.2
30.2
30.2
30.2
30.2
30.2
30.2
30.2
30.2
30.2
30.2
30.2
30.2
30.2
30.2
30.2
30.2
30.2
30.2
30.2
30.2
30.2
30.2
30.2
30.2
30.2
30.2
30.2
30.2
30.2
30.2
30.2
30.2
30.2
30.2
30.2
30.2
30.2
30.2
30.2
30.2
30.2
30.2
30.2
30.2
30.2
30.2
30.2
30.2
30.2
30.2
30.2
30.2
30.2
30.2
30.2
30.2
30.2
30.2
30.2
30.2
30.2
30.2
30.2
30.2
30.2
30.2
30.2
30.2
30.2
30.2
30.2
30.2
30.2
30.2
30.2
30.2
30.2
30.2
30.2
30.2
30.2
30.2
30.2
30.2
30.2
30.2
30.2
30.2
30.2
30.2
30.2
30.2
30.2
30.2
30.2
30.2
30.2
30.2
30.2
30.2
30.2
30.2
30.2
30.2
30.2
30.2
30.2
30.2
30.2
30.2
30.2
30.2
30.2
30.2
30.2
30.2
30.2
30.2
30.2
30.2
30.2
30.2
30.2
30.2
30.2
30.2</td> <td>29.3
29.4
29.5
29.2
29.3
29.4
29.2
29.2
29.2
29.2
29.2
29.2
29.2</td> <td>25.0
25.1
25.0
24.8
24.8
24.9
24.7
24.7
24.7
24.7
24.7
24.7
24.7
25.0
25.0
25.0
25.0
25.0
25.0
25.0
25.0</td> <td>178 192 188 200 190 200 200 212 200 212 195 211 181 199 181 199 180 198 180 199 180 199 180 199 180 199 180 199 180 199 180 199 180 199 180 199 180 199 180 199 180 199 180 199 180 199 180 199 180 199 180 197 161 170</td> <td>154
155
165
177
188
173
173
160
160
155
155
155
155
155
155
155
155
155
15</td> <td>180
190
192
202
203
198
183
185
184
182
182
182
182
182
182
182
182</td> <td>7.1
7.0
7.0
7.0
7.0
7.1
7.1
7.0
7.1
7.1
7.0
7.1
7.0
7.1
7.0
5.9
5.5
5.5
5.5
5.5
5.5
5.5
5.5
5.5
5.5</td> <td>88.2
88.3
88.1
88.3
88.4
88.3
88.4
88.2
88.0
88.0
88.0
88.0
88.0
88.0
88.0
88.4
88.2
88.3
88.4
88.3
88.4
88.3
88.4
88.3
88.4
88.3
88.4
88.3
88.4
88.3
88.4
88.3
88.4
88.3
88.4
88.3
88.4
88.3
88.4
88.3
88.4
88.3
88.4
88.3
88.4
88.4
88.4
88.4
88.4
88.4
88.4
88.4
88.4
88.4
88.4
88.4
88.4
88.4
88.4
88.4
88.4
88.4
88.4
88.4
88.4
88.4
88.4
88.4
88.4
88.4
88.4
88.4
88.4
88.4
88.4
88.4
88.4
88.4
88.4
88.4
88.4
88.4
88.4
88.4
88.4
88.4
88.4
88.4
88.4
88.4
88.4
88.4
88.4
88.4
88.4
88.4
88.4
88.4
88.4
88.4
88.4
88.4
88.4
88.4
88.4
88.4
88.4
88.4
88.4
88.4
88.4
88.4
88.4
88.4
88.4
88.4
88.4
88.4
88.4
88.4
88.4
88.4
88.4
88.4
88.4
88.4
88.4
88.4
88.4
88.4
88.4
88.4
88.4
88.4
88.4
88.4
88.4
88.4
88.4
88.4
88.4
88.4
88.4
88.4
88.4
88.4
88.4
88.4
88.4
88.4
88.4
88.4
88.4
88.4
88.4
88.4
88.4
88.4
88.4
88.4
88.4
88.4
88.4
88.4
88.4
88.4
88.4
88.4
88.4
88.4
88.4
88.4
88.4
88.4
88.4
88.4
88.4
88.4
88.4
88.4
88.4
88.4
88.4
88.4
88.4
88.4
88.4
88.4
88.4
88.4
88.4
88.4
88.4
88.4
88.4
88.4
88.4
88.4
88.4
88.4
88.4
88.4
88.4
88.4
88.4
88.4
88.4
88.4
88.4
88.4
88.4
88.4
88.4
88.4
88.4
88.4
88.4
88.4
88.4
88.4
88.4
88.4
88.4
88.4
88.4
88.4
88.4
88.4
88.4
88.4
88.4
88.4
88.4
88.4
88.4
88.4
88.4
88.4
88.4
88.4
88.4
88.4
88.4
88.4
88.4
88.4
88.4
88.4
88.4
88.4
88.4
88.4
88.4
88.4
88.4
88.4
88.4
88.4
88.4
88.4
88.4
88.4
88.4
88.4
88.4
88.4
88.4
88.4
88.4
88.4
88.4
88.4
88.4
88.4
88.4
88.4
88.4
88.4
88.4
88.4
88.4
88.4
88.4
88.4
88.4
88.4
88.4
88.4
88.4
88.4
88.4
88.4
88.4
88.4
88.4
88.4
88.4
88.4
88.4
88.4
88.4
88.4
88.4
88.4
88.4
88.4
88.4
88.4
88.4
88.4
88.4
88.4
88.4
88.4
88.4
88.4
88.4
88.4
88.4
88.4
88.4
88.4
88.4
88.4
88.4
88.4
88.4
88.4
88.4
88.4
88.4
88.4
88.4
88.4
88.4
88.4
88.4
88.4
88.4
88.4
88.4</td> <td>20.21
20.31
20.34
20.54
20.50
20.25
20.22
20.23
20.23
20.33
20.71
21.44
20.73
20.71
20.53
20.71
20.73
20.73
20.90
20.73
20.68
20.68
20.68
20.68</td> <td>32.94
34.50
34.27
34.48
34.65
34.78
34.78
34.72
35.73
34.72
35.73
33.95
34.00
33.95
34.00
34.08
34.16
34.08
34.10
34.10
33.72
34.02
23.76</td>
<td>69.00
71.00
71.70
72.00
72.40
72.40
70.80
70.80
70.80
70.00
70.00
70.00
70.00
70.00
70.00
70.00
70.00
70.00
70.00
70.00
70.00
70.00
70.00
70.00
70.00
70.00
70.00
70.00
70.00
70.00
70.00
70.00
70.00
70.00
70.00
70.00
70.00
70.00
70.00
70.00
70.00
70.00
70.00
70.00
70.00
70.00
70.00
70.00
70.00
70.00
70.00
70.00
70.00
70.00
70.00
70.00
70.00
70.00
70.00
70.00
70.00
70.00
70.00
70.00
70.00
70.00
70.00
70.00
70.00
70.00
70.00
70.00
70.00
70.00
70.00
70.00
70.00
70.00
70.00
70.00
70.00
70.00
70.00
70.00
70.00
70.00
70.00
70.00
70.00
70.00
70.00
70.00
70.00
70.00
70.00
70.00
70.00
70.00
70.00
70.00
70.00
70.00
70.00
70.00
70.00
70.00
70.00
70.00
70.00
70.00
70.00
70.00
70.00
70.00
70.00
70.00
70.00
70.00
70.00
70.00
70.00
70.00
70.00
70.00
70.00
70.00
70.00
70.00
70.00
70.00
70.00
70.00
70.00
70.00
70.00
70.00
70.00
70.00
70.00
70.00
70.00
70.00
70.00
70.00
70.00
70.00
70.00
70.00
70.00
70.00
70.00
70.00
70.00
70.00
70.00
70.00
70.00
70.00
70.00
70.00
70.00
70.00
70.00
70.00
70.00
70.00
70.00
70.00
70.00
70.00
70.00
70.00
70.00
70.00
70.00
70.00
70.00
70.00
70.00
70.00
70.00
70.00
70.00
70.00
70.00
70.00
70.00
70.00
70.00
70.00
70.00
70.00
70.00
70.00
70.00
70.00
70.00
70.00
70.00
70.00
70.00
70.00
70.00
70.00
70.00
70.00
70.00
70.00
70.00
70.00
70.00
70.00
70.00
70.00
70.00
70.00
70.00
70.00
70.00
70.00
70.00
70.00
70.00
70.00
70.00
70.00
70.00
70.00
70.00
70.00
70.00
70.00
70.00
70.00
70.00
70.00
70.00
70.00
70.00
70.00
70.00
70.00
70.00
70.00
70.00
70.00
70.00
70.00
70.00
70.00
70.00
70.00
70.00
70.00
70.00
70.00
70.00
70.00
70.00
70.00
70.00
70.00
70.00
70.00
70.00
70.00
70.00
70.00
70.00
70.00
70.00
70.00
70.00
70.00
70.00
70.00
70.00
70.00
70.00
70.00
70.00
70.00
70.00
70.00
70.00
70.00
70.00
70.00
70.00
70.00
70.00
70.00
70.00
70.00
70.00
70.00
70.00
70.00
70.00
70.00
70.00
70.00
70.00
70.00
70.00
70.00
70.00
70.00
70.00
70.00
70.00
70.00
70.00
70.00
70.00
70.00
70.00
70.00
70.00
70.00
70.00
70.00
70.00
70.00
70.00
70.00
70.00
70.00
70.00
70.00
70.00
70.00
70.00
70.00
70.00
70.00
70.00
70.00
70.00
70.00
70.000</td> <td>16.30
14.90
14.90
14.90
14.00
13.80
15.50
15.50
15.50
15.50
15.50
15.50
15.50
15.50
15.50
15.20
15.30
15.30
8.30</td> <td>86.8
86.7
86.4
86.6
86.7
86.5
86.5
86.9
86.6
86.6
86.6
86.6
86.6
86.5
86.4
86.4
86.4
86.4
86.5
86.6
86.5
86.6
86.6
86.6
86.6
86.6</td> <td>19.41
19.23
19.25
20.25
20.25
20.25
20.29
20.02
18.91
19.36
18.90
19.28
18.90
19.28
18.90
19.28
18.90
19.28
18.74
18.74
20.15
18.93
18.54
18.55
18.95
18.95
18.76
19.44</td> <td>12.45
12.64
12.85
12.84
13.15
13.03
12.45
12.53
12.46
12.44
12.40
12.43
12.40
12.43
12.40
12.41
12.39
12.35
12.37
12.41
12.39
12.35
12.35
12.35
12.35
12.35
12.35
12.41
12.35
12.35
12.45
12.45
12.45
12.45
12.45
12.45
12.45
12.45
12.45
12.45
12.45
12.45
12.45
12.45
12.45
12.45
12.45
12.45
12.45
12.45
12.45
12.45
12.45
12.45
12.45
12.45
12.45
12.45
12.45
12.45
12.45
12.45
12.45
12.45
12.45
12.45
12.45
12.45
12.45
12.45
12.45
12.45
12.45
12.45
12.45
12.45
12.45
12.45
12.45
12.45
12.45
12.45
12.45
12.45
12.45
12.45
12.45
12.45
12.45
12.45
12.45
12.45
12.45
12.45
12.45
12.45
12.45
12.45
12.45
12.45
12.45
12.45
12.45
12.45
12.45
12.45
12.45
12.45
12.45
12.45
12.45
12.45
12.45
12.45
12.45
12.45
12.45
12.45
12.45
12.45
12.45
12.45
12.45
12.45
12.45
12.45
12.45
12.45
12.45
12.45
12.45
12.45
12.45
12.45
12.45
12.45
12.45
12.45
12.45
12.45
12.45
12.45
12.45
12.45
12.45
12.45
12.45
12.45
12.45
12.45
12.45
12.45
12.45
12.45
12.45
12.45
12.45
12.45
12.45
12.45
12.45
12.45
12.45
12.45
12.45
12.45
12.45
12.45
12.45
12.45
12.45
12.45
12.45
12.45
12.45
12.45
12.45
12.45
12.45
12.45
12.45
12.45
12.45
12.45
12.45
12.45
12.45
12.45
12.45
12.45
12.45
12.45
12.45
12.45
12.45
12.45
12.45
12.45
12.45
12.45
12.45
12.45
12.45
12.45
12.45
12.45
12.45
12.45
12.45
12.45
12.45
12.45
12.45
12.45
12.45
12.45
12.45
12.45
12.45
12.45
12.45
12.45
12.45
12.45
12.45
12.45
12.45
12.45
12.45
12.45
12.45
12.45
12.45
12.45
12.45
12.45
12.45
12.45
12.45
12.45
12.45
12.45
12.45
12.45
12.45
12.45
12.45
12.45
12.45
12.45
12.45
12.45
12.45
12.45
12.45
12.45
12.45
12.45
12.45
12.45
12.45
12.45
12.45
12.45
12.45
12.45
12.45
12.45
12.45
12.45
12.45
12.45
12.45
12.45
12.45
12.45
12.45
12.45
12.45
12.45
12.45
12.45
12.45
12.45
12.45
12.45
12.45
12.45
12.45
12.45
12.45
12.45
12.45
12.45
12.45
12.45
12.45
12.45
12.45
12.45
12.45
12.45
12.45
12.45
12.45
12.45
12.45
12.45
12.45
12.45
12.45
12.45
12.45
12.45
12.45
12.45
12.45
12.45
12.45
12.45
12.45
12.45
12.45
12.45
12.45
12.45
12.45
12.45
12.45
12.45
12.45
12.45
12.45
12.45
12.45
12.45
12.45
12.45
12.45
12.45
12.45</td> <td>3.07
2.474
2.748
2.483
3.135
2.889
3.18
2.918
3.132
3.106
3.111
3.084
2.984
3.125
3.112
3.193
2.934
3.06
3.857
3.915
3.838
2.896</td>
<td>0.782
0.785
0.785
0.778
0.778
0.778
0.778
0.778
0.778
0.788
0.788
0.788
0.788
0.788
0.788
0.788
0.788
0.788
0.782
0.788
0.778
0.778
0.778
0.778
0.778
0.778
0.778
0.778
0.778
0.778
0.778
0.778
0.778
0.778
0.778
0.778
0.778
0.778
0.778
0.778
0.778
0.778
0.778
0.778
0.778
0.778
0.778
0.778
0.778
0.778
0.778
0.778
0.778
0.778
0.778
0.778
0.778
0.778
0.778
0.778
0.778
0.778
0.778
0.778
0.778
0.778
0.778
0.778
0.778
0.778
0.778
0.778
0.778
0.778
0.778
0.778
0.778
0.778
0.778
0.778
0.778
0.778
0.778
0.778
0.778
0.778
0.778
0.778
0.778
0.778
0.778
0.778
0.778
0.778
0.778
0.778
0.778
0.778
0.778
0.778
0.778
0.778
0.778
0.778
0.778
0.778
0.778
0.778
0.778
0.778
0.778
0.778
0.778
0.778
0.778
0.778
0.778
0.778
0.778
0.778
0.778
0.778
0.778
0.778
0.778
0.778
0.778
0.778
0.778
0.778
0.778
0.778
0.778
0.778
0.778
0.778
0.778
0.778
0.778
0.778
0.778
0.778
0.778
0.778
0.778
0.778
0.778
0.778
0.778
0.778
0.778
0.778
0.778
0.778
0.778
0.778
0.778
0.778
0.778
0.778
0.778
0.778
0.778
0.778
0.778
0.778
0.778
0.778
0.778
0.778
0.778
0.778
0.778
0.778
0.778
0.778
0.778
0.778
0.778
0.778
0.778
0.778
0.778
0.778
0.778
0.778
0.778
0.778
0.778
0.778
0.778
0.778
0.778
0.778
0.778
0.778
0.778
0.778
0.778
0.778
0.778
0.778
0.778
0.778
0.778
0.778
0.778
0.778
0.778
0.778
0.778
0.778
0.778
0.778
0.778
0.778
0.778
0.778
0.778
0.778
0.778
0.778
0.778
0.778
0.778
0.778
0.778
0.778
0.778
0.778
0.778
0.778
0.778
0.778
0.778
0.778
0.778
0.778
0.778
0.778
0.778
0.778
0.778
0.778
0.778
0.778
0.778
0.778
0.778
0.778
0.778
0.778
0.7780
0.7780
0.7780
0.7780
0.7780
0.7780
0.7780
0.7780
0.7780
0.7780
0.7780
0.7780
0.7780
0.7780
0.7780
0.7780
0.7780
0.7780
0.7780
0.7780
0.7780
0.7780000000000</td> <td>$\begin{array}{c} 2\\ 2\\ 1.3\\ 2\\ 1.1\\ 3\\ 3\\ 3\\ 3\\ 3\\ 3\\ 3\\ 3\\ 3\\ 3\\ 3\\ 3\\ 3\\$</td> <td>30 100 30 100</td> <td>.1 2 .3 1 .6 1 .7 1 .9 2 .1 2 .2 2 .2 2 .2 2 .2 2 .2 2 .1 2 .2 2 .2 2 .2 .2 .2 .2 .2 .2 .2 .2 .2 .2 .2 .2 .2 .2 .2 .2 .2 .2 .2 .2 .2 .2 .2 .2 .2 .2 .2 .2 .1 .3 .1 .3 .1 .3 .1 .3 .9 .1</td> <td>5</td>

 | PA 1 Membr PA 1 Membr 8 17.74 8 17.74 8 17.74 11 18.44 12 18.44 13 18.44 14 18.44 15 18.51 16 18.62 17 18.00 18.000 18.000 18.000 18.000 18.13 18.000 18.13 18.000 18.14 18.000 19 18.000 19 18.000 19 18.000 19 18.000 19 18.000 10 18.38 11 18.000 12 18.000 13 18.000 14 18.000 15 18.13 18.000 15.33 14 14

 | anes
8.38
7.66
7.66
7.20
7.10
7.61
7.97
7.97
7.97
7.97
7.97
7.97
7.97
7.97
7.97
7.97
7.97
7.97
7.97
7.97
7.97
7.97
7.97
7.97
7.97
7.97
7.97
7.97
7.97
7.97
7.97
7.97
7.97
7.97
7.97
7.97
7.97
7.97
7.97
7.97
7.97
7.97
7.97
7.97
7.97
7.97
7.97
7.97
7.97
7.97
7.97
7.97
7.97
7.97
7.97
7.97
7.97
7.97
7.97
7.97
7.97
7.97
7.97
7.97
7.97
7.97
7.97
7.97
7.97
7.97
7.97
7.97
7.97
7.97
7.97
7.97
7.97
7.97
7.97
7.97
7.97
7.97
7.97
7.97
7.97
7.97
7.97
7.97
7.97
7.97
7.97
7.97
7.97
7.97
7.97
7.97
7.97
7.97
7.97
7.97
7.97
7.97
7.97
7.97
7.97
7.97
7.97
7.97
7.97
7.97
7.97
7.97
7.97
7.97
7.97
7.97
7.97
7.97
7.97
7.97
7.97
7.97
7.97
7.97
7.97
7.92
7.82
7.82
7.82
7.82
7.82
7.82
7.82
7.82
7.82
7.82
7.82
7.82
7.82
7.82
7.82
7.82
7.82
7.82
7.82
7.82
7.82
7.82
7.82
7.82
7.82
7.82
7.82
7.82
7.82
7.82
7.82
7.82
7.82
7.82
7.82
7.82
7.82
7.82
7.82
7.82
7.82
7.82
7.82
7.82
7.82
7.82
7.82
7.82
7.82
7.82
7.82
7.82
7.82
7.82
7.82
7.82
7.82
7.82
7.82
7.82
7.82
7.82
7.82
7.82
7.82
7.82
7.82
7.82
7.82
7.82
7.82
7.82
7.82
7.82
7.82
7.82
7.82
7.82
7.82
7.82
7.82
7.82
7.82
7.82
7.82
7.82
7.82
7.82
7.82
7.82
7.82
7.82
7.82
7.82
7.82
7.82
7.82
7.82
7.82
7.82
7.82
7.82
7.82
7.82
7.82
7.82
7.82
7.82
7.82
7.82
7.82
7.82
7.82
7.82
7.82
7.82
7.82
7.82
7.82
7.82
7.82
7.82
7.82
7.82
7.82
7.82
7.82
7.82
7.82
7.82
7.82
7.82
7.82
7.82
7.82
7.82
7.82
7.82
7.82
7.82
7.82
7.82
7.82
7.82
7.82
7.82
7.82
7.82
7.82
7.82
7.82
7.82
7.82
7.82
7.82
7.82
7.82
7.82
7.82
7.82
7.82
7.82
7.82
7.82
7.82
7.82
7.82
7.82
7.82
7.82
7.82
7.82
7.82
7.82
7.82
7.82
7.82
7.82
7.82
7.82
7.82
7.82
7.82
7.82
7.82
7.82
7.82
7.82
7.82
7.82
7.82
7.82
7.82
7.82
7.82
7.82
7.82
7.82
7.82
7.82
7.82
7.82
7.82
7.82
7.82
7.82
7.82
7.82
7.82
7.82
7.82
7.82
7.82
7.82 | 0.63
0.64
0.65
0.67
0.66
0.63
0.63
0.63
0.63
0.63
0.63
0.63 | 81.0
80.0
79.0
79.0
78.0
78.0
78.0
80.0
80.0
80.0
80.0
80 |
BA:
35.2
35.3
35.5
35.1
35.2
35.1
34.9
34.8
34.8
34.8
34.8
34.8
34.8
34.8
34.8
34.8
34.8
34.8
34.8
34.7
34.6
34.9
34.7
34.6
34.9
34.7
34.7
34.7
34.7
34.7
34.7
34.7
34.7
34.7
34.7
34.7
34.7
34.7
34.7
34.7
34.7
34.7
34.7
34.7
34.7
34.7
34.7
34.7
34.7
34.7
34.7
34.8
34.8
34.8
34.8
34.8
34.8
34.8
34.8
34.8
34.8
34.8
34.8
34.8
34.8
34.8
34.8
34.8
34.8
34.8
34.8
34.8
34.8
34.8
34.8
34.8
34.8
34.8
34.8
34.8
34.8
34.8
34.8
34.8
34.8
34.8
34.8
34.8
34.8
34.8
34.8
34.8
34.8
34.8
34.8
34.8
34.8
34.8
34.8
34.8
34.8
34.8
34.8
34.8
34.8
34.8
34.8
34.8
34.8
34.8
34.8
34.8
34.8
34.8
34.8
34.7
34.7
34.7
34.7
34.7
34.7
34.7
34.7
34.7
34.7
34.7
34.7
34.7
34.7
34.7
34.7
34.7
34.7
34.7
34.7
34.7
34.7
34.7
34.7
34.7
34.7
34.7
34.7
34.7
34.7
34.7
34.7
34.7
34.7
34.7
34.7
34.7
34.7
34.7
34.7
34.7
34.7
34.7
34.7
34.7
34.8
12
33.0
14
34.7
34.8
34.7
34.8
34.8
34.8
34.7
34.8
34.8
34.8
34.8
34.8
34.8
34.8
34.8
34.8
34.8
34.8
34.7
34.8
34.8
34.8
34.7
34.8
34.7
34.8
34.7
34.8
34.7
34.8
34.7
34.8
34.7
34.8
34.7
34.8
34.7
34.8
34.7
34.8
34.7
34.8
34.7
34.8
34.7
34.8
34.7
34.8
34.7
34.8
34.7
34.8
34.7
34.8
34.7
34.8
34.7
34.8
34.7
34.8
34.7
34.8
34.7
34.8
34.7
34.8
34.7
34.8
34.7
34.8
34.7
34.8
34.7
34.8
34.7
34.8
34.7
34.8
34.7
34.8
34.7
34.8
34.7
34.8
34.7
34.8
34.7
34.8
34.7
34.8
34.7
34.8
34.7
34.7
34.8
34.7
34.8
34.7
34.7
34.8
34.7
34.7
34.8
34.7
34.8
34.7
34.8
34.7
34.8
34.8
34.8
34.8
34.8
34.8
34.8
34.8
34.8
34.8
34.8
34.8
34.8
34.8
34.8
34.8
34.8
34.8
34.8
34.8
34.8
34.8
34.8
34.8
34.8
34.8
34.8
34.8
34.8
34.8
34.8
34.8
34.8
34.8
34.8
34.8
34.8
34.8
34.8
34.8
34.8
34.8
34.8
34.8
34.8
34.8
34.8
34.8
34.8
34.8
34.8
34.8
34.8
34.8
34.8
34.8
34.8
34.8
34.8
34.8
34.8
34.8
34.8
34.8
34.8
34.8
34.8
34.8
34.8 | SELINE
30.1
30.2
30.1
30.2
30.1
30.1
30.1
30.1
30.2
30.2
30.2
30.2
30.2
30.2
30.2
30.2
30.2
30.3
30.2
30.3
30.2
30.3
30.2
30.2
30.2
30.2
30.2
30.2
30.2
30.2
30.2
30.2
30.2
30.2
30.2
30.2
30.2
30.2
30.2
30.2
30.2
30.2
30.2
30.2
30.2
30.2
30.2
30.2
30.2
30.2
30.2
30.2
30.2
30.2
30.2
30.2
30.2
30.2
30.2
30.2
30.2
30.2
30.2
30.2
30.2
30.2
30.2
30.2
30.2
30.2
30.2
30.2
30.2
30.2
30.2
30.2
30.2
30.2
30.2
30.2
30.2
30.2
30.2
30.2
30.2
30.2
30.2
30.2
30.2
30.2
30.2
30.2
30.2
30.2
30.2
30.2
30.2
30.2
30.2
30.2
30.2
30.2
30.2
30.2
30.2
30.2
30.2
30.2
30.2
30.2
30.2
30.2
30.2
30.2
30.2
30.2
30.2
30.2
30.2
30.2
30.2
30.2
30.2
30.2
30.2
30.2
30.2
30.2
30.2
30.2
30.2
30.2
30.2
30.2
30.2
30.2
30.2
30.2
30.2
30.2
30.2
30.2
30.2
30.2
30.2
30.2
30.2
30.2
30.2
30.2
30.2
30.2
30.2
30.2
30.2
30.2
30.2
30.2
30.2
30.2
30.2
30.2
30.2
30.2
30.2
30.2
30.2
30.2
30.2
30.2
30.2
30.2
30.2
30.2
30.2
30.2
30.2
30.2
30.2
30.2
30.2
30.2
30.2
30.2
30.2
30.2
30.2
30.2
30.2
30.2
30.2
30.2
30.2
30.2
30.2
30.2
30.2
30.2
30.2
30.2
30.2
30.2
30.2
30.2
30.2
30.2
30.2
30.2
30.2
30.2
30.2
30.2
30.2
30.2
30.2
30.2
30.2
30.2
30.2
30.2
30.2
30.2
30.2
30.2
30.2
30.2
30.2
30.2
30.2
30.2
30.2
30.2
30.2
30.2
30.2
30.2
30.2
30.2
30.2
30.2
30.2
30.2
30.2
30.2
30.2
30.2
30.2
30.2
30.2
30.2
30.2
30.2
30.2
30.2
30.2
30.2
30.2
30.2
30.2
30.2
30.2
30.2
30.2
30.2
30.2
30.2
30.2
30.2
30.2
30.2
30.2
30.2
30.2
30.2
30.2
30.2
30.2
30.2
30.2
30.2
30.2
30.2
30.2
30.2
30.2
30.2
30.2
30.2
30.2
30.2
30.2
30.2
30.2
30.2
30.2
30.2
30.2
30.2
30.2
30.2
30.2
30.2
30.2
30.2
30.2
30.2
30.2
30.2
30.2
30.2
30.2
30.2
30.2
30.2
30.2
30.2
30.2
30.2
30.2
30.2
30.2
30.2
30.2
30.2
30.2
30.2
30.2
30.2
30.2
30.2
30.2
30.2
30.2
30.2
30.2
30.2
30.2
30.2
30.2
30.2 | 29.3
29.4
29.5
29.2
29.3
29.4
29.2
29.2
29.2
29.2
29.2
29.2
29.2 | 25.0
25.1
25.0
24.8
24.8
24.9
24.7
24.7
24.7
24.7
24.7
24.7
24.7
25.0
25.0
25.0
25.0
25.0
25.0
25.0
25.0 | 178 192 188 200 190 200 200 212 200 212 195 211 181 199 181 199 180 198 180 199 180 199 180 199 180 199 180 199 180 199 180 199 180 199 180 199 180 199 180 199 180 199 180 199 180 199 180 199 180 199 180 197 161 170 | 154
155
165
177
188
173
173
160
160
155
155
155
155
155
155
155
155
155
15 | 180
190
192
202
203
198
183
185
184
182
182
182
182
182
182
182
182 | 7.1
7.0
7.0
7.0
7.0
7.1
7.1
7.0
7.1
7.1
7.0
7.1
7.0
7.1
7.0
5.9
5.5
5.5
5.5
5.5
5.5
5.5
5.5
5.5
5.5 |
88.2
88.3
88.1
88.3
88.4
88.3
88.4
88.2
88.0
88.0
88.0
88.0
88.0
88.0
88.0
88.4
88.2
88.3
88.4
88.3
88.4
88.3
88.4
88.3
88.4
88.3
88.4
88.3
88.4
88.3
88.4
88.3
88.4
88.3
88.4
88.3
88.4
88.3
88.4
88.3
88.4
88.3
88.4
88.3
88.4
88.4
88.4
88.4
88.4
88.4
88.4
88.4
88.4
88.4
88.4
88.4
88.4
88.4
88.4
88.4
88.4
88.4
88.4
88.4
88.4
88.4
88.4
88.4
88.4
88.4
88.4
88.4
88.4
88.4
88.4
88.4
88.4
88.4
88.4
88.4
88.4
88.4
88.4
88.4
88.4
88.4
88.4
88.4
88.4
88.4
88.4
88.4
88.4
88.4
88.4
88.4
88.4
88.4
88.4
88.4
88.4
88.4
88.4
88.4
88.4
88.4
88.4
88.4
88.4
88.4
88.4
88.4
88.4
88.4
88.4
88.4
88.4
88.4
88.4
88.4
88.4
88.4
88.4
88.4
88.4
88.4
88.4
88.4
88.4
88.4
88.4
88.4
88.4
88.4
88.4
88.4
88.4
88.4
88.4
88.4
88.4
88.4
88.4
88.4
88.4
88.4
88.4
88.4
88.4
88.4
88.4
88.4
88.4
88.4
88.4
88.4
88.4
88.4
88.4
88.4
88.4
88.4
88.4
88.4
88.4
88.4
88.4
88.4
88.4
88.4
88.4
88.4
88.4
88.4
88.4
88.4
88.4
88.4
88.4
88.4
88.4
88.4
88.4
88.4
88.4
88.4
88.4
88.4
88.4
88.4
88.4
88.4
88.4
88.4
88.4
88.4
88.4
88.4
88.4
88.4
88.4
88.4
88.4
88.4
88.4
88.4
88.4
88.4
88.4
88.4
88.4
88.4
88.4
88.4
88.4
88.4
88.4
88.4
88.4
88.4
88.4
88.4
88.4
88.4
88.4
88.4
88.4
88.4
88.4
88.4
88.4
88.4
88.4
88.4
88.4
88.4
88.4
88.4
88.4
88.4
88.4
88.4
88.4
88.4
88.4
88.4
88.4
88.4
88.4
88.4
88.4
88.4
88.4
88.4
88.4
88.4
88.4
88.4
88.4
88.4
88.4
88.4
88.4
88.4
88.4
88.4
88.4
88.4
88.4
88.4
88.4
88.4
88.4
88.4
88.4
88.4
88.4
88.4
88.4
88.4
88.4
88.4
88.4
88.4
88.4
88.4
88.4
88.4
88.4
88.4
88.4
88.4
88.4
88.4
88.4
88.4
88.4
88.4
88.4
88.4
88.4
88.4
88.4
88.4
88.4
88.4
88.4
88.4
88.4
88.4
88.4
88.4
88.4
88.4
88.4
88.4
88.4
88.4
88.4
88.4
88.4
88.4
88.4
88.4
88.4
88.4
88.4
88.4
88.4
88.4
88.4
88.4
88.4
88.4
88.4
88.4
88.4
88.4
88.4
88.4
88.4 | 20.21
20.31
20.34
20.54
20.50
20.25
20.22
20.23
20.23
20.33
20.71
21.44
20.73
20.71
20.53
20.71
20.73
20.73
20.90
20.73
20.68
20.68
20.68
20.68 | 32.94
34.50
34.27
34.48
34.65
34.78
34.78
34.72
35.73
34.72
35.73
33.95
34.00
33.95
34.00
34.08
34.16
34.08
34.10
34.10
33.72
34.02
23.76 |
69.00
71.00
71.70
72.00
72.40
72.40
70.80
70.80
70.80
70.00
70.00
70.00
70.00
70.00
70.00
70.00
70.00
70.00
70.00
70.00
70.00
70.00
70.00
70.00
70.00
70.00
70.00
70.00
70.00
70.00
70.00
70.00
70.00
70.00
70.00
70.00
70.00
70.00
70.00
70.00
70.00
70.00
70.00
70.00
70.00
70.00
70.00
70.00
70.00
70.00
70.00
70.00
70.00
70.00
70.00
70.00
70.00
70.00
70.00
70.00
70.00
70.00
70.00
70.00
70.00
70.00
70.00
70.00
70.00
70.00
70.00
70.00
70.00
70.00
70.00
70.00
70.00
70.00
70.00
70.00
70.00
70.00
70.00
70.00
70.00
70.00
70.00
70.00
70.00
70.00
70.00
70.00
70.00
70.00
70.00
70.00
70.00
70.00
70.00
70.00
70.00
70.00
70.00
70.00
70.00
70.00
70.00
70.00
70.00
70.00
70.00
70.00
70.00
70.00
70.00
70.00
70.00
70.00
70.00
70.00
70.00
70.00
70.00
70.00
70.00
70.00
70.00
70.00
70.00
70.00
70.00
70.00
70.00
70.00
70.00
70.00
70.00
70.00
70.00
70.00
70.00
70.00
70.00
70.00
70.00
70.00
70.00
70.00
70.00
70.00
70.00
70.00
70.00
70.00
70.00
70.00
70.00
70.00
70.00
70.00
70.00
70.00
70.00
70.00
70.00
70.00
70.00
70.00
70.00
70.00
70.00
70.00
70.00
70.00
70.00
70.00
70.00
70.00
70.00
70.00
70.00
70.00
70.00
70.00
70.00
70.00
70.00
70.00
70.00
70.00
70.00
70.00
70.00
70.00
70.00
70.00
70.00
70.00
70.00
70.00
70.00
70.00
70.00
70.00
70.00
70.00
70.00
70.00
70.00
70.00
70.00
70.00
70.00
70.00
70.00
70.00
70.00
70.00
70.00
70.00
70.00
70.00
70.00
70.00
70.00
70.00
70.00
70.00
70.00
70.00
70.00
70.00
70.00
70.00
70.00
70.00
70.00
70.00
70.00
70.00
70.00
70.00
70.00
70.00
70.00
70.00
70.00
70.00
70.00
70.00
70.00
70.00
70.00
70.00
70.00
70.00
70.00
70.00
70.00
70.00
70.00
70.00
70.00
70.00
70.00
70.00
70.00
70.00
70.00
70.00
70.00
70.00
70.00
70.00
70.00
70.00
70.00
70.00
70.00
70.00
70.00
70.00
70.00
70.00
70.00
70.00
70.00
70.00
70.00
70.00
70.00
70.00
70.00
70.00
70.00
70.00
70.00
70.00
70.00
70.00
70.00
70.00
70.00
70.00
70.00
70.00
70.00
70.00
70.00
70.00
70.00
70.00
70.00
70.00
70.00
70.00
70.00
70.00
70.00
70.00
70.00
70.00
70.00
70.00
70.00
70.00
70.00
70.00
70.00
70.00
70.00
70.00
70.00
70.00
70.00
70.00
70.00
70.00
70.00
70.00
70.000 | 16.30
14.90
14.90
14.90
14.00
13.80
15.50
15.50
15.50
15.50
15.50
15.50
15.50
15.50
15.50
15.20
15.30
15.30
8.30 | 86.8
86.7
86.4
86.6
86.7
86.5
86.5
86.9
86.6
86.6
86.6
86.6
86.6
86.5
86.4
86.4
86.4
86.4
86.5
86.6
86.5
86.6
86.6
86.6
86.6
86.6 | 19.41
19.23
19.25
20.25
20.25
20.25
20.29
20.02
18.91
19.36
18.90
19.28
18.90
19.28
18.90
19.28
18.90
19.28
18.74
18.74
20.15
18.93
18.54
18.55
18.95
18.95
18.76
19.44 |
12.45
12.64
12.85
12.84
13.15
13.03
12.45
12.53
12.46
12.44
12.40
12.43
12.40
12.43
12.40
12.41
12.39
12.35
12.37
12.41
12.39
12.35
12.35
12.35
12.35
12.35
12.35
12.41
12.35
12.35
12.45
12.45
12.45
12.45
12.45
12.45
12.45
12.45
12.45
12.45
12.45
12.45
12.45
12.45
12.45
12.45
12.45
12.45
12.45
12.45
12.45
12.45
12.45
12.45
12.45
12.45
12.45
12.45
12.45
12.45
12.45
12.45
12.45
12.45
12.45
12.45
12.45
12.45
12.45
12.45
12.45
12.45
12.45
12.45
12.45
12.45
12.45
12.45
12.45
12.45
12.45
12.45
12.45
12.45
12.45
12.45
12.45
12.45
12.45
12.45
12.45
12.45
12.45
12.45
12.45
12.45
12.45
12.45
12.45
12.45
12.45
12.45
12.45
12.45
12.45
12.45
12.45
12.45
12.45
12.45
12.45
12.45
12.45
12.45
12.45
12.45
12.45
12.45
12.45
12.45
12.45
12.45
12.45
12.45
12.45
12.45
12.45
12.45
12.45
12.45
12.45
12.45
12.45
12.45
12.45
12.45
12.45
12.45
12.45
12.45
12.45
12.45
12.45
12.45
12.45
12.45
12.45
12.45
12.45
12.45
12.45
12.45
12.45
12.45
12.45
12.45
12.45
12.45
12.45
12.45
12.45
12.45
12.45
12.45
12.45
12.45
12.45
12.45
12.45
12.45
12.45
12.45
12.45
12.45
12.45
12.45
12.45
12.45
12.45
12.45
12.45
12.45
12.45
12.45
12.45
12.45
12.45
12.45
12.45
12.45
12.45
12.45
12.45
12.45
12.45
12.45
12.45
12.45
12.45
12.45
12.45
12.45
12.45
12.45
12.45
12.45
12.45
12.45
12.45
12.45
12.45
12.45
12.45
12.45
12.45
12.45
12.45
12.45
12.45
12.45
12.45
12.45
12.45
12.45
12.45
12.45
12.45
12.45
12.45
12.45
12.45
12.45
12.45
12.45
12.45
12.45
12.45
12.45
12.45
12.45
12.45
12.45
12.45
12.45
12.45
12.45
12.45
12.45
12.45
12.45
12.45
12.45
12.45
12.45
12.45
12.45
12.45
12.45
12.45
12.45
12.45
12.45
12.45
12.45
12.45
12.45
12.45
12.45
12.45
12.45
12.45
12.45
12.45
12.45
12.45
12.45
12.45
12.45
12.45
12.45
12.45
12.45
12.45
12.45
12.45
12.45
12.45
12.45
12.45
12.45
12.45
12.45
12.45
12.45
12.45
12.45
12.45
12.45
12.45
12.45
12.45
12.45
12.45
12.45
12.45
12.45
12.45
12.45
12.45
12.45
12.45
12.45
12.45
12.45
12.45
12.45
12.45
12.45
12.45
12.45
12.45
12.45
12.45
12.45
12.45
12.45
12.45
12.45
12.45
12.45
12.45
12.45
12.45
12.45
12.45
12.45
12.45
12.45
12.45
12.45
12.45 | 3.07
2.474
2.748
2.483
3.135
2.889
3.18
2.918
3.132
3.106
3.111
3.084
2.984
3.125
3.112
3.193
2.934
3.06
3.857
3.915
3.838
2.896 | 0.782
0.785
0.785
0.778
0.778
0.778
0.778
0.778
0.778
0.788
0.788
0.788
0.788
0.788
0.788
0.788
0.788
0.788
0.782
0.788
0.778
0.778
0.778
0.778
0.778
0.778
0.778
0.778
0.778
0.778
0.778
0.778
0.778
0.778
0.778
0.778
0.778
0.778
0.778
0.778
0.778
0.778
0.778
0.778
0.778
0.778
0.778
0.778
0.778
0.778
0.778
0.778
0.778
0.778
0.778
0.778
0.778
0.778
0.778
0.778
0.778
0.778
0.778
0.778
0.778
0.778
0.778
0.778
0.778
0.778
0.778
0.778
0.778
0.778
0.778
0.778
0.778
0.778
0.778
0.778
0.778
0.778
0.778
0.778
0.778
0.778
0.778
0.778
0.778
0.778
0.778
0.778
0.778
0.778
0.778
0.778
0.778
0.778
0.778
0.778
0.778
0.778
0.778
0.778
0.778
0.778
0.778
0.778
0.778
0.778
0.778
0.778
0.778
0.778
0.778
0.778
0.778
0.778
0.778
0.778
0.778
0.778
0.778
0.778
0.778
0.778
0.778
0.778
0.778
0.778
0.778
0.778
0.778
0.778
0.778
0.778
0.778
0.778
0.778
0.778
0.778
0.778
0.778
0.778
0.778
0.778
0.778
0.778
0.778
0.778
0.778
0.778
0.778
0.778
0.778
0.778
0.778
0.778
0.778
0.778
0.778
0.778
0.778
0.778
0.778
0.778
0.778
0.778
0.778
0.778
0.778
0.778
0.778
0.778
0.778
0.778
0.778
0.778
0.778
0.778
0.778
0.778
0.778
0.778
0.778
0.778
0.778
0.778
0.778
0.778
0.778
0.778
0.778
0.778
0.778
0.778
0.778
0.778
0.778
0.778
0.778
0.778
0.778
0.778
0.778
0.778
0.778
0.778
0.778
0.778
0.778
0.778
0.778
0.778
0.778
0.778
0.778
0.778
0.778
0.778
0.778
0.778
0.778
0.778
0.778
0.778
0.778
0.778
0.778
0.778
0.778
0.778
0.778
0.778
0.778
0.778
0.778
0.778
0.778
0.778
0.778
0.778
0.778
0.778
0.778
0.778
0.778
0.778
0.778
0.778
0.778
0.778
0.7780
0.7780
0.7780
0.7780
0.7780
0.7780
0.7780
0.7780
0.7780
0.7780
0.7780
0.7780
0.7780
0.7780
0.7780
0.7780
0.7780
0.7780
0.7780
0.7780
0.7780
0.7780000000000 | $\begin{array}{c} 2\\ 2\\ 1.3\\ 2\\ 1.1\\ 3\\ 3\\ 3\\ 3\\ 3\\ 3\\ 3\\ 3\\ 3\\ 3\\ 3\\ 3\\ 3\\$
 | 30 100 | .1 2 .3 1 .6 1 .7 1 .9 2 .1 2 .2 2 .2 2 .2 2 .2 2 .2 2 .1 2 .2 2 .2 2 .2 .2 .2 .2 .2 .2 .2 .2 .2 .2 .2 .2 .2 .2 .2 .2 .2 .2 .2 .2 .2 .2 .2 .2 .2 .2 .2 .2 .1 .3 .1 .3 .1 .3 .1 .3 .9 .1

 | 5 | | | |

 | | | | | | | | |
 | | | | | | |
 | | | | | |
 | | | | |
| 06/22/10
06/23/10
06/23/10
06/23/10
06/29/10
06/29/10
06/29/10
06/29/10
07/07/10
07/07/10
07/10/10
07/11/10
07/11/10
07/13/10
07/13/10
07/13/10
07/12/10
07/22/10
07/22/10
07/22/10
07/22/10
07/22/10
07/29/10 | $\begin{array}{c} 11:38 & 13972.2 \\ 12:32 & 13997.6 \\ 22:48 & 14019.3 \\ 12:17 & 14042.2 \\ 11:46 & 14073.4 \\ 11:52 & 14096.1 \\ 11:53 & 14096.1 \\ 11:53 & 1419.5 \\ 10:47 & 14143.2 \\ 11:50 & 14182.8 \\ 10:26 & 14202.3 \\ 12:17 & 14252.1 \\ 12:12 & 14276.6 \\ 12:12 & 14276.6 \\ 12:12 & 14276.2 \\ 12:14 & 14300.1 \\ 12:10 & 14324.2 \\ 12:10 & 14324.2 \\ 12:20 & 14324.2 \\ 12:20 & 14324.2 \\ 12:20 & 14326.2 \\ 12:20 & 1436.2 \\ 12:20 & 146.2 \\$

 | 72.5%
71.5%
71.5%
71.4%
71.4%
71.4%
71.4%
71.9%
71.9%
71.9%
71.9%
71.9%
71.9%
71.9%
71.9%
71.9%
71.9%
71.9%
71.9%
71.7%
71.7%
71.7%
71.7%
71.7%
71.7%
71.7%
71.7%
71.7%
71.7%
71.7%
71.7%
71.4%
71.4%
71.4%
71.4%
71.4%
71.4%
71.4%
71.4%
71.4%
71.4%
71.4%
71.4%
71.4%
71.4%
71.4%
71.4%
71.4%
71.4%
71.4%
71.4%
71.4%
71.4%
71.4%
71.4%
71.4%
71.4%
71.4%
71.4%
71.4%
71.4%
71.4%
71.4%
71.4%
71.4%
71.4%
71.4%
71.4%
71.4%
71.4%
71.4%
71.4%
71.4%
71.4%
71.4%
71.4%
71.4%
71.4%
71.4%
71.4%
71.4%
71.4%
71.4%
71.4%
71.4%
71.4%
71.4%
71.4%
71.4%
71.4%
71.4%
71.4%
71.4%
71.4%
71.4%
71.4%
71.4%
71.4%
71.4%
71.4%
71.4%
71.4%
71.4%
71.4%
71.4%
71.4%
71.4%
71.4%
71.4%
71.4%
71.4%
71.4%
71.4%
71.4%
71.4%
71.4%
71.4%
71.4%
71.4%
71.4%
71.4%
71.4%
71.4%
71.4%
71.4%
71.4%
71.4%
71.4%
71.4%
71.4%
71.4%
71.4%
71.4%
71.4%
71.4%
71.4%
71.4%
71.4%
71.4%
71.4%
71.7%
71.7%
71.7%
71.7%
71.7%
71.7%
71.7%
71.7%
71.7%
71.7%
71.7%
71.7%
71.7%
71.7%
71.7%
71.7%
71.7%
71.7%
71.7%
71.7%
71.7%
71.7%
71.7%
71.7%
71.7%
71.7%
71.7%
71.7%
71.7%
71.7%
71.7%
71.7%
71.7%
71.7%
71.7%
71.7%
71.7%
71.7%
71.7%
71.7%
71.7%
71.7%
71.7%
71.7%
71.7%
71.7%
71.7%
71.7%
71.7%
71.7%
71.7%
71.7%
71.7% | ion Hydranautics ES 81.1% 14.8 81.0% 14.8 80.8% 14.8 80.9% 14.8 80.9% 14.8 80.9% 14.8 81.1% 14.8 81.1% 14.8 81.1% 14.8 81.1% 14.8 81.1% 14.8 80.6% 14.8 80.6% 14.8 80.7% 14.8 80.7% 14.8 80.7% 14.8 80.7% 14.8 80.7% 14.8 80.7% 14.8 80.7% 14.8 80.7% 14.8 80.7% 14.8 81.0% 14.8 80.7% 14.8 81.0% 14.8 81.0% 14.8 81.0% 14.8 81.0% 14.8 81.0% 14.8 81.0% 14.8 81.0% 12.2 <td>PA 1
Membr PA 1 Membr 8 17.74 8 17.74 8 17.74 1 18.44 5 18.51 6 18.62 3 18.51 6 18.00 0 18.20 6 18.000 6 18.000 5 18.000 5 18.000 5 18.000 5 18.000 5 18.000 5 18.000 5 18.000 5 18.000 6 18.000 7 18.201 8 18.01 9 18.02 9 18.01 9 14.000 10 15.32 9 14.000 18.02 18.02</td> <td>anes 8.38 7.66 7.66 7.66 7.60 7.20 7.10 7.97 7.97 7.97 7.97 7.97 7.97 7.97 7.97 7.97 7.97 7.97 7.82 7.82 7.82 7.87 7.87 7.87 7.87 7.87 7.87 7.82 7.87 7.87 7.87 7.87 7.87 7.87 7.87 7.87 anes 6.27</td> <td>0.63
0.64
0.65
0.67
0.67
0.67
0.63
0.63
0.63
0.63
0.63
0.63
0.63
0.63</td> <td>81.0
80.0
79.0
79.0
78.0
78.0
78.0
80.0
80.0
80.0
80.0
80</td> <td>BA:
35.2
35.3
35.3
35.3
35.3
35.1
35.2
35.1
34.9
34.8
34.8
34.8
34.8
34.8
34.8
34.8
34.8
34.8
34.8
34.8
34.8
34.8
34.8
34.8
34.8
34.8
34.8
34.8
34.8
34.8
34.8
34.8
34.8
34.8
34.8
34.8
34.8
34.8
34.8
34.8
34.8
34.8
34.8
34.8
34.8
34.8
34.8
34.8
34.8
34.8
34.8
34.8
34.8
34.8
34.8
34.8
34.8
34.8
34.8
34.8
34.8
34.8
34.8
34.8
34.8
34.8
34.8
34.8
34.8
34.8
34.8
34.8
34.8
34.8
34.8
34.8
34.8
34.8
34.8
34.8
34.8
34.8
34.8
34.8
34.8
34.8
34.8
34.8
34.8
34.8
34.8
34.8
34.8
34.8
34.8
34.8
34.8
34.8
34.8
34.8
34.8
34.8
34.8
34.8
34.8
34.8
34.8
34.8
34.8
34.8
34.8
34.8
34.8
34.8
34.8
34.8
34.8
34.8
34.8
34.8
34.8
34.8
34.8
34.8
34.8
34.8
34.8
34.8
34.8
34.9
34.8
34.8
34.8
34.8
34.8
34.8
34.8
34.8
34.8
34.8
34.8
34.8
34.8
34.8
34.8
34.8
34.8
34.8
34.8
34.8
34.8
34.8
34.8
34.8
34.8
34.8
34.8
34.8
34.8
34.8
34.8
34.8
34.8
34.8
34.8
34.8
34.8
34.8
34.8
34.8
33.0
34.3
34.3
34.3
34.3
34.3
34.8
34.8
34.8
34.8
34.8
34.8
34.8
34.8
34.8
34.8
34.8
34.8
34.8
34.8
34.8
34.8
34.8
34.8
34.8
34.8
34.8
34.8
34.8
34.8
34.8
34.8
34.8
34.8
34.8
34.8
34.8
34.8
34.8
34.8
34.8
34.8
34.8
34.8
34.8
34.8
34.8
34.8
34.8
34.8
34.8
34.8
34.8
34.8
34.8
34.8
34.8
34.8
34.8
34.8
34.8
34.8
34.8
34.8
34.8
34.8
34.8
34.8
34.8
34.8
34.8
34.8
34.8
34.8
34.8
34.8
34.8
34.8
34.8
34.8
34.8
34.8
34.8
34.8
34.8
34.8
34.8
34.8
34.8
34.8
34.8
34.8
34.8
34.8
34.8
34.8
34.8
34.8
34.8
34.8
34.8
34.8
34.8
34.8
34.8
34.8
34.8
34.8
34.8
34.8
34.8
34.8
34.8
34.8
34.8
34.8
34.8
34.8
34.8
34.8
34.8
34.8
34.8
34.8
34.8
34.8
34.8
34.8
34.8
34.8
34.8
34.8
34.8
34.8
34.8
34.8
34.8
34.8
34.8
34.8
34.8
34.8
34.8
34.8
34.8
34.8
34.8
34.8
34.8
34.8
34.8
34.8
34.8
34.8
34.8
34.8
34.8
34.8
34.8
34.8
34.8
34.8
34.8
34.8
34.8
34.8
34.8
34.8
34.8
34.8
3</td> <td>SELINE
30.1
30.2
30.1
30.2
30.1
30.2
30.1
30.2
30.2
30.2
30.2
30.2
30.2
30.2
30.2
30.2
30.2
30.2
30.2
30.2
30.2
30.2
30.2
30.2
30.2
30.2
30.2
30.2
30.2
30.2
30.2
30.2
30.2
30.2
30.2
30.2
30.2
30.2
30.2
30.2
30.2
30.2
30.2
30.2
30.2
30.2
30.2
30.2
30.2
30.2
30.2
30.2
30.2
30.2
30.2
30.2
30.2
30.2
30.2
30.2
30.2
30.2
30.2
30.2
30.2
30.2
30.2
30.2
30.2
30.2
30.2
30.2
30.2
30.2
30.2
30.2
30.2
30.2
30.2
30.2
30.2
30.2
30.2
30.2
30.2
30.2
30.2
30.2
30.2
30.2
30.2
30.2
30.2
30.2
30.2
30.2
30.2
30.2
30.2
30.2
30.2
30.2
30.2
30.2
30.2
30.2
30.2
30.2
30.2
30.2
30.2
30.2
30.2
30.2
30.2
30.2
30.2
30.2
30.2
30.2
30.2
30.2
30.2
30.2
30.2
30.2
30.2
30.2
30.2
30.2
30.2
30.2
30.2
30.2
30.2
30.2
30.2
30.2
30.2
30.2
30.2
30.2
30.2
30.2
30.2
30.2
30.2
30.2
30.2
30.2
30.2
30.2
30.2
30.2
30.2
30.2
30.2
30.2
30.2
30.2
30.2
30.2
30.2
30.2
30.2
30.2
30.2
30.2
30.2
30.2
30.2
30.2
30.2
30.2
30.2
30.2
30.2
30.2
30.2
30.2
30.2
30.2
30.2
30.2
30.2
30.2
30.2
30.2
30.2
30.2
30.2
30.2
30.2
30.2
30.2
30.2
30.2
30.2
30.2
30.2
30.2
30.2
30.2
30.2
30.2
30.2
30.2
30.2
30.2
30.2
30.2
30.2
30.2
30.2
30.2
30.2
30.2
30.2
30.2
30.2
30.2
30.2
30.2
30.2
30.2
30.2
30.2
30.2
30.2
30.2
30.2
30.2
30.2
30.2
30.2
30.2
30.2
30.2
30.2
30.2
30.2
30.2
30.2
30.2
30.2
30.2
30.2
30.2
30.2
30.2
30.2
30.2
30.2
30.2
30.2
30.2
30.2
30.2
30.2
30.2
30.2
30.2
30.2
30.2
30.2
30.2
30.2
30.2
30.2
30.2
30.2
30.2
30.2
30.2
30.2
30.2
30.2
30.2
30.2
30.2
30.2
30.2
30.2
30.2
30.2
30.2
30.2
30.2
30.2
30.2
30.2
30.2
30.2
30.2
30.2
30.2
30.2
30.2
30.2
30.2
30.2
30.2
30.2
30.2
30.2
30.2
30.2
30.2
30.2
30.2
30.2
30.2
30.2
30.2
30.2
30.2
30.2
30.2
30.2
30.2
30.2
30.2
30.2
30.2
30.2
30.2
30.2
30.2
30.2
30.2
30.2
30.2
30.2
30.2
30.2
30.2
30.2
30.2
30.2
30.2</td> <td>29.3
29.4
29.5
29.2
29.3
29.4
29.2
29.3
29.2
29.2
29.2
29.2
29.2
29.2</td> <td>25.0
25.1
25.0
24.8
24.9
24.7
24.8
24.9
24.7
24.9
24.7
24.9
24.9
24.9
25.0
25.0
25.0
25.0
25.0
25.0
25.0
25.0</td> <td>178 192 188 200 190 200 200 211 200 211 200 211 195 211 181 199 181 199 181 199 181 199 180</td> <td>154
155
165
177
188
173
173
160
160
155
155
155
155
155
155
155
155
155
15</td> <td>180
190
192
202
203
198
183
185
184
182
182
182
182
182
182
182
182</td> <td>7.1
7.0
7.0
7.0
7.0
7.0
7.1
7.1
7.1
7.1
7.1
7.1
7.1
7.1
7.1
7.1</td>
<td>88.2
88.3
88.1
88.3
88.4
88.3
88.4
88.2
88.0
88.0
88.0
88.0
88.0
88.0
88.0
88.4
88.2
88.3
88.4
88.3
88.4
88.3
88.4
88.3
88.4
88.3
88.4
88.3
88.4
88.3
88.4
88.3
88.4
88.3
88.4
88.3
88.4
88.3
88.4
88.3
88.4
88.3
88.4
88.3
88.4
88.4
88.4
88.4
88.4
88.4
88.4
88.4
88.4
88.4
88.4
88.4
88.4
88.4
88.4
88.4
88.4
88.4
88.4
88.4
88.4
88.4
88.4
88.4
88.4
88.4
88.4
88.4
88.4
88.4
88.4
88.4
88.4
88.4
88.4
88.4
88.4
88.4
88.4
88.4
88.4
88.4
88.4
88.4
88.4
88.4
88.4
88.4
88.4
88.4
88.4
88.4
88.4
88.4
88.4
88.4
88.4
88.4
88.4
88.4
88.4
88.4
88.4
88.4
88.4
88.4
88.4
88.4
88.4
88.4
88.4
88.4
88.4
88.4
88.4
88.4
88.4
88.4
88.4
88.4
88.4
88.4
88.4
88.4
88.4
88.4
88.4
88.4
88.4
88.4
88.4
88.4
88.4
88.4
88.4
88.4
88.4
88.4
88.4
88.4
88.4
88.4
88.4
88.4
88.4
88.4
88.4
88.4
88.4
88.4
88.4
88.4
88.4
88.4
88.4
88.4
88.4
88.4
88.4
88.4
88.4
88.4
88.4
88.4
88.4
88.4
88.4
88.4
88.4
88.4
88.4
88.4
88.4
88.4
88.4
88.4
88.4
88.4
88.4
88.4
88.4
88.4
88.4
88.4
88.4
88.4
88.4
88.4
88.4
88.4
88.4
88.4
88.4
88.4
88.4
88.4
88.4
88.4
88.4
88.4
88.4
88.4
88.4
88.4
88.4
88.4
88.4
88.4
88.4
88.4
88.4
88.4
88.4
88.4
88.4
88.4
88.4
88.4
88.4
88.4
88.4
88.4
88.4
88.4
88.4
88.4
88.4
88.4
88.4
88.4
88.4
88.4
88.4
88.4
88.4
88.4
88.4
88.4
88.4
88.4
88.4
88.4
88.4
88.4
88.4
88.4
88.4
88.4
88.4
88.4
88.4
88.4
88.4
88.4
88.4
88.4
88.4
88.4
88.4
88.4
88.4
88.4
88.4
88.4
88.4
88.4
88.4
88.4
88.4
88.4
88.4
88.4
88.4
88.4
88.4
88.4
88.4
88.4
88.4
88.4
88.4
88.4
88.4
88.4
88.4
88.4
88.4
88.4
88.4
88.4
88.4
88.4
88.4
88.4
88.4
88.4
88.4
88.4
88.4
88.4
88.4
88.4
88.4
88.4
88.4
88.4
88.4
88.4
88.4
88.4
88.4
88.4
88.4
88.4
88.4
88.4
88.4
88.4
88.4
88.4
88.4
88.4
88.4
88.4
88.4
88.4
88.4
88.4
88.4
88.4
88.4
88.4
88.4
88.4
88.4
88.4
88.4</td> <td>20.21
20.31
20.34
20.54
20.50
20.25
20.22
20.23
20.23
20.33
20.71
21.44
20.73
20.71
20.53
20.71
20.73
20.73
20.90
20.73
20.68
20.68
20.68
20.68</td> <td>32.94
34.50
34.27
34.48
34.65
34.78
34.62
34.72
35.34
35.53
34.30
34.92
34.92
34.92
34.92
34.90
34.10
34.10
34.10
34.10
34.10
34.10</td> <td>69.00
71.00
71.70
72.00
72.40
72.40
70.80
70.80
70.80
70.00
70.00
70.00
70.00
70.00
70.00
70.00
70.00
70.00
70.00
70.00
70.00
70.00
70.00
70.00
70.00
70.00
70.00
70.00
70.00
70.00
70.00
70.00
70.00
70.00
70.00
70.00
70.00
70.00
70.00
70.00
70.00
70.00
70.00
70.00
70.00
70.00
70.00
70.00
70.00
70.00
70.00
70.00
70.00
70.00
70.00
70.00
70.00
70.00
70.00
70.00
70.00
70.00
70.00
70.00
70.00
70.00
70.00
70.00
70.00
70.00
70.00
70.00
70.00
70.00
70.00
70.00
70.00
70.00
70.00
70.00
70.00
70.00
70.00
70.00
70.00
70.00
70.00
70.00
70.00
70.00
70.00
70.00
70.00
70.00
70.00
70.00
70.00
70.00
70.00
70.00
70.00
70.00
70.00
70.00
70.00
70.00
70.00
70.00
70.00
70.00
70.00
70.00
70.00
70.00
70.00
70.00
70.00
70.00
70.00
70.00
70.00
70.00
70.00
70.00
70.00
70.00
70.00
70.00
70.00
70.00
70.00
70.00
70.00
70.00
70.00
70.00
70.00
70.00
70.00
70.00
70.00
70.00
70.00
70.00
70.00
70.00
70.00
70.00
70.00
70.00
70.00
70.00
70.00
70.00
70.00
70.00
70.00
70.00
70.00
70.00
70.00
70.00
70.00
70.00
70.00
70.00
70.00
70.00
70.00
70.00
70.00
70.00
70.00
70.00
70.00
70.00
70.00
70.00
70.00
70.00
70.00
70.00
70.00
70.00
70.00
70.00
70.00
70.00
70.00
70.00
70.00
70.00
70.00
70.00
70.00
70.00
70.00
70.00
70.00
70.00
70.00
70.00
70.00
70.00
70.00
70.00
70.00
70.00
70.00
70.00
70.00
70.00
70.00
70.00
70.00
70.00
70.00
70.00
70.00
70.00
70.00
70.00
70.00
70.00
70.00
70.00
70.00
70.00
70.00
70.00
70.00
70.00
70.00
70.00
70.00
70.00
70.00
70.00
70.00
70.00
70.00
70.00
70.00
70.00
70.00
70.00
70.00
70.00
70.00
70.00
70.00
70.00
70.00
70.00
70.00
70.00
70.00
70.00
70.00
70.00
70.00
70.00
70.00
70.00
70.00
70.00
70.00
70.00
70.00
70.00
70.00
70.00
70.00
70.00
70.00
70.00
70.00
70.00
70.00
70.00
70.00
70.00
70.00
70.00
70.00
70.00
70.00
70.00
70.00
70.00
70.00
70.00
70.00
70.00
70.00
70.00
70.00
70.00
70.00
70.00
70.00
70.00
70.00
70.00
70.00
70.00
70.00
70.00
70.00
70.00
70.00
70.00
70.00
70.00
70.00
70.00
70.00
70.00
70.00
70.00
70.00
70.00
70.00
70.00
70.00
70.00
70.00
70.00
70.00
70.00
70.00
70.00
70.00
70.00
70.00
70.00
70.00
70.00
70.00
70.00
70.000</td> <td>16.30
14.90
14.90
14.90
14.90
14.00
13.80
15.50
15.50
15.50
15.50
15.50
15.50
15.50
15.50
15.50
15.20
15.20
15.20</td> <td>86.8
86.7
86.4
86.6
86.7
86.5
86.5
86.9
86.6
86.6
86.6
86.6
86.6
86.5
86.4
86.4
86.4
86.4
86.5
86.6
86.5
86.6
86.6
86.6
86.6
86.6</td> <td>19.41
19.23
19.25
20.25
19.94
20.09
20.02
18.91
19.36
18.90
19.28
19.04
18.74
18.74
18.74
18.74
18.73
18.54
18.53
18.54
18.55
18.95
18.95
18.95</td>
<td>12.45
12.64
12.85
12.84
13.15
13.03
12.45
12.53
12.46
12.44
12.40
12.43
12.40
12.43
12.40
12.41
12.39
12.35
12.37
12.41
12.39
12.35
12.35
12.35
12.35
12.35
12.35
12.41
12.35
12.35
12.45
12.35
12.45
12.45
12.45
12.45
12.45
12.45
12.45
12.45
12.45
12.45
12.45
12.45
12.45
12.45
12.45
12.45
12.45
12.45
12.45
12.45
12.45
12.45
12.45
12.45
12.45
12.45
12.45
12.45
12.45
12.45
12.45
12.45
12.45
12.45
12.45
12.45
12.45
12.45
12.45
12.45
12.45
12.45
12.45
12.45
12.45
12.45
12.45
12.45
12.45
12.45
12.45
12.45
12.45
12.45
12.45
12.45
12.45
12.45
12.45
12.45
12.45
12.45
12.45
12.45
12.45
12.45
12.45
12.45
12.45
12.45
12.45
12.45
12.45
12.45
12.45
12.45
12.45
12.45
12.45
12.45
12.45
12.45
12.45
12.45
12.45
12.45
12.45
12.45
12.45
12.45
12.45
12.45
12.45
12.45
12.45
12.45
12.45
12.45
12.45
12.45
12.45
12.45
12.45
12.45
12.45
12.45
12.45
12.45
12.45
12.45
12.45
12.45
12.45
12.45
12.45
12.45
12.45
12.45
12.45
12.45
12.45
12.45
12.45
12.45
12.45
12.45
12.45
12.45
12.45
12.45
12.45
12.45
12.45
12.45
12.45
12.45
12.45
12.45
12.45
12.45
12.45
12.45
12.45
12.45
12.45
12.45
12.45
12.45
12.45
12.45
12.45
12.45
12.45
12.45
12.45
12.45
12.45
12.45
12.45
12.45
12.45
12.45
12.45
12.45
12.45
12.45
12.45
12.45
12.45
12.45
12.45
12.45
12.45
12.45
12.45
12.45
12.45
12.45
12.45
12.45
12.45
12.45
12.45
12.45
12.45
12.45
12.45
12.45
12.45
12.45
12.45
12.45
12.45
12.45
12.45
12.45
12.45
12.45
12.45
12.45
12.45
12.45
12.45
12.45
12.45
12.45
12.45
12.45
12.45
12.45
12.45
12.45
12.45
12.45
12.45
12.45
12.45
12.45
12.45
12.45
12.45
12.45
12.45
12.45
12.45
12.45
12.45
12.45
12.45
12.45
12.45
12.45
12.45
12.45
12.45
12.45
12.45
12.45
12.45
12.45
12.45
12.45
12.45
12.45
12.45
12.45
12.45
12.45
12.45
12.45
12.45
12.45
12.45
12.45
12.45
12.45
12.45
12.45
12.45
12.45
12.45
12.45
12.45
12.45
12.45
12.45
12.45
12.45
12.45
12.45
12.45
12.45
12.45
12.45
12.45
12.45
12.45
12.45
12.45
12.45
12.45
12.45
12.45
12.45
12.45
12.45
12.45
12.45
12.45
12.45
12.45
12.45
12.45
12.45
12.45
12.45
12.45
12.45
12.45
12.45
12.45
12.45
12.45
12.45
12.45
12.45
12.45
12.45
12.45</td> <td>3.07
2.474
2.748
2.483
3.135
2.889
3.18
2.918
3.132
3.106
3.111
3.084
2.984
3.125
3.112
3.193
2.934
3.06
3.857
3.915
3.838</td> <td>0.782
0.785
0.785
0.778
0.778
0.778
0.778
0.778
0.778
0.788
0.788
0.788
0.788
0.788
0.788
0.788
0.788
0.788
0.782
0.788
0.778
0.778
0.778
0.778
0.778
0.778
0.778
0.778
0.778
0.778
0.778
0.778
0.778
0.778
0.778
0.778
0.778
0.778
0.778
0.778
0.778
0.778
0.778
0.778
0.778
0.778
0.778
0.778
0.778
0.778
0.778
0.778
0.778
0.778
0.778
0.778
0.778
0.778
0.778
0.778
0.778
0.778
0.778
0.778
0.778
0.778
0.778
0.778
0.778
0.778
0.778
0.778
0.778
0.778
0.778
0.778
0.778
0.778
0.778
0.778
0.778
0.778
0.778
0.778
0.778
0.778
0.778
0.778
0.778
0.778
0.778
0.778
0.778
0.778
0.778
0.778
0.778
0.778
0.778
0.778
0.778
0.778
0.778
0.778
0.778
0.778
0.778
0.778
0.778
0.778
0.778
0.778
0.778
0.778
0.778
0.778
0.778
0.778
0.778
0.778
0.778
0.778
0.778
0.778
0.778
0.778
0.778
0.778
0.778
0.778
0.778
0.778
0.778
0.778
0.778
0.778
0.778
0.778
0.778
0.778
0.778
0.778
0.778
0.778
0.778
0.778
0.778
0.778
0.778
0.778
0.778
0.778
0.778
0.778
0.778
0.778
0.778
0.778
0.778
0.778
0.778
0.778
0.778
0.778
0.778
0.778
0.778
0.778
0.778
0.778
0.778
0.778
0.778
0.778
0.778
0.778
0.778
0.778
0.778
0.778
0.778
0.778
0.778
0.778
0.778
0.778
0.778
0.778
0.778
0.778
0.778
0.778
0.778
0.778
0.778
0.778
0.778
0.778
0.778
0.778
0.778
0.778
0.778
0.778
0.778
0.778
0.778
0.778
0.778
0.778
0.778
0.778
0.778
0.778
0.778
0.778
0.778
0.778
0.778
0.778
0.778
0.778
0.778
0.778
0.778
0.778
0.778
0.778
0.778
0.778
0.778
0.778
0.778
0.778
0.778
0.778
0.778
0.778
0.778
0.778
0.778
0.778
0.778
0.778
0.778
0.778
0.778
0.778
0.778
0.778
0.778
0.778
0.7780
0.7780
0.7780
0.7780
0.7780
0.7780
0.7780
0.7780
0.7780
0.7780
0.7780
0.7780
0.7780
0.7780
0.7780
0.7780
0.7780
0.7780
0.7780
0.7780
0.7780
0.7780000000000</td> <td>$\begin{array}{c} 2 \\ 2 \\ 1.3 \\ 2 \\ 1.1 \\$</td> <td>30 100 30 100</td> <td>.1 2 .3 1 .6 1 .7 1 .9 2 .1 2 .2 2 .2 2 .2 2 .2 2 .2 2 .1 2 .2 2 .2 2 .2 .2 .2 .2 .2 .2 .2 .2 .2 .2 .2 .2 .2 .2 .2 .2 .2 .2 .2 .2 .2 .2 .2 .2
.2 .2 .2 .2 .1 .3 .1 .3 .1 .3 .1 .3 .9 .1</td> <td>5</td>

 | PA 1 Membr PA 1 Membr 8 17.74 8 17.74 8 17.74 1 18.44 5 18.51 6 18.62 3 18.51 6 18.00 0 18.20 6 18.000 6 18.000 5 18.000 5 18.000 5 18.000 5 18.000 5 18.000 5 18.000 5 18.000 5 18.000 6 18.000 7 18.201 8 18.01 9 18.02 9 18.01 9 14.000 10 15.32 9 14.000 18.02 18.02

 | anes 8.38 7.66 7.66 7.66 7.60 7.20 7.10 7.97 7.97 7.97 7.97 7.97 7.97 7.97 7.97 7.97 7.97 7.97 7.82 7.82 7.82 7.87 7.87 7.87 7.87 7.87 7.87 7.82 7.87 7.87 7.87 7.87 7.87 7.87 7.87 7.87 anes 6.27 | 0.63
0.64
0.65
0.67
0.67
0.67
0.63
0.63
0.63
0.63
0.63
0.63
0.63
0.63 | 81.0
80.0
79.0
79.0
78.0
78.0
78.0
80.0
80.0
80.0
80.0
80 | BA:
35.2
35.3
35.3
35.3
35.3
35.1
35.2
35.1
34.9
34.8
34.8
34.8
34.8
34.8
34.8
34.8
34.8
34.8
34.8
34.8
34.8
34.8
34.8
34.8
34.8
34.8
34.8
34.8
34.8
34.8
34.8
34.8
34.8
34.8
34.8
34.8
34.8
34.8
34.8
34.8
34.8
34.8
34.8
34.8
34.8
34.8
34.8
34.8
34.8
34.8
34.8
34.8
34.8
34.8
34.8
34.8
34.8
34.8
34.8
34.8
34.8
34.8
34.8
34.8
34.8
34.8
34.8
34.8
34.8
34.8
34.8
34.8
34.8
34.8
34.8
34.8
34.8
34.8
34.8
34.8
34.8
34.8
34.8
34.8
34.8
34.8
34.8
34.8
34.8
34.8
34.8
34.8
34.8
34.8
34.8
34.8
34.8
34.8
34.8
34.8
34.8
34.8
34.8
34.8
34.8
34.8
34.8
34.8
34.8
34.8
34.8
34.8
34.8
34.8
34.8
34.8
34.8
34.8
34.8
34.8
34.8
34.8
34.8
34.8
34.8
34.8
34.8
34.8
34.8
34.9
34.8
34.8
34.8
34.8
34.8
34.8
34.8
34.8
34.8
34.8
34.8
34.8
34.8
34.8
34.8
34.8
34.8
34.8
34.8
34.8
34.8
34.8
34.8
34.8
34.8
34.8
34.8
34.8
34.8
34.8
34.8
34.8
34.8
34.8
34.8
34.8
34.8
34.8
34.8
34.8
33.0
34.3
34.3
34.3
34.3
34.3
34.8
34.8
34.8
34.8
34.8
34.8
34.8
34.8
34.8
34.8
34.8
34.8
34.8
34.8
34.8
34.8
34.8
34.8
34.8
34.8
34.8
34.8
34.8
34.8
34.8
34.8
34.8
34.8
34.8
34.8
34.8
34.8
34.8
34.8
34.8
34.8
34.8
34.8
34.8
34.8
34.8
34.8
34.8
34.8
34.8
34.8
34.8
34.8
34.8
34.8
34.8
34.8
34.8
34.8
34.8
34.8
34.8
34.8
34.8
34.8
34.8
34.8
34.8
34.8
34.8
34.8
34.8
34.8
34.8
34.8
34.8
34.8
34.8
34.8
34.8
34.8
34.8
34.8
34.8
34.8
34.8
34.8
34.8
34.8
34.8
34.8
34.8
34.8
34.8
34.8
34.8
34.8
34.8
34.8
34.8
34.8
34.8
34.8
34.8
34.8
34.8
34.8
34.8
34.8
34.8
34.8
34.8
34.8
34.8
34.8
34.8
34.8
34.8
34.8
34.8
34.8
34.8
34.8
34.8
34.8
34.8
34.8
34.8
34.8
34.8
34.8
34.8
34.8
34.8
34.8
34.8
34.8
34.8
34.8
34.8
34.8
34.8
34.8
34.8
34.8
34.8
34.8
34.8
34.8
34.8
34.8
34.8
34.8
34.8
34.8
34.8
34.8
34.8
34.8
34.8
34.8
34.8
34.8
34.8
34.8
34.8
34.8
34.8
34.8
3 |
SELINE
30.1
30.2
30.1
30.2
30.1
30.2
30.1
30.2
30.2
30.2
30.2
30.2
30.2
30.2
30.2
30.2
30.2
30.2
30.2
30.2
30.2
30.2
30.2
30.2
30.2
30.2
30.2
30.2
30.2
30.2
30.2
30.2
30.2
30.2
30.2
30.2
30.2
30.2
30.2
30.2
30.2
30.2
30.2
30.2
30.2
30.2
30.2
30.2
30.2
30.2
30.2
30.2
30.2
30.2
30.2
30.2
30.2
30.2
30.2
30.2
30.2
30.2
30.2
30.2
30.2
30.2
30.2
30.2
30.2
30.2
30.2
30.2
30.2
30.2
30.2
30.2
30.2
30.2
30.2
30.2
30.2
30.2
30.2
30.2
30.2
30.2
30.2
30.2
30.2
30.2
30.2
30.2
30.2
30.2
30.2
30.2
30.2
30.2
30.2
30.2
30.2
30.2
30.2
30.2
30.2
30.2
30.2
30.2
30.2
30.2
30.2
30.2
30.2
30.2
30.2
30.2
30.2
30.2
30.2
30.2
30.2
30.2
30.2
30.2
30.2
30.2
30.2
30.2
30.2
30.2
30.2
30.2
30.2
30.2
30.2
30.2
30.2
30.2
30.2
30.2
30.2
30.2
30.2
30.2
30.2
30.2
30.2
30.2
30.2
30.2
30.2
30.2
30.2
30.2
30.2
30.2
30.2
30.2
30.2
30.2
30.2
30.2
30.2
30.2
30.2
30.2
30.2
30.2
30.2
30.2
30.2
30.2
30.2
30.2
30.2
30.2
30.2
30.2
30.2
30.2
30.2
30.2
30.2
30.2
30.2
30.2
30.2
30.2
30.2
30.2
30.2
30.2
30.2
30.2
30.2
30.2
30.2
30.2
30.2
30.2
30.2
30.2
30.2
30.2
30.2
30.2
30.2
30.2
30.2
30.2
30.2
30.2
30.2
30.2
30.2
30.2
30.2
30.2
30.2
30.2
30.2
30.2
30.2
30.2
30.2
30.2
30.2
30.2
30.2
30.2
30.2
30.2
30.2
30.2
30.2
30.2
30.2
30.2
30.2
30.2
30.2
30.2
30.2
30.2
30.2
30.2
30.2
30.2
30.2
30.2
30.2
30.2
30.2
30.2
30.2
30.2
30.2
30.2
30.2
30.2
30.2
30.2
30.2
30.2
30.2
30.2
30.2
30.2
30.2
30.2
30.2
30.2
30.2
30.2
30.2
30.2
30.2
30.2
30.2
30.2
30.2
30.2
30.2
30.2
30.2
30.2
30.2
30.2
30.2
30.2
30.2
30.2
30.2
30.2
30.2
30.2
30.2
30.2
30.2
30.2
30.2
30.2
30.2
30.2
30.2
30.2
30.2
30.2
30.2
30.2
30.2
30.2
30.2
30.2
30.2
30.2
30.2
30.2
30.2
30.2
30.2
30.2
30.2
30.2
30.2
30.2
30.2
30.2
30.2
30.2
30.2
30.2
30.2
30.2
30.2
30.2
30.2
30.2
30.2
30.2 | 29.3
29.4
29.5
29.2
29.3
29.4
29.2
29.3
29.2
29.2
29.2
29.2
29.2
29.2 | 25.0
25.1
25.0
24.8
24.9
24.7
24.8
24.9
24.7
24.9
24.7
24.9
24.9
24.9
25.0
25.0
25.0
25.0
25.0
25.0
25.0
25.0 | 178 192 188 200 190 200 200 211 200 211 200 211 195 211 181 199 181 199 181 199 181 199 180 | 154
155
165
177
188
173
173
160
160
155
155
155
155
155
155
155
155
155
15 | 180
190
192
202
203
198
183
185
184
182
182
182
182
182
182
182
182 | 7.1
7.0
7.0
7.0
7.0
7.0
7.1
7.1
7.1
7.1
7.1
7.1
7.1
7.1
7.1
7.1 | 88.2
88.3
88.1
88.3
88.4
88.3
88.4
88.2
88.0
88.0
88.0
88.0
88.0
88.0
88.0
88.4
88.2
88.3
88.4
88.3
88.4
88.3
88.4
88.3
88.4
88.3
88.4
88.3
88.4
88.3
88.4
88.3
88.4
88.3
88.4
88.3
88.4
88.3
88.4
88.3
88.4
88.3
88.4
88.3
88.4
88.4
88.4
88.4
88.4
88.4
88.4
88.4
88.4
88.4
88.4
88.4
88.4
88.4
88.4
88.4
88.4
88.4
88.4
88.4
88.4
88.4
88.4
88.4
88.4
88.4
88.4
88.4
88.4
88.4
88.4
88.4
88.4
88.4
88.4
88.4
88.4
88.4
88.4
88.4
88.4
88.4
88.4
88.4
88.4
88.4
88.4
88.4
88.4
88.4
88.4
88.4
88.4
88.4
88.4
88.4
88.4
88.4
88.4
88.4
88.4
88.4
88.4
88.4
88.4
88.4
88.4
88.4
88.4
88.4
88.4
88.4
88.4
88.4
88.4
88.4
88.4
88.4
88.4
88.4
88.4
88.4
88.4
88.4
88.4
88.4
88.4
88.4
88.4
88.4
88.4
88.4
88.4
88.4
88.4
88.4
88.4
88.4
88.4
88.4
88.4
88.4
88.4
88.4
88.4
88.4
88.4
88.4
88.4
88.4
88.4
88.4
88.4
88.4
88.4
88.4
88.4
88.4
88.4
88.4
88.4
88.4
88.4
88.4
88.4
88.4
88.4
88.4
88.4
88.4
88.4
88.4
88.4
88.4
88.4
88.4
88.4
88.4
88.4
88.4
88.4
88.4
88.4
88.4
88.4
88.4
88.4
88.4
88.4
88.4
88.4
88.4
88.4
88.4
88.4
88.4
88.4
88.4
88.4
88.4
88.4
88.4
88.4
88.4
88.4
88.4
88.4
88.4
88.4
88.4
88.4
88.4
88.4
88.4
88.4
88.4
88.4
88.4
88.4
88.4
88.4
88.4
88.4
88.4
88.4
88.4
88.4
88.4
88.4
88.4
88.4
88.4
88.4
88.4
88.4
88.4
88.4
88.4
88.4
88.4
88.4
88.4
88.4
88.4
88.4
88.4
88.4
88.4
88.4
88.4
88.4
88.4
88.4
88.4
88.4
88.4
88.4
88.4
88.4
88.4
88.4
88.4
88.4
88.4
88.4
88.4
88.4
88.4
88.4
88.4
88.4
88.4
88.4
88.4
88.4
88.4
88.4
88.4
88.4
88.4
88.4
88.4
88.4
88.4
88.4
88.4
88.4
88.4
88.4
88.4
88.4
88.4
88.4
88.4
88.4
88.4
88.4
88.4
88.4
88.4
88.4
88.4
88.4
88.4
88.4
88.4
88.4
88.4
88.4
88.4
88.4
88.4
88.4
88.4
88.4
88.4
88.4
88.4
88.4
88.4
88.4
88.4
88.4
88.4
88.4
88.4
88.4
88.4
88.4
88.4
88.4
88.4
88.4
88.4
88.4
88.4
88.4 | 20.21
20.31
20.34
20.54
20.50
20.25
20.22
20.23
20.23
20.33
20.71
21.44
20.73
20.71
20.53
20.71
20.73
20.73
20.90
20.73
20.68
20.68
20.68
20.68
 | 32.94
34.50
34.27
34.48
34.65
34.78
34.62
34.72
35.34
35.53
34.30
34.92
34.92
34.92
34.92
34.90
34.10
34.10
34.10
34.10
34.10
34.10 | 69.00
71.00
71.70
72.00
72.40
72.40
70.80
70.80
70.80
70.00
70.00
70.00
70.00
70.00
70.00
70.00
70.00
70.00
70.00
70.00
70.00
70.00
70.00
70.00
70.00
70.00
70.00
70.00
70.00
70.00
70.00
70.00
70.00
70.00
70.00
70.00
70.00
70.00
70.00
70.00
70.00
70.00
70.00
70.00
70.00
70.00
70.00
70.00
70.00
70.00
70.00
70.00
70.00
70.00
70.00
70.00
70.00
70.00
70.00
70.00
70.00
70.00
70.00
70.00
70.00
70.00
70.00
70.00
70.00
70.00
70.00
70.00
70.00
70.00
70.00
70.00
70.00
70.00
70.00
70.00
70.00
70.00
70.00
70.00
70.00
70.00
70.00
70.00
70.00
70.00
70.00
70.00
70.00
70.00
70.00
70.00
70.00
70.00
70.00
70.00
70.00
70.00
70.00
70.00
70.00
70.00
70.00
70.00
70.00
70.00
70.00
70.00
70.00
70.00
70.00
70.00
70.00
70.00
70.00
70.00
70.00
70.00
70.00
70.00
70.00
70.00
70.00
70.00
70.00
70.00
70.00
70.00
70.00
70.00
70.00
70.00
70.00
70.00
70.00
70.00
70.00
70.00
70.00
70.00
70.00
70.00
70.00
70.00
70.00
70.00
70.00
70.00
70.00
70.00
70.00
70.00
70.00
70.00
70.00
70.00
70.00
70.00
70.00
70.00
70.00
70.00
70.00
70.00
70.00
70.00
70.00
70.00
70.00
70.00
70.00
70.00
70.00
70.00
70.00
70.00
70.00
70.00
70.00
70.00
70.00
70.00
70.00
70.00
70.00
70.00
70.00
70.00
70.00
70.00
70.00
70.00
70.00
70.00
70.00
70.00
70.00
70.00
70.00
70.00
70.00
70.00
70.00
70.00
70.00
70.00
70.00
70.00
70.00
70.00
70.00
70.00
70.00
70.00
70.00
70.00
70.00
70.00
70.00
70.00
70.00
70.00
70.00
70.00
70.00
70.00
70.00
70.00
70.00
70.00
70.00
70.00
70.00
70.00
70.00
70.00
70.00
70.00
70.00
70.00
70.00
70.00
70.00
70.00
70.00
70.00
70.00
70.00
70.00
70.00
70.00
70.00
70.00
70.00
70.00
70.00
70.00
70.00
70.00
70.00
70.00
70.00
70.00
70.00
70.00
70.00
70.00
70.00
70.00
70.00
70.00
70.00
70.00
70.00
70.00
70.00
70.00
70.00
70.00
70.00
70.00
70.00
70.00
70.00
70.00
70.00
70.00
70.00
70.00
70.00
70.00
70.00
70.00
70.00
70.00
70.00
70.00
70.00
70.00
70.00
70.00
70.00
70.00
70.00
70.00
70.00
70.00
70.00
70.00
70.00
70.00
70.00
70.00
70.00
70.00
70.00
70.00
70.00
70.00
70.00
70.00
70.00
70.00
70.00
70.00
70.00
70.00
70.00
70.00
70.00
70.00
70.00
70.00
70.00
70.00
70.00
70.000 | 16.30
14.90
14.90
14.90
14.90
14.00
13.80
15.50
15.50
15.50
15.50
15.50
15.50
15.50
15.50
15.50
15.20
15.20
15.20 | 86.8
86.7
86.4
86.6
86.7
86.5
86.5
86.9
86.6
86.6
86.6
86.6
86.6
86.5
86.4
86.4
86.4
86.4
86.5
86.6
86.5
86.6
86.6
86.6
86.6
86.6 | 19.41
19.23
19.25
20.25
19.94
20.09
20.02
18.91
19.36
18.90
19.28
19.04
18.74
18.74
18.74
18.74
18.73
18.54
18.53
18.54
18.55
18.95
18.95
18.95
 | 12.45
12.64
12.85
12.84
13.15
13.03
12.45
12.53
12.46
12.44
12.40
12.43
12.40
12.43
12.40
12.41
12.39
12.35
12.37
12.41
12.39
12.35
12.35
12.35
12.35
12.35
12.35
12.41
12.35
12.35
12.45
12.35
12.45
12.45
12.45
12.45
12.45
12.45
12.45
12.45
12.45
12.45
12.45
12.45
12.45
12.45
12.45
12.45
12.45
12.45
12.45
12.45
12.45
12.45
12.45
12.45
12.45
12.45
12.45
12.45
12.45
12.45
12.45
12.45
12.45
12.45
12.45
12.45
12.45
12.45
12.45
12.45
12.45
12.45
12.45
12.45
12.45
12.45
12.45
12.45
12.45
12.45
12.45
12.45
12.45
12.45
12.45
12.45
12.45
12.45
12.45
12.45
12.45
12.45
12.45
12.45
12.45
12.45
12.45
12.45
12.45
12.45
12.45
12.45
12.45
12.45
12.45
12.45
12.45
12.45
12.45
12.45
12.45
12.45
12.45
12.45
12.45
12.45
12.45
12.45
12.45
12.45
12.45
12.45
12.45
12.45
12.45
12.45
12.45
12.45
12.45
12.45
12.45
12.45
12.45
12.45
12.45
12.45
12.45
12.45
12.45
12.45
12.45
12.45
12.45
12.45
12.45
12.45
12.45
12.45
12.45
12.45
12.45
12.45
12.45
12.45
12.45
12.45
12.45
12.45
12.45
12.45
12.45
12.45
12.45
12.45
12.45
12.45
12.45
12.45
12.45
12.45
12.45
12.45
12.45
12.45
12.45
12.45
12.45
12.45
12.45
12.45
12.45
12.45
12.45
12.45
12.45
12.45
12.45
12.45
12.45
12.45
12.45
12.45
12.45
12.45
12.45
12.45
12.45
12.45
12.45
12.45
12.45
12.45
12.45
12.45
12.45
12.45
12.45
12.45
12.45
12.45
12.45
12.45
12.45
12.45
12.45
12.45
12.45
12.45
12.45
12.45
12.45
12.45
12.45
12.45
12.45
12.45
12.45
12.45
12.45
12.45
12.45
12.45
12.45
12.45
12.45
12.45
12.45
12.45
12.45
12.45
12.45
12.45
12.45
12.45
12.45
12.45
12.45
12.45
12.45
12.45
12.45
12.45
12.45
12.45
12.45
12.45
12.45
12.45
12.45
12.45
12.45
12.45
12.45
12.45
12.45
12.45
12.45
12.45
12.45
12.45
12.45
12.45
12.45
12.45
12.45
12.45
12.45
12.45
12.45
12.45
12.45
12.45
12.45
12.45
12.45
12.45
12.45
12.45
12.45
12.45
12.45
12.45
12.45
12.45
12.45
12.45
12.45
12.45
12.45
12.45
12.45
12.45
12.45
12.45
12.45
12.45
12.45
12.45
12.45
12.45
12.45
12.45
12.45
12.45
12.45
12.45
12.45
12.45
12.45
12.45
12.45
12.45
12.45
12.45
12.45
12.45
12.45
12.45
12.45
12.45
12.45
12.45
12.45
12.45
12.45
12.45
12.45
12.45
12.45 | 3.07
2.474
2.748
2.483
3.135
2.889
3.18
2.918
3.132
3.106
3.111
3.084
2.984
3.125
3.112
3.193
2.934
3.06
3.857
3.915
3.838 | 0.782
0.785
0.785
0.778
0.778
0.778
0.778
0.778
0.778
0.788
0.788
0.788
0.788
0.788
0.788
0.788
0.788
0.788
0.782
0.788
0.778
0.778
0.778
0.778
0.778
0.778
0.778
0.778
0.778
0.778
0.778
0.778
0.778
0.778
0.778
0.778
0.778
0.778
0.778
0.778
0.778
0.778
0.778
0.778
0.778
0.778
0.778
0.778
0.778
0.778
0.778
0.778
0.778
0.778
0.778
0.778
0.778
0.778
0.778
0.778
0.778
0.778
0.778
0.778
0.778
0.778
0.778
0.778
0.778
0.778
0.778
0.778
0.778
0.778
0.778
0.778
0.778
0.778
0.778
0.778
0.778
0.778
0.778
0.778
0.778
0.778
0.778
0.778
0.778
0.778
0.778
0.778
0.778
0.778
0.778
0.778
0.778
0.778
0.778
0.778
0.778
0.778
0.778
0.778
0.778
0.778
0.778
0.778
0.778
0.778
0.778
0.778
0.778
0.778
0.778
0.778
0.778
0.778
0.778
0.778
0.778
0.778
0.778
0.778
0.778
0.778
0.778
0.778
0.778
0.778
0.778
0.778
0.778
0.778
0.778
0.778
0.778
0.778
0.778
0.778
0.778
0.778
0.778
0.778
0.778
0.778
0.778
0.778
0.778
0.778
0.778
0.778
0.778
0.778
0.778
0.778
0.778
0.778
0.778
0.778
0.778
0.778
0.778
0.778
0.778
0.778
0.778
0.778
0.778
0.778
0.778
0.778
0.778
0.778
0.778
0.778
0.778
0.778
0.778
0.778
0.778
0.778
0.778
0.778
0.778
0.778
0.778
0.778
0.778
0.778
0.778
0.778
0.778
0.778
0.778
0.778
0.778
0.778
0.778
0.778
0.778
0.778
0.778
0.778
0.778
0.778
0.778
0.778
0.778
0.778
0.778
0.778
0.778
0.778
0.778
0.778
0.778
0.778
0.778
0.778
0.778
0.778
0.778
0.778
0.778
0.778
0.778
0.778
0.778
0.778
0.778
0.778
0.778
0.778
0.778
0.778
0.778
0.778
0.778
0.778
0.778
0.778
0.778
0.778
0.778
0.778
0.778
0.778
0.778
0.778
0.778
0.778
0.7780
0.7780
0.7780
0.7780
0.7780
0.7780
0.7780
0.7780
0.7780
0.7780
0.7780
0.7780
0.7780
0.7780
0.7780
0.7780
0.7780
0.7780
0.7780
0.7780
0.7780
0.7780000000000
 | $\begin{array}{c} 2 \\ 2 \\ 1.3 \\ 2 \\ 1.1 \\$ | 30 100 | .1 2 .3 1 .6 1 .7 1 .9 2 .1 2 .2 2 .2 2 .2 2 .2 2 .2 2 .1 2 .2 2 .2 2 .2 .2 .2 .2 .2 .2 .2 .2 .2 .2 .2 .2 .2 .2 .2 .2 .2 .2 .2 .2 .2 .2 .2 .2 .2 .2 .2 .2 .1 .3 .1 .3 .1 .3 .1 .3 .9 .1

 | 5 | | | |

 | | | | | | | | |
 | | | | | | | | |
 | | | | | | |
 | | | | |
| 06/22/10
06/22/10
06/23/10
06/24/10
06/26/10
06/26/10
06/26/10
07/07/10
07/07/10
07/07/10
07/13/10
07/13/10
07/13/10
07/13/10
07/13/10
07/13/10
07/13/10
07/13/10
07/12/10
07/22/10
07/22/10
07/22/10
07/22/10
0ptimized Isobari
07/29/10
0ptimized Isobari | $\begin{array}{c} 11:38 & 13972.2 \\ 12:32 & 13997.6 \\ 22:48 & 14019.3 \\ 12:17 & 14042.2 \\ 11:46 & 14073.4 \\ 11:52 & 14096.1 \\ 11:53 & 14096.1 \\ 11:53 & 1419.5 \\ 10:47 & 14143.2 \\ 11:50 & 14182.8 \\ 10:26 & 14202.3 \\ 12:17 & 14252.1 \\ 12:12 & 14276.6 \\ 12:12 & 14276.6 \\ 12:12 & 14276.2 \\ 12:14 & 14300.1 \\ 12:10 & 14324.2 \\ 12:10 & 14324.2 \\ 12:20 & 14324.2 \\ 12:20 & 14324.2 \\ 12:20 & 14326.2 \\ 12:20 & 1436.2 \\ 12:20 & 146.2 \\$

 | 72.5%
71.5%
71.5%
71.4%
71.4%
71.4%
71.4%
71.9%
71.9%
71.9%
71.9%
71.9%
71.9%
71.9%
71.9%
71.9%
71.9%
71.7%
71.7%
71.7%
71.7%
71.7%
71.7%
71.7%
71.7%
71.7%
71.7%
71.7%
71.7%
71.7%
71.7%
71.4%
71.4%
71.4%
71.4%
71.4%
71.4%
71.4%
71.4%
71.4%
71.4%
71.4%
71.4%
71.4%
71.4%
71.4%
71.4%
71.4%
71.4%
71.4%
71.4%
71.4%
71.4%
71.4%
71.4%
71.4%
71.4%
71.4%
71.4%
71.4%
71.4%
71.4%
71.4%
71.4%
71.4%
71.4%
71.4%
71.4%
71.4%
71.4%
71.4%
71.4%
71.4%
71.4%
71.4%
71.4%
71.4%
71.4%
71.4%
71.4%
71.4%
71.4%
71.4%
71.4%
71.4%
71.4%
71.4%
71.4%
71.4%
71.4%
71.4%
71.4%
71.4%
71.4%
71.4%
71.4%
71.4%
71.4%
71.4%
71.4%
71.4%
71.4%
71.4%
71.4%
71.4%
71.4%
71.4%
71.4%
71.4%
71.4%
71.4%
71.4%
71.4%
71.4%
71.4%
71.4%
71.4%
71.4%
71.4%
71.4%
71.4%
71.4%
71.4%
71.4%
71.4%
71.4%
71.4%
71.4%
71.4%
71.4%
71.4%
71.4%
71.4%
71.4%
71.4%
71.4%
71.4%
71.4%
71.7%
71.7%
71.7%
71.7%
71.7%
71.7%
71.7%
71.7%
71.7%
71.7%
71.7%
71.7%
71.7%
71.7%
71.7%
71.7%
71.7%
71.7%
71.7%
71.7%
71.7%
71.7%
71.7%
71.7%
71.7%
71.7%
71.7%
71.7%
71.7%
71.7%
71.7%
71.7%
71.7%
71.7%
71.7%
71.7%
71.7%
71.7%
71.7%
71.7%
71.7%
71.7%
71.7%
71.7%
71.7%
71.7%
71.7%
71.7%
71.7%
71.7%
71.7%
71.7%
71.7%
71.7%
71.7% | tion Hydranautics ES 81.1% 14.8 81.0% 14.8 80.8% 14.8 80.9% 14.8 80.9% 14.8 80.9% 14.8 81.9% 14.8 81.9% 14.8 81.1% 14.8 81.1% 14.8 80.0% 14.8 80.0% 14.8 80.0% 14.8 80.2% 14.8 80.2% 14.8 80.5% 14.8 80.5% 14.8 80.5% 14.8 80.7% 14.8 80.7% 14.8 80.7% 14.8 80.7% 14.8 80.7% 14.8 80.7% 14.8 81.0% 14.8 80.7% 14.8 80.7% 14.8 80.7% 14.8 80.7% 14.8 80.7% 14.8 80.7% 12.0 </td
<td>PA 1 Membr PA 1 Membr 8 17.74 8 17.74 8 17.74 1 18.44 5 18.51 6 18.62 3 18.51 6 18.00 0 18.20 6 18.000 6 18.000 5 18.000 5 18.000 5 18.000 5 18.000 5 18.000 5 18.000 5 18.000 5 18.000 6 18.000 7 18.201 8 18.01 9 18.02 9 18.01 9 14.000 10 15.32 9 14.000 18.02 18.02</td> <td>anes
8.38
7.66
7.66
7.20
7.10
7.97
7.97
7.97
7.97
7.97
7.97
7.97
7.97
7.97
7.97
7.97
7.97
7.97
7.97
7.97
7.97
7.97
7.97
7.97
7.97
7.97
7.97
7.97
7.97
7.97
7.97
7.97
7.97
7.97
7.97
7.97
7.97
7.97
7.97
7.97
7.97
7.97
7.97
7.97
7.97
7.97
7.97
7.97
7.97
7.97
7.97
7.97
7.97
7.97
7.97
7.97
7.97
7.97
7.97
7.97
7.97
7.97
7.97
7.97
7.97
7.97
7.97
7.97
7.97
7.97
7.97
7.97
7.97
7.97
7.97
7.97
7.97
7.97
7.97
7.97
7.97
7.97
7.97
7.97
7.97
7.97
7.97
7.97
7.97
7.97
7.97
7.82
7.82
7.82
7.87
7.87
7.87
7.87
7.87
7.87
7.87
7.87
7.87
7.87
7.87
7.87
7.87
7.87
7.87
7.87
7.87
7.87
7.87
7.87
7.87
7.87
7.87
7.87
7.87
7.87
7.87
7.87
7.87
7.87
7.87
7.87
7.87
7.87
7.87
7.87
7.87
7.87
7.87
7.87
7.87
7.87
7.87
7.87
7.87
7.87
7.87
7.87
7.87
7.87
7.87
7.87
7.87
7.87
7.87
7.87
7.87
7.87
7.87
7.87
7.87
7.87
7.87
7.87
7.87
7.87
7.87
7.87
7.87
7.87
7.87
7.87
7.87
7.87
7.87
7.87
7.87
7.87
7.87
7.87
7.87
7.87
7.87
7.87
7.87
7.87
7.87
7.87
7.87
7.87
7.87
7.87
7.87
7.87
7.87
7.87
7.87
7.87
7.87
7.87
7.87
7.87
7.87
7.87
7.87
7.87
7.87
7.87
7.87
7.87
7.87
7.87
7.87
7.87
7.87
7.87
7.87
7.87
7.87
7.87
7.87
7.87
7.87
7.87
7.87
7.87
7.87
7.87
7.87
7.87
7.87
7.87
7.87
7.87
7.87
7.87
7.87
7.87
7.87
7.87
7.87
7.87
7.87
7.87
7.87
7.87
7.87
7.87
7.87
7.87
7.87
7.87
7.87
7.87
7.87
7.87
7.87
7.87
7.87
7.87
7.87
7.87
7.87
7.87
7.87
7.87
7.87
7.87
7.87
7.87
7.87
7.87
7.87
7.87
7.87
7.87
7.87
7.87
7.87
7.87
7.87
7.87
7.87
7.87
7.87
7.87
7.87
7.87
7.87
7.87
7.87
7.87
7.87
7.87
7.87
7.87
7.87
7.87
7.87
7.87
7.87
7.87
7.87
7.87
7.87
7.87
7.87
7.87
7.87
7.87
7.87
7.87
7.87
7.87
7.87
7.87
7.87
7.87
7.87
7.87
7.87
7.87
7.87
7.87
7.87
7.87
7.87
7.87
7.87
7.87
7.87
7.87
7.87
7.87
7.87
7.87
7.87
7.87
7.87
7.87
7.87
7.87
7.87
7.87
7.87
7.87
7</td> <td>0.63
0.64
0.65
0.67
0.66
0.63
0.63
0.63
0.63
0.63
0.63
0.63</td> <td>81.0
80.0
79.0
79.0
78.0
78.0
78.0
80.0
80.0
80.0
80.0
80</td> <td>BA:
35.2
35.3
35.5
35.1
35.5
35.1
34.9
34.8
34.8
34.8
34.8
34.8
34.8
34.8
34.8
34.8
34.8
34.8
34.8
34.8
34.8
34.8
34.8
34.9
34.9
34.9
34.9
34.9
34.9
34.9
34.9
34.9
34.9
34.9
34.9
34.9
34.9
34.9
34.9
34.9
34.9
34.9
34.8
34.8
34.8
34.8
34.8
34.8
34.8
34.8
34.8
34.8
34.8
34.8
34.8
34.8
34.8
34.8
34.8
34.8
34.8
34.8
34.8
34.8
34.8
34.8
34.8
34.8
34.8
34.8
34.8
34.8
34.8
34.8
34.8
34.8
34.8
34.8
34.8
34.8
34.8
34.8
34.8
34.8
34.8
34.8
34.8
34.8
34.8
34.8
34.8
34.8
34.8
34.8
34.8
34.8
34.8
34.8
34.8
34.8
34.8
34.8
34.8
34.8
34.8
34.8
34.8
34.8
34.8
34.8
34.8
34.8
34.8
34.8
34.8
34.8
34.8
34.8
34.8
34.8
34.8
34.8
34.8
34.9
34.9
34.9
34.9
34.9
34.9
34.9
34.9
34.9
34.9
34.9
34.9
34.9
34.9
34.9
34.9
34.9
34.9
34.9
34.9
34.9
34.9
34.9
34.9
34.9
34.9
34.9
34.9
34.9
34.9
34.9
34.9
34.9
34.9
34.9
34.9
34.9
34.9
34.9
34.9
34.9
34.9
34.9
34.9
34.9
34.9
34.9
34.9
34.9
34.9
34.9
34.9
34.9
34.9
34.9
34.9
34.9
34.9
34.9
34.9
34.9
34.9
34.9
34.9
34.9
34.9
34.9
34.9
34.9
34.9
34.9
34.9
34.9
34.9
34.9
34.9
34.9
34.9
34.9
34.9
34.9
34.9
34.9
34.9
34.9
34.9
34.9
34.9
34.9
34.9
34.9
34.9
34.9
34.9
34.9
34.9
34.9
34.9
34.9
34.9
34.9
34.9
34.9
34.9
34.9
34.9
34.9
34.9
34.9
34.9
34.9
34.9
34.9
34.9
34.9
34.9
34.9
34.9
34.9
34.9
34.9
34.9
34.9
34.9
34.9
34.9
34.9
34.9
34.9
34.9
34.9
34.9
34.9
34.9
34.9
34.9
34.9
34.9
34.9
34.9
34.9
34.9
34.9
34.9
34.9
34.9
34.9
34.9
34.9
34.9
34.9
34.9
34.9
34.9
34.9
34.9
34.9
34.9
34.9
34.9
34.9
34.9
34.9
34.9
34.9
34.9
34.9
34.9
34.9
34.9
34.9
34.9
34.9
34.9
34.9
34.9
34.9
34.9
34.9
34.9
34.9
34.9
34.9
34.9
34.9
34.9
34.9
34.9
34.9
34.9
34.9
34.9
34.9
34.9
34.9
34.9
34.9
34.9
34.9
34.9
34.9
34.9
34.9
34.9
34.9
34.9
34.9
34.9
34.9
34.9
34.9
34.9
34.9
34.9
34.9
34.9
34.9
3</td>
<td>SELINE
30.1
30.2
30.1
30.1
30.1
30.1
30.1
30.2
30.2
30.2
30.2
30.2
30.2
30.2
30.2
30.3
30.2
30.3
30.2
30.3
30.2
30.3
30.2
30.3
30.2
30.3
30.2
30.2
30.3
30.2
30.2
30.2
30.2
30.2
30.2
30.2
30.2
30.2
30.2
30.2
30.2
30.2
30.2
30.2
30.2
30.2
30.2
30.2
30.2
30.2
30.2
30.2
30.2
30.2
30.2
30.2
30.2
30.2
30.2
30.2
30.2
30.2
30.2
30.2
30.2
30.2
30.2
30.2
30.2
30.2
30.2
30.2
30.2
30.2
30.2
30.2
30.2
30.2
30.2
30.2
30.2
30.2
30.2
30.2
30.2
30.2
30.2
30.2
30.2
30.2
30.2
30.2
30.2
30.2
30.2
30.2
30.2
30.2
30.2
30.2
30.2
30.2
30.2
30.2
30.2
30.2
30.2
30.2
30.2
30.2
30.2
30.2
30.2
30.2
30.2
30.2
30.2
30.2
30.2
30.2
30.2
30.2
30.2
30.2
30.2
30.2
30.2
30.2
30.2
30.2
30.2
30.2
30.2
30.2
30.2
30.2
30.2
30.2
30.2
30.2
30.2
30.2
30.2
30.2
30.2
30.2
30.2
30.2
30.2
30.2
30.2
30.2
30.2
30.2
30.2
30.2
30.2
30.2
30.2
30.2
30.2
30.2
30.2
30.2
30.2
30.2
30.2
30.2
30.2
30.2
30.2
30.2
30.2
30.2
30.2
30.2
30.2
30.2
30.2
30.2
30.2
30.2
30.2
30.2
30.2
30.2
30.2
30.2
30.2
30.2
30.2
30.2
30.2
30.2
30.2
30.2
30.2
30.2
30.2
30.2
30.2
30.2
30.2
30.2
30.2
30.2
30.2
30.2
30.2
30.2
30.2
30.2
30.2
30.2
30.2
30.2
30.2
30.2
30.2
30.2
30.2
30.2
30.2
30.2
30.2
30.2
30.2
30.2
30.2
30.2
30.2
30.2
30.2
30.2
30.2
30.2
30.2
30.2
30.2
30.2
30.2
30.2
30.2
30.2
30.2
30.2
30.2
30.2
30.2
30.2
30.2
30.2
30.2
30.2
30.2
30.2
30.2
30.2
30.2
30.2
30.2
30.2
30.2
30.2
30.2
30.2
30.2
30.2
30.2
30.2
30.2
30.2
30.2
30.2
30.2
30.2
30.2
30.2
30.2
30.2
30.2
30.2
30.2
30.2
30.2
30.2
30.2
30.2
30.2
30.2
30.2
30.2
30.2
30.2
30.2
30.2
30.2
30.2
30.2
30.2
30.2
30.2
30.2
30.2
30.2
30.2
30.2
30.2
30.2
30.2
30.2
30.2
30.2
30.2
30.2
30.2
30.2
30.2
30.2
30.2
30.2
30.2
30.2
30.2
30.2
30.2
30.2
30.2
30.2
30.2
30.2
30.2
30.2
30.2
30.2
30.2
30.2
30.2
30.2
30.2</td> <td>29.3
29.4
29.5
29.2
29.3
29.4
29.2
29.3
29.2
29.2
29.2
29.2
29.2
29.2</td> <td>25.0
25.1
25.0
24.8
24.9
24.7
24.9
24.7
24.9
24.7
24.9
24.9
24.9
24.9
25.0
25.0
25.0
25.0
25.0
25.0
25.0
25.0</td> <td>178 192 188 200 190 200 200 212 200 212 195 211 181 199 181 199 180 198 180 199 180 199 180 199 180 199 180 199 180 199 180 199 180 199 180 199 180 199 180 199 180 199 180 199 180 199 180 199 180 199 180 197 161 170</td> <td>154
154
165
169
177
180
177
180
177
180
177
180
177
180
185
185
185
185
185
185
185
185
185
185</td> <td>180
190
192
202
203
198
183
185
184
182
182
182
182
182
182
182
182
182
182</td> <td>7.1
7.0
7.0
7.0
7.0
7.1
7.1
7.0
7.1
7.1
7.0
7.1
7.0
7.1
7.0
5.9
5.5
5.5
5.5
5.5
5.5
5.5
5.5
5.5
5.5</td> <td>88.2
88.3
88.1
88.3
88.4
88.3
88.4
88.2
88.0
88.0
88.0
88.0
88.0
88.0
88.0
88.4
88.2
88.3
88.4
88.3
88.4
88.3
88.4
88.3
88.4
88.3
88.4
88.3
88.4
88.3
88.4
88.3
88.4
88.3
88.4
88.3
88.4
88.3
88.4
88.3
88.4
88.3
88.4
88.3
88.4
88.4
88.4
88.4
88.4
88.4
88.4
88.4
88.4
88.4
88.4
88.4
88.4
88.4
88.4
88.4
88.4
88.4
88.4
88.4
88.4
88.4
88.4
88.4
88.4
88.4
88.4
88.4
88.4
88.4
88.4
88.4
88.4
88.4
88.4
88.4
88.4
88.4
88.4
88.4
88.4
88.4
88.4
88.4
88.4
88.4
88.4
88.4
88.4
88.4
88.4
88.4
88.4
88.4
88.4
88.4
88.4
88.4
88.4
88.4
88.4
88.4
88.4
88.4
88.4
88.4
88.4
88.4
88.4
88.4
88.4
88.4
88.4
88.4
88.4
88.4
88.4
88.4
88.4
88.4
88.4
88.4
88.4
88.4
88.4
88.4
88.4
88.4
88.4
88.4
88.4
88.4
88.4
88.4
88.4
88.4
88.4
88.4
88.4
88.4
88.4
88.4
88.4
88.4
88.4
88.4
88.4
88.4
88.4
88.4
88.4
88.4
88.4
88.4
88.4
88.4
88.4
88.4
88.4
88.4
88.4
88.4
88.4
88.4
88.4
88.4
88.4
88.4
88.4
88.4
88.4
88.4
88.4
88.4
88.4
88.4
88.4
88.4
88.4
88.4
88.4
88.4
88.4
88.4
88.4
88.4
88.4
88.4
88.4
88.4
88.4
88.4
88.4
88.4
88.4
88.4
88.4
88.4
88.4
88.4
88.4
88.4
88.4
88.4
88.4
88.4
88.4
88.4
88.4
88.4
88.4
88.4
88.4
88.4
88.4
88.4
88.4
88.4
88.4
88.4
88.4
88.4
88.4
88.4
88.4
88.4
88.4
88.4
88.4
88.4
88.4
88.4
88.4
88.4
88.4
88.4
88.4
88.4
88.4
88.4
88.4
88.4
88.4
88.4
88.4
88.4
88.4
88.4
88.4
88.4
88.4
88.4
88.4
88.4
88.4
88.4
88.4
88.4
88.4
88.4
88.4
88.4
88.4
88.4
88.4
88.4
88.4
88.4
88.4
88.4
88.4
88.4
88.4
88.4
88.4
88.4
88.4
88.4
88.4
88.4
88.4
88.4
88.4
88.4
88.4
88.4
88.4
88.4
88.4
88.4
88.4
88.4
88.4
88.4
88.4
88.4
88.4
88.4
88.4
88.4
88.4
88.4
88.4
88.4
88.4
88.4
88.4
88.4
88.4
88.4
88.4
88.4
88.4
88.4
88.4
88.4
88.4
88.4
88.4
88.4
88.4
88.4
88.4
88.4
88.4
88.4
88.4
88.4
88.4
88.4
88.4
88.4
88.4
88.4
88.4
88.4
88.4</td>
<td>20.21
20.34
20.54
20.50
20.42
20.25
20.22
20.23
20.84
20.93
20.71
20.71
20.77
20.53
20.71
20.77
20.53
20.77
20.63
20.27
20.63
20.27
20.63
20.27
20.63
20.30
20.30
20.30
20.30
20.30
20.30
20.31
20.54
20.54
20.55
20.25
20.25
20.25
20.25
20.25
20.25
20.25
20.25
20.25
20.25
20.25
20.25
20.25
20.25
20.25
20.25
20.25
20.25
20.25
20.25
20.25
20.25
20.25
20.25
20.25
20.25
20.25
20.25
20.25
20.25
20.25
20.25
20.25
20.25
20.25
20.25
20.25
20.25
20.25
20.25
20.25
20.25
20.25
20.25
20.25
20.25
20.25
20.25
20.25
20.25
20.25
20.25
20.25
20.25
20.25
20.27
20.25
20.27
20.25
20.27
20.25
20.27
20.25
20.27
20.27
20.27
20.27
20.27
20.27
20.27
20.27
20.27
20.27
20.27
20.27
20.27
20.27
20.27
20.27
20.27
20.27
20.27
20.27
20.27
20.27
20.27
20.27
20.27
20.27
20.27
20.27
20.27
20.27
20.27
20.27
20.27
20.27
20.27
20.27
20.27
20.27
20.27
20.27
20.27
20.27
20.27
20.27
20.27
20.27
20.27
20.27
20.25
20.27
20.25
20.27
20.25
20.27
20.25
20.27
20.27
20.27
20.25
20.27
20.27
20.27
20.27
20.27
20.27
20.27
20.27
20.27
20.27
20.27
20.27
20.27
20.27
20.27
20.27
20.27
20.27
20.27
20.27
20.27
20.27
20.27
20.27
20.27
20.27
20.27
20.27
20.27
20.27
20.27
20.27
20.27
20.27
20.27
20.27
20.27
20.27
20.27
20.27
20.27
20.27
20.27
20.27
20.27
20.27
20.27
20.27
20.27
20.27
20.27
20.27
20.27
20.27
20.27
20.27
20.27
20.27
20.27
20.27
20.27
20.27
20.27
20.27
20.27
20.27
20.27
20.27
20.27
20.27
20.27
20.27
20.27
20.27
20.27
20.27
20.27
20.27
20.27
20.27
20.27
20.27
20.27
20.27
20.27
20.27
20.27
20.27
20.27
20.27
20.27
20.27
20.27
20.27
20.27
20.27
20.27
20.27
20.27
20.27
20.27
20.27
20.27
20.27
20.27
20.27
20.27
20.27
20.27
20.27
20.27
20.27
20.27
20.27
20.27
20.27
20.27
20.27
20.27
20.27
20.27
20.27
20.27
20.27
20.27
20.27
20.27
20.27
20.27
20.27
20.27
20.27
20.27
20.27
20.27
20.27
20.27
20.27
20.27
20.27
20.27
20.27
20.27
20.27
20.27
20.27
20.27
20.27
20.27
20.27
20.27
20.27
20.27
20.27
20.27
20.27
20.27
20.27
20.27
20.27
20.27
20.27
20.27
20.27
20.27
20.27
20.27
20.27
20.27
20.27
20.27
20.27
20.27
20.27
20.27
20.27
20.27
20.27
20.27
20.27
20.27
20.27
20.27
20.27</td> <td>32.94
34.50
34.27
34.48
34.65
34.78
34.78
34.72
35.73
34.72
35.73
33.95
34.00
33.95
34.00
34.08
34.08
34.16
34.08
34.10
34.10
33.72
34.02
23.76</td> <td>69.00
71.00
71.70
72.00
72.40
72.40
72.40
70.80
70.00
70.00
70.00
70.00
70.00
70.00
70.00
70.00
70.00
70.00
70.00
70.00
70.00
70.00
70.00
70.50
70.50</td> <td>16.30
14.90
14.90
14.90
14.00
13.80
15.50
15.50
15.50
15.50
15.50
15.50
15.50
15.50
15.50
15.20
15.30
15.30
8.30</td> <td>86.8
86.7
86.4
86.6
86.7
86.5
86.5
86.9
86.6
86.6
86.6
86.6
86.6
86.5
86.4
86.4
86.4
86.4
86.5
86.6
86.5
86.6
86.6
86.6
86.6
86.6</td> <td>19.41
19.23
19.25
20.25
20.25
20.29
20.02
18.91
19.36
18.90
19.28
19.04
18.74
20.15
18.870
19.28
19.04
18.74
18.74
18.75
18.76
19.40
19.40
19.40
19.40
19.40
19.40
19.40
19.40
19.40
19.40
19.40
19.40
19.40
19.40
19.40
19.40
19.40
19.40
19.40
19.40
19.40
19.40
19.40
19.40
19.40
19.40
19.40
19.40
19.40
19.40
19.40
19.40
19.40
19.40
19.40
19.40
19.40
19.40
19.40
19.40
19.40
19.40
19.40
19.40
19.40
19.40
19.40
19.40
19.40
19.40
19.40
19.40
19.40
19.40
19.40
19.40
19.40
19.40
19.40
19.40
19.40
19.40
19.40
19.40
19.40
19.40
19.40
19.40
19.40
19.40
19.40
19.40
19.40
19.40
19.40
19.40
19.40
19.40
19.40
19.40
19.40
19.40
19.40
19.40
19.40
19.40
19.40
19.40
19.40
19.40
19.40
19.40
19.40
19.40
19.40
19.40
19.40
19.40
19.40
19.40
19.40
19.40
19.40
19.40
19.40
19.40
19.40
19.40
19.40
19.40
19.40
19.40
19.40
19.40
19.40
19.40
19.40
19.40
19.40
19.40
19.40
19.40
19.40
19.40
19.40
19.40
19.40
19.40
19.40
19.40
19.40
19.40
19.40
19.40
19.40
19.40
19.40
19.40
19.40
19.40
19.40
19.40
19.40
19.40
19.40
19.40
19.40
19.40
19.40
19.40
19.40
19.40
19.40
19.40
19.40
19.40
19.40
19.40
19.40
19.40
19.40
19.40
19.40
19.40
19.40
19.40
19.40
19.40
19.40
19.40
19.40
19.40
19.40
19.40
19.40
19.40
19.40
19.40
19.40
19.40
19.40
19.40
19.40
19.40
19.40
19.40
19.40
19.40
19.40
19.40
19.40
19.40
19.40
19.40
19.40
19.40
19.40
19.40
19.40
19.40
19.40
19.40
19.40
19.40
19.40
19.40
19.40
19.40
19.40
19.40
19.40
19.40
19.40
19.40
19.40
19.40
19.40
19.40
19.40
19.40
19.40
19.40
19.40
19.40
19.40
19.40
19.40
19.40
19.40
19.40
19.40
19.40
19.40
19.40
19.40
19.40
19.40
19.40
19.40
19.40
19.40
19.40
19.40
19.40
19.40
19.40
19.40
19.40
19.40
19.40
19.40
19.40
19.40
19.40
19.40
19.40
19.40
19.40
19.40
19.40
19.40
19.40
19.40
19.40
19.40
19.40
19.40
19.40
19.40
19.40
19.40
19.40
19.40
19.40
19.40
19.40
19.40
19.40
19.40
19.40
19.40
19.40
19.40
19.40
19.40
19.40
19.40
19.40
19.40
19.40
19.40
19.40
19.40
19.40
19.40
19.40
19.40
19.40
19.40
19.40
19.40
19.40
19.40
19.40
19.40
19.40
19.40
19.40
19.40
19.40
19.40
19.40
19.40
19.40
19.40
19.40
19.40
19.40
19.40
19.40</td> <td>12.45
12.64
12.85
12.84
13.12
13.15
12.45
12.45
12.45
12.44
12.40
12.43
12.46
12.43
12.46
12.43
12.40
12.43
12.40
12.37
12.41</td> <td>3.07
2.474
2.748
3.135
2.889
3.18
3.106
3.111
3.084
2.984
3.106
3.112
3.106
3.112
3.106
3.112
3.125
3.112
3.125
3.125
3.125
3.838
2.934
3.05
3.857
3.838
2.896
3.21</td>
<td>0.782
0.785
0.785
0.775
0.775
0.775
0.775
0.782
0.784
0.784
0.784
0.784
0.784
0.784
0.784
0.785
0.785
0.785
0.785
0.785
0.785
0.785
0.785
0.785
0.775
0.775
0.775
0.775
0.775
0.775
0.775
0.775
0.775
0.775
0.775
0.775
0.775
0.775
0.775
0.775
0.775
0.775
0.775
0.775
0.775
0.775
0.775
0.775
0.775
0.775
0.775
0.775
0.775
0.775
0.775
0.775
0.775
0.775
0.775
0.775
0.775
0.775
0.775
0.775
0.775
0.775
0.775
0.775
0.775
0.775
0.775
0.775
0.775
0.775
0.775
0.775
0.775
0.775
0.775
0.775
0.775
0.775
0.775
0.775
0.775
0.775
0.775
0.775
0.775
0.775
0.775
0.775
0.775
0.775
0.775
0.775
0.775
0.775
0.775
0.775
0.775
0.775
0.775
0.775
0.775
0.775
0.778
0.778
0.778
0.778
0.778
0.778
0.778
0.778
0.778
0.778
0.778
0.778
0.778
0.778
0.778
0.778
0.778
0.778
0.778
0.778
0.778
0.778
0.778
0.778
0.778
0.778
0.778
0.778
0.778
0.778
0.778
0.778
0.778
0.778
0.778
0.778
0.778
0.777
0.777
0.777
0.777
0.777
0.777
0.777
0.777
0.777
0.777
0.777
0.777
0.777
0.777
0.777
0.777
0.777
0.777
0.777
0.777
0.777
0.777
0.777
0.777
0.777
0.777
0.777
0.777
0.777
0.777
0.777
0.777
0.777
0.777
0.777
0.777
0.777
0.777
0.777
0.777
0.777
0.777
0.777
0.777
0.777
0.777
0.777
0.7770
0.7770
0.7770
0.7770
0.7770
0.7770
0.7770
0.7770
0.7770
0.7770
0.7770
0.7770
0.7770
0.7770
0.7770
0.7770
0.7770
0.7770
0.7770
0.7770
0.77700
0.77700
0.77700
0.77700000000</td> <td>2 1.3.2 7 1.1.3 8 1.1.4 8 1.1.1 8 1.1.1 8 1.1.1 9 1.0.1 1.1.1 1.1.1 1.1.2 1.1.1 1.1.2 1.1.1 1.1.1 1.1.1 1.1.1 1.1.1 1.1.1 1.1.1 1.1.1 1.1.1 1.1.1 1.1.1 1.1.1 1.1.1 1.1.1 1.1.1 1.1.1 1.1.1 1.1.1 1.1.1 1.1.1 1.1.1 1.1.1 1.1.1 1.1.1 1.1.1 1.1.1 1.1.1 1.1.1 1.1.1 1.1.1 1.1.1 1.1.1 1.1.1</td> <td>30 10 30 10 30 10 30 10 30 10 30 10 30 10 30 10 30 10 30 10 30 10 30 10 30 10 30 10 30 10 30 10 30 10 30 10 40 6 70 10</td> <td>.1 2 .3 1 .6 1 .7 1 .9 2 .1 2 .2 2 .2 2 .3 1 .1 2 .1 2 .2 2 .1 2 .2 2 .2 2 .2 2 .2 2 .2 2 .2 2 .2 2 .2 2 .2 2 .2 2 .2 2 .2 2 .2 2 .2 2 .1 .3 .1 .3 .9 1 .6 2</td> <td>5</td>

 | PA 1 Membr PA 1 Membr 8 17.74 8 17.74 8 17.74 1 18.44 5 18.51 6 18.62 3 18.51 6 18.00 0 18.20 6 18.000 6 18.000 5 18.000 5 18.000 5 18.000 5 18.000 5 18.000 5 18.000 5 18.000 5 18.000 6 18.000 7 18.201 8 18.01 9 18.02 9 18.01 9 14.000 10 15.32 9 14.000 18.02 18.02

 | anes
8.38
7.66
7.66
7.20
7.10
7.97
7.97
7.97
7.97
7.97
7.97
7.97
7.97
7.97
7.97
7.97
7.97
7.97
7.97
7.97
7.97
7.97
7.97
7.97
7.97
7.97
7.97
7.97
7.97
7.97
7.97
7.97
7.97
7.97
7.97
7.97
7.97
7.97
7.97
7.97
7.97
7.97
7.97
7.97
7.97
7.97
7.97
7.97
7.97
7.97
7.97
7.97
7.97
7.97
7.97
7.97
7.97
7.97
7.97
7.97
7.97
7.97
7.97
7.97
7.97
7.97
7.97
7.97
7.97
7.97
7.97
7.97
7.97
7.97
7.97
7.97
7.97
7.97
7.97
7.97
7.97
7.97
7.97
7.97
7.97
7.97
7.97
7.97
7.97
7.97
7.97
7.82
7.82
7.82
7.87
7.87
7.87
7.87
7.87
7.87
7.87
7.87
7.87
7.87
7.87
7.87
7.87
7.87
7.87
7.87
7.87
7.87
7.87
7.87
7.87
7.87
7.87
7.87
7.87
7.87
7.87
7.87
7.87
7.87
7.87
7.87
7.87
7.87
7.87
7.87
7.87
7.87
7.87
7.87
7.87
7.87
7.87
7.87
7.87
7.87
7.87
7.87
7.87
7.87
7.87
7.87
7.87
7.87
7.87
7.87
7.87
7.87
7.87
7.87
7.87
7.87
7.87
7.87
7.87
7.87
7.87
7.87
7.87
7.87
7.87
7.87
7.87
7.87
7.87
7.87
7.87
7.87
7.87
7.87
7.87
7.87
7.87
7.87
7.87
7.87
7.87
7.87
7.87
7.87
7.87
7.87
7.87
7.87
7.87
7.87
7.87
7.87
7.87
7.87
7.87
7.87
7.87
7.87
7.87
7.87
7.87
7.87
7.87
7.87
7.87
7.87
7.87
7.87
7.87
7.87
7.87
7.87
7.87
7.87
7.87
7.87
7.87
7.87
7.87
7.87
7.87
7.87
7.87
7.87
7.87
7.87
7.87
7.87
7.87
7.87
7.87
7.87
7.87
7.87
7.87
7.87
7.87
7.87
7.87
7.87
7.87
7.87
7.87
7.87
7.87
7.87
7.87
7.87
7.87
7.87
7.87
7.87
7.87
7.87
7.87
7.87
7.87
7.87
7.87
7.87
7.87
7.87
7.87
7.87
7.87
7.87
7.87
7.87
7.87
7.87
7.87
7.87
7.87
7.87
7.87
7.87
7.87
7.87
7.87
7.87
7.87
7.87
7.87
7.87
7.87
7.87
7.87
7.87
7.87
7.87
7.87
7.87
7.87
7.87
7.87
7.87
7.87
7.87
7.87
7.87
7.87
7.87
7.87
7.87
7.87
7.87
7.87
7.87
7.87
7.87
7.87
7.87
7.87
7.87
7.87
7.87
7.87
7.87
7.87
7.87
7.87
7.87
7.87
7.87
7.87
7.87
7.87
7.87
7.87
7.87
7.87
7.87
7.87
7.87
7.87
7.87
7.87
7.87
7.87
7.87
7 | 0.63
0.64
0.65
0.67
0.66
0.63
0.63
0.63
0.63
0.63
0.63
0.63 | 81.0
80.0
79.0
79.0
78.0
78.0
78.0
80.0
80.0
80.0
80.0
80 |
BA:
35.2
35.3
35.5
35.1
35.5
35.1
34.9
34.8
34.8
34.8
34.8
34.8
34.8
34.8
34.8
34.8
34.8
34.8
34.8
34.8
34.8
34.8
34.8
34.9
34.9
34.9
34.9
34.9
34.9
34.9
34.9
34.9
34.9
34.9
34.9
34.9
34.9
34.9
34.9
34.9
34.9
34.9
34.8
34.8
34.8
34.8
34.8
34.8
34.8
34.8
34.8
34.8
34.8
34.8
34.8
34.8
34.8
34.8
34.8
34.8
34.8
34.8
34.8
34.8
34.8
34.8
34.8
34.8
34.8
34.8
34.8
34.8
34.8
34.8
34.8
34.8
34.8
34.8
34.8
34.8
34.8
34.8
34.8
34.8
34.8
34.8
34.8
34.8
34.8
34.8
34.8
34.8
34.8
34.8
34.8
34.8
34.8
34.8
34.8
34.8
34.8
34.8
34.8
34.8
34.8
34.8
34.8
34.8
34.8
34.8
34.8
34.8
34.8
34.8
34.8
34.8
34.8
34.8
34.8
34.8
34.8
34.8
34.8
34.9
34.9
34.9
34.9
34.9
34.9
34.9
34.9
34.9
34.9
34.9
34.9
34.9
34.9
34.9
34.9
34.9
34.9
34.9
34.9
34.9
34.9
34.9
34.9
34.9
34.9
34.9
34.9
34.9
34.9
34.9
34.9
34.9
34.9
34.9
34.9
34.9
34.9
34.9
34.9
34.9
34.9
34.9
34.9
34.9
34.9
34.9
34.9
34.9
34.9
34.9
34.9
34.9
34.9
34.9
34.9
34.9
34.9
34.9
34.9
34.9
34.9
34.9
34.9
34.9
34.9
34.9
34.9
34.9
34.9
34.9
34.9
34.9
34.9
34.9
34.9
34.9
34.9
34.9
34.9
34.9
34.9
34.9
34.9
34.9
34.9
34.9
34.9
34.9
34.9
34.9
34.9
34.9
34.9
34.9
34.9
34.9
34.9
34.9
34.9
34.9
34.9
34.9
34.9
34.9
34.9
34.9
34.9
34.9
34.9
34.9
34.9
34.9
34.9
34.9
34.9
34.9
34.9
34.9
34.9
34.9
34.9
34.9
34.9
34.9
34.9
34.9
34.9
34.9
34.9
34.9
34.9
34.9
34.9
34.9
34.9
34.9
34.9
34.9
34.9
34.9
34.9
34.9
34.9
34.9
34.9
34.9
34.9
34.9
34.9
34.9
34.9
34.9
34.9
34.9
34.9
34.9
34.9
34.9
34.9
34.9
34.9
34.9
34.9
34.9
34.9
34.9
34.9
34.9
34.9
34.9
34.9
34.9
34.9
34.9
34.9
34.9
34.9
34.9
34.9
34.9
34.9
34.9
34.9
34.9
34.9
34.9
34.9
34.9
34.9
34.9
34.9
34.9
34.9
34.9
34.9
34.9
34.9
34.9
34.9
34.9
34.9
34.9
34.9
34.9
34.9
34.9
34.9
34.9
34.9
34.9
34.9
34.9
34.9
34.9
34.9
34.9
3 | SELINE
30.1
30.2
30.1
30.1
30.1
30.1
30.1
30.2
30.2
30.2
30.2
30.2
30.2
30.2
30.2
30.3
30.2
30.3
30.2
30.3
30.2
30.3
30.2
30.3
30.2
30.3
30.2
30.2
30.3
30.2
30.2
30.2
30.2
30.2
30.2
30.2
30.2
30.2
30.2
30.2
30.2
30.2
30.2
30.2
30.2
30.2
30.2
30.2
30.2
30.2
30.2
30.2
30.2
30.2
30.2
30.2
30.2
30.2
30.2
30.2
30.2
30.2
30.2
30.2
30.2
30.2
30.2
30.2
30.2
30.2
30.2
30.2
30.2
30.2
30.2
30.2
30.2
30.2
30.2
30.2
30.2
30.2
30.2
30.2
30.2
30.2
30.2
30.2
30.2
30.2
30.2
30.2
30.2
30.2
30.2
30.2
30.2
30.2
30.2
30.2
30.2
30.2
30.2
30.2
30.2
30.2
30.2
30.2
30.2
30.2
30.2
30.2
30.2
30.2
30.2
30.2
30.2
30.2
30.2
30.2
30.2
30.2
30.2
30.2
30.2
30.2
30.2
30.2
30.2
30.2
30.2
30.2
30.2
30.2
30.2
30.2
30.2
30.2
30.2
30.2
30.2
30.2
30.2
30.2
30.2
30.2
30.2
30.2
30.2
30.2
30.2
30.2
30.2
30.2
30.2
30.2
30.2
30.2
30.2
30.2
30.2
30.2
30.2
30.2
30.2
30.2
30.2
30.2
30.2
30.2
30.2
30.2
30.2
30.2
30.2
30.2
30.2
30.2
30.2
30.2
30.2
30.2
30.2
30.2
30.2
30.2
30.2
30.2
30.2
30.2
30.2
30.2
30.2
30.2
30.2
30.2
30.2
30.2
30.2
30.2
30.2
30.2
30.2
30.2
30.2
30.2
30.2
30.2
30.2
30.2
30.2
30.2
30.2
30.2
30.2
30.2
30.2
30.2
30.2
30.2
30.2
30.2
30.2
30.2
30.2
30.2
30.2
30.2
30.2
30.2
30.2
30.2
30.2
30.2
30.2
30.2
30.2
30.2
30.2
30.2
30.2
30.2
30.2
30.2
30.2
30.2
30.2
30.2
30.2
30.2
30.2
30.2
30.2
30.2
30.2
30.2
30.2
30.2
30.2
30.2
30.2
30.2
30.2
30.2
30.2
30.2
30.2
30.2
30.2
30.2
30.2
30.2
30.2
30.2
30.2
30.2
30.2
30.2
30.2
30.2
30.2
30.2
30.2
30.2
30.2
30.2
30.2
30.2
30.2
30.2
30.2
30.2
30.2
30.2
30.2
30.2
30.2
30.2
30.2
30.2
30.2
30.2
30.2
30.2
30.2
30.2
30.2
30.2
30.2
30.2
30.2
30.2
30.2
30.2
30.2
30.2
30.2
30.2
30.2
30.2
30.2
30.2
30.2
30.2
30.2
30.2
30.2
30.2
30.2
30.2
30.2
30.2
30.2
30.2
30.2
30.2
30.2
30.2
30.2
30.2 | 29.3
29.4
29.5
29.2
29.3
29.4
29.2
29.3
29.2
29.2
29.2
29.2
29.2
29.2 | 25.0
25.1
25.0
24.8
24.9
24.7
24.9
24.7
24.9
24.7
24.9
24.9
24.9
24.9
25.0
25.0
25.0
25.0
25.0
25.0
25.0
25.0 | 178 192 188 200 190 200 200 212 200 212 195 211 181 199 181 199 180 198 180 199 180 199 180 199 180 199 180 199 180 199 180 199 180 199 180 199 180 199 180 199 180 199 180 199 180 199 180 199 180 199 180 197 161 170 | 154
154
165
169
177
180
177
180
177
180
177
180
177
180
185
185
185
185
185
185
185
185
185
185 | 180
190
192
202
203
198
183
185
184
182
182
182
182
182
182
182
182
182
182 | 7.1
7.0
7.0
7.0
7.0
7.1
7.1
7.0
7.1
7.1
7.0
7.1
7.0
7.1
7.0
5.9
5.5
5.5
5.5
5.5
5.5
5.5
5.5
5.5
5.5 |
88.2
88.3
88.1
88.3
88.4
88.3
88.4
88.2
88.0
88.0
88.0
88.0
88.0
88.0
88.0
88.4
88.2
88.3
88.4
88.3
88.4
88.3
88.4
88.3
88.4
88.3
88.4
88.3
88.4
88.3
88.4
88.3
88.4
88.3
88.4
88.3
88.4
88.3
88.4
88.3
88.4
88.3
88.4
88.3
88.4
88.4
88.4
88.4
88.4
88.4
88.4
88.4
88.4
88.4
88.4
88.4
88.4
88.4
88.4
88.4
88.4
88.4
88.4
88.4
88.4
88.4
88.4
88.4
88.4
88.4
88.4
88.4
88.4
88.4
88.4
88.4
88.4
88.4
88.4
88.4
88.4
88.4
88.4
88.4
88.4
88.4
88.4
88.4
88.4
88.4
88.4
88.4
88.4
88.4
88.4
88.4
88.4
88.4
88.4
88.4
88.4
88.4
88.4
88.4
88.4
88.4
88.4
88.4
88.4
88.4
88.4
88.4
88.4
88.4
88.4
88.4
88.4
88.4
88.4
88.4
88.4
88.4
88.4
88.4
88.4
88.4
88.4
88.4
88.4
88.4
88.4
88.4
88.4
88.4
88.4
88.4
88.4
88.4
88.4
88.4
88.4
88.4
88.4
88.4
88.4
88.4
88.4
88.4
88.4
88.4
88.4
88.4
88.4
88.4
88.4
88.4
88.4
88.4
88.4
88.4
88.4
88.4
88.4
88.4
88.4
88.4
88.4
88.4
88.4
88.4
88.4
88.4
88.4
88.4
88.4
88.4
88.4
88.4
88.4
88.4
88.4
88.4
88.4
88.4
88.4
88.4
88.4
88.4
88.4
88.4
88.4
88.4
88.4
88.4
88.4
88.4
88.4
88.4
88.4
88.4
88.4
88.4
88.4
88.4
88.4
88.4
88.4
88.4
88.4
88.4
88.4
88.4
88.4
88.4
88.4
88.4
88.4
88.4
88.4
88.4
88.4
88.4
88.4
88.4
88.4
88.4
88.4
88.4
88.4
88.4
88.4
88.4
88.4
88.4
88.4
88.4
88.4
88.4
88.4
88.4
88.4
88.4
88.4
88.4
88.4
88.4
88.4
88.4
88.4
88.4
88.4
88.4
88.4
88.4
88.4
88.4
88.4
88.4
88.4
88.4
88.4
88.4
88.4
88.4
88.4
88.4
88.4
88.4
88.4
88.4
88.4
88.4
88.4
88.4
88.4
88.4
88.4
88.4
88.4
88.4
88.4
88.4
88.4
88.4
88.4
88.4
88.4
88.4
88.4
88.4
88.4
88.4
88.4
88.4
88.4
88.4
88.4
88.4
88.4
88.4
88.4
88.4
88.4
88.4
88.4
88.4
88.4
88.4
88.4
88.4
88.4
88.4
88.4
88.4
88.4
88.4
88.4
88.4
88.4
88.4
88.4
88.4
88.4
88.4
88.4
88.4
88.4
88.4
88.4
88.4
88.4
88.4
88.4
88.4
88.4
88.4
88.4
88.4
88.4
88.4
88.4 | 20.21
20.34
20.54
20.50
20.42
20.25
20.22
20.23
20.84
20.93
20.71
20.71
20.77
20.53
20.71
20.77
20.53
20.77
20.63
20.27
20.63
20.27
20.63
20.27
20.63
20.30
20.30
20.30
20.30
20.30
20.30
20.31
20.54
20.54
20.55
20.25
20.25
20.25
20.25
20.25
20.25
20.25
20.25
20.25
20.25
20.25
20.25
20.25
20.25
20.25
20.25
20.25
20.25
20.25
20.25
20.25
20.25
20.25
20.25
20.25
20.25
20.25
20.25
20.25
20.25
20.25
20.25
20.25
20.25
20.25
20.25
20.25
20.25
20.25
20.25
20.25
20.25
20.25
20.25
20.25
20.25
20.25
20.25
20.25
20.25
20.25
20.25
20.25
20.25
20.25
20.27
20.25
20.27
20.25
20.27
20.25
20.27
20.25
20.27
20.27
20.27
20.27
20.27
20.27
20.27
20.27
20.27
20.27
20.27
20.27
20.27
20.27
20.27
20.27
20.27
20.27
20.27
20.27
20.27
20.27
20.27
20.27
20.27
20.27
20.27
20.27
20.27
20.27
20.27
20.27
20.27
20.27
20.27
20.27
20.27
20.27
20.27
20.27
20.27
20.27
20.27
20.27
20.27
20.27
20.27
20.27
20.25
20.27
20.25
20.27
20.25
20.27
20.25
20.27
20.27
20.27
20.25
20.27
20.27
20.27
20.27
20.27
20.27
20.27
20.27
20.27
20.27
20.27
20.27
20.27
20.27
20.27
20.27
20.27
20.27
20.27
20.27
20.27
20.27
20.27
20.27
20.27
20.27
20.27
20.27
20.27
20.27
20.27
20.27
20.27
20.27
20.27
20.27
20.27
20.27
20.27
20.27
20.27
20.27
20.27
20.27
20.27
20.27
20.27
20.27
20.27
20.27
20.27
20.27
20.27
20.27
20.27
20.27
20.27
20.27
20.27
20.27
20.27
20.27
20.27
20.27
20.27
20.27
20.27
20.27
20.27
20.27
20.27
20.27
20.27
20.27
20.27
20.27
20.27
20.27
20.27
20.27
20.27
20.27
20.27
20.27
20.27
20.27
20.27
20.27
20.27
20.27
20.27
20.27
20.27
20.27
20.27
20.27
20.27
20.27
20.27
20.27
20.27
20.27
20.27
20.27
20.27
20.27
20.27
20.27
20.27
20.27
20.27
20.27
20.27
20.27
20.27
20.27
20.27
20.27
20.27
20.27
20.27
20.27
20.27
20.27
20.27
20.27
20.27
20.27
20.27
20.27
20.27
20.27
20.27
20.27
20.27
20.27
20.27
20.27
20.27
20.27
20.27
20.27
20.27
20.27
20.27
20.27
20.27
20.27
20.27
20.27
20.27
20.27
20.27
20.27
20.27
20.27
20.27
20.27
20.27
20.27
20.27
20.27
20.27
20.27
20.27
20.27
20.27
20.27
20.27
20.27
20.27
20.27
20.27
20.27
20.27
20.27
20.27
20.27
20.27
20.27
20.27
20.27
20.27
20.27 | 32.94
34.50
34.27
34.48
34.65
34.78
34.78
34.72
35.73
34.72
35.73
33.95
34.00
33.95
34.00
34.08
34.08
34.16
34.08
34.10
34.10
33.72
34.02
23.76 | 69.00
71.00
71.70
72.00
72.40
72.40
72.40
70.80
70.00
70.00
70.00
70.00
70.00
70.00
70.00
70.00
70.00
70.00
70.00
70.00
70.00
70.00
70.00
70.50
70.50
 | 16.30
14.90
14.90
14.90
14.00
13.80
15.50
15.50
15.50
15.50
15.50
15.50
15.50
15.50
15.50
15.20
15.30
15.30
8.30 | 86.8
86.7
86.4
86.6
86.7
86.5
86.5
86.9
86.6
86.6
86.6
86.6
86.6
86.5
86.4
86.4
86.4
86.4
86.5
86.6
86.5
86.6
86.6
86.6
86.6
86.6 | 19.41
19.23
19.25
20.25
20.25
20.29
20.02
18.91
19.36
18.90
19.28
19.04
18.74
20.15
18.870
19.28
19.04
18.74
18.74
18.75
18.76
19.40
19.40
19.40
19.40
19.40
19.40
19.40
19.40
19.40
19.40
19.40
19.40
19.40
19.40
19.40
19.40
19.40
19.40
19.40
19.40
19.40
19.40
19.40
19.40
19.40
19.40
19.40
19.40
19.40
19.40
19.40
19.40
19.40
19.40
19.40
19.40
19.40
19.40
19.40
19.40
19.40
19.40
19.40
19.40
19.40
19.40
19.40
19.40
19.40
19.40
19.40
19.40
19.40
19.40
19.40
19.40
19.40
19.40
19.40
19.40
19.40
19.40
19.40
19.40
19.40
19.40
19.40
19.40
19.40
19.40
19.40
19.40
19.40
19.40
19.40
19.40
19.40
19.40
19.40
19.40
19.40
19.40
19.40
19.40
19.40
19.40
19.40
19.40
19.40
19.40
19.40
19.40
19.40
19.40
19.40
19.40
19.40
19.40
19.40
19.40
19.40
19.40
19.40
19.40
19.40
19.40
19.40
19.40
19.40
19.40
19.40
19.40
19.40
19.40
19.40
19.40
19.40
19.40
19.40
19.40
19.40
19.40
19.40
19.40
19.40
19.40
19.40
19.40
19.40
19.40
19.40
19.40
19.40
19.40
19.40
19.40
19.40
19.40
19.40
19.40
19.40
19.40
19.40
19.40
19.40
19.40
19.40
19.40
19.40
19.40
19.40
19.40
19.40
19.40
19.40
19.40
19.40
19.40
19.40
19.40
19.40
19.40
19.40
19.40
19.40
19.40
19.40
19.40
19.40
19.40
19.40
19.40
19.40
19.40
19.40
19.40
19.40
19.40
19.40
19.40
19.40
19.40
19.40
19.40
19.40
19.40
19.40
19.40
19.40
19.40
19.40
19.40
19.40
19.40
19.40
19.40
19.40
19.40
19.40
19.40
19.40
19.40
19.40
19.40
19.40
19.40
19.40
19.40
19.40
19.40
19.40
19.40
19.40
19.40
19.40
19.40
19.40
19.40
19.40
19.40
19.40
19.40
19.40
19.40
19.40
19.40
19.40
19.40
19.40
19.40
19.40
19.40
19.40
19.40
19.40
19.40
19.40
19.40
19.40
19.40
19.40
19.40
19.40
19.40
19.40
19.40
19.40
19.40
19.40
19.40
19.40
19.40
19.40
19.40
19.40
19.40
19.40
19.40
19.40
19.40
19.40
19.40
19.40
19.40
19.40
19.40
19.40
19.40
19.40
19.40
19.40
19.40
19.40
19.40
19.40
19.40
19.40
19.40
19.40
19.40
19.40
19.40
19.40
19.40
19.40
19.40
19.40
19.40
19.40
19.40
19.40
19.40
19.40
19.40
19.40
19.40
19.40
19.40
19.40
19.40
19.40
19.40
19.40
19.40
19.40
19.40
19.40
19.40
19.40
19.40
19.40
19.40
19.40
19.40
19.40
19.40
19.40
19.40
19.40
19.40 | 12.45
12.64
12.85
12.84
13.12
13.15
12.45
12.45
12.45
12.44
12.40
12.43
12.46
12.43
12.46
12.43
12.40
12.43
12.40
12.37
12.41 | 3.07
2.474
2.748
3.135
2.889
3.18
3.106
3.111
3.084
2.984
3.106
3.112
3.106
3.112
3.106
3.112
3.125
3.112
3.125
3.125
3.125
3.838
2.934
3.05
3.857
3.838
2.896
3.21
 | 0.782
0.785
0.785
0.775
0.775
0.775
0.775
0.782
0.784
0.784
0.784
0.784
0.784
0.784
0.784
0.785
0.785
0.785
0.785
0.785
0.785
0.785
0.785
0.785
0.775
0.775
0.775
0.775
0.775
0.775
0.775
0.775
0.775
0.775
0.775
0.775
0.775
0.775
0.775
0.775
0.775
0.775
0.775
0.775
0.775
0.775
0.775
0.775
0.775
0.775
0.775
0.775
0.775
0.775
0.775
0.775
0.775
0.775
0.775
0.775
0.775
0.775
0.775
0.775
0.775
0.775
0.775
0.775
0.775
0.775
0.775
0.775
0.775
0.775
0.775
0.775
0.775
0.775
0.775
0.775
0.775
0.775
0.775
0.775
0.775
0.775
0.775
0.775
0.775
0.775
0.775
0.775
0.775
0.775
0.775
0.775
0.775
0.775
0.775
0.775
0.775
0.775
0.775
0.775
0.775
0.775
0.778
0.778
0.778
0.778
0.778
0.778
0.778
0.778
0.778
0.778
0.778
0.778
0.778
0.778
0.778
0.778
0.778
0.778
0.778
0.778
0.778
0.778
0.778
0.778
0.778
0.778
0.778
0.778
0.778
0.778
0.778
0.778
0.778
0.778
0.778
0.778
0.778
0.777
0.777
0.777
0.777
0.777
0.777
0.777
0.777
0.777
0.777
0.777
0.777
0.777
0.777
0.777
0.777
0.777
0.777
0.777
0.777
0.777
0.777
0.777
0.777
0.777
0.777
0.777
0.777
0.777
0.777
0.777
0.777
0.777
0.777
0.777
0.777
0.777
0.777
0.777
0.777
0.777
0.777
0.777
0.777
0.777
0.777
0.777
0.7770
0.7770
0.7770
0.7770
0.7770
0.7770
0.7770
0.7770
0.7770
0.7770
0.7770
0.7770
0.7770
0.7770
0.7770
0.7770
0.7770
0.7770
0.7770
0.7770
0.77700
0.77700
0.77700
0.77700000000 | 2 1.3.2 7 1.1.3 8 1.1.4 8 1.1.1 8 1.1.1 8 1.1.1 9 1.0.1 1.1.1 1.1.1 1.1.2 1.1.1 1.1.2 1.1.1 1.1.1 1.1.1 1.1.1 1.1.1 1.1.1 1.1.1 1.1.1 1.1.1 1.1.1 1.1.1 1.1.1 1.1.1 1.1.1 1.1.1 1.1.1 1.1.1 1.1.1 1.1.1 1.1.1 1.1.1 1.1.1 1.1.1 1.1.1 1.1.1 1.1.1 1.1.1 1.1.1 1.1.1 1.1.1 1.1.1 1.1.1 1.1.1 | 30 10 30 10 30 10 30 10 30 10 30 10 30 10 30 10 30 10 30 10 30 10 30 10 30 10 30 10 30 10 30 10 30 10 30 10 40 6 70 10 | .1 2 .3 1 .6 1 .7 1 .9 2 .1 2 .2 2 .2 2 .3 1 .1 2 .1 2 .2 2 .1 2 .2 2 .2 2 .2 2 .2 2 .2 2 .2 2 .2 2 .2 2 .2 2 .2 2 .2 2 .2 2 .2 2 .2 2 .1 .3 .1 .3 .9 1 .6 2

 | 5 | |
 | |

 | | | | | | | |
 | | | | | | | |
 | | | | | |
 | | | | | | | |
| 06/22/10
06/23/10
06/23/10
06/23/10
06/29/10
06/29/10
06/29/10
07/07/10
07/07/10
07/17/10
07/11/10
07/11/10
07/14/10
07/14/10
07/14/10
07/14/10
07/14/10
07/14/10
07/14/10
07/14/10
07/14/10
07/14/10
07/14/10
07/21/10
07/22/10
07/22/10
07/22/10
07/22/10
07/22/10
07/22/10
07/22/10
07/22/10
07/22/10
07/22/10
07/22/10
07/22/10
07/22/10
07/22/10
07/22/10
07/22/10
07/22/10
07/22/10
07/22/10
07/22/10
07/22/10
07/22/10
07/22/10
07/22/10
07/22/10
07/22/10
07/22/10
07/22/10
07/22/10
07/22/10
07/22/10
07/22/10
07/22/10
07/22/10
07/22/10
07/22/10
07/22/10
07/22/10
07/22/10
07/22/10
07/22/10
07/22/10
07/22/10
07/22/10
07/22/10
07/22/10
07/22/10
07/22/10
07/22/10
07/22/10
07/22/10
07/22/10
07/22/10
07/22/10
07/22/10
07/22/10
07/22/10
07/22/10
07/22/10
07/22/10
07/22/10
07/22/10
07/22/10
07/22/10
07/22/10
07/22/10
07/22/10
07/22/10
07/22/10
07/22/10
07/22/10
07/22/10
07/22/10
07/22/10
07/22/10
07/22/10
07/22/10
07/22/10
07/22/10
07/22/10
07/22/10
07/22/10
07/22/10
07/22/10
07/22/10
07/22/10
07/22/10
07/22/10
07/22/10
07/22/10
07/22/10
07/22/10
07/22/10
07/22/10
07/22/10
07/22/10
07/22/10
07/22/10
07/22/10
07/22/10
07/22/10
07/22/10
07/22/10
07/22/10
07/22/10
07/22/10
07/22/10
07/22/10
07/22/10
07/22/10
07/22/10
07/22/10
07/22/10
07/22/10
07/22/10
07/22/10
07/22/10
07/22/10
07/22/10
07/22/10
07/22/10
07/22/10
07/22/10
07/22/10
07/22/10
07/22/10
07/22/10
07/22/10
07/22/10
07/22/10
07/22/10
07/22/10
07/22/10
07/22/10
07/22/10
07/22/10
07/22/10
07/22/10
07/22/10
07/22/10
07/22/10
07/22/10 | 11:38 13972.2 12:32 13977.6 12:32 13977.6 12:32 1397.6 12:17 14042.2 11:34 14079.5 11:34 14079.6 11:34 1419.9 10:47 14143.2 12:17 14252.1 12:10 1427.6 12:11 1427.6 12:12 14276.0 12:10 14324.6 12:20 14324.2 12:20 14326.2 12:30 14420.8 13:30 14492.4 13:30 14492.4 13:30 14492.4 13:30 14537.5 12:30 14434.4 13:30 14584.5 12:34 14584.5 13:38 14584.5 13:38 14584.5 12:4 14586.5 12:5 14607.4

 | 72.5%
71.5%
71.6%
71.4%
71.4%
71.4%
71.4%
71.4%
71.9%
71.9%
71.9%
71.9%
71.9%
71.9%
71.9%
71.9%
71.7%
71.7%
71.7%
71.7%
71.7%
71.7%
71.8%
71.7%
71.8%
71.7%
71.8%
71.7%
71.8%
71.7%
71.8%
71.7%
71.8%
71.9%
71.9%
71.9%
71.9%
71.9%
71.9%
71.9%
71.9%
71.9%
71.9%
71.9%
71.9%
71.9%
71.9%
71.9%
71.9%
71.9%
71.9%
71.9%
71.9%
71.9%
71.9%
71.9%
71.9%
71.9%
71.9%
71.9%
71.9%
71.9%
71.9%
71.9%
71.9%
71.9%
71.9%
71.9%
71.9%
71.9%
71.9%
71.9%
71.9%
71.9%
71.9%
71.9%
71.9%
71.9%
71.9%
71.9%
71.9%
71.9%
71.9%
71.9%
71.9%
71.9%
71.9%
71.9%
71.9%
71.9%
71.9%
71.9%
71.9%
71.9%
71.9%
71.9%
71.9%
71.9%
71.9%
71.9%
71.9%
71.9%
71.9%
71.9%
71.9%
71.9%
71.9%
71.9%
71.9%
71.9%
71.9%
71.9%
71.9%
71.9%
71.9%
71.9%
71.9%
71.9%
71.9%
71.9%
71.9%
71.9%
71.9%
71.9%
71.9%
71.9%
71.9%
71.9%
71.9%
71.9%
71.9%
71.9%
71.9%
71.9%
71.9%
71.9%
71.9%
71.9%
71.9%
71.9%
71.9%
71.9%
71.9%
71.9%
71.9%
71.9%
71.9%
71.9%
71.9%
71.9%
71.9%
71.9%
71.9%
71.9%
71.9%
71.9%
71.9%
71.9%
71.9%
71.9%
71.9%
71.9%
71.9%
71.9%
71.9%
71.9%
71.9%
71.9%
71.9%
71.9%
71.9%
71.9%
71.9%
71.9%
71.9%
71.9%
71.9%
71.9%
71.9%
71.9%
71.9%
71.9%
71.9%
71.9%
71.9%
71.9%
71.9%
71.9%
71.9%
71.9%
71.9%
71.9%
71.9%
71.9%
71.9%
71.9%
71.9%
71.9%
71.9%
71.9%
71.9%
71.9%
71.9%
71.9%
71.9%
71.9%
71.9%
71.9%
71.9%
71.9%
71.9%
71.9%
71.9%
71.9%
71.9%
71.9%
71.9%
71.9%
71.9%
71.9%
71.9%
71.9%
71.9%
71.9%
71.9%
71.9% | ion Hydranautics ES 81.1% 14.8 81.0% 14.8 80.9% 14.8 80.9% 14.8 80.9% 14.8 80.9% 14.8 81.1% 14.8 81.1% 14.8 81.1% 14.8 81.1% 14.8 80.0% 14.8 80.0% 14.8 80.0% 14.8 80.8% 14.5 80.7% 14.8 80.7% 14.8 80.7% 14.8 80.7% 14.8 80.7% 14.8 80.7% 14.8 80.7% 14.8 80.7% 14.8 80.7% 14.8 80.7% 14.8 80.7% 14.8 80.7% 14.8 80.7% 14.8 80.7% 14.8 80.7% 14.8 80.7% 14.8 80.7% 14.8 <td>PA 1
Membr PA 1 Membr 8 17.74 8 17.74 8 17.74 6 18.26 1 18.44 5 18.51 6 18.62 3 18.62 6 18.00 0 18.20 6 18.000 6 18.000 5 18.000 5 18.000 5 18.000 5 18.000 5 18.000 5 18.000 5 18.000 5 18.000 5 18.000 5 18.000 5 18.000 5 18.000 5 18.000 5 18.000 5 18.000 6 18.200 7 18.400 15.38 18.418 7 14 7 <t<
td=""><td>anes
8.38
7.66
7.66
7.20
7.10
7.97
7.97
7.97
7.97
7.97
7.97
7.97
7.97
7.97
7.97
7.97
7.97
7.97
7.97
7.97
7.97
7.97
7.97
7.97
7.97
7.97
7.97
7.97
7.97
7.97
7.87
7.82
7.82
7.82
7.82
7.82
7.82
7.82
7.82
7.82
7.82
7.82
7.82
7.82
7.82
7.82
7.82
7.82
7.82
7.82
7.82
7.82
7.82
7.82
7.82
7.82
7.82
7.82
7.82
7.82
7.82
7.82
7.82
7.82
7.82
7.82
7.82
7.82
7.82
7.82
7.82
7.82
7.82
7.82
7.82
7.82
7.82
7.82
7.82
7.82
7.82
7.82
7.82
7.82
7.82
7.82
7.82
7.82
7.82
7.82
7.82
7.82
7.82
7.82
7.82
7.82
7.82
7.82
7.82
7.82
7.82
7.82
7.82
7.82
7.82
7.82
7.82
7.82
7.82
7.82
7.82
7.82
7.82
7.82
7.82
7.82
7.82
7.82
7.82
7.82
7.82
7.82
7.82
7.82
7.82
7.82
7.82
7.82
7.82
7.82
7.82
7.82
7.82
7.82
7.82
7.82
7.82
7.82
7.82
7.82
7.82
7.82
7.82
7.82
7.82
7.82
7.82
7.82
7.82
7.82
7.82
7.82
7.82
7.82
7.82
7.82
7.82
7.82
7.82
7.82
7.82
7.82
7.82
7.82
7.82
7.82
7.82
7.82
7.82
7.82
7.82
7.82
7.82
7.82
7.82
7.82
7.82
7.82
7.82
7.82
7.82
7.82
7.82
7.82
7.82
7.82
7.82
7.82
7.82
7.82
7.82
7.82
7.82
7.82
7.82
7.82
7.82
7.82
7.82
7.82
7.82
7.82
7.82
7.82
7.82
7.82
7.82
7.82
7.82
7.82
7.82
7.82
7.82
7.82
7.82
7.82
7.82
7.82
7.82
7.82
7.82
7.82
7.82
7.82
7.82
7.82
7.82
7.82
7.82
7.82
7.82
7.82
7.82
7.82
7.82
7.82
7.82
7.82
7.82
7.82
7.82
7.82
7.82
7.82
7.82
7.82
7.82
7.82
7.82
7.82
7.82
7.82
7.82
7.82
7.82
7.82
7.82
7.82
7.82
7.82
7.82
7.82
7.82
7.82
7.82
7.82
7.82
7.82
7.82
7.82
7.82
7.82
7.82
7.82
7.82
7.82
7.82
7.82
7.82
7.82
7.82
7.82
7.82
7.82
7.82
7.82
7.82
7.82
7.82
7.82
7.82
7.82
7.82
7.82
7.82
7.82
7.82
7.82
7.82
7.82
7.82
7.82
7.82
7.82
7.82
7.82
7.82
7.82
7.82
7.82
7.82
7.82
7.82
7.82
7.82
7.82
7.82
7.82
7.82
7.82
7.82
7.82
7.82
7.82
7.82
7.82
7.82
7.82
7.82
7.82
7.82
7.82
7.82
7.82
7.82
7.82
7.82
7.82
7.82
7.82</td><td>0.63
0.64
0.65
0.67
0.66
0.63
0.63
0.63
0.63
0.63
0.63
0.63</td><td>81.0
80.0
80.0
79.0
79.0
78.0
78.0
78.0
78.0
80.0
80.0
80.0
80</td><td>BA:
35.2
35.3
35.3
35.3
35.3
35.1
34.9
34.8
34.8
34.8
34.8
34.8
34.8
34.8
34.8
34.8
34.8
34.8
34.8
34.8
34.8
34.8
34.8
34.8
34.8
34.8
34.8
34.8
34.8
34.8
34.8
34.8
34.8
34.8
34.8
34.8
34.8
34.8
34.8
34.8
34.8
34.8
34.8
34.8
34.8
34.8
34.8
34.8
34.8
34.8
34.8
34.8
34.8
34.8
34.8
34.8
34.8
34.8
34.8
34.8
34.8
34.8
34.8
34.8
34.8
34.8
34.8
34.8
34.8
34.8
34.8
34.8
34.8
34.8
34.8
34.8
34.8
34.8
34.8
34.8
34.8
34.8
34.8
34.8
34.8
34.8
34.8
34.8
34.8
34.8
34.8
34.8
34.8
34.8
34.8
34.8
34.8
34.8
34.8
34.8
34.8
34.8
34.8
34.8
34.8
34.8
34.8
34.8
34.8
34.8
34.8
34.8
34.8
34.8
34.8
34.8
34.8
34.8
34.8
34.8
34.8
34.9
34.9
34.9
34.9
34.9
34.9
34.9
34.9
34.9
34.9
34.9
34.9
34.9
34.9
34.8
34.8
34.8
34.8
34.8
34.8
34.8
34.8
34.8
34.8
34.8
34.8
34.8
34.8
34.8
34.8
34.8
34.8
34.8
34.8
34.8
34.8
34.8
34.8
34.8
34.8
34.8
34.8
34.8
34.8
34.8
34.8
34.8
34.8
34.8
34.8
34.8
34.8
34.8
34.8
34.8
34.8
34.8
34.8
34.8
34.8
34.8
34.8
34.8
34.8
34.8
34.8
34.8
34.8
34.8
34.8
34.8
34.8
34.8
34.8
34.8
34.8
34.8
34.8
34.8
34.8
34.8
34.8
34.8
34.8
34.8
34.8
34.8
34.8
34.8
34.8
34.8
35.0
35.0
35.0
35.0
35.0
35.0
35.0
35.0
35.0
35.0
35.0
35.0
35.0
35.0
35.0
35.0
35.0
35.0
35.0
35.0
35.0
35.0
35.0
35.0
35.0
35.0
35.0
35.0
35.0
35.0
35.0
35.0
35.0
35.0
35.0
35.0
35.0
35.0
35.0
35.0
35.0
35.0
35.0
35.0
35.0
35.0
35.0
35.0
35.0
35.0
35.0
35.0
35.0
35.0
35.0
35.0
35.0
35.0
35.0
35.0
35.0
35.0
35.0
35.0
35.0
35.0
35.0
35.0
35.0
35.0
35.0
35.0
35.0
35.0
35.0
35.0
35.0
35.0
35.0
35.0
35.0
35.0
35.0
35.0
35.0
35.0
35.0
35.0
35.0
35.0
35.0
35.0
35.0
35.0
35.0
35.0
35.0
35.0
35.0
35.0
35.0
35.0
35.0
35.0
35.0
35.0
35.0
35.0
35.0
35.0
35.0
35.0
35.0
35.0
35.0
35.0
35.0
35.0
35.0
35.0
35.0
35.0
35.0
35.0
35.0
35.0
35.0
35.0
3</td><td>SELINE
30.1
30.2
30.1
30.2
30.1
30.1
30.1
30.2
30.2
30.2
30.2
30.2
30.2
30.2
30.2
30.2
30.2
30.2
30.2
30.2
30.2
30.2
30.2
30.2
30.2
30.2
30.2
30.2
30.2
30.2
30.2
30.2
30.2
30.2
30.2
30.2
30.2
30.2
30.2
30.2
30.2
30.2
30.2
30.2
30.2
30.2
30.2
30.2
30.2
30.2
30.2
30.2
30.2
30.2
30.2
30.2
30.2
30.2
30.2
30.2
30.2
30.2
30.2
30.2
30.2
30.2
30.2
30.2
30.2
30.2
30.2
30.2
30.2
30.2
30.2
30.2
30.2
30.2
30.2
30.2
30.2
30.2
30.2
30.2
30.2
30.2
30.2
30.2
30.2
30.2
30.2
30.2
30.2
30.2
30.2
30.2
30.2
30.2
30.2
30.2
30.2
30.2
30.2
30.2
30.2
30.2
30.2
30.2
30.2
30.2
30.2
30.2
30.2
30.2
30.2
30.2
30.2
30.2
30.2
30.2
30.2
30.2
30.2
30.2
30.2
30.2
30.2
30.2
30.2
30.2
30.2
30.2
30.2
30.2
30.2
30.2
30.2
30.2
30.2
30.2
30.2
30.2
30.2
30.2
30.2
30.2
30.2
30.2
30.2
30.2
30.2
30.2
30.2
30.2
30.2
30.2
30.2
30.2
30.2
30.2
30.2
30.2
30.2
30.2
30.2
30.2
30.2
30.2
30.2
30.2
30.2
30.2
30.2
30.2
30.2
30.2
30.2
30.2
30.2
30.2
30.2
30.2
30.2
30.2
30.2
30.2
30.2
30.2
30.2
30.2
30.2
30.2
30.2
30.2
30.2
30.2
30.2
30.2
30.2
30.2
30.2
30.2
30.2
30.2
30.2
30.2
30.2
30.2
30.2
30.2
30.2
30.2
30.2
30.2
30.2
30.2
30.2
30.2
30.2
30.2
30.2
30.2
30.2
30.2
30.2
30.2
30.2
30.2
30.2
30.2
30.2
30.2
30.2
30.2
30.2
30.2
30.2
30.2
30.2
30.2
30.2
30.2
30.2
30.2
30.2
30.2
30.2
30.2
30.2
30.2
30.2
30.2
30.2
30.2
30.2
30.2
30.2
30.2
30.2
30.2
30.2
30.2
30.2
30.2
30.2
30.2
30.2
30.2
30.2
30.2
30.2
30.2
30.2
30.2
30.2
30.2
30.2
30.2
30.2
30.2
30.2
30.2
30.2
30.2
30.2
30.2
30.2
30.2
30.2
30.2
30.2
30.2
30.2
30.2
30.2
30.2
30.2
30.2
30.2
30.2
30.2
30.2
30.2
30.2
30.2
30.2
30.2
30.2
30.2
30.2
30.2
30.2
30.2
30.2
30.2
30.2
30.2
30.2
30.2
30.2
30.2
30.2
30.2
30.2
30.2
30.2
30.2
30.2
30.2
30.2
30.2
30.2
30.2
30.2
30.2
30.2
30.2
30.2
30.2
30.2</td><td>29.3
29.4
29.5
29.2
29.3
29.4
29.3
29.4
29.4
29.4
29.2
29.2
29.2
29.2
29.2</td><td>25.0
25.1
25.0
24.8
24.9
24.7
24.8
24.9
24.7
24.7
24.8
24.9
24.7
24.9
24.9
25.0
25.0
25.0
25.0
25.0
25.0
25.0
25.0</td><td>178 192 188 200 190 200 200 211 200 211 200 211 200 211
195 211 181 199 181 199 180</td><td>154
155
169
169
177
188
177
188
173
160
160
159
155
155
155
155
155
155
155
155
155</td><td>180
190
192
202
203
203
198
183
185
184
182
182
182
182
182
182
183
184
182
182
183
184
182
183
184
182
183
184
182
183
184
182
182
182
182
182
182
182
182
182
182</td><td>7.1
7.0
7.0
7.0
7.0
7.1
7.1
7.0
7.1
7.1
7.0
7.1
7.0
7.1
7.0
5.9
5.5
5.5
5.5
5.5
5.5
5.5
5.5
5.5
5.5</td><td>88.2
88.3
88.4
88.3
88.4
88.2
88.1
88.2
88.1
88.0
88.0
88.0
88.0
88.0
88.0
88.0
88.0
88.1
88.1
88.2
88.2
88.3
88.4
88.3
88.4
88.3
88.4
88.2
88.2
88.2
88.1
88.0
88.0
88.0
88.0
88.0
88.0
88.0
88.0
88.0
88.0
88.0
88.0
88.0
88.0
88.0
88.0
88.0
88.0
88.0
88.0
88.0
88.0
88.0
88.0
88.0
88.0
88.0
88.0
88.0
88.0
88.0
88.0
88.0
88.0
88.0
88.0
88.0
88.0
88.0
88.0
88.0
88.0
88.0
88.0
88.0
88.0
88.0
88.0
88.0
88.0
88.0
88.0
88.0
88.0
88.0
88.0
88.0
88.0
88.0
88.0
88.0
88.0
88.0
88.0
88.0
88.0
88.0
88.0
88.0
88.0
88.0
88.0
88.0
88.0
88.0
88.0
88.0
88.0
88.0
88.0
88.0
88.0
88.0
88.0
88.0
88.0
88.0
88.0
88.0
88.2
88.2
88.2
88.2
88.2
88.2
88.2
88.2
88.2
88.2
88.2
88.2
88.2
88.2
88.2
88.2
88.2
88.2
88.2
88.2
88.2
88.2
88.2
88.2
88.2
88.2
9.0
9.0
9.0
9.4
9.4
9.4
9.4
9.4
9.4
9.4
9.4</td><td>20.21
20.34
20.54
20.55
20.25
20.22
20.23
20.84
20.93
20.71
20.73
20.84
20.93
20.71
20.53
20.73
20.90
20.27
20.68
20.90
20.68
20.30
20.68
20.30
20.68
20.30
20.55
20.68
20.55
20.55
20.55
20.55
20.55
20.55
20.55
20.55
20.55
20.55
20.55
20.55
20.55
20.55
20.55
20.55
20.55
20.55
20.55
20.55
20.55
20.55
20.55
20.55
20.55
20.55
20.55
20.55
20.55
20.55
20.55
20.55
20.55
20.55
20.55
20.55
20.55
20.55
20.55
20.55
20.55
20.55
20.55
20.55
20.55
20.55
20.55
20.55
20.55
20.55
20.55
20.55
20.55
20.55
20.55
20.55
20.55
20.55
20.55
20.55
20.55
20.55
20.55
20.55
20.55
20.55
20.55
20.55
20.55
20.55
20.55
20.55
20.55
20.55
20.55
20.55
20.55
20.55
20.55
20.55
20.55
20.55
20.55
20.55
20.55
20.55
20.55
20.55
20.55
20.55
20.55
20.55
20.55
20.55
20.55
20.55
20.55
20.55
20.55
20.55
20.55
20.55
20.55
20.55
20.55
20.55
20.55
20.55
20.55
20.55
20.55
20.55
20.55
20.55
20.55
20.55
20.55
20.55
20.55
20.55
20.55
20.55
20.55
20.55
20.55
20.55
20.55
20.55
20.55
20.55
20.55
20.55
20.55
20.55
20.55
20.55
20.55
20.55
20.55
20.55
20.55
20.55
20.55
20.55
20.55
20.55
20.55
20.55
20.55
20.55
20.55
20.55
20.55
20.55
20.55
20.55
20.55
20.55
20.55
20.55
20.55
20.55
20.55
20.55
20.55
20.55
20.55
20.55
20.55
20.55
20.55
20.55
20.55
20.55
20.55
20.55
20.55
20.55
20.55
20.55
20.55
20.55
20.55
20.55
20.55
20.55
20.55
20.55
20.55
20.55
20.55
20.55
20.55
20.55
20.55
20.55
20.55
20.55
20.55
20.55
20.55
20.55
20.55
20.55
20.55
20.55
20.55
20.55
20.55
20.55
20.55
20.55
20.55
20.55
20.55
20.55
20.55
20.55
20.55
20.55
20.55
20.55
20.55
20.55
20.55
20.55
20.55
20.55
20.55
20.55
20.55
20.55
20.55
20.55
20.55
20.55
20.55
20.55
20.55
20.55
20.55
20.55
20.55
20.55
20.55
20.55
20.55
20.55
20.55
20.55
20.55
20.55
20.55
20.55
20.55
20.55
20.55
20.55
20.55
20.55
20.55
20.55
20.55
20.55
20.55
20.55
20.55
20.55
20.55
20.55
20.55
20.55
20.55
20.55
20.55
20.55
20.55
20.55
20.55
20.55
20.55
20.55
20.55
20.55
20.55
20.55
20.55
20.55
20.55
20.55
20.55
20.55
20.55
20.55
20.55
20.55
20.55
20.55
20.55
20.55
20.55
20.55
20.55
20.55
20.55
20.55
20.55
20.55
20.55
20.55
20.55
20.55
20.55</td><td>32.94
34.50
34.27
34.48
34.60
34.72
34.72
34.72
34.72
35.34
35.53
33.95
34.30
33.92
34.00
33.92
34.00
33.92
34.00
33.92
34.00
33.92
34.00
33.92
34.00
33.92
34.00
33.92
34.00
34.16
34.08
34.08
34.16
34.08
34.16
34.08
34.16
34.08
34.16
34.08
34.08
34.16
34.08
34.16
34.09
34.27
34.31
34.27
34.31
34.27
34.31
34.27
34.31
34.27
34.31
34.27
34.31
34.27
34.27
34.31
34.27
34.31
34.27
34.31
34.27
34.31
34.27
34.31
34.27
34.31
34.27
34.31
34.27
34.31
34.27
34.31
34.27
34.31
34.27
34.31
34.31
34.31
34.31
34.31
34.31
34.31
34.31
34.31
34.31
34.31
34.31
34.31
34.31
34.31
34.31
34.31
34.31
34.31
34.31
34.31
34.31
34.31
34.31
34.31
34.31
34.31
34.31
34.31
34.31
34.31
34.31
34.31
34.31
34.31
34.31
34.31
34.31
34.31
34.31
34.31
34.31
34.31
34.31
34.31
34.31
34.31
34.31
34.31
34.31
34.31
34.31
34.31
34.31
34.31
34.31
34.31
34.31
34.31
34.31
34.31
34.31
34.31
34.31
34.31
34.31
34.31
34.31
34.31
34.31
34.31
34.31
34.31
34.31
34.31
34.31
34.31
34.31
34.31
34.31
34.31
34.31
34.31
34.31
34.31
34.31
34.31
34.31
34.31
34.31
34.31
34.31
34.31
34.31
34.31
34.31
34.31
34.31
34.31
34.31
34.31
34.31
34.31
34.31
34.31
34.31
34.31
34.31
34.31
34.31
34.31
34.31
34.31
34.31
34.31
34.31
34.31
34.31
34.31
34.31
34.31
34.31
34.31
34.31
34.31
34.31
34.31
34.31
34.31
34.31
34.31
34.31
34.31
34.31
34.31
34.31
34.31
34.31
34.31
34.31
34.31
34.31
34.31
34.31
34.31
34.31
34.31
34.31
34.31
34.31
34.31
34.31
34.31
34.31
34.31
34.31
34.31
34.31
34.31
34.31
34.31
34.31
34.31
34.31
34.31
34.31
34.31
34.31
34.31
34.31
34.31
34.31
34.31
34.31
34.31
34.31
34.31
34.31
34.31
34.31
34.31
34.31
34.31
34.31
34.31
34.31
34.31
34.31
34.31
34.31
34.31
34.31
34.31
34.31
34.31
34.31
34.31
34.31
34.31
34.31
34.31
34.31
34.31
34.31
34.31
34.31
34.31
34.31
34.31
34.31
34.31
34.31
34.31
34</td><td>69.00
71.00
71.70
72.00
72.40
72.40
72.40
70.80
70.00
70.00
70.00
70.00
70.00
70.00
70.00
70.00
70.00
70.00
70.00
70.00
70.00
70.00
70.00
70.50
70.50</td><td>16.30 14.90 14.90 14.90 14.90 14.90 14.90 15.50 15.50 15.50 15.50 15.50 15.50 15.50 15.50 15.20
 15.20 15.20 15.20 15.20 15.20 15.20 15.20 15.30 20 12.20</td><td>86.8
86.7
86.4
86.6
86.6
86.7
86.9
86.7
86.9
86.7
86.6
86.7
86.6
86.6
86.5
86.4
86.5
86.4
86.5
86.4
86.5
86.6
86.6
86.6
86.6
86.6
86.6
86.6</td><td>19.41
19.23
19.25
20.25
20.25
20.29
20.02
18.91
19.36
18.90
19.28
19.04
18.74
20.15
18.93
18.54
18.73
18.54
18.59
18.55
18.76
19.40
12.77
19.05</td><td>12.45
12.64
12.64
12.65
12.64
12.85
12.81
13.15
12.53
12.45
12.53
12.46
12.44
12.40
12.43
12.44
12.40
12.43
12.44
12.40
12.41
12.39
12.35
12.37
12.37
14.23</td><td>3.07
2.474
2.748
3.135
2.889
3.18
3.106
3.111
3.084
2.984
3.106
3.112
3.106
3.112
3.106
3.112
3.125
3.112
3.125
3.125
3.125
3.838
2.934
3.05
3.857
3.838
2.896
3.21</td><td>0.782
0.785
0.785
0.775
0.775
0.775
0.775
0.785
0.785
0.785
0.785
0.785
0.785
0.785
0.785
0.785
0.785
0.785
0.785
0.776
0.785
0.775</td><td>2 1.3.2 7 1.1.3 8 1.1.4 8 1.1.1 8 1.1.1 8 1.1.1 9 1.0.1 1.1.1 1.1.1 1.1.2 1.1.1 1.1.2 1.1.1 1.1.1 1.1.1 1.1.1 1.1.1 1.1.1 1.1.1 1.1.1 1.1.1 1.1.1 1.1.1 1.1.1 1.1.1 1.1.1 1.1.1 1.1.1 1.1.1 1.1.1 1.1.1 1.1.1 1.1.1 1.1.1 1.1.1 1.1.1 1.1.1 1.1.1 1.1.1 1.1.1 1.1.1 1.1.1 1.1.1 1.1.1 1.1.1</td><td>30 100 30 100</td><td>.1 2 .3 1 .6 1 .7 1 .9 2 .1 2 .2 2 .2 2 .2 2 .2 2 .2 2 .3 2 .2 2 .1 2 .2 2 .2 2 .1 2 .2 2 .1 3 .1 3 .1 3 .1 3 .1 3 .1 3 .1 3 .1 3 .1 3 .3 3</td><td>5</td></t<></td>

 | PA 1 Membr PA 1 Membr 8 17.74 8 17.74 8 17.74 6 18.26 1 18.44 5 18.51 6 18.62 3 18.62 6 18.00 0 18.20 6 18.000 6 18.000 5 18.000 5 18.000 5 18.000 5 18.000 5 18.000 5 18.000 5 18.000 5 18.000 5 18.000 5 18.000 5 18.000 5 18.000 5 18.000 5 18.000 5 18.000 6 18.200 7 18.400 15.38 18.418 7 14 7 <t<
td=""><td>anes
8.38
7.66
7.66
7.20
7.10
7.97
7.97
7.97
7.97
7.97
7.97
7.97
7.97
7.97
7.97
7.97
7.97
7.97
7.97
7.97
7.97
7.97
7.97
7.97
7.97
7.97
7.97
7.97
7.97
7.97
7.87
7.82
7.82
7.82
7.82
7.82
7.82
7.82
7.82
7.82
7.82
7.82
7.82
7.82
7.82
7.82
7.82
7.82
7.82
7.82
7.82
7.82
7.82
7.82
7.82
7.82
7.82
7.82
7.82
7.82
7.82
7.82
7.82
7.82
7.82
7.82
7.82
7.82
7.82
7.82
7.82
7.82
7.82
7.82
7.82
7.82
7.82
7.82
7.82
7.82
7.82
7.82
7.82
7.82
7.82
7.82
7.82
7.82
7.82
7.82
7.82
7.82
7.82
7.82
7.82
7.82
7.82
7.82
7.82
7.82
7.82
7.82
7.82
7.82
7.82
7.82
7.82
7.82
7.82
7.82
7.82
7.82
7.82
7.82
7.82
7.82
7.82
7.82
7.82
7.82
7.82
7.82
7.82
7.82
7.82
7.82
7.82
7.82
7.82
7.82
7.82
7.82
7.82
7.82
7.82
7.82
7.82
7.82
7.82
7.82
7.82
7.82
7.82
7.82
7.82
7.82
7.82
7.82
7.82
7.82
7.82
7.82
7.82
7.82
7.82
7.82
7.82
7.82
7.82
7.82
7.82
7.82
7.82
7.82
7.82
7.82
7.82
7.82
7.82
7.82
7.82
7.82
7.82
7.82
7.82
7.82
7.82
7.82
7.82
7.82
7.82
7.82
7.82
7.82
7.82
7.82
7.82
7.82
7.82
7.82
7.82
7.82
7.82
7.82
7.82
7.82
7.82
7.82
7.82
7.82
7.82
7.82
7.82
7.82
7.82
7.82
7.82
7.82
7.82
7.82
7.82
7.82
7.82
7.82
7.82
7.82
7.82
7.82
7.82
7.82
7.82
7.82
7.82
7.82
7.82
7.82
7.82
7.82
7.82
7.82
7.82
7.82
7.82
7.82
7.82
7.82
7.82
7.82
7.82
7.82
7.82
7.82
7.82
7.82
7.82
7.82
7.82
7.82
7.82
7.82
7.82
7.82
7.82
7.82
7.82
7.82
7.82
7.82
7.82
7.82
7.82
7.82
7.82
7.82
7.82
7.82
7.82
7.82
7.82
7.82
7.82
7.82
7.82
7.82
7.82
7.82
7.82
7.82
7.82
7.82
7.82
7.82
7.82
7.82
7.82
7.82
7.82
7.82
7.82
7.82
7.82
7.82
7.82
7.82
7.82
7.82
7.82
7.82
7.82
7.82
7.82
7.82
7.82
7.82
7.82
7.82
7.82
7.82
7.82
7.82
7.82
7.82
7.82
7.82
7.82
7.82
7.82
7.82
7.82
7.82
7.82
7.82
7.82
7.82
7.82
7.82
7.82
7.82
7.82
7.82
7.82
7.82
7.82
7.82
7.82
7.82
7.82
7.82
7.82
7.82</td><td>0.63
0.64
0.65
0.67
0.66
0.63
0.63
0.63
0.63
0.63
0.63
0.63</td><td>81.0
80.0
80.0
79.0
79.0
78.0
78.0
78.0
78.0
80.0
80.0
80.0
80</td><td>BA:
35.2
35.3
35.3
35.3
35.3
35.1
34.9
34.8
34.8
34.8
34.8
34.8
34.8
34.8
34.8
34.8
34.8
34.8
34.8
34.8
34.8
34.8
34.8
34.8
34.8
34.8
34.8
34.8
34.8
34.8
34.8
34.8
34.8
34.8
34.8
34.8
34.8
34.8
34.8
34.8
34.8
34.8
34.8
34.8
34.8
34.8
34.8
34.8
34.8
34.8
34.8
34.8
34.8
34.8
34.8
34.8
34.8
34.8
34.8
34.8
34.8
34.8
34.8
34.8
34.8
34.8
34.8
34.8
34.8
34.8
34.8
34.8
34.8
34.8
34.8
34.8
34.8
34.8
34.8
34.8
34.8
34.8
34.8
34.8
34.8
34.8
34.8
34.8
34.8
34.8
34.8
34.8
34.8
34.8
34.8
34.8
34.8
34.8
34.8
34.8
34.8
34.8
34.8
34.8
34.8
34.8
34.8
34.8
34.8
34.8
34.8
34.8
34.8
34.8
34.8
34.8
34.8
34.8
34.8
34.8
34.8
34.9
34.9
34.9
34.9
34.9
34.9
34.9
34.9
34.9
34.9
34.9
34.9
34.9
34.9
34.8
34.8
34.8
34.8
34.8
34.8
34.8
34.8
34.8
34.8
34.8
34.8
34.8
34.8
34.8
34.8
34.8
34.8
34.8
34.8
34.8
34.8
34.8
34.8
34.8
34.8
34.8
34.8
34.8
34.8
34.8
34.8
34.8
34.8
34.8
34.8
34.8
34.8
34.8
34.8
34.8
34.8
34.8
34.8
34.8
34.8
34.8
34.8
34.8
34.8
34.8
34.8
34.8
34.8
34.8
34.8
34.8
34.8
34.8
34.8
34.8
34.8
34.8
34.8
34.8
34.8
34.8
34.8
34.8
34.8
34.8
34.8
34.8
34.8
34.8
34.8
34.8
35.0
35.0
35.0
35.0
35.0
35.0
35.0
35.0
35.0
35.0
35.0
35.0
35.0
35.0
35.0
35.0
35.0
35.0
35.0
35.0
35.0
35.0
35.0
35.0
35.0
35.0
35.0
35.0
35.0
35.0
35.0
35.0
35.0
35.0
35.0
35.0
35.0
35.0
35.0
35.0
35.0
35.0
35.0
35.0
35.0
35.0
35.0
35.0
35.0
35.0
35.0
35.0
35.0
35.0
35.0
35.0
35.0
35.0
35.0
35.0
35.0
35.0
35.0
35.0
35.0
35.0
35.0
35.0
35.0
35.0
35.0
35.0
35.0
35.0
35.0
35.0
35.0
35.0
35.0
35.0
35.0
35.0
35.0
35.0
35.0
35.0
35.0
35.0
35.0
35.0
35.0
35.0
35.0
35.0
35.0
35.0
35.0
35.0
35.0
35.0
35.0
35.0
35.0
35.0
35.0
35.0
35.0
35.0
35.0
35.0
35.0
35.0
35.0
35.0
35.0
35.0
35.0
35.0
35.0
35.0
35.0
35.0
35.0
35.0
35.0
35.0
35.0
35.0
3</td><td>SELINE
30.1
30.2
30.1
30.2
30.1
30.1
30.1
30.2
30.2
30.2
30.2
30.2
30.2
30.2
30.2
30.2
30.2
30.2
30.2
30.2
30.2
30.2
30.2
30.2
30.2
30.2
30.2
30.2
30.2
30.2
30.2
30.2
30.2
30.2
30.2
30.2
30.2
30.2
30.2
30.2
30.2
30.2
30.2
30.2
30.2
30.2
30.2
30.2
30.2
30.2
30.2
30.2
30.2
30.2
30.2
30.2
30.2
30.2
30.2
30.2
30.2
30.2
30.2
30.2
30.2
30.2
30.2
30.2
30.2
30.2
30.2
30.2
30.2
30.2
30.2
30.2
30.2
30.2
30.2
30.2
30.2
30.2
30.2
30.2
30.2
30.2
30.2
30.2
30.2
30.2
30.2
30.2
30.2
30.2
30.2
30.2
30.2
30.2
30.2
30.2
30.2
30.2
30.2
30.2
30.2
30.2
30.2
30.2
30.2
30.2
30.2
30.2
30.2
30.2
30.2
30.2
30.2
30.2
30.2
30.2
30.2
30.2
30.2
30.2
30.2
30.2
30.2
30.2
30.2
30.2
30.2
30.2
30.2
30.2
30.2
30.2
30.2
30.2
30.2
30.2
30.2
30.2
30.2
30.2
30.2
30.2
30.2
30.2
30.2
30.2
30.2
30.2
30.2
30.2
30.2
30.2
30.2
30.2
30.2
30.2
30.2
30.2
30.2
30.2
30.2
30.2
30.2
30.2
30.2
30.2
30.2
30.2
30.2
30.2
30.2
30.2
30.2
30.2
30.2
30.2
30.2
30.2
30.2
30.2
30.2
30.2
30.2
30.2
30.2
30.2
30.2
30.2
30.2
30.2
30.2
30.2
30.2
30.2
30.2
30.2
30.2
30.2
30.2
30.2
30.2
30.2
30.2
30.2
30.2
30.2
30.2
30.2
30.2
30.2
30.2
30.2
30.2
30.2
30.2
30.2
30.2
30.2
30.2
30.2
30.2
30.2
30.2
30.2
30.2
30.2
30.2
30.2
30.2
30.2
30.2
30.2
30.2
30.2
30.2
30.2
30.2
30.2
30.2
30.2
30.2
30.2
30.2
30.2
30.2
30.2
30.2
30.2
30.2
30.2
30.2
30.2
30.2
30.2
30.2
30.2
30.2
30.2
30.2
30.2
30.2
30.2
30.2
30.2
30.2
30.2
30.2
30.2
30.2
30.2
30.2
30.2
30.2
30.2
30.2
30.2
30.2
30.2
30.2
30.2
30.2
30.2
30.2
30.2
30.2
30.2
30.2
30.2
30.2
30.2
30.2
30.2
30.2
30.2
30.2
30.2
30.2
30.2
30.2
30.2
30.2
30.2
30.2
30.2
30.2
30.2
30.2
30.2
30.2
30.2
30.2
30.2
30.2
30.2
30.2
30.2
30.2
30.2
30.2
30.2
30.2
30.2
30.2
30.2
30.2
30.2
30.2
30.2
30.2
30.2
30.2
30.2
30.2
30.2
30.2
30.2</td><td>29.3
29.4
29.5
29.2
29.3
29.4
29.3
29.4
29.4
29.4
29.2
29.2
29.2
29.2
29.2</td><td>25.0
25.1
25.0
24.8
24.9
24.7
24.8
24.9
24.7
24.7
24.8
24.9
24.7
24.9
24.9
25.0
25.0
25.0
25.0
25.0
25.0
25.0
25.0</td><td>178 192 188 200 190 200 200 211 200 211 200 211 200 211
195 211 181 199 181 199 180</td><td>154
155
169
169
177
188
177
188
173
160
160
159
155
155
155
155
155
155
155
155
155</td><td>180
190
192
202
203
203
198
183
185
184
182
182
182
182
182
182
183
184
182
182
183
184
182
183
184
182
183
184
182
183
184
182
182
182
182
182
182
182
182
182
182</td><td>7.1
7.0
7.0
7.0
7.0
7.1
7.1
7.0
7.1
7.1
7.0
7.1
7.0
7.1
7.0
5.9
5.5
5.5
5.5
5.5
5.5
5.5
5.5
5.5
5.5</td><td>88.2
88.3
88.4
88.3
88.4
88.2
88.1
88.2
88.1
88.0
88.0
88.0
88.0
88.0
88.0
88.0
88.0
88.1
88.1
88.2
88.2
88.3
88.4
88.3
88.4
88.3
88.4
88.2
88.2
88.2
88.1
88.0
88.0
88.0
88.0
88.0
88.0
88.0
88.0
88.0
88.0
88.0
88.0
88.0
88.0
88.0
88.0
88.0
88.0
88.0
88.0
88.0
88.0
88.0
88.0
88.0
88.0
88.0
88.0
88.0
88.0
88.0
88.0
88.0
88.0
88.0
88.0
88.0
88.0
88.0
88.0
88.0
88.0
88.0
88.0
88.0
88.0
88.0
88.0
88.0
88.0
88.0
88.0
88.0
88.0
88.0
88.0
88.0
88.0
88.0
88.0
88.0
88.0
88.0
88.0
88.0
88.0
88.0
88.0
88.0
88.0
88.0
88.0
88.0
88.0
88.0
88.0
88.0
88.0
88.0
88.0
88.0
88.0
88.0
88.0
88.0
88.0
88.0
88.0
88.0
88.2
88.2
88.2
88.2
88.2
88.2
88.2
88.2
88.2
88.2
88.2
88.2
88.2
88.2
88.2
88.2
88.2
88.2
88.2
88.2
88.2
88.2
88.2
88.2
88.2
88.2
9.0
9.0
9.0
9.4
9.4
9.4
9.4
9.4
9.4
9.4
9.4</td><td>20.21
20.34
20.54
20.55
20.25
20.22
20.23
20.84
20.93
20.71
20.73
20.84
20.93
20.71
20.53
20.73
20.90
20.27
20.68
20.90
20.68
20.30
20.68
20.30
20.68
20.30
20.55
20.68
20.55
20.55
20.55
20.55
20.55
20.55
20.55
20.55
20.55
20.55
20.55
20.55
20.55
20.55
20.55
20.55
20.55
20.55
20.55
20.55
20.55
20.55
20.55
20.55
20.55
20.55
20.55
20.55
20.55
20.55
20.55
20.55
20.55
20.55
20.55
20.55
20.55
20.55
20.55
20.55
20.55
20.55
20.55
20.55
20.55
20.55
20.55
20.55
20.55
20.55
20.55
20.55
20.55
20.55
20.55
20.55
20.55
20.55
20.55
20.55
20.55
20.55
20.55
20.55
20.55
20.55
20.55
20.55
20.55
20.55
20.55
20.55
20.55
20.55
20.55
20.55
20.55
20.55
20.55
20.55
20.55
20.55
20.55
20.55
20.55
20.55
20.55
20.55
20.55
20.55
20.55
20.55
20.55
20.55
20.55
20.55
20.55
20.55
20.55
20.55
20.55
20.55
20.55
20.55
20.55
20.55
20.55
20.55
20.55
20.55
20.55
20.55
20.55
20.55
20.55
20.55
20.55
20.55
20.55
20.55
20.55
20.55
20.55
20.55
20.55
20.55
20.55
20.55
20.55
20.55
20.55
20.55
20.55
20.55
20.55
20.55
20.55
20.55
20.55
20.55
20.55
20.55
20.55
20.55
20.55
20.55
20.55
20.55
20.55
20.55
20.55
20.55
20.55
20.55
20.55
20.55
20.55
20.55
20.55
20.55
20.55
20.55
20.55
20.55
20.55
20.55
20.55
20.55
20.55
20.55
20.55
20.55
20.55
20.55
20.55
20.55
20.55
20.55
20.55
20.55
20.55
20.55
20.55
20.55
20.55
20.55
20.55
20.55
20.55
20.55
20.55
20.55
20.55
20.55
20.55
20.55
20.55
20.55
20.55
20.55
20.55
20.55
20.55
20.55
20.55
20.55
20.55
20.55
20.55
20.55
20.55
20.55
20.55
20.55
20.55
20.55
20.55
20.55
20.55
20.55
20.55
20.55
20.55
20.55
20.55
20.55
20.55
20.55
20.55
20.55
20.55
20.55
20.55
20.55
20.55
20.55
20.55
20.55
20.55
20.55
20.55
20.55
20.55
20.55
20.55
20.55
20.55
20.55
20.55
20.55
20.55
20.55
20.55
20.55
20.55
20.55
20.55
20.55
20.55
20.55
20.55
20.55
20.55
20.55
20.55
20.55
20.55
20.55
20.55
20.55
20.55
20.55
20.55
20.55
20.55
20.55
20.55
20.55
20.55
20.55
20.55
20.55
20.55
20.55
20.55
20.55
20.55
20.55
20.55
20.55
20.55
20.55
20.55
20.55
20.55
20.55
20.55
20.55
20.55
20.55
20.55
20.55
20.55
20.55
20.55
20.55
20.55
20.55
20.55
20.55
20.55
20.55
20.55</td><td>32.94
34.50
34.27
34.48
34.60
34.72
34.72
34.72
34.72
35.34
35.53
33.95
34.30
33.92
34.00
33.92
34.00
33.92
34.00
33.92
34.00
33.92
34.00
33.92
34.00
33.92
34.00
33.92
34.00
34.16
34.08
34.08
34.16
34.08
34.16
34.08
34.16
34.08
34.16
34.08
34.08
34.16
34.08
34.16
34.09
34.27
34.31
34.27
34.31
34.27
34.31
34.27
34.31
34.27
34.31
34.27
34.31
34.27
34.27
34.31
34.27
34.31
34.27
34.31
34.27
34.31
34.27
34.31
34.27
34.31
34.27
34.31
34.27
34.31
34.27
34.31
34.27
34.31
34.27
34.31
34.31
34.31
34.31
34.31
34.31
34.31
34.31
34.31
34.31
34.31
34.31
34.31
34.31
34.31
34.31
34.31
34.31
34.31
34.31
34.31
34.31
34.31
34.31
34.31
34.31
34.31
34.31
34.31
34.31
34.31
34.31
34.31
34.31
34.31
34.31
34.31
34.31
34.31
34.31
34.31
34.31
34.31
34.31
34.31
34.31
34.31
34.31
34.31
34.31
34.31
34.31
34.31
34.31
34.31
34.31
34.31
34.31
34.31
34.31
34.31
34.31
34.31
34.31
34.31
34.31
34.31
34.31
34.31
34.31
34.31
34.31
34.31
34.31
34.31
34.31
34.31
34.31
34.31
34.31
34.31
34.31
34.31
34.31
34.31
34.31
34.31
34.31
34.31
34.31
34.31
34.31
34.31
34.31
34.31
34.31
34.31
34.31
34.31
34.31
34.31
34.31
34.31
34.31
34.31
34.31
34.31
34.31
34.31
34.31
34.31
34.31
34.31
34.31
34.31
34.31
34.31
34.31
34.31
34.31
34.31
34.31
34.31
34.31
34.31
34.31
34.31
34.31
34.31
34.31
34.31
34.31
34.31
34.31
34.31
34.31
34.31
34.31
34.31
34.31
34.31
34.31
34.31
34.31
34.31
34.31
34.31
34.31
34.31
34.31
34.31
34.31
34.31
34.31
34.31
34.31
34.31
34.31
34.31
34.31
34.31
34.31
34.31
34.31
34.31
34.31
34.31
34.31
34.31
34.31
34.31
34.31
34.31
34.31
34.31
34.31
34.31
34.31
34.31
34.31
34.31
34.31
34.31
34.31
34.31
34.31
34.31
34.31
34.31
34.31
34.31
34.31
34.31
34.31
34.31
34.31
34.31
34.31
34.31
34.31
34.31
34.31
34.31
34.31
34.31
34.31
34.31
34.31
34.31
34.31
34.31
34.31
34.31
34</td><td>69.00
71.00
71.70
72.00
72.40
72.40
72.40
70.80
70.00
70.00
70.00
70.00
70.00
70.00
70.00
70.00
70.00
70.00
70.00
70.00
70.00
70.00
70.00
70.50
70.50</td><td>16.30 14.90 14.90 14.90 14.90 14.90 14.90 15.50 15.50 15.50 15.50 15.50 15.50 15.50 15.50 15.20
 15.20 15.20 15.20 15.20 15.20 15.20 15.20 15.30 20 12.20</td><td>86.8
86.7
86.4
86.6
86.6
86.7
86.9
86.7
86.9
86.7
86.6
86.7
86.6
86.6
86.5
86.4
86.5
86.4
86.5
86.4
86.5
86.6
86.6
86.6
86.6
86.6
86.6
86.6</td><td>19.41
19.23
19.25
20.25
20.25
20.29
20.02
18.91
19.36
18.90
19.28
19.04
18.74
20.15
18.93
18.54
18.73
18.54
18.59
18.55
18.76
19.40
12.77
19.05</td><td>12.45
12.64
12.64
12.65
12.64
12.85
12.81
13.15
12.53
12.45
12.53
12.46
12.44
12.40
12.43
12.44
12.40
12.43
12.44
12.40
12.41
12.39
12.35
12.37
12.37
14.23</td><td>3.07
2.474
2.748
3.135
2.889
3.18
3.106
3.111
3.084
2.984
3.106
3.112
3.106
3.112
3.106
3.112
3.125
3.112
3.125
3.125
3.125
3.838
2.934
3.05
3.857
3.838
2.896
3.21</td><td>0.782
0.785
0.785
0.775
0.775
0.775
0.775
0.785
0.785
0.785
0.785
0.785
0.785
0.785
0.785
0.785
0.785
0.785
0.785
0.776
0.785
0.775</td><td>2 1.3.2 7 1.1.3 8 1.1.4 8 1.1.1 8 1.1.1 8 1.1.1 9 1.0.1 1.1.1 1.1.1 1.1.2 1.1.1 1.1.2 1.1.1 1.1.1 1.1.1 1.1.1 1.1.1 1.1.1 1.1.1 1.1.1 1.1.1 1.1.1 1.1.1 1.1.1 1.1.1 1.1.1 1.1.1 1.1.1 1.1.1 1.1.1 1.1.1 1.1.1 1.1.1 1.1.1 1.1.1 1.1.1 1.1.1 1.1.1 1.1.1 1.1.1 1.1.1 1.1.1 1.1.1 1.1.1 1.1.1</td><td>30 100 30 100</td><td>.1 2 .3 1 .6 1 .7 1 .9 2 .1 2 .2 2 .2 2 .2 2 .2 2 .2 2 .3 2 .2 2 .1 2 .2 2 .2 2 .1 2 .2 2 .1 3 .1 3 .1 3 .1 3 .1 3 .1 3 .1 3 .1 3 .1 3 .3 3</td><td>5</td></t<> | anes
8.38
7.66
7.66
7.20
7.10
7.97
7.97
7.97
7.97
7.97
7.97
7.97
7.97
7.97
7.97
7.97
7.97
7.97
7.97
7.97
7.97
7.97
7.97
7.97
7.97
7.97
7.97
7.97
7.97
7.97
7.87
7.82
7.82
7.82
7.82
7.82
7.82
7.82
7.82
7.82
7.82
7.82
7.82
7.82
7.82
7.82
7.82
7.82
7.82
7.82
7.82
7.82
7.82
7.82
7.82
7.82
7.82
7.82
7.82
7.82
7.82
7.82
7.82
7.82
7.82
7.82
7.82
7.82
7.82
7.82
7.82
7.82
7.82
7.82
7.82
7.82
7.82
7.82
7.82
7.82
7.82
7.82
7.82
7.82
7.82
7.82
7.82
7.82
7.82
7.82
7.82
7.82
7.82
7.82
7.82
7.82
7.82
7.82
7.82
7.82
7.82
7.82
7.82
7.82
7.82
7.82
7.82
7.82
7.82
7.82
7.82
7.82
7.82
7.82
7.82
7.82
7.82
7.82
7.82
7.82
7.82
7.82
7.82
7.82
7.82
7.82
7.82
7.82
7.82
7.82
7.82
7.82
7.82
7.82
7.82
7.82
7.82
7.82
7.82
7.82
7.82
7.82
7.82
7.82
7.82
7.82
7.82
7.82
7.82
7.82
7.82
7.82
7.82
7.82
7.82
7.82
7.82
7.82
7.82
7.82
7.82
7.82
7.82
7.82
7.82
7.82
7.82
7.82
7.82
7.82
7.82
7.82
7.82
7.82
7.82
7.82
7.82
7.82
7.82
7.82
7.82
7.82
7.82
7.82
7.82
7.82
7.82
7.82
7.82
7.82
7.82
7.82
7.82
7.82
7.82
7.82
7.82
7.82
7.82
7.82
7.82
7.82
7.82
7.82
7.82
7.82
7.82
7.82
7.82
7.82
7.82
7.82
7.82
7.82
7.82
7.82
7.82
7.82
7.82
7.82
7.82
7.82
7.82
7.82
7.82
7.82
7.82
7.82
7.82
7.82
7.82
7.82
7.82
7.82
7.82
7.82
7.82
7.82
7.82
7.82
7.82
7.82
7.82
7.82
7.82
7.82
7.82
7.82
7.82
7.82
7.82
7.82
7.82
7.82
7.82
7.82
7.82
7.82
7.82
7.82
7.82
7.82
7.82
7.82
7.82
7.82
7.82
7.82
7.82
7.82
7.82
7.82
7.82
7.82
7.82
7.82
7.82
7.82
7.82
7.82
7.82
7.82
7.82
7.82
7.82
7.82
7.82
7.82
7.82
7.82
7.82
7.82
7.82
7.82
7.82
7.82
7.82
7.82
7.82
7.82
7.82
7.82
7.82
7.82
7.82
7.82
7.82
7.82
7.82
7.82
7.82
7.82
7.82
7.82
7.82
7.82
7.82
7.82
7.82
7.82
7.82
7.82
7.82
7.82
7.82
7.82
7.82
7.82
7.82
7.82
7.82
7.82
7.82
7.82
7.82
7.82
7.82
7.82
7.82
7.82 | 0.63
0.64
0.65
0.67
0.66
0.63
0.63
0.63
0.63
0.63
0.63
0.63 | 81.0
80.0
80.0
79.0
79.0
78.0
78.0
78.0
78.0
80.0
80.0
80.0
80 | BA:
35.2
35.3
35.3
35.3
35.3
35.1
34.9
34.8
34.8
34.8
34.8
34.8
34.8
34.8
34.8
34.8
34.8
34.8
34.8
34.8
34.8
34.8
34.8
34.8
34.8
34.8
34.8
34.8
34.8
34.8
34.8
34.8
34.8
34.8
34.8
34.8
34.8
34.8
34.8
34.8
34.8
34.8
34.8
34.8
34.8
34.8
34.8
34.8
34.8
34.8
34.8
34.8
34.8
34.8
34.8
34.8
34.8
34.8
34.8
34.8
34.8
34.8
34.8
34.8
34.8
34.8
34.8
34.8
34.8
34.8
34.8
34.8
34.8
34.8
34.8
34.8
34.8
34.8
34.8
34.8
34.8
34.8
34.8
34.8
34.8
34.8
34.8
34.8
34.8
34.8
34.8
34.8
34.8
34.8
34.8
34.8
34.8
34.8
34.8
34.8
34.8
34.8
34.8
34.8
34.8
34.8
34.8
34.8
34.8
34.8
34.8
34.8
34.8
34.8
34.8
34.8
34.8
34.8
34.8
34.8
34.8
34.9
34.9
34.9
34.9
34.9
34.9
34.9
34.9
34.9
34.9
34.9
34.9
34.9
34.9
34.8
34.8
34.8
34.8
34.8
34.8
34.8
34.8
34.8
34.8
34.8
34.8
34.8
34.8
34.8
34.8
34.8
34.8
34.8
34.8
34.8
34.8
34.8
34.8
34.8
34.8
34.8
34.8
34.8
34.8
34.8
34.8
34.8
34.8
34.8
34.8
34.8
34.8
34.8
34.8
34.8
34.8
34.8
34.8
34.8
34.8
34.8
34.8
34.8
34.8
34.8
34.8
34.8
34.8
34.8
34.8
34.8
34.8
34.8
34.8
34.8
34.8
34.8
34.8
34.8
34.8
34.8
34.8
34.8
34.8
34.8
34.8
34.8
34.8
34.8
34.8
34.8
35.0
35.0
35.0
35.0
35.0
35.0
35.0
35.0
35.0
35.0
35.0
35.0
35.0
35.0
35.0
35.0
35.0
35.0
35.0
35.0
35.0
35.0
35.0
35.0
35.0
35.0
35.0
35.0
35.0
35.0
35.0
35.0
35.0
35.0
35.0
35.0
35.0
35.0
35.0
35.0
35.0
35.0
35.0
35.0
35.0
35.0
35.0
35.0
35.0
35.0
35.0
35.0
35.0
35.0
35.0
35.0
35.0
35.0
35.0
35.0
35.0
35.0
35.0
35.0
35.0
35.0
35.0
35.0
35.0
35.0
35.0
35.0
35.0
35.0
35.0
35.0
35.0
35.0
35.0
35.0
35.0
35.0
35.0
35.0
35.0
35.0
35.0
35.0
35.0
35.0
35.0
35.0
35.0
35.0
35.0
35.0
35.0
35.0
35.0
35.0
35.0
35.0
35.0
35.0
35.0
35.0
35.0
35.0
35.0
35.0
35.0
35.0
35.0
35.0
35.0
35.0
35.0
35.0
35.0
35.0
35.0
35.0
35.0
35.0
35.0
35.0
35.0
35.0
3 |
SELINE
30.1
30.2
30.1
30.2
30.1
30.1
30.1
30.2
30.2
30.2
30.2
30.2
30.2
30.2
30.2
30.2
30.2
30.2
30.2
30.2
30.2
30.2
30.2
30.2
30.2
30.2
30.2
30.2
30.2
30.2
30.2
30.2
30.2
30.2
30.2
30.2
30.2
30.2
30.2
30.2
30.2
30.2
30.2
30.2
30.2
30.2
30.2
30.2
30.2
30.2
30.2
30.2
30.2
30.2
30.2
30.2
30.2
30.2
30.2
30.2
30.2
30.2
30.2
30.2
30.2
30.2
30.2
30.2
30.2
30.2
30.2
30.2
30.2
30.2
30.2
30.2
30.2
30.2
30.2
30.2
30.2
30.2
30.2
30.2
30.2
30.2
30.2
30.2
30.2
30.2
30.2
30.2
30.2
30.2
30.2
30.2
30.2
30.2
30.2
30.2
30.2
30.2
30.2
30.2
30.2
30.2
30.2
30.2
30.2
30.2
30.2
30.2
30.2
30.2
30.2
30.2
30.2
30.2
30.2
30.2
30.2
30.2
30.2
30.2
30.2
30.2
30.2
30.2
30.2
30.2
30.2
30.2
30.2
30.2
30.2
30.2
30.2
30.2
30.2
30.2
30.2
30.2
30.2
30.2
30.2
30.2
30.2
30.2
30.2
30.2
30.2
30.2
30.2
30.2
30.2
30.2
30.2
30.2
30.2
30.2
30.2
30.2
30.2
30.2
30.2
30.2
30.2
30.2
30.2
30.2
30.2
30.2
30.2
30.2
30.2
30.2
30.2
30.2
30.2
30.2
30.2
30.2
30.2
30.2
30.2
30.2
30.2
30.2
30.2
30.2
30.2
30.2
30.2
30.2
30.2
30.2
30.2
30.2
30.2
30.2
30.2
30.2
30.2
30.2
30.2
30.2
30.2
30.2
30.2
30.2
30.2
30.2
30.2
30.2
30.2
30.2
30.2
30.2
30.2
30.2
30.2
30.2
30.2
30.2
30.2
30.2
30.2
30.2
30.2
30.2
30.2
30.2
30.2
30.2
30.2
30.2
30.2
30.2
30.2
30.2
30.2
30.2
30.2
30.2
30.2
30.2
30.2
30.2
30.2
30.2
30.2
30.2
30.2
30.2
30.2
30.2
30.2
30.2
30.2
30.2
30.2
30.2
30.2
30.2
30.2
30.2
30.2
30.2
30.2
30.2
30.2
30.2
30.2
30.2
30.2
30.2
30.2
30.2
30.2
30.2
30.2
30.2
30.2
30.2
30.2
30.2
30.2
30.2
30.2
30.2
30.2
30.2
30.2
30.2
30.2
30.2
30.2
30.2
30.2
30.2
30.2
30.2
30.2
30.2
30.2
30.2
30.2
30.2
30.2
30.2
30.2
30.2
30.2
30.2
30.2
30.2
30.2
30.2
30.2
30.2
30.2
30.2
30.2
30.2
30.2
30.2
30.2
30.2
30.2
30.2
30.2
30.2
30.2
30.2
30.2
30.2
30.2
30.2
30.2
30.2 | 29.3
29.4
29.5
29.2
29.3
29.4
29.3
29.4
29.4
29.4
29.2
29.2
29.2
29.2
29.2 | 25.0
25.1
25.0
24.8
24.9
24.7
24.8
24.9
24.7
24.7
24.8
24.9
24.7
24.9
24.9
25.0
25.0
25.0
25.0
25.0
25.0
25.0
25.0 | 178 192 188 200 190 200 200 211 200 211 200 211 200 211 195 211 181 199 181 199 180 | 154
155
169
169
177
188
177
188
173
160
160
159
155
155
155
155
155
155
155
155
155 | 180
190
192
202
203
203
198
183
185
184
182
182
182
182
182
182
183
184
182
182
183
184
182
183
184
182
183
184
182
183
184
182
182
182
182
182
182
182
182
182
182 | 7.1
7.0
7.0
7.0
7.0
7.1
7.1
7.0
7.1
7.1
7.0
7.1
7.0
7.1
7.0
5.9
5.5
5.5
5.5
5.5
5.5
5.5
5.5
5.5
5.5 | 88.2
88.3
88.4
88.3
88.4
88.2
88.1
88.2
88.1
88.0
88.0
88.0
88.0
88.0
88.0
88.0
88.0
88.1
88.1
88.2
88.2
88.3
88.4
88.3
88.4
88.3
88.4
88.2
88.2
88.2
88.1
88.0
88.0
88.0
88.0
88.0
88.0
88.0
88.0
88.0
88.0
88.0
88.0
88.0
88.0
88.0
88.0
88.0
88.0
88.0
88.0
88.0
88.0
88.0
88.0
88.0
88.0
88.0
88.0
88.0
88.0
88.0
88.0
88.0
88.0
88.0
88.0
88.0
88.0
88.0
88.0
88.0
88.0
88.0
88.0
88.0
88.0
88.0
88.0
88.0
88.0
88.0
88.0
88.0
88.0
88.0
88.0
88.0
88.0
88.0
88.0
88.0
88.0
88.0
88.0
88.0
88.0
88.0
88.0
88.0
88.0
88.0
88.0
88.0
88.0
88.0
88.0
88.0
88.0
88.0
88.0
88.0
88.0
88.0
88.0
88.0
88.0
88.0
88.0
88.0
88.2
88.2
88.2
88.2
88.2
88.2
88.2
88.2
88.2
88.2
88.2
88.2
88.2
88.2
88.2
88.2
88.2
88.2
88.2
88.2
88.2
88.2
88.2
88.2
88.2
88.2
9.0
9.0
9.0
9.4
9.4
9.4
9.4
9.4
9.4
9.4
9.4 |
20.21
20.34
20.54
20.55
20.25
20.22
20.23
20.84
20.93
20.71
20.73
20.84
20.93
20.71
20.53
20.73
20.90
20.27
20.68
20.90
20.68
20.30
20.68
20.30
20.68
20.30
20.55
20.68
20.55
20.55
20.55
20.55
20.55
20.55
20.55
20.55
20.55
20.55
20.55
20.55
20.55
20.55
20.55
20.55
20.55
20.55
20.55
20.55
20.55
20.55
20.55
20.55
20.55
20.55
20.55
20.55
20.55
20.55
20.55
20.55
20.55
20.55
20.55
20.55
20.55
20.55
20.55
20.55
20.55
20.55
20.55
20.55
20.55
20.55
20.55
20.55
20.55
20.55
20.55
20.55
20.55
20.55
20.55
20.55
20.55
20.55
20.55
20.55
20.55
20.55
20.55
20.55
20.55
20.55
20.55
20.55
20.55
20.55
20.55
20.55
20.55
20.55
20.55
20.55
20.55
20.55
20.55
20.55
20.55
20.55
20.55
20.55
20.55
20.55
20.55
20.55
20.55
20.55
20.55
20.55
20.55
20.55
20.55
20.55
20.55
20.55
20.55
20.55
20.55
20.55
20.55
20.55
20.55
20.55
20.55
20.55
20.55
20.55
20.55
20.55
20.55
20.55
20.55
20.55
20.55
20.55
20.55
20.55
20.55
20.55
20.55
20.55
20.55
20.55
20.55
20.55
20.55
20.55
20.55
20.55
20.55
20.55
20.55
20.55
20.55
20.55
20.55
20.55
20.55
20.55
20.55
20.55
20.55
20.55
20.55
20.55
20.55
20.55
20.55
20.55
20.55
20.55
20.55
20.55
20.55
20.55
20.55
20.55
20.55
20.55
20.55
20.55
20.55
20.55
20.55
20.55
20.55
20.55
20.55
20.55
20.55
20.55
20.55
20.55
20.55
20.55
20.55
20.55
20.55
20.55
20.55
20.55
20.55
20.55
20.55
20.55
20.55
20.55
20.55
20.55
20.55
20.55
20.55
20.55
20.55
20.55
20.55
20.55
20.55
20.55
20.55
20.55
20.55
20.55
20.55
20.55
20.55
20.55
20.55
20.55
20.55
20.55
20.55
20.55
20.55
20.55
20.55
20.55
20.55
20.55
20.55
20.55
20.55
20.55
20.55
20.55
20.55
20.55
20.55
20.55
20.55
20.55
20.55
20.55
20.55
20.55
20.55
20.55
20.55
20.55
20.55
20.55
20.55
20.55
20.55
20.55
20.55
20.55
20.55
20.55
20.55
20.55
20.55
20.55
20.55
20.55
20.55
20.55
20.55
20.55
20.55
20.55
20.55
20.55
20.55
20.55
20.55
20.55
20.55
20.55
20.55
20.55
20.55
20.55
20.55
20.55
20.55
20.55
20.55
20.55
20.55
20.55
20.55
20.55
20.55
20.55
20.55
20.55
20.55
20.55
20.55
20.55
20.55
20.55
20.55
20.55
20.55
20.55
20.55
20.55
20.55
20.55
20.55
20.55
20.55
20.55
20.55
20.55
20.55
20.55
20.55 | 32.94
34.50
34.27
34.48
34.60
34.72
34.72
34.72
34.72
35.34
35.53
33.95
34.30
33.92
34.00
33.92
34.00
33.92
34.00
33.92
34.00
33.92
34.00
33.92
34.00
33.92
34.00
33.92
34.00
34.16
34.08
34.08
34.16
34.08
34.16
34.08
34.16
34.08
34.16
34.08
34.08
34.16
34.08
34.16
34.09
34.27
34.31
34.27
34.31
34.27
34.31
34.27
34.31
34.27
34.31
34.27
34.31
34.27
34.27
34.31
34.27
34.31
34.27
34.31
34.27
34.31
34.27
34.31
34.27
34.31
34.27
34.31
34.27
34.31
34.27
34.31
34.27
34.31
34.27
34.31
34.31
34.31
34.31
34.31
34.31
34.31
34.31
34.31
34.31
34.31
34.31
34.31
34.31
34.31
34.31
34.31
34.31
34.31
34.31
34.31
34.31
34.31
34.31
34.31
34.31
34.31
34.31
34.31
34.31
34.31
34.31
34.31
34.31
34.31
34.31
34.31
34.31
34.31
34.31
34.31
34.31
34.31
34.31
34.31
34.31
34.31
34.31
34.31
34.31
34.31
34.31
34.31
34.31
34.31
34.31
34.31
34.31
34.31
34.31
34.31
34.31
34.31
34.31
34.31
34.31
34.31
34.31
34.31
34.31
34.31
34.31
34.31
34.31
34.31
34.31
34.31
34.31
34.31
34.31
34.31
34.31
34.31
34.31
34.31
34.31
34.31
34.31
34.31
34.31
34.31
34.31
34.31
34.31
34.31
34.31
34.31
34.31
34.31
34.31
34.31
34.31
34.31
34.31
34.31
34.31
34.31
34.31
34.31
34.31
34.31
34.31
34.31
34.31
34.31
34.31
34.31
34.31
34.31
34.31
34.31
34.31
34.31
34.31
34.31
34.31
34.31
34.31
34.31
34.31
34.31
34.31
34.31
34.31
34.31
34.31
34.31
34.31
34.31
34.31
34.31
34.31
34.31
34.31
34.31
34.31
34.31
34.31
34.31
34.31
34.31
34.31
34.31
34.31
34.31
34.31
34.31
34.31
34.31
34.31
34.31
34.31
34.31
34.31
34.31
34.31
34.31
34.31
34.31
34.31
34.31
34.31
34.31
34.31
34.31
34.31
34.31
34.31
34.31
34.31
34.31
34.31
34.31
34.31
34.31
34.31
34.31
34.31
34.31
34.31
34.31
34.31
34.31
34.31
34.31
34.31
34.31
34.31
34.31
34.31
34.31
34.31
34.31
34.31
34.31
34.31
34.31
34.31
34.31
34.31
34.31
34.31
34.31
34 | 69.00
71.00
71.70
72.00
72.40
72.40
72.40
70.80
70.00
70.00
70.00
70.00
70.00
70.00
70.00
70.00
70.00
70.00
70.00
70.00
70.00
70.00
70.00
70.50
70.50 | 16.30 14.90 14.90 14.90 14.90 14.90 14.90 15.50 15.50 15.50 15.50 15.50 15.50 15.50 15.50 15.20 15.30 20 12.20 | 86.8
86.7
86.4
86.6
86.6
86.7
86.9
86.7
86.9
86.7
86.6
86.7
86.6
86.6
86.5
86.4
86.5
86.4
86.5
86.4
86.5
86.6
86.6
86.6
86.6
86.6
86.6
86.6
 | 19.41
19.23
19.25
20.25
20.25
20.29
20.02
18.91
19.36
18.90
19.28
19.04
18.74
20.15
18.93
18.54
18.73
18.54
18.59
18.55
18.76
19.40
12.77
19.05 | 12.45
12.64
12.64
12.65
12.64
12.85
12.81
13.15
12.53
12.45
12.53
12.46
12.44
12.40
12.43
12.44
12.40
12.43
12.44
12.40
12.41
12.39
12.35
12.37
12.37
14.23 | 3.07
2.474
2.748
3.135
2.889
3.18
3.106
3.111
3.084
2.984
3.106
3.112
3.106
3.112
3.106
3.112
3.125
3.112
3.125
3.125
3.125
3.838
2.934
3.05
3.857
3.838
2.896
3.21 | 0.782
0.785
0.785
0.775
0.775
0.775
0.775
0.785
0.785
0.785
0.785
0.785
0.785
0.785
0.785
0.785
0.785
0.785
0.785
0.776
0.785
0.775
 | 2 1.3.2 7 1.1.3 8 1.1.4 8 1.1.1 8 1.1.1 8 1.1.1 9 1.0.1 1.1.1 1.1.1 1.1.2 1.1.1 1.1.2 1.1.1 1.1.1 1.1.1 1.1.1 1.1.1 1.1.1 1.1.1 1.1.1 1.1.1 1.1.1 1.1.1 1.1.1 1.1.1 1.1.1 1.1.1 1.1.1 1.1.1 1.1.1 1.1.1 1.1.1 1.1.1 1.1.1 1.1.1 1.1.1 1.1.1 1.1.1 1.1.1 1.1.1 1.1.1 1.1.1 1.1.1 1.1.1 1.1.1 | 30 100 | .1 2 .3 1 .6 1 .7 1 .9 2 .1 2 .2 2 .2 2 .2 2 .2 2 .2 2 .3 2 .2 2 .1 2 .2 2 .2 2 .1 2 .2 2 .1 3 .1 3 .1 3 .1 3 .1 3 .1 3 .1 3 .1 3 .1 3 .3 3

 | 5 | | |
 |

 | | | | | | | |
 | | | | | | | |
 | | | | | | |
 | | | | | |
| 06/22/10
06/22/10
06/23/10
06/24/10
06/29/10
06/29/10
06/29/10
07/07/10
07/07/10
07/07/10
07/13/10
07/13/10
07/13/10
07/13/10
07/13/10
07/21/10
07/22/10
07/22/10
07/22/10
07/22/10
07/22/10
07/22/10
07/22/10
07/22/10
07/22/10
07/22/10
07/22/10
07/22/10
07/22/10
07/22/10
07/22/10
07/22/10
07/22/10
07/22/10
07/22/10
07/22/10
07/22/10
07/22/10
07/22/10
07/22/10
07/22/10
07/22/10
07/22/10
07/22/10
07/22/10
07/22/10
07/22/10
07/22/10
07/22/10
07/22/10
07/22/10
07/22/10
07/22/10
07/22/10
07/22/10
07/22/10
07/22/10
07/22/10
07/22/10
07/22/10
07/22/10
07/22/10
07/22/10
07/22/10
07/22/10
07/22/10
07/22/10
07/22/10
07/21/10
07/21/10
07/21/10
07/21/10
07/21/10
07/21/10
07/21/10
07/21/10
07/21/10
07/21/10
07/21/10
07/21/10
07/21/10
07/21/10
07/21/10
07/21/10
07/21/10
07/21/10
07/21/10
07/21/10
07/21/10
07/21/10
07/21/10
07/21/10
07/21/10
07/22/10
07/22/10
07/22/10
07/22/10
07/22/10
07/22/10
07/22/10
07/22/10
07/22/10
07/22/10
07/22/10
07/22/10
07/22/10
07/22/10
07/22/10
07/22/10
07/22/10
07/22/10
07/22/10
07/22/10
07/22/10
07/22/10
07/22/10
07/22/10
07/22/10
07/22/10
07/22/10
07/22/10
07/22/10
07/22/10
07/22/10
07/22/10
07/22/10
07/22/10
07/22/10
07/22/10
07/22/10
07/22/10
07/22/10
07/22/10
07/22/10
07/22/10
07/22/10
07/22/10
07/22/10
07/22/10
07/22/10
07/22/10
07/22/10
07/22/10
07/22/10
07/22/10
07/22/10
07/22/10
07/22/10
07/22/10
07/22/10
07/22/10
07/22/10
07/22/10
07/22/10
07/22/10
07/22/10
07/22/10
07/22/10
07/22/10
07/22/10
07/22/10
07/22/10
07/22/10
07/22/10
07/22/10
07/22/10
07/22/10
07/22/10
07/22/10
07/22/10
07/22/10
07/22/10
07/22/10
07/22/10
07/22/10
07/22/10
07/22/10
07/22/10
07/22/10
07/22/10
07/22/10
07/22/10
07/22/10
07/22/10
07/22/10
07/22/10
07/22/10
07/22/10
07/22/10
07/22/10
07/22/10
07/22/10
07/22/10
07/22/10
07/22/10
07/22/10
07/22/10
07/22/10
07/22/10
07/22/10
07/22/10
07/22/10
07/20/20
07/20/20
07/20/20
07/20/20
07/20/20
07/20/20
07/20/20
07/20/20
07/20/20
07/20/20
07/20/20
07/20/20
07/20/20
07/20/20
07/20/20
07/20/20
07/20/20
07/20/20
07/20/20
07/20/20
07/20/20
07/20/20
07/20/20
07/20/20
07/20/20
07/ | 11:38 13972.7 12:32 13997.6 22:48 140142.0 12:17 14042.0 12:17 14042.0 11:34 14073.6 11:34 1419.9 10:47 14143.2 12:17 14042.0 10:30 14182.8 10:26 14202.3 12:17 14252.1 12:12 14276.6 12:12 14276.6 12:12 1432.4 12:20 1432.4 12:20 1432.4 12:20 1432.5 12:20 1432.6 12:20 1432.7 12:30 14442.0 12:30 14442.8 12:30 14442.8 12:41 14500.7 E Energy Recover 13:48 13:48 14580.7 E Energy Recover 12:15 14:47 14:407.4

 | 72.5%
71.5%
71.6%
71.4%
71.4%
71.4%
71.4%
71.4%
71.9%
71.9%
71.9%
71.9%
71.9%
71.9%
71.9%
71.9%
71.7%
71.7%
71.7%
71.7%
71.7%
71.8%
71.8%
71.8%
71.8%
71.8%
71.8%
71.8%
71.8%
71.8%
71.8%
71.8%
71.8%
71.8%
71.8%
71.8%
71.8%
71.8%
71.8%
71.9%
71.8%
71.9%
71.9%
71.9%
71.9%
71.9%
71.9%
71.9%
71.9%
71.9%
71.9%
71.9%
71.9%
71.9%
71.9%
71.9%
71.9%
71.9%
71.9%
71.9%
71.9%
71.9%
71.9%
71.9%
71.9%
71.9%
71.9%
71.9%
71.9%
71.9%
71.9%
71.9%
71.9%
71.9%
71.9%
71.9%
71.9%
71.9%
71.9%
71.9%
71.9%
71.9%
71.9%
71.9%
71.9%
71.9%
71.9%
71.9%
71.9%
71.9%
71.9%
71.9%
71.9%
71.9%
71.9%
71.9%
71.9%
71.9%
71.9%
71.9%
71.9%
71.9%
71.9%
71.9%
71.9%
71.9%
71.9%
71.9%
71.9%
71.9%
71.9%
71.9%
71.9%
71.9%
71.9%
71.9%
71.9%
71.9%
71.9%
71.9%
71.9%
71.9%
71.9%
71.9%
71.9%
71.9%
71.9%
71.9%
71.9%
71.9%
71.9%
71.9%
71.9%
71.9%
71.9%
71.9%
71.9%
71.9%
71.9%
71.9%
71.9%
71.9%
71.9%
71.9%
71.9%
71.9%
71.9%
71.9%
71.9%
71.9%
71.9%
71.9%
71.9%
71.9%
71.9%
71.9%
71.9%
71.9%
71.9%
71.9%
71.9%
71.9%
71.9%
71.9%
71.9%
71.9%
71.9%
71.9%
71.9%
71.9%
71.9%
71.9%
71.9%
71.9%
71.9%
71.9%
71.9%
71.9%
71.9%
71.9%
71.9%
71.9%
71.9%
71.9%
71.9%
71.9%
71.9%
71.9%
71.9%
71.9%
71.9%
71.9%
71.9%
71.9%
71.9%
71.9%
71.9%
71.9%
71.9%
71.9%
71.9%
71.9%
71.9%
71.9%
71.9%
71.9%
71.9%
71.9%
71.9%
71.9%
71.9%
71.9%
71.9%
71.9%
71.9%
71.9%
71.9%
71.9%
71.9%
71.9% | ion Hydranautics ES 81.1% 14.8 81.0% 14.8 80.8% 14.8 80.9% 14.8 80.9% 14.8 80.9% 14.8 80.9% 14.8 81.1% 14.8 81.1% 14.8 81.1% 14.8 80.6% 14.8 80.6% 14.8 80.6% 14.8 80.7% 14.8 80.7% 14.8 80.7% 14.8 80.7% 14.8 80.7% 14.8 80.7% 14.8 80.7% 14.8 80.7% 14.8 80.7% 14.8 80.7% 14.8 80.7% 14.8 80.7% 14.8 80.7% 14.8 80.7% 14.8 80.7% 14.8 80.7% 14.8 80.7% 14.8 80.7% 14.8 <td>PA 1
Membr PA 1 Membr 8 17.74 8 17.74 8 17.74 1 18.44 1 18.44 5 18.51 6 18.62 6 18.62 6 18.62 6 18.00 6 18.00 6 18.00 6 18.00 6 18.00 7 18.13 18.13 18.03 1 18.25 7 18.57 7 1 Membr 8 1 Membr 9 1 Membr 9 1 Membr 9 1 Membr 10 1.33</td> <td>anes
8.38
7.66
7.66
7.20
7.10
7.97
7.97
7.97
7.97
7.97
7.97
7.97
7.97
7.97
7.97
7.97
7.97
7.97
7.97
7.97
7.97
7.97
7.97
7.97
7.97
7.97
7.97
7.97
7.97
7.97
7.87
7.82
7.82
7.82
7.82
7.82
7.82
7.82
7.82
7.82
7.82
7.82
7.82
7.82
7.82
7.82
7.82
7.82
7.82
7.82
7.82
7.82
7.82
7.82
7.82
7.82
7.82
7.82
7.82
7.82
7.82
7.82
7.82
7.82
7.82
7.82
7.82
7.82
7.82
7.82
7.82
7.82
7.82
7.82
7.82
7.82
7.82
7.82
7.82
7.82
7.82
7.82
7.82
7.82
7.82
7.82
7.82
7.82
7.82
7.82
7.82
7.82
7.82
7.82
7.82
7.82
7.82
7.82
7.82
7.82
7.82
7.82
7.82
7.82
7.82
7.82
7.82
7.82
7.82
7.82
7.82
7.82
7.82
7.82
7.82
7.82
7.82
7.82
7.82
7.82
7.82
7.82
7.82
7.82
7.82
7.82
7.82
7.82
7.82
7.82
7.82
7.82
7.82
7.82
7.82
7.82
7.82
7.82
7.82
7.82
7.82
7.82
7.82
7.82
7.82
7.82
7.82
7.82
7.82
7.82
7.82
7.82
7.82
7.82
7.82
7.82
7.82
7.82
7.82
7.82
7.82
7.82
7.82
7.82
7.82
7.82
7.82
7.82
7.82
7.82
7.82
7.82
7.82
7.82
7.82
7.82
7.82
7.82
7.82
7.82
7.82
7.82
7.82
7.82
7.82
7.82
7.82
7.82
7.82
7.82
7.82
7.82
7.82
7.82
7.82
7.82
7.82
7.82
7.82
7.82
7.82
7.82
7.82
7.82
7.82
7.82
7.82
7.82
7.82
7.82
7.82
7.82
7.82
7.82
7.82
7.82
7.82
7.82
7.82
7.82
7.82
7.82
7.82
7.82
7.82
7.82
7.82
7.82
7.82
7.82
7.82
7.82
7.82
7.82
7.82
7.82
7.82
7.82
7.82
7.82
7.82
7.82
7.82
7.82
7.82
7.82
7.82
7.82
7.82
7.82
7.82
7.82
7.82
7.82
7.82
7.82
7.82
7.82
7.82
7.82
7.82
7.82
7.82
7.82
7.82
7.82
7.82
7.82
7.82
7.82
7.82
7.82
7.82
7.82
7.82
7.82
7.82
7.82
7.82
7.82
7.82
7.82
7.82
7.82
7.82
7.82
7.82
7.82
7.82
7.82
7.82
7.82
7.82
7.82
7.82
7.82
7.82
7.82
7.82
7.82
7.82
7.82
7.82
7.82
7.82
7.82
7.82
7.82
7.82
7.82
7.82
7.82
7.82
7.82
7.82
7.82
7.82
7.82
7.82
7.82
7.82
7.82
7.82
7.82
7.82
7.82
7.82
7.82
7.82
7.82
7.82
7.82
7.82
7.82
7.82
7.82
7.82
7.82
7.82
7.82</td> <td>0.63
0.64
0.65
0.67
0.66
0.63
0.63
0.63
0.63
0.63
0.63
0.63</td> <td>81.0
80.0
80.0
79.0
79.0
78.0
78.0
78.0
78.0
80.0
80.0
80.0
80</td> <td>BA:
35.2
35.3
35.3
35.5
35.1
35.2
35.1
34.9
34.8
34.8
34.8
34.8
34.8
34.8
34.8
34.8
34.8
34.8
34.8
34.7
34.9
34.9
34.9
34.9
34.9
34.9
34.3
16 g
35.0
BAX
34.9</td> <td>SELINE
30.1
30.2
30.2
30.1
30.1
30.1
30.1
30.2
30.2
30.2
30.2
30.2
30.2
30.2
30.2
30.2
30.2
30.3
30.2
30.3
30.2
30.2
30.2
30.2
30.2
30.2
30.2
30.2
30.2
30.2
30.2
30.2
30.2
30.2
30.2
30.2
30.2
30.2
30.2
30.2
30.2
30.2
30.2
30.2
30.2
30.2
30.2
30.2
30.2
30.2
30.2
30.2
30.2
30.2
30.2
30.2
30.2
30.2
30.2
30.2
30.2
30.2
30.2
30.2
30.2
30.2
30.2
30.2
30.2
30.2
30.2
30.2
30.2
30.2
30.2
30.2
30.2
30.2
30.2
30.2
30.2
30.2
30.2
30.2
30.2
30.2
30.2
30.2
30.2
30.2
30.2
30.2
30.2
30.2
30.2
30.2
30.2
30.2
30.2
30.2
30.2
30.2
30.2
30.2
30.2
30.2
30.2
30.2
30.2
30.2
30.2
30.2
30.2
30.2
30.2
30.2
30.2
30.2
30.2
30.2
30.2
30.2
30.2
30.2
30.2
30.2
30.2
30.2
30.2
30.2
30.2
30.2
30.2
30.2
30.2
30.2
30.2
30.2
30.2
30.2
30.2
30.2
30.2
30.2
30.2
30.2
30.2
30.2
30.2
30.2
30.2
30.2
30.2
30.2
30.2
30.2
30.2
30.2
30.2
30.2
30.2
30.2
30.2
30.2
30.2
30.2
30.2
30.2
30.2
30.2
30.2
30.2
30.2
30.2
30.2
30.2
30.2
30.2
30.2
30.2
30.2
30.2
30.2
30.2
30.2
30.2
30.2
30.2
30.2
30.2
30.2
30.2
30.2
30.2
30.2
30.2
30.2
30.2
30.2
30.2
30.2
30.2
30.2
30.2
30.2
30.2
30.2
30.2
30.2
30.2
30.2
30.2
30.2
30.2
30.2
30.2
30.2
30.2
30.2
30.2
30.2
30.2
30.2
30.2
30.2
30.2
30.2
30.2
30.2
30.2
30.2
30.2
30.2
30.2
30.2
30.2
30.3
30.3
30.3
30.3
30.3
30.3
30.3
30.3
30.3
30.3
30.3
30.3
30.3
30.3
30.3
30.3
30.3
30.3
30.3
30.3
30.3
30.3
30.3
30.3
30.3
30.3
30.3
30.3
30.3
30.3
30.3
30.3
30.3
30.3
30.3
30.3
30.3
30.3
30.3
30.3
30.3
30.3
30.3
30.3
30.3
30.3
30.3
30.3
30.3
30.3
30.3
30.3
30.3
30.3
30.3
30.3
30.3
30.3
30.3
30.3
30.3
30.3
30.3
30.3
30.3
30.3
30.3
30.3
30.3
30.3
30.3
30.3
30.3
30.3
30.3
30.3
30.3
30.3
30.3
30.3
30.3
30.3
30.3
30.3
30.3
30.3
30.3
30.3
30.3
30.3
30.3
30.3
30.3
30.3
30.3
30.3
30.3
30.3
30.3
30.3
30.3
30.3
30.3
30.3</td> <td>29.3
29.4
29.5
29.2
29.3
29.2
29.2
29.2
29.2
29.2
29.2</td> <td>25.0
25.1
25.0
24.8
24.9
24.7
24.8
24.9
24.7
24.8
24.7
24.5
25.0
25.0
25.0
25.0
25.0
25.0
25.0
25</td> <td>178 192 178 202 188 200 190 200 200 211 200 211 195 211 195 211 181 199 181 199 180 198 180 199 180 199 180 199 180 199 180 199 180 199 180 199 180 199 180 199 180 199 180 199 180 199 180 199 190 20 201 21: 181 198</td> <td>154 165 169 169 177 180 173 160 160 155 158 158 159 158 158 158 158 158 158 158 158 158 158 158 158 158 158 158 158</td> <td>180
190
192
202
203
203
198
183
185
184
182
182
182
182
182
182
182
182
182
182</td> <td>7.1
7.0
7.0
7.0
7.0
7.1
7.1
7.0
7.1
7.1
7.0
7.1
7.0
7.1
7.0
5.9
5.5
5.5
5.5
5.5
5.5
5.5
5.5
5.5
5.5</td>
<td>88.2
88.3
88.3
88.4
88.3
88.4
88.2
88.2
88.2
88.0
88.0
88.0
88.0
88.0
88.0
88.4
88.2
88.2
88.3
88.4
88.3
88.4
88.3
88.4
88.3
88.4
88.3
88.4
88.2
88.3
88.4
88.3
88.4
88.3
88.4
88.3
88.4
88.4
88.2
88.2
88.2
88.2
88.2
88.2
88.2
88.2
88.2
88.2
88.2
88.2
88.2
88.2
88.2
88.2
88.2
88.2
88.2
88.2
88.2
88.2
88.2
88.2
88.2
88.2
88.2
88.2
88.2
88.2
88.2
88.2
88.2
88.2
88.2
88.2
88.2
88.2
88.2
88.2
88.2
88.2
88.4
88.2
88.2
88.3
88.4
88.3
88.4
88.2
88.3
88.4
88.2
88.2
88.3
88.4
88.2
88.2
88.3
88.4
88.2
88.2
88.2
88.2
88.2
88.2
88.2
88.2
88.3
88.4
88.2
88.2
88.2
88.2
88.2
88.3
88.4
88.2
88.2
88.2
88.2
88.2
88.2
88.2
88.2
88.2
88.2
88.2
88.2
88.2
88.2
88.2
88.2
88.2
88.2
88.2
88.2
88.2
88.2
88.2
88.2
88.2
88.2
88.2
88.2
88.2
88.2
88.2
88.2
88.2
88.2
88.2
88.2
88.2
88.2
88.2
88.2
88.2
88.2
88.2
88.2
88.2
88.2
88.2
88.2
88.2
88.2
88.2
88.2
88.2
88.2
88.2
88.2
88.2
88.2
88.2
88.2
88.2
88.2
88.2
88.2
88.2
88.2
88.2
88.2
88.2
88.2
88.2
88.2
88.2
88.2
88.2
88.2
88.2
88.2
88.2
88.2
88.2
88.2
88.2
88.2
88.2
88.2
89.0
88.2
88.2
88.2
88.2
88.2
88.2
88.2
88.2
88.2
88.2
88.2
88.2
88.2
88.2
88.2
88.2
88.2
88.2
88.2
88.2
88.2
88.2
88.2
88.2
88.2
88.2
88.2
88.2
88.2
88.2
88.2
88.2
88.2
88.2
88.2
88.2
88.2
88.2
88.2
88.2
88.2
88.2
88.2
88.2
88.2
88.2
88.2
88.2
88.2
88.2
88.2
88.2
88.2
88.2
88.2
88.2
88.2
88.2
88.2
88.2
88.2
88.2
88.2
88.2
88.2
88.2
88.2
88.2
88.2
88.2
88.2
88.2
88.2
88.2
88.2
88.2
88.2
88.2
88.2
88.2
88.2
88.2
88.2
88.2
88.2
88.2
88.2
88.2
88.2
88.2
88.2
88.2
88.2
88.2
88.2
88.2
88.2
88.2
88.2
88.2
88.2
88.2
88.2
88.2
88.2
88.2
88.2
88.2
88.2
88.2
88.2
88.2
88.2
88.2
88.2
88.2
88.2
88.2
88.2
88.2
88.2
88.2
88.2
88.2
88.2
88.2
88.2
88.2
88.2
88.2
88.2
88.2
88.2
88.2
88.2
88.2
88.2
88.2
88.2</td> <td>20.21
20.34
20.54
20.50
20.42
20.25
20.22
20.23
20.23
20.24
20.23
20.71
20.33
20.71
20.43
20.77
20.53
20.77
20.53
20.77
20.63
20.63
20.63
20.30
11.03
13.92</td> <td>32.94
34.50
34.27
34.48
34.63
34.72
34.48
34.63
34.92
35.34
35.53
33.95
34.30
34.92
34.00
34.16
34.10
33.72
23.76
29.22
34.31
34.80</td> <td>69.00
71.00
71.90
72.00
72.40
72.40
72.40
70.80
70.00
70.00
70.00
70.00
70.00
70.00
70.00
70.00
70.00
70.00
70.00
70.00
70.00
70.00
70.00
70.00
70.00
70.00
70.50
70.00
70.50
70.50
70.50
70.50
70.50
70.50
70.50
70.50
70.50
70.50
70.50
70.50
70.50
70.50
70.50
70.50
70.50
70.50
70.50
70.50
70.50
70.50
70.50
70.50
70.50
70.50
70.50
70.50
70.50
70.50
70.50
70.50
70.50
70.50
70.50
70.50
70.50
70.50
70.50
70.50
70.50
70.50
70.50
70.50
70.50
70.50
70.50
70.50
70.50
70.50
70.50
70.50
70.50
70.50
70.50
70.50
70.50
70.50
70.50
70.50
70.50
70.50
70.50
70.50
70.50
70.50
70.50
70.50
70.50
70.50
70.50
70.50
70.50
70.50
70.50
70.50
70.50
70.50
70.50
70.50
70.50
70.50
70.50
70.50
70.50
70.50
70.50
70.50
70.50
70.50
70.50
70.50
70.50
70.50
70.50
70.50
70.50
70.50
70.50
70.50
70.50
70.50
70.50
70.50
70.50
70.50
70.50
70.50
70.50
70.50
70.50
70.50
70.50
70.50
70.50
70.50
70.50
70.50
70.50
70.50
70.50
70.50
70.50
70.50
70.50
70.50
70.50
70.50
70.50
70.50
70.50
70.50
70.50
70.50
70.50
70.50
70.50
70.50
70.50
70.50
70.50
70.50
70.50
70.50
70.50
70.50
70.50
70.50
70.50
70.50
70.50
70.50
70.50
70.50
70.50
70.50
70.50
70.50
70.50
70.50
70.50
70.50
70.50
70.50
70.50
70.50
70.50
70.50
70.50
70.50
70.50
70.50
70.50
70.50
70.50
70.50
70.50
70.50
70.50
70.50
70.50
70.50
70.50
70.50
70.50
70.50
70.50
70.50
70.50
70.50
70.50
70.50
70.50
70.50
70.50
70.50
70.50
70.50
70.50
70.50
70.50
70.50
70.50
70.50
70.50
70.50
70.50
70.50
70.50
70.50
70.50
70.50
70.50
70.50
70.50
70.50
70.50
70.50
70.50
70.50
70.50
70.50
70.50
70.50
70.50
70.50
70.50
70.50
70.50
70.50
70.50
70.50
70.50
70.50
70.50
70.50
70.50
70.50
70.50
70.50
70.50
70.50
70.50
70.50
70.50
70.50
70.50
70.50
70.50
70.50
70.50
70.50
70.50
70.50
70.50
70.50
70.50
70.50
70.50
70.50
70.50
70.50
70.50
70.50
70.50
70.50
70.50
70.50
70.50
70.50
70.50
70.50
70.50
70.50
70.50
70.50
70.50
70.50
70.50
70.50
70.50
70.50
70.50
70.50
70.50
70.50
70.50
70.50
70.50
70.50
70.50
70.50
70.50
70.50
70.50
70.50
70.50
70.50
70.50
70.50
70.50
70.50
70.50
70.50
70.50
70.50
70.50
70.50
70.50
70.50
70.50
70.50
70.50</td> <td>16.30 14.90 14.90 14.90 14.90 14.90 14.90 14.90 14.90 14.90 15.50 15.50 15.50 15.50 15.50 15.50 15.50 15.50 15.50 15.50 15.20 15.20 15.30 15.20 15.30 15.20 15.20 15.20 15.20 15.20 15.20 15.20 15.20 15.20 15.20 15.30</td> <td>86.8
86.7
86.4
86.6
86.6
86.7
86.9
86.9
86.6
86.7
86.6
86.7
86.6
86.5
86.6
86.5
86.5
86.5
86.5
86.6
86.5
86.6
86.6</td>
<td>19.41
19.23
19.25
20.25
20.25
20.25
20.25
20.25
20.25
20.25
20.25
20.25
20.25
20.25
20.25
20.25
20.25
20.25
20.25
20.25
20.25
20.25
20.25
20.25
20.25
20.25
20.25
20.25
20.25
20.25
20.25
20.25
20.25
20.25
20.25
20.25
20.25
20.25
20.25
20.25
20.25
20.25
20.25
20.25
20.25
20.25
20.25
20.25
20.25
20.25
20.25
20.25
20.25
20.25
20.25
20.25
20.25
20.25
20.25
20.25
20.25
20.25
20.25
20.25
20.25
20.25
20.25
20.25
20.25
20.25
20.25
20.25
20.25
20.25
20.25
20.25
20.25
20.25
20.25
20.25
20.25
20.25
20.25
20.25
20.25
20.25
20.25
20.25
20.25
20.25
20.25
20.25
20.25
20.25
20.25
20.25
20.25
20.25
20.25
20.25
20.25
20.25
20.25
20.25
20.25
20.25
20.25
20.25
20.25
20.25
20.25
20.25
20.25
20.25
20.25
20.25
20.25
20.25
20.25
20.25
20.25
20.25
20.25
20.25
20.25
20.25
20.25
20.25
20.25
20.25
20.25
20.25
20.25
20.25
20.25
20.25
20.25
20.25
20.25
20.25
20.25
20.25
20.25
20.25
20.25
20.25
20.25
20.25
20.25
20.25
20.25
20.25
20.25
20.25
20.25
20.25
20.25
20.25
20.25
20.25
20.25
20.25
20.25
20.25
20.25
20.25
20.25
20.25
20.25
20.25
20.25
20.25
20.25
20.25
20.25
20.25
20.25
20.25
20.25
20.25
20.25
20.25
20.25
20.25
20.25
20.25
20.25
20.25
20.25
20.25
20.25
20.25
20.25
20.25
20.25
20.25
20.25
20.25
20.25
20.25
20.25
20.25
20.25
20.25
20.25
20.25
20.25
20.25
20.25
20.25
20.25
20.25
20.25
20.25
20.25
20.25
20.25
20.25
20.25
20.25
20.25
20.25
20.25
20.25
20.25
20.25
20.25
20.25
20.25
20.25
20.25
20.25
20.25
20.25
20.25
20.25
20.25
20.25
20.25
20.25
20.25
20.25
20.25
20.25
20.25
20.25
20.25
20.25
20.25
20.25
20.25
20.25
20.25
20.25
20.25
20.25
20.25
20.25
20.25
20.25
20.25
20.25
20.25
20.25
20.25
20.25
20.25
20.25
20.25
20.25
20.25
20.25
20.25
20.25
20.25
20.25
20.25
20.25
20.25
20.25
20.25
20.25
20.25
20.25
20.25
20.25
20.25
20.25
20.25
20.25
20.25
20.25
20.25
20.25
20.25
20.25
20.25
20.25
20.25
20.25
20.25
20.25
20.25
20.25
20.25
20.25
20.25
20.25
20.25
20.25
20.25
20.25
20.25
20.25
20.25
20.25
20.25
20.25
20.25
20.25
20.25
20.25
20.25
20.25
20.25
20.25
20.25
20.25
20.25
20.25
20.25
20.25
20.25
20.25
20.25
20.25
20.25
20.25
20.25
20.25
20.25</td> <td>12.45
12.64
12.85
12.64
13.15
13.03
12.45
12.53
12.46
12.44
12.40
12.43
12.40
12.43
12.40
12.43
12.40
12.41
12.39
12.35
12.37
12.37
12.37
14.23</td> <td>3.07
2.474
2.748
3.135
2.889
3.18
3.132
3.106
3.111
3.084
2.984
3.125
3.112
3.193
2.934
3.064
3.857
3.857
3.838
2.886
2.886
2.886
2.886
2.886
2.886
2.886
2.886
2.886
2.886
2.886
2.886
2.886
2.886
2.886
2.886
2.886
2.886
2.886
2.886
2.886
2.886
2.886
2.886
2.886
2.886
2.886
2.886
2.886
2.886
2.886
2.886
2.886
2.886
2.886
2.886
2.886
2.886
2.886
2.886
2.886
2.886
2.886
2.886
2.886
2.886
2.886
2.886
2.886
2.886
2.886
2.886
2.886
2.886
2.886
2.886
2.886
2.886
2.886
2.886
2.886
2.886
2.886
2.886
2.886
2.886
2.918
2.886
2.886
2.886
2.886
2.886
2.886
2.886
2.886
2.886
2.886
2.886
2.886
2.918
2.918
2.918
2.918
2.918
2.918
2.918
2.918
2.918
2.918
2.918
2.918
2.918
2.918
2.918
2.918
2.918
2.918
2.918
2.918
2.918
2.918
2.918
2.918
2.918
2.918
2.918
2.918
2.918
2.918
2.918
2.918
2.918
2.918
2.918
2.918
2.918
2.918
2.918
2.918
2.918
2.918
2.918
2.918
2.918
2.918
2.918
2.918
2.918
2.918
2.918
2.918
2.918
2.918
2.918
2.918
2.918
2.918
2.918
2.918
2.918
2.918
2.918
2.918
2.918
2.918
2.918
2.918
2.918
2.918
2.918
2.918
2.918
2.918
2.918
2.918
2.918
2.918
2.918
2.918
2.918
2.918
2.918
2.918
2.918
2.918
2.918
2.918
2.918
2.918
2.918
2.918
2.918
2.918
2.918
2.918
2.918
2.918
2.918
2.918
2.918
2.918
2.918
2.918
2.918
2.918
2.918
2.918
2.918
2.918
2.918
2.918
2.918
2.918
2.918
2.918
2.918
2.918
2.918
2.918
2.918
2.918
2.918
2.918
2.918
2.918
2.918
2.918
2.918
2.918
2.918
2.918
2.918
2.918
2.918
2.918
2.918
2.918
2.918
2.918
2.918
2.918
2.918
2.918
2.918
2.918
2.918
2.918
2.918
2.918
2.918
2.918
2.918
2.918
2.918
2.918
2.918
2.918
2.918
2.918
2.918
2.918
2.918
2.918
2.918
2.918
2.918
2.918
2.918
2.918
2.918
2.918
2.918
2.918
2.918
2.918
2.918
2.918
2.918
2.918
2.918
2.918
2.918
2.918
2.918
2.918
2.918
2.918
2.918
2.918
2.918
2.918
2.918
2.918
2.918
2.918
2.918
2.918
2.918
2.918
2.918
2.918
2.918
2.918
2.918
2.918
2.918
2.918
2.918
2.918
2.918
2.918
2.918
2.918
2.918
2.918
2.918
2.918
2.918
2.918
2.918
2.918
2.918
2.918
2.918
2.918
2.918
2.918
2.918
2.918
2.918
2.918
2.918
2.918
2.918
2.918
2.918
2.918
2.918
2.918
2.918
2.918
2.918
2.</td> <td>0.782
0.783
0.783
0.778
0.778
0.778
0.778
0.778
0.778
0.782
0.784
0.784
0.784
0.784
0.784
0.784
0.784
0.785
0.785
0.785
0.775
0.775
0.775
0.775
0.775</td> <td>2 1.3.2 7 1.1.3 8 1.1.4 8 1.1.1 8 1.1.1 8 1.1.1 9 1.0.1 1.1.1 1.1.1 1.1.2 1.1.1 1.1.2 1.1.1 1.1.1 1.1.1 1.1.1 1.1.1 1.1.1 1.1.1 1.1.1 1.1.1 1.1.1 1.1.1 1.1.1 1.1.1 1.1.1 1.1.1 1.1.1 1.1.1 1.1.1 1.1.1 1.1.1 1.1.1 1.1.1 1.1.1 1.1.1 1.1.1 1.1.1 1.1.1 1.1.1 1.1.1 1.1.1 1.1.1 1.1.1 1.1.1</td> <td>30 10 30 10 30 10 30 10 30 10 30 10 30 10 30 10 30 10 30 10 30 10 30 10 30 10 30 10 30 10 30 10 30 10 30 10 40 10 40 10 40 10 40 10 40 10 40 10 40 10 40 10 40 10 40 12 40 12</td> <td>.1 2 .3 1 .6 1 .7 1 .9 2 .2 2 .2 2 .2 2 .3 2 .1 2 .2 2 .1 2 .2 2 .2 2 .2 2 .2 2 .2 2 .2 2 .2 .2 .2 .2 .2 .2 .3 .3 .9 .1 .3 .3 .3 .3</td> <td>5</td>

 | PA 1 Membr PA 1 Membr 8 17.74 8 17.74 8 17.74 1 18.44 1 18.44 5 18.51 6 18.62 6 18.62 6 18.62 6 18.00 6 18.00 6 18.00 6 18.00 6 18.00 7 18.13 18.13 18.03 1 18.25 7 18.57 7 1 Membr 8 1 Membr 9 1 Membr 9 1 Membr 9 1 Membr 10 1.33

 | anes
8.38
7.66
7.66
7.20
7.10
7.97
7.97
7.97
7.97
7.97
7.97
7.97
7.97
7.97
7.97
7.97
7.97
7.97
7.97
7.97
7.97
7.97
7.97
7.97
7.97
7.97
7.97
7.97
7.97
7.97
7.87
7.82
7.82
7.82
7.82
7.82
7.82
7.82
7.82
7.82
7.82
7.82
7.82
7.82
7.82
7.82
7.82
7.82
7.82
7.82
7.82
7.82
7.82
7.82
7.82
7.82
7.82
7.82
7.82
7.82
7.82
7.82
7.82
7.82
7.82
7.82
7.82
7.82
7.82
7.82
7.82
7.82
7.82
7.82
7.82
7.82
7.82
7.82
7.82
7.82
7.82
7.82
7.82
7.82
7.82
7.82
7.82
7.82
7.82
7.82
7.82
7.82
7.82
7.82
7.82
7.82
7.82
7.82
7.82
7.82
7.82
7.82
7.82
7.82
7.82
7.82
7.82
7.82
7.82
7.82
7.82
7.82
7.82
7.82
7.82
7.82
7.82
7.82
7.82
7.82
7.82
7.82
7.82
7.82
7.82
7.82
7.82
7.82
7.82
7.82
7.82
7.82
7.82
7.82
7.82
7.82
7.82
7.82
7.82
7.82
7.82
7.82
7.82
7.82
7.82
7.82
7.82
7.82
7.82
7.82
7.82
7.82
7.82
7.82
7.82
7.82
7.82
7.82
7.82
7.82
7.82
7.82
7.82
7.82
7.82
7.82
7.82
7.82
7.82
7.82
7.82
7.82
7.82
7.82
7.82
7.82
7.82
7.82
7.82
7.82
7.82
7.82
7.82
7.82
7.82
7.82
7.82
7.82
7.82
7.82
7.82
7.82
7.82
7.82
7.82
7.82
7.82
7.82
7.82
7.82
7.82
7.82
7.82
7.82
7.82
7.82
7.82
7.82
7.82
7.82
7.82
7.82
7.82
7.82
7.82
7.82
7.82
7.82
7.82
7.82
7.82
7.82
7.82
7.82
7.82
7.82
7.82
7.82
7.82
7.82
7.82
7.82
7.82
7.82
7.82
7.82
7.82
7.82
7.82
7.82
7.82
7.82
7.82
7.82
7.82
7.82
7.82
7.82
7.82
7.82
7.82
7.82
7.82
7.82
7.82
7.82
7.82
7.82
7.82
7.82
7.82
7.82
7.82
7.82
7.82
7.82
7.82
7.82
7.82
7.82
7.82
7.82
7.82
7.82
7.82
7.82
7.82
7.82
7.82
7.82
7.82
7.82
7.82
7.82
7.82
7.82
7.82
7.82
7.82
7.82
7.82
7.82
7.82
7.82
7.82
7.82
7.82
7.82
7.82
7.82
7.82
7.82
7.82
7.82
7.82
7.82
7.82
7.82
7.82
7.82
7.82
7.82
7.82
7.82
7.82
7.82
7.82
7.82
7.82
7.82
7.82
7.82
7.82
7.82
7.82
7.82
7.82
7.82
7.82
7.82
7.82
7.82
7.82
7.82
7.82
7.82
7.82
7.82
7.82
7.82 | 0.63
0.64
0.65
0.67
0.66
0.63
0.63
0.63
0.63
0.63
0.63
0.63 | 81.0
80.0
80.0
79.0
79.0
78.0
78.0
78.0
78.0
80.0
80.0
80.0
80 | BA:
35.2
35.3
35.3
35.5
35.1
35.2
35.1
34.9
34.8
34.8
34.8
34.8
34.8
34.8
34.8
34.8
34.8
34.8
34.8
34.7
34.9
34.9
34.9
34.9
34.9
34.9
34.3
16 g
35.0
BAX
34.9 | SELINE
30.1
30.2
30.2
30.1
30.1
30.1
30.1
30.2
30.2
30.2
30.2
30.2
30.2
30.2
30.2
30.2
30.2
30.3
30.2
30.3
30.2
30.2
30.2
30.2
30.2
30.2
30.2
30.2
30.2
30.2
30.2
30.2
30.2
30.2
30.2
30.2
30.2
30.2
30.2
30.2
30.2
30.2
30.2
30.2
30.2
30.2
30.2
30.2
30.2
30.2
30.2
30.2
30.2
30.2
30.2
30.2
30.2
30.2
30.2
30.2
30.2
30.2
30.2
30.2
30.2
30.2
30.2
30.2
30.2
30.2
30.2
30.2
30.2
30.2
30.2
30.2
30.2
30.2
30.2
30.2
30.2
30.2
30.2
30.2
30.2
30.2
30.2
30.2
30.2
30.2
30.2
30.2
30.2
30.2
30.2
30.2
30.2
30.2
30.2
30.2
30.2
30.2
30.2
30.2
30.2
30.2
30.2
30.2
30.2
30.2
30.2
30.2
30.2
30.2
30.2
30.2
30.2
30.2
30.2
30.2
30.2
30.2
30.2
30.2
30.2
30.2
30.2
30.2
30.2
30.2
30.2
30.2
30.2
30.2
30.2
30.2
30.2
30.2
30.2
30.2
30.2
30.2
30.2
30.2
30.2
30.2
30.2
30.2
30.2
30.2
30.2
30.2
30.2
30.2
30.2
30.2
30.2
30.2
30.2
30.2
30.2
30.2
30.2
30.2
30.2
30.2
30.2
30.2
30.2
30.2
30.2
30.2
30.2
30.2
30.2
30.2
30.2
30.2
30.2
30.2
30.2
30.2
30.2
30.2
30.2
30.2
30.2
30.2
30.2
30.2
30.2
30.2
30.2
30.2
30.2
30.2
30.2
30.2
30.2
30.2
30.2
30.2
30.2
30.2
30.2
30.2
30.2
30.2
30.2
30.2
30.2
30.2
30.2
30.2
30.2
30.2
30.2
30.2
30.2
30.2
30.2
30.2
30.2
30.2
30.2
30.2
30.2
30.2
30.2
30.2
30.2
30.2
30.2
30.2
30.2
30.2
30.3
30.3
30.3
30.3
30.3
30.3
30.3
30.3
30.3
30.3
30.3
30.3
30.3
30.3
30.3
30.3
30.3
30.3
30.3
30.3
30.3
30.3
30.3
30.3
30.3
30.3
30.3
30.3
30.3
30.3
30.3
30.3
30.3
30.3
30.3
30.3
30.3
30.3
30.3
30.3
30.3
30.3
30.3
30.3
30.3
30.3
30.3
30.3
30.3
30.3
30.3
30.3
30.3
30.3
30.3
30.3
30.3
30.3
30.3
30.3
30.3
30.3
30.3
30.3
30.3
30.3
30.3
30.3
30.3
30.3
30.3
30.3
30.3
30.3
30.3
30.3
30.3
30.3
30.3
30.3
30.3
30.3
30.3
30.3
30.3
30.3
30.3
30.3
30.3
30.3
30.3
30.3
30.3
30.3
30.3
30.3
30.3
30.3
30.3
30.3
30.3
30.3
30.3
30.3 | 29.3
29.4
29.5
29.2
29.3
29.2
29.2
29.2
29.2
29.2
29.2 |
25.0
25.1
25.0
24.8
24.9
24.7
24.8
24.9
24.7
24.8
24.7
24.5
25.0
25.0
25.0
25.0
25.0
25.0
25.0
25 | 178 192 178 202 188 200 190 200 200 211 200 211 195 211 195 211 181 199 181 199 180 198 180 199 180 199 180 199 180 199 180 199 180 199 180 199 180 199 180 199 180 199 180 199 180 199 180 199 190 20 201 21: 181 198 | 154 165 169 169 177 180 173 160 160 155 158 158 159 158 158 158 158 158 158 158 158 158 158 158 158 158 158 158 158 | 180
190
192
202
203
203
198
183
185
184
182
182
182
182
182
182
182
182
182
182 | 7.1
7.0
7.0
7.0
7.0
7.1
7.1
7.0
7.1
7.1
7.0
7.1
7.0
7.1
7.0
5.9
5.5
5.5
5.5
5.5
5.5
5.5
5.5
5.5
5.5 | 88.2
88.3
88.3
88.4
88.3
88.4
88.2
88.2
88.2
88.0
88.0
88.0
88.0
88.0
88.0
88.4
88.2
88.2
88.3
88.4
88.3
88.4
88.3
88.4
88.3
88.4
88.3
88.4
88.2
88.3
88.4
88.3
88.4
88.3
88.4
88.3
88.4
88.4
88.2
88.2
88.2
88.2
88.2
88.2
88.2
88.2
88.2
88.2
88.2
88.2
88.2
88.2
88.2
88.2
88.2
88.2
88.2
88.2
88.2
88.2
88.2
88.2
88.2
88.2
88.2
88.2
88.2
88.2
88.2
88.2
88.2
88.2
88.2
88.2
88.2
88.2
88.2
88.2
88.2
88.2
88.4
88.2
88.2
88.3
88.4
88.3
88.4
88.2
88.3
88.4
88.2
88.2
88.3
88.4
88.2
88.2
88.3
88.4
88.2
88.2
88.2
88.2
88.2
88.2
88.2
88.2
88.3
88.4
88.2
88.2
88.2
88.2
88.2
88.3
88.4
88.2
88.2
88.2
88.2
88.2
88.2
88.2
88.2
88.2
88.2
88.2
88.2
88.2
88.2
88.2
88.2
88.2
88.2
88.2
88.2
88.2
88.2
88.2
88.2
88.2
88.2
88.2
88.2
88.2
88.2
88.2
88.2
88.2
88.2
88.2
88.2
88.2
88.2
88.2
88.2
88.2
88.2
88.2
88.2
88.2
88.2
88.2
88.2
88.2
88.2
88.2
88.2
88.2
88.2
88.2
88.2
88.2
88.2
88.2
88.2
88.2
88.2
88.2
88.2
88.2
88.2
88.2
88.2
88.2
88.2
88.2
88.2
88.2
88.2
88.2
88.2
88.2
88.2
88.2
88.2
88.2
88.2
88.2
88.2
88.2
88.2
89.0
88.2
88.2
88.2
88.2
88.2
88.2
88.2
88.2
88.2
88.2
88.2
88.2
88.2
88.2
88.2
88.2
88.2
88.2
88.2
88.2
88.2
88.2
88.2
88.2
88.2
88.2
88.2
88.2
88.2
88.2
88.2
88.2
88.2
88.2
88.2
88.2
88.2
88.2
88.2
88.2
88.2
88.2
88.2
88.2
88.2
88.2
88.2
88.2
88.2
88.2
88.2
88.2
88.2
88.2
88.2
88.2
88.2
88.2
88.2
88.2
88.2
88.2
88.2
88.2
88.2
88.2
88.2
88.2
88.2
88.2
88.2
88.2
88.2
88.2
88.2
88.2
88.2
88.2
88.2
88.2
88.2
88.2
88.2
88.2
88.2
88.2
88.2
88.2
88.2
88.2
88.2
88.2
88.2
88.2
88.2
88.2
88.2
88.2
88.2
88.2
88.2
88.2
88.2
88.2
88.2
88.2
88.2
88.2
88.2
88.2
88.2
88.2
88.2
88.2
88.2
88.2
88.2
88.2
88.2
88.2
88.2
88.2
88.2
88.2
88.2
88.2
88.2
88.2
88.2
88.2
88.2
88.2
88.2
88.2
88.2
88.2
88.2
88.2
88.2 | 20.21
20.34
20.54
20.50
20.42
20.25
20.22
20.23
20.23
20.24
20.23
20.71
20.33
20.71
20.43
20.77
20.53
20.77
20.53
20.77
20.63
20.63
20.63
20.30
11.03
13.92 | 32.94
34.50
34.27
34.48
34.63
34.72
34.48
34.63
34.92
35.34
35.53
33.95
34.30
34.92
34.00
34.16
34.10
33.72
23.76
29.22
34.31
34.80
 | 69.00
71.00
71.90
72.00
72.40
72.40
72.40
70.80
70.00
70.00
70.00
70.00
70.00
70.00
70.00
70.00
70.00
70.00
70.00
70.00
70.00
70.00
70.00
70.00
70.00
70.00
70.50
70.00
70.50
70.50
70.50
70.50
70.50
70.50
70.50
70.50
70.50
70.50
70.50
70.50
70.50
70.50
70.50
70.50
70.50
70.50
70.50
70.50
70.50
70.50
70.50
70.50
70.50
70.50
70.50
70.50
70.50
70.50
70.50
70.50
70.50
70.50
70.50
70.50
70.50
70.50
70.50
70.50
70.50
70.50
70.50
70.50
70.50
70.50
70.50
70.50
70.50
70.50
70.50
70.50
70.50
70.50
70.50
70.50
70.50
70.50
70.50
70.50
70.50
70.50
70.50
70.50
70.50
70.50
70.50
70.50
70.50
70.50
70.50
70.50
70.50
70.50
70.50
70.50
70.50
70.50
70.50
70.50
70.50
70.50
70.50
70.50
70.50
70.50
70.50
70.50
70.50
70.50
70.50
70.50
70.50
70.50
70.50
70.50
70.50
70.50
70.50
70.50
70.50
70.50
70.50
70.50
70.50
70.50
70.50
70.50
70.50
70.50
70.50
70.50
70.50
70.50
70.50
70.50
70.50
70.50
70.50
70.50
70.50
70.50
70.50
70.50
70.50
70.50
70.50
70.50
70.50
70.50
70.50
70.50
70.50
70.50
70.50
70.50
70.50
70.50
70.50
70.50
70.50
70.50
70.50
70.50
70.50
70.50
70.50
70.50
70.50
70.50
70.50
70.50
70.50
70.50
70.50
70.50
70.50
70.50
70.50
70.50
70.50
70.50
70.50
70.50
70.50
70.50
70.50
70.50
70.50
70.50
70.50
70.50
70.50
70.50
70.50
70.50
70.50
70.50
70.50
70.50
70.50
70.50
70.50
70.50
70.50
70.50
70.50
70.50
70.50
70.50
70.50
70.50
70.50
70.50
70.50
70.50
70.50
70.50
70.50
70.50
70.50
70.50
70.50
70.50
70.50
70.50
70.50
70.50
70.50
70.50
70.50
70.50
70.50
70.50
70.50
70.50
70.50
70.50
70.50
70.50
70.50
70.50
70.50
70.50
70.50
70.50
70.50
70.50
70.50
70.50
70.50
70.50
70.50
70.50
70.50
70.50
70.50
70.50
70.50
70.50
70.50
70.50
70.50
70.50
70.50
70.50
70.50
70.50
70.50
70.50
70.50
70.50
70.50
70.50
70.50
70.50
70.50
70.50
70.50
70.50
70.50
70.50
70.50
70.50
70.50
70.50
70.50
70.50
70.50
70.50
70.50
70.50
70.50
70.50
70.50
70.50
70.50
70.50
70.50
70.50
70.50
70.50
70.50
70.50
70.50
70.50
70.50
70.50
70.50
70.50
70.50
70.50
70.50
70.50
70.50
70.50
70.50
70.50
70.50
70.50
70.50
70.50
70.50
70.50
70.50
70.50
70.50
70.50
70.50
70.50
70.50
70.50
70.50 | 16.30 14.90 14.90 14.90 14.90 14.90 14.90 14.90 14.90 14.90 15.50 15.50 15.50 15.50 15.50 15.50 15.50 15.50 15.50 15.50 15.20 15.20 15.30 15.20 15.30 15.20 15.20 15.20 15.20 15.20 15.20 15.20 15.20 15.20 15.20 15.30 | 86.8
86.7
86.4
86.6
86.6
86.7
86.9
86.9
86.6
86.7
86.6
86.7
86.6
86.5
86.6
86.5
86.5
86.5
86.5
86.6
86.5
86.6
86.6 | 19.41
19.23
19.25
20.25
20.25
20.25
20.25
20.25
20.25
20.25
20.25
20.25
20.25
20.25
20.25
20.25
20.25
20.25
20.25
20.25
20.25
20.25
20.25
20.25
20.25
20.25
20.25
20.25
20.25
20.25
20.25
20.25
20.25
20.25
20.25
20.25
20.25
20.25
20.25
20.25
20.25
20.25
20.25
20.25
20.25
20.25
20.25
20.25
20.25
20.25
20.25
20.25
20.25
20.25
20.25
20.25
20.25
20.25
20.25
20.25
20.25
20.25
20.25
20.25
20.25
20.25
20.25
20.25
20.25
20.25
20.25
20.25
20.25
20.25
20.25
20.25
20.25
20.25
20.25
20.25
20.25
20.25
20.25
20.25
20.25
20.25
20.25
20.25
20.25
20.25
20.25
20.25
20.25
20.25
20.25
20.25
20.25
20.25
20.25
20.25
20.25
20.25
20.25
20.25
20.25
20.25
20.25
20.25
20.25
20.25
20.25
20.25
20.25
20.25
20.25
20.25
20.25
20.25
20.25
20.25
20.25
20.25
20.25
20.25
20.25
20.25
20.25
20.25
20.25
20.25
20.25
20.25
20.25
20.25
20.25
20.25
20.25
20.25
20.25
20.25
20.25
20.25
20.25
20.25
20.25
20.25
20.25
20.25
20.25
20.25
20.25
20.25
20.25
20.25
20.25
20.25
20.25
20.25
20.25
20.25
20.25
20.25
20.25
20.25
20.25
20.25
20.25
20.25
20.25
20.25
20.25
20.25
20.25
20.25
20.25
20.25
20.25
20.25
20.25
20.25
20.25
20.25
20.25
20.25
20.25
20.25
20.25
20.25
20.25
20.25
20.25
20.25
20.25
20.25
20.25
20.25
20.25
20.25
20.25
20.25
20.25
20.25
20.25
20.25
20.25
20.25
20.25
20.25
20.25
20.25
20.25
20.25
20.25
20.25
20.25
20.25
20.25
20.25
20.25
20.25
20.25
20.25
20.25
20.25
20.25
20.25
20.25
20.25
20.25
20.25
20.25
20.25
20.25
20.25
20.25
20.25
20.25
20.25
20.25
20.25
20.25
20.25
20.25
20.25
20.25
20.25
20.25
20.25
20.25
20.25
20.25
20.25
20.25
20.25
20.25
20.25
20.25
20.25
20.25
20.25
20.25
20.25
20.25
20.25
20.25
20.25
20.25
20.25
20.25
20.25
20.25
20.25
20.25
20.25
20.25
20.25
20.25
20.25
20.25
20.25
20.25
20.25
20.25
20.25
20.25
20.25
20.25
20.25
20.25
20.25
20.25
20.25
20.25
20.25
20.25
20.25
20.25
20.25
20.25
20.25
20.25
20.25
20.25
20.25
20.25
20.25
20.25
20.25
20.25
20.25
20.25
20.25
20.25
20.25
20.25
20.25
20.25
20.25
20.25
20.25
20.25
20.25
20.25
20.25
20.25
20.25
20.25
20.25
20.25
20.25
20.25
20.25
20.25
20.25
20.25
20.25
20.25
20.25
20.25
20.25
20.25 | 12.45
12.64
12.85
12.64
13.15
13.03
12.45
12.53
12.46
12.44
12.40
12.43
12.40
12.43
12.40
12.43
12.40
12.41
12.39
12.35
12.37
12.37
12.37
14.23
 | 3.07
2.474
2.748
3.135
2.889
3.18
3.132
3.106
3.111
3.084
2.984
3.125
3.112
3.193
2.934
3.064
3.857
3.857
3.838
2.886
2.886
2.886
2.886
2.886
2.886
2.886
2.886
2.886
2.886
2.886
2.886
2.886
2.886
2.886
2.886
2.886
2.886
2.886
2.886
2.886
2.886
2.886
2.886
2.886
2.886
2.886
2.886
2.886
2.886
2.886
2.886
2.886
2.886
2.886
2.886
2.886
2.886
2.886
2.886
2.886
2.886
2.886
2.886
2.886
2.886
2.886
2.886
2.886
2.886
2.886
2.886
2.886
2.886
2.886
2.886
2.886
2.886
2.886
2.886
2.886
2.886
2.886
2.886
2.886
2.886
2.918
2.886
2.886
2.886
2.886
2.886
2.886
2.886
2.886
2.886
2.886
2.886
2.886
2.918
2.918
2.918
2.918
2.918
2.918
2.918
2.918
2.918
2.918
2.918
2.918
2.918
2.918
2.918
2.918
2.918
2.918
2.918
2.918
2.918
2.918
2.918
2.918
2.918
2.918
2.918
2.918
2.918
2.918
2.918
2.918
2.918
2.918
2.918
2.918
2.918
2.918
2.918
2.918
2.918
2.918
2.918
2.918
2.918
2.918
2.918
2.918
2.918
2.918
2.918
2.918
2.918
2.918
2.918
2.918
2.918
2.918
2.918
2.918
2.918
2.918
2.918
2.918
2.918
2.918
2.918
2.918
2.918
2.918
2.918
2.918
2.918
2.918
2.918
2.918
2.918
2.918
2.918
2.918
2.918
2.918
2.918
2.918
2.918
2.918
2.918
2.918
2.918
2.918
2.918
2.918
2.918
2.918
2.918
2.918
2.918
2.918
2.918
2.918
2.918
2.918
2.918
2.918
2.918
2.918
2.918
2.918
2.918
2.918
2.918
2.918
2.918
2.918
2.918
2.918
2.918
2.918
2.918
2.918
2.918
2.918
2.918
2.918
2.918
2.918
2.918
2.918
2.918
2.918
2.918
2.918
2.918
2.918
2.918
2.918
2.918
2.918
2.918
2.918
2.918
2.918
2.918
2.918
2.918
2.918
2.918
2.918
2.918
2.918
2.918
2.918
2.918
2.918
2.918
2.918
2.918
2.918
2.918
2.918
2.918
2.918
2.918
2.918
2.918
2.918
2.918
2.918
2.918
2.918
2.918
2.918
2.918
2.918
2.918
2.918
2.918
2.918
2.918
2.918
2.918
2.918
2.918
2.918
2.918
2.918
2.918
2.918
2.918
2.918
2.918
2.918
2.918
2.918
2.918
2.918
2.918
2.918
2.918
2.918
2.918
2.918
2.918
2.918
2.918
2.918
2.918
2.918
2.918
2.918
2.918
2.918
2.918
2.918
2.918
2.918
2.918
2.918
2.918
2.918
2.918
2.918
2.918
2.918
2.918
2.918
2.918
2.918
2.918
2.918
2.918
2.918
2.918
2.918
2.918
2.918
2.918
2.918
2.918
2.918
2.918
2.918
2.918
2. | 0.782
0.783
0.783
0.778
0.778
0.778
0.778
0.778
0.778
0.782
0.784
0.784
0.784
0.784
0.784
0.784
0.784
0.785
0.785
0.785
0.775
0.775
0.775
0.775
0.775 | 2 1.3.2 7 1.1.3 8 1.1.4 8 1.1.1 8 1.1.1 8 1.1.1 9 1.0.1 1.1.1 1.1.1 1.1.2 1.1.1 1.1.2 1.1.1 1.1.1 1.1.1 1.1.1 1.1.1 1.1.1 1.1.1 1.1.1 1.1.1 1.1.1 1.1.1 1.1.1 1.1.1 1.1.1 1.1.1 1.1.1 1.1.1 1.1.1 1.1.1 1.1.1 1.1.1 1.1.1 1.1.1 1.1.1 1.1.1 1.1.1 1.1.1 1.1.1 1.1.1 1.1.1 1.1.1 1.1.1 1.1.1
 | 30 10 30 10 30 10 30 10 30 10 30 10 30 10 30 10 30 10 30 10 30 10 30 10 30 10 30 10 30 10 30 10 30 10 30 10 40 10 40 10 40 10 40 10 40 10 40 10 40 10 40 10 40 10 40 12 40 12 | .1 2 .3 1 .6 1 .7 1 .9 2 .2 2 .2 2 .2 2 .3 2 .1 2 .2 2 .1 2 .2 2 .2 2 .2 2 .2 2 .2 2 .2 2 .2 .2 .2 .2 .2 .2 .3 .3 .9 .1 .3 .3 .3 .3

 | 5 | | | |

 | | | | | | | | | | | | |
 | | | | | |
 | | | | |
 | | |
| 06/22/10 06/23/10 06/23/10 06/24/10 06/25/10 06/25/10 06/25/10 06/25/10 07/07/10 07/07/10 07/10/10 07/11/10 07/14/10 07/15/10 07/15/10 07/15/10 07/17/10 07/17/10 07/17/10 07/15/10 07/12/10 07/22/10 07/22/10 07/22/10 07/22/10 07/22/10 07/25/10 07/25/10 07/25/10 07/25/10 07/29/10 0ptimized Isobari 07/31/10 0ptimized Isobari 07/31/10 07/31/10 07/31/10 | 11:38 13972.2 12:32 13977.6 2:348 14019.3 12:17 14042.0 11:34 14073.0 11:32 14096.1 11:34 1419.3 11:35 14096.1 11:34 1419.3 15:00 14182.8 10:47 1414.3 15:00 14182.8 12:17 1422.2 12:17 1422.4 12:10 1432.4 12:10 1432.4 12:20 14376.0 12:21 14326.4 12:20 14376.4 12:20 14376.4 12:20 14376.6 12:20 14376.6 12:20 14376.6 12:20 14376.6 12:20 14376.6 12:20 14427.6 12:30 14444.9 12:10 1457.3 12:10 1458.4 12:10 14584.5 12:10 <td< td=""><td>72.5%
71.5%
71.5%
71.4%
71.4%
71.4%
71.4%
71.4%
71.9%
71.9%
71.9%
71.9%
71.9%
71.9%
71.9%
71.9%
71.9%
71.9%
71.9%
71.9%
71.7%
71.9%
71.7%
71.7%
71.7%
71.7%
71.7%
71.8%
71.7%
71.7%
71.7%
71.7%
71.7%
71.7%
71.7%
71.7%
71.7%
71.7%
71.7%
71.7%
71.7%
71.7%
71.7%
71.7%
71.7%
71.7%
71.3%
71.3%</td><td>tion Hydranautics ES 81.1% 14.8 81.0% 14.8 80.8% 14.8 80.9% 14.8 80.9% 14.8 80.9% 14.8 81.1% 14.8 81.1% 14.8 81.1% 14.8 81.1% 14.8 81.1% 14.8 80.6% 14.8 80.6% 14.8 80.6% 14.5 80.2% 14.8 80.7% 14.8 80.5% 14.8 80.7% 14.8 80.7% 14.8 80.7% 14.8 80.7% 14.8 80.7% 14.8 80.7% 14.8 80.7% 14.8 80.7% 14.8 80.7% 14.8 80.7% 14.8 80.7% 14.8 80.7% 14.8 80.7% 14.8 80.7% 14.8<!--</td--><td>PA 1 Membr PA 1 Membr 8 17.74 8 17.74 8 17.74 1 18.44 5 18.51 6 18.26 3 18.51 6 18.000 1 18.000 6 18.000 6 18.000 5 18.000 6 18.000 7 18.001 8 18.002 9 18.023 18.002 18.32 9 18.002 9 18.002 9 14.0000 9 14.00000 9 14.000000 9 14.0000000000 9
14.000000000000000000000000000000000000</td><td>anes
8.38
7.66
7.66
7.20
7.10
7.97
7.97
7.97
7.97
7.97
7.97
7.97
7.97
7.97
7.97
7.97
7.97
7.97
7.97
7.97
7.97
7.97
7.97
7.97
7.97
7.97
7.97
7.97
7.97
7.97
7.87
7.82
7.82
7.82
7.82
7.82
7.82
7.82
7.82
7.82
7.82
7.82
7.82
7.82
7.82
7.82
7.82
7.82
7.82
7.82
7.82
7.82
7.82
7.82
7.82
7.82
7.82
7.82
7.82
7.82
7.82
7.82
7.82
7.82
7.82
7.82
7.82
7.82
7.82
7.82
7.82
7.82
7.82
7.82
7.82
7.82
7.82
7.82
7.82
7.82
7.82
7.82
7.82
7.82
7.82
7.82
7.82
7.82
7.82
7.82
7.82
7.82
7.82
7.82
7.82
7.82
7.82
7.82
7.82
7.82
7.82
7.82
7.82
7.82
7.82
7.82
7.82
7.82
7.82
7.82
7.82
7.82
7.82
7.82
7.82
7.82
7.82
7.82
7.82
7.82
7.82
7.82
7.82
7.82
7.82
7.82
7.82
7.82
7.82
7.82
7.82
7.82
7.82
7.82
7.82
7.82
7.82
7.82
7.82
7.82
7.82
7.82
7.82
7.82
7.82
7.82
7.82
7.82
7.82
7.82
7.82
7.82
7.82
7.82
7.82
7.82
7.82
7.82
7.82
7.82
7.82
7.82
7.82
7.82
7.82
7.82
7.82
7.82
7.82
7.82
7.82
7.82
7.82
7.82
7.82
7.82
7.82
7.82
7.82
7.82
7.82
7.82
7.82
7.82
7.82
7.82
7.82
7.82
7.82
7.82
7.82
7.82
7.82
7.82
7.82
7.82
7.82
7.82
7.82
7.82
7.82
7.82
7.82
7.82
7.82
7.82
7.82
7.82
7.82
7.82
7.82
7.82
7.82
7.82
7.82
7.82
7.82
7.82
7.82
7.82
7.82
7.82
7.82
7.82
7.82
7.82
7.82
7.82
7.82
7.82
7.82
7.82
7.82
7.82
7.82
7.82
7.82
7.82
7.82
7.82
7.82
7.82
7.82
7.82
7.82
7.82
7.82
7.82
7.82
7.82
7.82
7.82
7.82
7.82
7.82
7.82
7.82
7.82
7.82
7.82
7.82
7.82
7.82
7.82
7.82
7.82
7.82
7.82
7.82
7.82
7.82
7.82
7.82
7.82
7.82
7.82
7.82
7.82
7.82
7.82
7.82
7.82
7.82
7.82
7.82
7.82
7.82
7.82
7.82
7.82
7.82
7.82
7.82
7.82
7.82
7.82
7.82
7.82
7.82
7.82
7.82
7.82
7.82
7.82
7.82
7.82
7.82
7.82
7.82
7.82
7.82
7.82
7.82
7.82
7.82
7.82
7.82
7.82
7.82
7.82
7.82
7.82
7.82
7.82
7.82
7.82
7.82
7.82
7.82
7.82
7.82
7.82
7.82
7.82
7.82
7.82
7.82
7.82
7.82
7.82</td><td>0.63
0.64
0.65
0.67
0.66
0.63
0.63
0.63
0.63
0.63
0.63
0.63</td><td>81.0
80.0
80.0
79.0
79.0
78.0
78.0
78.0
78.0
80.0
80.0
80.0
80</td><td>BA:
35.2
35.3
35.3
35.3
35.5
35.1
34.9
34.8
34.8
34.8
34.8
34.8
34.8
34.8
34.8
34.8
34.8
34.8
34.8
34.8
34.8
34.8
34.8
34.8
34.8
34.8
34.8
34.8
34.8
34.8
34.8
34.8
34.8
34.8
34.8
34.8
34.8
34.8
34.8
34.8
34.8
34.8
34.8
34.8
34.8
34.8
34.8
34.8
34.8
34.8
34.8
34.8
34.8
34.8
34.8
34.8
34.8
34.8
34.8
34.8
34.8
34.8
34.8
34.8
34.8
34.8
34.8
34.8
34.8
34.8
34.8
34.8
34.8
34.8
34.8
34.8
34.8
34.8
34.8
34.8
34.8
34.8
34.8
34.8
34.8
34.8
34.8
34.8
34.8
34.8
34.8
34.8
34.8
34.8
34.8
34.8
34.8
34.8
34.8
34.8
34.8
34.8
34.8
34.8
34.8
34.8
34.8
34.8
34.8
34.9
34.9
34.9
34.9
34.9
34.9
34.9
34.9
34.9
34.9
34.9
34.9
34.9
34.9
34.9
34.9
34.9
34.9
34.9
34.9
34.9
34.9
34.9
34.9
34.9
34.9
34.9
34.9
34.9
34.9
34.9
34.9
34.9
34.9
34.9
34.9
34.9
34.9
34.9
34.9
34.9
34.9
34.9
34.9
34.9
34.9
34.9
34.9
34.9
34.9
34.9
34.9
34.9
34.9
34.9
34.9
34.9
35.0
8
35.0
35.0
35.0
35.0
35.0
35.0
35.0
35.0
35.0
35.0
35.0
35.0
35.0
35.0
35.0
35.0
35.0
35.0
35.0
35.0
35.0
35.0
35.0
35.0
35.0
35.0
35.0
35.0
35.0
35.0
35.0
35.0
35.0
35.0
35.0
35.0
35.0
35.0
35.0
35.0
35.0
35.0
35.0
35.0
35.0
35.0
35.0
35.0
35.0
35.0
35.0
35.0
35.0
35.0
35.0
35.0
35.0
35.0
35.0
35.0
35.0
35.0
35.0
35.0
35.0
35.0
35.0
35.0
35.0
35.0
35.0
35.0
35.0
35.0
35.0
35.0
35.0
35.0
35.0
35.0
35.0
35.0
35.0
35.0
35.0
35.0
35.0
35.0
35.0
35.0
35.0
35.0
35.0
35.0
35.0
35.0
35.0
35.0
35.0
35.0
35.0
35.0
35.0
35.0
35.0
35.0
35.0
35.0
35.0
35.0
35.0
35.0
35.0
35.0
35.0
35.0
35.0
35.0
35.0
35.0
35.0
35.0
35.0
35.0
35.0
35.0
35.0
35.0
35.0
35.0
35.0
35.0
35.0
35.0
35.0
35.0
35.0
35.0
35.0
35.0
35.0
35.0
35.0
35.0
35.0
35.0
35.0
35.0
35.0
35.0
35.0
35.0
35.0
35.0
35.0
35.0
35.0
35.0
35.0
35.0
35.0
35.0
35.0
35.0
35.0
35.0
35.0
35.0
35.0
35.0
35.0
35.0
35.0</td><td>SELINE
30.1
30.2
30.1
30.2
30.1
30.1
30.1
30.2
30.2
30.2
30.2
30.2
30.2
30.2
30.2
30.2
30.2
30.2
30.3
30.2
30.3
30.2
30.2
30.3
30.2
30.2
30.2
30.2
30.2
30.2
30.2
30.2
30.2
30.2
30.2
30.2
30.2
30.2
30.2
30.2
30.2
30.2
30.2
30.2
30.2
30.2
30.2
30.2
30.2
30.2
30.2
30.2
30.2
30.2
30.2
30.2
30.2
30.2
30.2
30.2
30.2
30.2
30.2
30.2
30.2
30.2
30.2
30.2
30.2
30.2
30.2
30.2
30.2
30.2
30.2
30.2
30.2
30.2
30.2
30.2
30.2
30.2
30.2
30.2
30.2
30.2
30.2
30.2
30.2
30.2
30.2
30.2
30.2
30.2
30.2
30.2
30.2
30.2
30.2
30.2
30.2
30.2
30.2
30.2
30.2
30.2
30.2
30.2
30.2
30.2
30.2
30.2
30.2
30.2
30.2
30.2
30.2
30.2
30.2
30.2
30.2
30.2
30.2
30.2
30.2
30.2
30.2
30.2
30.2
30.2
30.2
30.2
30.2
30.2
30.2
30.2
30.2
30.2
30.2
30.2
30.2
30.2
30.2
30.2
30.2
30.2
30.2
30.2
30.2
30.2
30.2
30.2
30.2
30.2
30.2
30.2
30.2
30.2
30.2
30.2
30.2
30.2
30.2
30.2
30.2
30.2
30.2
30.2
30.2
30.2
30.2
30.2
30.2
30.2
30.2
30.2
30.2
30.2
30.2
30.2
30.2
30.2
30.2
30.2
30.2
30.2
30.2
30.2
30.2
30.2
30.2
30.2
30.2
30.2
30.2
30.2
30.2
30.2
30.2
30.2
30.2
30.2
30.2
30.2
30.2
30.2
30.2
30.2
30.2
30.2
30.2
30.2
30.2
30.2
30.2
30.2
30.2
30.2
30.2
30.2
30.2
30.2
30.2
30.2
30.2
30.2
30.2
30.2
30.2
30.2
30.2
30.2
30.2
30.2
30.2
30.2
30.2
30.2
30.2
30.2
30.2
30.2
30.2
30.2
30.2
30.2
30.2
30.2
30.2
30.2
30.2
30.2
30.2
30.2
30.2
30.2
30.2
30.2
30.2
30.2
30.2
30.2
30.2
30.2
30.2
30.2
30.2
30.2
30.2
30.2
30.2
30.2
30.2
30.2
30.2
30.2
30.2
30.2
30.2
30.2
30.2
30.2
30.2
30.2
30.2
30.2
30.2
30.2
30.2
30.2
30.2
30.2
30.2
30.2
30.2
30.2
30.2
30.2
30.2
30.2
30.2
30.2
30.2
30.2
30.2
30.2
30.2
30.2
30.2
30.2
30.2
30.2
30.2
30.2
30.2
30.2
30.2
30.2
30.2
30.2
30.2
30.2
30.2
30.2
30.2
30.2
30.2
30.2
30.2
30.2
30.2
30.2
30.2
30.2
30.2
30.2
30.2
30.2
30.2
30.2</td><td>29.3
29.4
29.5
29.2
29.3
29.4
29.2
29.2
29.2
29.2
29.2
29.2
29.2</td><td>25.0
25.1
25.0
24.8
24.8
24.9
24.7
24.7
24.8
24.9
24.7
24.5
25.0
25.0
25.0
25.0
25.0
25.0
25.0
25</td><td>178 192 178 200 188 200 190 200 200 211 200 212 195 211 195
 211 195 211 181 199 181 199 180 199 180 199 180 199 180 199 180 199 180 199 180 199 180 199 180 199 180 199 180 199 180 199 180 199 180 199 190 201 201 212 181 198 181 194 181
194</td><td>154
154
169
169
177
188
173
160
160
155
159
155
155
155
155
155
155
155
155</td><td>180
190
192
202
203
198
183
185
184
182
182
182
182
182
183
184
182
182
182
182
182
182
182
182</td><td>7.1
7.0
7.0
7.0
7.0
7.1
7.1
7.0
7.1
7.1
7.0
7.1
7.0
7.1
7.0
5.9
5.5
5.5
5.5
5.5
5.5
5.5
5.5
5.5
5.5</td><td>88.2
88.3
88.4
88.3
88.4
88.2
88.2
88.1
88.0
88.0
88.0
88.0
88.0
88.0
88.0
88.0
88.0
88.0
88.0
88.0
88.0
88.0
88.0
88.0
88.0
88.0
88.0
88.0
88.0
88.0
88.0
88.0
88.0
88.0
88.0
88.0
88.0
88.0
88.0
88.0
88.0
88.0
88.0
88.0
88.0
88.0
88.0
88.0
88.0
88.0
88.0
88.0
88.0
88.0
88.0
88.0
88.0
88.0
88.0
88.0
88.0
88.0
88.0
88.0
88.0
88.0
88.0
88.0
88.0
88.0
88.0
88.0
88.0
88.0
88.0
88.0
88.0
88.0
88.0
88.0
88.0
88.0
88.0
88.2
88.2
88.3
88.4
88.2
88.2
88.2
88.2
88.2
88.2
88.2
88.2
88.2
88.2
88.2
88.2
88.2
88.2
88.2
88.2
88.2
88.2
88.2
88.2
88.2
88.2
88.2
88.2
88.2
88.2
88.2
88.2
88.2
88.2
88.2
88.2
88.2
88.2
88.2
88.2
88.2
88.2
88.2
88.2
88.2
88.2
88.2
88.2
88.2
88.2
88.2
88.2
88.2
88.2
88.2
88.2
88.2
88.2
88.2
88.2
88.2
88.2
88.2
88.2
88.2
88.2
88.2
88.2
88.2
88.2
88.2
88.2
88.2
88.2
88.2
88.2
88.2
88.2
88.2
88.2
88.2
88.2
88.2
88.2
88.2
88.2
88.2
88.2
88.2
88.2
88.2
88.2
88.2
88.2
88.2
88.2
88.2
88.2
88.2
88.2
88.2
88.2
88.2
88.2
88.2
88.2
88.2
88.2
88.2
88.2
88.2
88.2
88.2
88.2
88.2
88.2
88.2
88.2
88.2
88.2
88.2
88.2
88.2
88.2
88.2
88.2
88.2
88.2
88.2
88.2
88.2
88.2
88.2
88.2
88.2
88.2
88.2
88.2
88.2
88.2
88.2
88.2
88.2
88.2
88.2
88.2
88.2
88.2
88.2
88.2
88.2
88.2
88.2
88.2
88.2
88.2
88.2
88.2
88.2
88.2
88.2
88.2
88.2
88.2
88.2
88.2
88.2
88.2
88.2
88.2
88.2
88.2
88.2
88.2
88.2
88.2
88.2
88.2
88.2
88.2
88.2
88.2
88.2
88.2
88.2
88.2
88.2
88.2
88.2
88.2
88.2
88.2
88.2
88.2
88.2
88.2
88.2
88.2
88.2
88.2
88.2
88.2
88.2
88.2
88.2
88.2
88.2
88.2
88.2
88.2
88.2
88.2
88.2
88.2
88.2
88.2
88.2
88.2
88.2
88.2
88.2
88.2
88.2
88.2
88.2
88.2
88.2
88.2
88.2
88.2
88.2
88.2
88.2
88.2
88.2
88.2
88.2
88.2
88.2
88.2
88.2
88.2
88.2
88.2
88.2
88.2
88.2
88.2
88.2
88.2
88.2
88.2
88.2
88.2
88.2
88.2
88.2
88.2</td><td>20.21
20.34
20.54
20.55
20.25
20.22
20.23
20.84
20.25
20.23
20.84
20.25
20.23
20.84
20.21
20.31
20.71
21.41
20.71
20.53
20.71
20.53
20.63
20.68
20.30
20.68
20.30
20.51
20.68
20.30
20.51
20.52
20.52
20.52
20.52
20.52
20.52
20.52
20.52
20.52
20.52
20.52
20.52
20.55
20.55
20.55
20.55
20.55
20.55
20.55
20.55
20.55
20.55
20.55
20.55
20.55
20.55
20.55
20.55
20.55
20.55
20.55
20.55
20.55
20.55
20.55
20.55
20.55
20.55
20.55
20.55
20.55
20.55
20.55
20.55
20.55
20.55
20.55
20.55
20.55
20.55
20.55
20.55
20.55
20.55
20.55
20.55
20.55
20.55
20.55
20.55
20.55
20.55
20.55
20.55
20.55
20.55
20.55
20.55
20.55
20.55
20.55
20.55
20.55
20.55
20.55
20.55
20.55
20.55
20.55
20.55
20.55
20.55
20.55
20.55
20.55
20.55
20.55
20.55
20.55
20.55
20.55
20.55
20.55
20.55
20.55
20.55
20.55
20.55
20.55
20.55
20.55
20.55
20.55
20.55
20.55
20.55
20.55
20.55
20.55
20.55
20.55
20.55
20.55
20.55
20.55
20.55
20.55
20.55
20.55
20.55
20.55
20.55
20.55
20.55
20.55
20.55
20.55
20.55
20.55
20.55
20.55
20.55
20.55
20.55
20.55
20.55
20.55
20.55
20.55
20.55
20.55
20.55
20.55
20.55
20.55
20.55
20.55
20.55
20.55
20.55
20.55
20.55
20.55
20.55
20.55
20.55
20.55
20.55
20.55
20.55
20.55
20.55
20.55
20.55
20.55
20.55
20.55
20.55
20.55
20.55
20.55
20.55
20.55
20.55
20.55
20.55
20.55
20.55
20.55
20.55
20.55
20.55
20.55
20.55
20.55
20.55
20.55
20.55
20.55
20.55
20.55
20.55
20.55
20.55
20.55
20.55
20.55
20.55
20.55
20.55
20.55
20.55
20.55
20.55
20.55
20.55
20.55
20.55
20.55
20.55
20.55
20.55
20.55
20.55
20.55
20.55
20.55
20.55
20.55
20.55
20.55
20.55
20.55
20.55
20.55
20.55
20.55
20.55
20.55
20.55
20.55
20.55
20.55
20.55
20.55
20.55
20.55
20.55
20.55
20.55
20.55
20.55
20.55
20.55
20.55
20.55
20.55
20.55
20.55
20.55
20.55
20.55
20.55
20.55
20.55
20.55
20.55
20.55
20.55
20.55
20.55
20.55
20.55
20.55
20.55
20.55
20.55
20.55
20.55
20.55
20.55
20.55
20.55
20.55
20.55
20.55
20.55
20.55
20.55
20.55
20.55
20.55
20.55
20.55
20.55
20.55
20.55
20.55
20.55
20.55
20.55
20.55
20.55
20.55
20.55
20.55
20.55
20.55
20.55
20.55
20.55
20.55
20.55
20.55
20.55
20.55
20.55
20.55
20.55
20.55</td><td>32.94
34.50
34.27
34.48
34.60
34.27
34.48
34.60
34.72
35.34
35.53
33.95
34.30
33.92
34.00
33.92
34.00
34.16
34.00
34.10
33.72
23.76
29.22
23.76
34.31
34.80
34.80
34.72
34.80
34.72
34.80
34.72
34.80
34.72
34.80
34.72
34.72
34.80
34.72
34.72
34.72
34.72
34.72
34.72
34.72
34.72
34.72
34.72
34.72
34.72
34.72
34.72
34.72
34.72
34.72
34.72
34.72
34.72
34.72
34.72
34.72
34.72
34.72
34.72
34.72
34.72
34.72
34.72
34.72
34.72
34.72
34.72
34.72
34.72
34.72
34.72
34.72
34.72
34.72
34.72
34.72
34.72
34.72
34.72
34.72
34.72
34.72
34.72
34.72
34.72
34.72
34.72
34.72
34.72
34.72
34.72
34.72
34.72
34.72
34.72
34.72
34.72
34.72
34.72
34.72
34.72
34.72
34.72
34.72
34.72
34.72
34.72
34.72
34.72
34.72
34.72
34.72
34.72
34.72
34.72
34.72
34.72
34.72
34.72
34.72
34.72
34.72
34.72
34.72
34.72
34.72
34.72
34.72
34.72
34.72
34.72
34.72
34.72
34.72
34.72
34.72
34.72
34.72
34.72
34.72
34.72
34.72
34.72
34.72
34.72
34.72
34.72
34.72
34.72
34.72
34.72
34.72
34.72
34.72
34.72
34.72
34.72
34.72
34.72
34.72
34.72
34.72
34.72
34.72
34.72
34.72
34.72
34.72
34.72
34.72
34.72
34.72
34.72
34.72
34.72
34.72
34.72
34.72
34.72
34.72
34.72
34.72
34.72
34.72
34.72
34.72
34.72
34.72
34.72
34.72
34.72
34.72
34.72
34.72
34.72
34.72
34.72
34.72
34.72
34.72
34.72
34.72
34.72
34.72
34.72
34.72
34.72
34.72
34.72
34.72
34.72
34.72
34.72
34.72
34.72
34.72
34.72
34.72
34.72
34.72
34.72
34.72
34.72
34.72
34.72
34.72
34.72
34.72
34.72
34.72
34.72
34.72
34.72
34.72
34.72
34.72
34.72
34.72
34.72
34.72
34.72
34.72
34.72
34.72
34.72
34.72
34.72
34.72
34.72
34.72
34.72
34.72
34.72
34.72
34.72
34.72
34.72
34.72
34.72
34.72
34.72
34.72
34.72
34.72
34.72
34.72
34.72
34.72
34.72
34.72
34.72
34.72
34.72
34.72
34.72
34.72
34.72
34.72
34.72
34.72
34.72
34.72
34.72
34.72
34.72
34.72
34.72
34</td><td>69.00
71.0
0
71.00
72.00
72.40
72.40
72.40
70.80
70.30
70.00
70.00
70.00
70.00
70.00
70.00
70.00
70.00
70.00
70.00
70.00
70.00
70.00
70.00
70.00
70.00
70.00
70.00
70.00
70.00
70.00
70.00
70.00
70.00
70.00
70.00
70.00
70.00
70.00
70.00
70.00
70.00
70.00
70.00
70.00
70.00
70.00
70.00
70.00
70.00
70.00
70.00
70.00
70.00
70.00
70.00
70.00
70.00
70.00
70.00
70.00
70.00
70.00
70.00
70.00
70.00
70.00
70.00
70.00
70.00
70.00
70.00
70.00
70.00
70.00
70.00
70.00
70.00
70.00
70.00
70.00
70.00
70.00
70.00
70.00
70.00
70.00
70.00
70.00
70.00
70.00
70.00
70.00
70.00
70.00
70.00
70.00
70.00
70.00
70.00
70.00
70.00
70.00
70.00
70.00
70.00
70.00
70.00
70.00
70.00
70.00
70.00
70.00
70.00
70.00
70.00
70.00
70.00
70.00
70.00
70.00
70.00
70.00
70.00
70.00
70.00
70.00
70.00
70.00
70.00
70.00
70.00
70.00
70.00
70.00
70.00
70.00
70.00
70.00
70.00
70.00
70.00
70.00
70.00
70.00
70.00
70.00
70.00
70.00
70.00
70.00
70.00
70.00
70.00
70.00
70.00
70.00
70.00
70.00
70.00
70.00
70.00
70.00
70.00
70.00
70.00
70.00
70.00
70.00
70.00
70.00
70.00
70.00
70.00
70.00
70.00
70.00
70.00
70.00
70.00
70.00
70.00
70.00
70.00
70.00
70.00
70.00
70.00
70.00
70.00
70.00
70.00
70.00
70.00
70.00
70.00
70.00
70.00
70.00
70.00
70.00
70.00
70.00
70.00
70.00
70.00
70.00
70.00
70.00
70.00
70.00
70.00
70.00
70.00
70.00
70.00
70.00
70.00
70.00
70.00
70.00
70.00
70.00
70.00
70.00
70.00
70.00
70.00
70.00
70.00
70.00
70.00
70.00
70.00
70.00
70.00
70.00
70.00
70.00
70.00
70.00
70.00
70.00
70.00
70.00
70.00
70.00
70.00
70.00
70.00
70.00
70.00
70.00
70.00
70.00
70.00
70.00
70.00
70.00
70.00
70.00
70.00
70.00
70.00
70.00
70.00
70.00
70.00
70.00
70.00
70.00
70.00
70.00
70.00
70.00
70.00
70.00
70.00
70.00
70.00
70.00
70.00
70.00
70.00
70.00
70.00
70.00
70.00
70.00
70.00
70.00
70.00
70.00
70.00
70.00
70.00
70.00
70.00
70.00
70.00
70.00
70.00
70.00
70.00
70.00
70.00
70.00
70.00
70.00
70.00
70.00
70.00
70.00
70.00
70.00
70.00
70.00
70.00
70.00
70.00
70.00
70.00
70.00
70.00
70.00
70.00
70.00
70.00
70.00
70.00
70.00
70.00
70.00
70.00
70.00
70.00
70.00
70.00
70.00
70.00
70.00
70.000</td><td>16.30 14.90 14.90 14.90 14.90 14.90 14.90 15.50 15.50 15.50 15.50 15.50 15.50 15.50 15.50 15.50 15.20 15.00 15.00</td><td>86.8
86.7
86.4
86.6
86.6
86.5
86.7
86.6
86.7
86.6
86.7
86.6
86.6
86.6</td><td>19.41
19.23
19.25
20.25
20.25
20.29
20.02
18.91
19.36
18.93
18.94
19.28
19.04
18.74
20.15
18.74
18.74
20.15
18.75
18.76
18.95
18.76
19.40
12.77
19.05
21.93
19.29
19.29
19.29</td><td>12.45
12.64
12.85
12.64
12.85
12.84
13.15
12.53
12.45
12.53
12.46
12.44
12.40
12.43
12.44
12.43
12.44
12.43
12.40
12.41
12.35
12.37
12.37
12.37
12.37
12.41
12.41
12.41</td><td>3.07
2.474
2.748
3.135
2.889
3.18
3.132
3.106
3.111
3.084
3.125
3.112
3.193
3.125
3.112
3.193
3.125
3.112
3.193
3.857
3.915
3.838
2.896
3.21
3.691
3.21
3.691</td><td>0.782
0.783
0.785
0.785
0.775
0.775
0.775
0.782
0.784
0.784
0.784
0.784
0.784
0.785
0.785
0.785
0.785
0.785
0.785
0.785
0.785
0.776
0.786
0.785
0.778
0.778
0.778
0.778
0.778
0.785
0.785
0.785
0.785
0.785
0.785
0.785
0.785
0.785
0.785
0.785
0.785
0.785
0.785
0.785
0.785
0.785
0.785
0.785
0.785
0.785
0.785
0.785
0.785
0.785
0.785
0.785
0.785
0.785
0.785
0.785
0.785
0.785
0.785
0.785
0.785
0.785
0.785
0.785
0.785
0.785
0.785
0.785
0.785
0.785
0.785
0.785
0.785
0.785
0.785
0.785
0.785
0.785
0.785
0.785
0.785
0.785
0.785
0.785
0.785
0.785
0.785
0.785
0.785
0.785
0.785
0.785
0.785
0.785
0.785
0.785
0.785
0.785
0.785
0.785
0.785
0.785
0.785
0.785
0.785
0.785
0.785
0.785
0.785
0.785
0.785
0.785
0.785
0.785
0.785
0.785
0.785
0.785
0.785
0.785
0.785
0.785
0.785
0.785
0.785
0.785
0.785
0.785
0.785
0.785
0.785
0.785
0.785
0.785
0.785
0.785
0.785
0.785
0.785
0.785
0.785
0.785
0.785
0.785
0.776
0.785
0.785
0.785
0.785
0.785
0.776
0.785
0.776
0.785
0.776
0.785
0.776
0.785
0.776
0.785
0.776
0.785
0.776
0.785
0.776
0.785
0.785
0.776
0.785
0.785
0.785
0.785
0.785
0.785
0.785
0.785
0.785
0.785
0.785
0.785
0.785
0.785
0.785
0.785
0.785
0.785
0.785
0.785
0.785
0.785
0.785
0.785
0.785
0.785
0.785
0.785
0.785
0.785
0.785
0.785
0.785
0.785
0.785
0.785
0.785
0.785
0.785
0.785
0.785
0.785
0.785
0.785
0.785
0.785
0.785
0.785
0.785
0.785
0.785
0.785
0.785
0.785
0.785
0.785
0.785
0.785
0.785
0.785
0.785
0.785
0.785
0.785
0.785
0.785
0.785
0.785
0.785
0.785
0.785
0.785
0.785
0.785
0.785
0.785
0.785
0.785
0.785
0.785
0.785
0.785
0.785
0.785
0.785
0.785
0.785
0.785
0.785
0.785
0.785
0.785
0.785
0.785
0.785
0.785
0.785
0.785
0.785
0.785
0.785
0.785
0.785
0.785
0.785
0.785
0.785
0.785
0.785
0.785
0.785
0.785
0.785
0.785
0.785
0.785
0.785
0.785
0.785
0.785
0.785
0.785
0.785
0.785
0.785
0.785
0.785
0.785
0.785
0.785
0.785
0.785
0.785
0.785
0.785
0.785
0.785
0.785
0.785
0.785
0.785
0.785
0.785
0.785
0.785
0.785
0.785
0.785
0.785
0.785
0.785
0.785
0.785
0.785
0.785
0.785
0.785
0.785
0.785
0.785
0.785
0.785
0.785
0.785
0.785
0.785
0.785
0.785
0.7850</td><td>2 1.3.2 7 1.1.3 8 1.1.4 8 1.1.1 8 1.1.1 8 1.1.1 9 1.0.1 1.1.1 1.1.2 1.1.2 1.1.2 1.1.3 1.1.1 5 1.1.2 1.1.1 1.1.1 5 1.1.2 1.1.1 1.1.1 5 1.1.2 1.1.1 1.1.1 5 1.1.2 1.1.1 1.1.1 5 1.1.2 1.1.1 1.1.1 5 1.1.2 1.1.2 1.1.1 5 1.1.1 5 1.1.1 1.1.2 1.1.1 1.1.2 1.1.1 1.1.2 1.1.1 1.1.1 1.1.1 1.1.1 1.1.1 1.1.1 1.1.1</td><td>30 10 30 10
 30 10</td><td>.1 2 .3 1 .6 1 .7 1 .9 2 .1 2 .2 2 .2 2 .2 2 .2 2 .2 2 .2 2 .2 2 .1 2 .2 2 .2 2 .2 2 .2 2 .2 2 .2 .2 .2 .2 .3 .1 .3 .3 .3 .3 .3 .1</td><td>5</td></td></td<> | 72.5%
71.5%
71.5%
71.4%
71.4%
71.4%
71.4%
71.4%
71.9%
71.9%
71.9%
71.9%
71.9%
71.9%
71.9%
71.9%
71.9%
71.9%
71.9%
71.9%
71.7%
71.9%
71.7%
71.7%
71.7%
71.7%
71.7%
71.8%
71.7%
71.7%
71.7%
71.7%
71.7%
71.7%
71.7%
71.7%
71.7%
71.7%
71.7%
71.7%
71.7%
71.7%
71.7%
71.7%
71.7%
71.7%
71.3%
71.3% | tion Hydranautics ES 81.1% 14.8 81.0% 14.8 80.8% 14.8 80.9% 14.8 80.9% 14.8 80.9% 14.8 81.1% 14.8 81.1% 14.8 81.1% 14.8 81.1% 14.8 81.1% 14.8 80.6% 14.8 80.6% 14.8 80.6% 14.5 80.2% 14.8 80.7% 14.8 80.5% 14.8 80.7% 14.8 80.7% 14.8 80.7% 14.8 80.7% 14.8 80.7% 14.8 80.7% 14.8 80.7% 14.8 80.7% 14.8 80.7% 14.8 80.7% 14.8 80.7% 14.8 80.7% 14.8 80.7% 14.8 80.7% 14.8 </td <td>PA 1 Membr PA 1 Membr 8 17.74 8 17.74 8 17.74 1 18.44 5 18.51 6 18.26 3 18.51 6 18.000 1 18.000 6 18.000 6 18.000 5 18.000 6 18.000 7 18.001 8 18.002 9 18.023 18.002 18.32 9 18.002 9 18.002 9 14.0000 9 14.00000 9 14.000000 9 14.0000000000 9 14.000000000000000000000000000000000000</td> <td>anes
8.38
7.66
7.66
7.20
7.10
7.97
7.97
7.97
7.97
7.97
7.97
7.97
7.97
7.97
7.97
7.97
7.97
7.97
7.97
7.97
7.97
7.97
7.97
7.97
7.97
7.97
7.97
7.97
7.97
7.97
7.87
7.82
7.82
7.82
7.82
7.82
7.82
7.82
7.82
7.82
7.82
7.82
7.82
7.82
7.82
7.82
7.82
7.82
7.82
7.82
7.82
7.82
7.82
7.82
7.82
7.82
7.82
7.82
7.82
7.82
7.82
7.82
7.82
7.82
7.82
7.82
7.82
7.82
7.82
7.82
7.82
7.82
7.82
7.82
7.82
7.82
7.82
7.82
7.82
7.82
7.82
7.82
7.82
7.82
7.82
7.82
7.82
7.82
7.82
7.82
7.82
7.82
7.82
7.82
7.82
7.82
7.82
7.82
7.82
7.82
7.82
7.82
7.82
7.82
7.82
7.82
7.82
7.82
7.82
7.82
7.82
7.82
7.82
7.82
7.82
7.82
7.82
7.82
7.82
7.82
7.82
7.82
7.82
7.82
7.82
7.82
7.82
7.82
7.82
7.82
7.82
7.82
7.82
7.82
7.82
7.82
7.82
7.82
7.82
7.82
7.82
7.82
7.82
7.82
7.82
7.82
7.82
7.82
7.82
7.82
7.82
7.82
7.82
7.82
7.82
7.82
7.82
7.82
7.82
7.82
7.82
7.82
7.82
7.82
7.82
7.82
7.82
7.82
7.82
7.82
7.82
7.82
7.82
7.82
7.82
7.82
7.82
7.82
7.82
7.82
7.82
7.82
7.82
7.82
7.82
7.82
7.82
7.82
7.82
7.82
7.82
7.82
7.82
7.82
7.82
7.82
7.82
7.82
7.82
7.82
7.82
7.82
7.82
7.82
7.82
7.82
7.82
7.82
7.82
7.82
7.82
7.82
7.82
7.82
7.82
7.82
7.82
7.82
7.82
7.82
7.82
7.82
7.82
7.82
7.82
7.82
7.82
7.82
7.82
7.82
7.82
7.82
7.82
7.82
7.82
7.82
7.82
7.82
7.82
7.82
7.82
7.82
7.82
7.82
7.82
7.82
7.82
7.82
7.82
7.82
7.82
7.82
7.82
7.82
7.82
7.82
7.82
7.82
7.82
7.82
7.82
7.82
7.82
7.82
7.82
7.82
7.82
7.82
7.82
7.82
7.82
7.82
7.82
7.82
7.82
7.82
7.82
7.82
7.82
7.82
7.82
7.82
7.82
7.82
7.82
7.82
7.82
7.82
7.82
7.82
7.82
7.82
7.82
7.82
7.82
7.82
7.82
7.82
7.82
7.82
7.82
7.82
7.82
7.82
7.82
7.82
7.82
7.82
7.82
7.82
7.82
7.82
7.82
7.82
7.82
7.82
7.82
7.82
7.82
7.82
7.82
7.82
7.82
7.82
7.82
7.82
7.82
7.82
7.82
7.82
7.82
7.82
7.82
7.82
7.82
7.82
7.82
7.82
7.82
7.82</td> <td>0.63
0.64
0.65
0.67
0.66
0.63
0.63
0.63
0.63
0.63
0.63
0.63</td> <td>81.0
80.0
80.0
79.0
79.0
78.0
78.0
78.0
78.0
80.0
80.0
80.0
80</td>
<td>BA:
35.2
35.3
35.3
35.3
35.5
35.1
34.9
34.8
34.8
34.8
34.8
34.8
34.8
34.8
34.8
34.8
34.8
34.8
34.8
34.8
34.8
34.8
34.8
34.8
34.8
34.8
34.8
34.8
34.8
34.8
34.8
34.8
34.8
34.8
34.8
34.8
34.8
34.8
34.8
34.8
34.8
34.8
34.8
34.8
34.8
34.8
34.8
34.8
34.8
34.8
34.8
34.8
34.8
34.8
34.8
34.8
34.8
34.8
34.8
34.8
34.8
34.8
34.8
34.8
34.8
34.8
34.8
34.8
34.8
34.8
34.8
34.8
34.8
34.8
34.8
34.8
34.8
34.8
34.8
34.8
34.8
34.8
34.8
34.8
34.8
34.8
34.8
34.8
34.8
34.8
34.8
34.8
34.8
34.8
34.8
34.8
34.8
34.8
34.8
34.8
34.8
34.8
34.8
34.8
34.8
34.8
34.8
34.8
34.8
34.9
34.9
34.9
34.9
34.9
34.9
34.9
34.9
34.9
34.9
34.9
34.9
34.9
34.9
34.9
34.9
34.9
34.9
34.9
34.9
34.9
34.9
34.9
34.9
34.9
34.9
34.9
34.9
34.9
34.9
34.9
34.9
34.9
34.9
34.9
34.9
34.9
34.9
34.9
34.9
34.9
34.9
34.9
34.9
34.9
34.9
34.9
34.9
34.9
34.9
34.9
34.9
34.9
34.9
34.9
34.9
34.9
35.0
8
35.0
35.0
35.0
35.0
35.0
35.0
35.0
35.0
35.0
35.0
35.0
35.0
35.0
35.0
35.0
35.0
35.0
35.0
35.0
35.0
35.0
35.0
35.0
35.0
35.0
35.0
35.0
35.0
35.0
35.0
35.0
35.0
35.0
35.0
35.0
35.0
35.0
35.0
35.0
35.0
35.0
35.0
35.0
35.0
35.0
35.0
35.0
35.0
35.0
35.0
35.0
35.0
35.0
35.0
35.0
35.0
35.0
35.0
35.0
35.0
35.0
35.0
35.0
35.0
35.0
35.0
35.0
35.0
35.0
35.0
35.0
35.0
35.0
35.0
35.0
35.0
35.0
35.0
35.0
35.0
35.0
35.0
35.0
35.0
35.0
35.0
35.0
35.0
35.0
35.0
35.0
35.0
35.0
35.0
35.0
35.0
35.0
35.0
35.0
35.0
35.0
35.0
35.0
35.0
35.0
35.0
35.0
35.0
35.0
35.0
35.0
35.0
35.0
35.0
35.0
35.0
35.0
35.0
35.0
35.0
35.0
35.0
35.0
35.0
35.0
35.0
35.0
35.0
35.0
35.0
35.0
35.0
35.0
35.0
35.0
35.0
35.0
35.0
35.0
35.0
35.0
35.0
35.0
35.0
35.0
35.0
35.0
35.0
35.0
35.0
35.0
35.0
35.0
35.0
35.0
35.0
35.0
35.0
35.0
35.0
35.0
35.0
35.0
35.0
35.0
35.0
35.0
35.0
35.0
35.0
35.0
35.0
35.0</td> <td>SELINE
30.1
30.2
30.1
30.2
30.1
30.1
30.1
30.2
30.2
30.2
30.2
30.2
30.2
30.2
30.2
30.2
30.2
30.2
30.3
30.2
30.3
30.2
30.2
30.3
30.2
30.2
30.2
30.2
30.2
30.2
30.2
30.2
30.2
30.2
30.2
30.2
30.2
30.2
30.2
30.2
30.2
30.2
30.2
30.2
30.2
30.2
30.2
30.2
30.2
30.2
30.2
30.2
30.2
30.2
30.2
30.2
30.2
30.2
30.2
30.2
30.2
30.2
30.2
30.2
30.2
30.2
30.2
30.2
30.2
30.2
30.2
30.2
30.2
30.2
30.2
30.2
30.2
30.2
30.2
30.2
30.2
30.2
30.2
30.2
30.2
30.2
30.2
30.2
30.2
30.2
30.2
30.2
30.2
30.2
30.2
30.2
30.2
30.2
30.2
30.2
30.2
30.2
30.2
30.2
30.2
30.2
30.2
30.2
30.2
30.2
30.2
30.2
30.2
30.2
30.2
30.2
30.2
30.2
30.2
30.2
30.2
30.2
30.2
30.2
30.2
30.2
30.2
30.2
30.2
30.2
30.2
30.2
30.2
30.2
30.2
30.2
30.2
30.2
30.2
30.2
30.2
30.2
30.2
30.2
30.2
30.2
30.2
30.2
30.2
30.2
30.2
30.2
30.2
30.2
30.2
30.2
30.2
30.2
30.2
30.2
30.2
30.2
30.2
30.2
30.2
30.2
30.2
30.2
30.2
30.2
30.2
30.2
30.2
30.2
30.2
30.2
30.2
30.2
30.2
30.2
30.2
30.2
30.2
30.2
30.2
30.2
30.2
30.2
30.2
30.2
30.2
30.2
30.2
30.2
30.2
30.2
30.2
30.2
30.2
30.2
30.2
30.2
30.2
30.2
30.2
30.2
30.2
30.2
30.2
30.2
30.2
30.2
30.2
30.2
30.2
30.2
30.2
30.2
30.2
30.2
30.2
30.2
30.2
30.2
30.2
30.2
30.2
30.2
30.2
30.2
30.2
30.2
30.2
30.2
30.2
30.2
30.2
30.2
30.2
30.2
30.2
30.2
30.2
30.2
30.2
30.2
30.2
30.2
30.2
30.2
30.2
30.2
30.2
30.2
30.2
30.2
30.2
30.2
30.2
30.2
30.2
30.2
30.2
30.2
30.2
30.2
30.2
30.2
30.2
30.2
30.2
30.2
30.2
30.2
30.2
30.2
30.2
30.2
30.2
30.2
30.2
30.2
30.2
30.2
30.2
30.2
30.2
30.2
30.2
30.2
30.2
30.2
30.2
30.2
30.2
30.2
30.2
30.2
30.2
30.2
30.2
30.2
30.2
30.2
30.2
30.2
30.2
30.2
30.2
30.2
30.2
30.2
30.2
30.2
30.2
30.2
30.2
30.2
30.2
30.2
30.2
30.2
30.2
30.2
30.2
30.2
30.2
30.2
30.2
30.2
30.2
30.2
30.2
30.2
30.2
30.2
30.2
30.2
30.2
30.2</td> <td>29.3
29.4
29.5
29.2
29.3
29.4
29.2
29.2
29.2
29.2
29.2
29.2
29.2</td> <td>25.0
25.1
25.0
24.8
24.8
24.9
24.7
24.7
24.8
24.9
24.7
24.5
25.0
25.0
25.0
25.0
25.0
25.0
25.0
25</td> <td>178 192 178 200 188 200 190 200 200 211 200 212 195 211 195 211 195 211 181 199 181 199 180 199 180 199 180 199 180 199 180 199 180 199 180 199 180 199 180 199 180 199 180 199 180 199 180 199 180 199 190 201 201 212 181 198 181 194 181 194</td> <td>154
154
169
169
177
188
173
160
160
155
159
155
155
155
155
155
155
155
155</td> <td>180
190
192
202
203
198
183
185
184
182
182
182
182
182
183
184
182
182
182
182
182
182
182
182</td> <td>7.1
7.0
7.0
7.0
7.0
7.1
7.1
7.0
7.1
7.1
7.0
7.1
7.0
7.1
7.0
5.9
5.5
5.5
5.5
5.5
5.5
5.5
5.5
5.5
5.5</td>
<td>88.2
88.3
88.4
88.3
88.4
88.2
88.2
88.1
88.0
88.0
88.0
88.0
88.0
88.0
88.0
88.0
88.0
88.0
88.0
88.0
88.0
88.0
88.0
88.0
88.0
88.0
88.0
88.0
88.0
88.0
88.0
88.0
88.0
88.0
88.0
88.0
88.0
88.0
88.0
88.0
88.0
88.0
88.0
88.0
88.0
88.0
88.0
88.0
88.0
88.0
88.0
88.0
88.0
88.0
88.0
88.0
88.0
88.0
88.0
88.0
88.0
88.0
88.0
88.0
88.0
88.0
88.0
88.0
88.0
88.0
88.0
88.0
88.0
88.0
88.0
88.0
88.0
88.0
88.0
88.0
88.0
88.0
88.0
88.2
88.2
88.3
88.4
88.2
88.2
88.2
88.2
88.2
88.2
88.2
88.2
88.2
88.2
88.2
88.2
88.2
88.2
88.2
88.2
88.2
88.2
88.2
88.2
88.2
88.2
88.2
88.2
88.2
88.2
88.2
88.2
88.2
88.2
88.2
88.2
88.2
88.2
88.2
88.2
88.2
88.2
88.2
88.2
88.2
88.2
88.2
88.2
88.2
88.2
88.2
88.2
88.2
88.2
88.2
88.2
88.2
88.2
88.2
88.2
88.2
88.2
88.2
88.2
88.2
88.2
88.2
88.2
88.2
88.2
88.2
88.2
88.2
88.2
88.2
88.2
88.2
88.2
88.2
88.2
88.2
88.2
88.2
88.2
88.2
88.2
88.2
88.2
88.2
88.2
88.2
88.2
88.2
88.2
88.2
88.2
88.2
88.2
88.2
88.2
88.2
88.2
88.2
88.2
88.2
88.2
88.2
88.2
88.2
88.2
88.2
88.2
88.2
88.2
88.2
88.2
88.2
88.2
88.2
88.2
88.2
88.2
88.2
88.2
88.2
88.2
88.2
88.2
88.2
88.2
88.2
88.2
88.2
88.2
88.2
88.2
88.2
88.2
88.2
88.2
88.2
88.2
88.2
88.2
88.2
88.2
88.2
88.2
88.2
88.2
88.2
88.2
88.2
88.2
88.2
88.2
88.2
88.2
88.2
88.2
88.2
88.2
88.2
88.2
88.2
88.2
88.2
88.2
88.2
88.2
88.2
88.2
88.2
88.2
88.2
88.2
88.2
88.2
88.2
88.2
88.2
88.2
88.2
88.2
88.2
88.2
88.2
88.2
88.2
88.2
88.2
88.2
88.2
88.2
88.2
88.2
88.2
88.2
88.2
88.2
88.2
88.2
88.2
88.2
88.2
88.2
88.2
88.2
88.2
88.2
88.2
88.2
88.2
88.2
88.2
88.2
88.2
88.2
88.2
88.2
88.2
88.2
88.2
88.2
88.2
88.2
88.2
88.2
88.2
88.2
88.2
88.2
88.2
88.2
88.2
88.2
88.2
88.2
88.2
88.2
88.2
88.2
88.2
88.2
88.2
88.2
88.2
88.2
88.2
88.2
88.2
88.2
88.2
88.2
88.2
88.2
88.2
88.2</td> <td>20.21
20.34
20.54
20.55
20.25
20.22
20.23
20.84
20.25
20.23
20.84
20.25
20.23
20.84
20.21
20.31
20.71
21.41
20.71
20.53
20.71
20.53
20.63
20.68
20.30
20.68
20.30
20.51
20.68
20.30
20.51
20.52
20.52
20.52
20.52
20.52
20.52
20.52
20.52
20.52
20.52
20.52
20.52
20.55
20.55
20.55
20.55
20.55
20.55
20.55
20.55
20.55
20.55
20.55
20.55
20.55
20.55
20.55
20.55
20.55
20.55
20.55
20.55
20.55
20.55
20.55
20.55
20.55
20.55
20.55
20.55
20.55
20.55
20.55
20.55
20.55
20.55
20.55
20.55
20.55
20.55
20.55
20.55
20.55
20.55
20.55
20.55
20.55
20.55
20.55
20.55
20.55
20.55
20.55
20.55
20.55
20.55
20.55
20.55
20.55
20.55
20.55
20.55
20.55
20.55
20.55
20.55
20.55
20.55
20.55
20.55
20.55
20.55
20.55
20.55
20.55
20.55
20.55
20.55
20.55
20.55
20.55
20.55
20.55
20.55
20.55
20.55
20.55
20.55
20.55
20.55
20.55
20.55
20.55
20.55
20.55
20.55
20.55
20.55
20.55
20.55
20.55
20.55
20.55
20.55
20.55
20.55
20.55
20.55
20.55
20.55
20.55
20.55
20.55
20.55
20.55
20.55
20.55
20.55
20.55
20.55
20.55
20.55
20.55
20.55
20.55
20.55
20.55
20.55
20.55
20.55
20.55
20.55
20.55
20.55
20.55
20.55
20.55
20.55
20.55
20.55
20.55
20.55
20.55
20.55
20.55
20.55
20.55
20.55
20.55
20.55
20.55
20.55
20.55
20.55
20.55
20.55
20.55
20.55
20.55
20.55
20.55
20.55
20.55
20.55
20.55
20.55
20.55
20.55
20.55
20.55
20.55
20.55
20.55
20.55
20.55
20.55
20.55
20.55
20.55
20.55
20.55
20.55
20.55
20.55
20.55
20.55
20.55
20.55
20.55
20.55
20.55
20.55
20.55
20.55
20.55
20.55
20.55
20.55
20.55
20.55
20.55
20.55
20.55
20.55
20.55
20.55
20.55
20.55
20.55
20.55
20.55
20.55
20.55
20.55
20.55
20.55
20.55
20.55
20.55
20.55
20.55
20.55
20.55
20.55
20.55
20.55
20.55
20.55
20.55
20.55
20.55
20.55
20.55
20.55
20.55
20.55
20.55
20.55
20.55
20.55
20.55
20.55
20.55
20.55
20.55
20.55
20.55
20.55
20.55
20.55
20.55
20.55
20.55
20.55
20.55
20.55
20.55
20.55
20.55
20.55
20.55
20.55
20.55
20.55
20.55
20.55
20.55
20.55
20.55
20.55
20.55
20.55
20.55
20.55
20.55
20.55
20.55
20.55
20.55
20.55
20.55
20.55
20.55
20.55
20.55
20.55
20.55
20.55
20.55
20.55
20.55
20.55
20.55
20.55
20.55
20.55
20.55
20.55
20.55
20.55</td> <td>32.94
34.50
34.27
34.48
34.60
34.27
34.48
34.60
34.72
35.34
35.53
33.95
34.30
33.92
34.00
33.92
34.00
34.16
34.00
34.10
33.72
23.76
29.22
23.76
34.31
34.80
34.80
34.72
34.80
34.72
34.80
34.72
34.80
34.72
34.80
34.72
34.72
34.80
34.72
34.72
34.72
34.72
34.72
34.72
34.72
34.72
34.72
34.72
34.72
34.72
34.72
34.72
34.72
34.72
34.72
34.72
34.72
34.72
34.72
34.72
34.72
34.72
34.72
34.72
34.72
34.72
34.72
34.72
34.72
34.72
34.72
34.72
34.72
34.72
34.72
34.72
34.72
34.72
34.72
34.72
34.72
34.72
34.72
34.72
34.72
34.72
34.72
34.72
34.72
34.72
34.72
34.72
34.72
34.72
34.72
34.72
34.72
34.72
34.72
34.72
34.72
34.72
34.72
34.72
34.72
34.72
34.72
34.72
34.72
34.72
34.72
34.72
34.72
34.72
34.72
34.72
34.72
34.72
34.72
34.72
34.72
34.72
34.72
34.72
34.72
34.72
34.72
34.72
34.72
34.72
34.72
34.72
34.72
34.72
34.72
34.72
34.72
34.72
34.72
34.72
34.72
34.72
34.72
34.72
34.72
34.72
34.72
34.72
34.72
34.72
34.72
34.72
34.72
34.72
34.72
34.72
34.72
34.72
34.72
34.72
34.72
34.72
34.72
34.72
34.72
34.72
34.72
34.72
34.72
34.72
34.72
34.72
34.72
34.72
34.72
34.72
34.72
34.72
34.72
34.72
34.72
34.72
34.72
34.72
34.72
34.72
34.72
34.72
34.72
34.72
34.72
34.72
34.72
34.72
34.72
34.72
34.72
34.72
34.72
34.72
34.72
34.72
34.72
34.72
34.72
34.72
34.72
34.72
34.72
34.72
34.72
34.72
34.72
34.72
34.72
34.72
34.72
34.72
34.72
34.72
34.72
34.72
34.72
34.72
34.72
34.72
34.72
34.72
34.72
34.72
34.72
34.72
34.72
34.72
34.72
34.72
34.72
34.72
34.72
34.72
34.72
34.72
34.72
34.72
34.72
34.72
34.72
34.72
34.72
34.72
34.72
34.72
34.72
34.72
34.72
34.72
34.72
34.72
34.72
34.72
34.72
34.72
34.72
34.72
34.72
34.72
34.72
34.72
34.72
34.72
34.72
34.72
34.72
34.72
34.72
34.72
34.72
34.72
34.72
34.72
34.72
34.72
34.72
34.72
34.72
34.72
34.72
34.72
34.72
34.72
34.72
34.72
34</td>
<td>69.00
71.00
71.00
72.00
72.40
72.40
72.40
70.80
70.30
70.00
70.00
70.00
70.00
70.00
70.00
70.00
70.00
70.00
70.00
70.00
70.00
70.00
70.00
70.00
70.00
70.00
70.00
70.00
70.00
70.00
70.00
70.00
70.00
70.00
70.00
70.00
70.00
70.00
70.00
70.00
70.00
70.00
70.00
70.00
70.00
70.00
70.00
70.00
70.00
70.00
70.00
70.00
70.00
70.00
70.00
70.00
70.00
70.00
70.00
70.00
70.00
70.00
70.00
70.00
70.00
70.00
70.00
70.00
70.00
70.00
70.00
70.00
70.00
70.00
70.00
70.00
70.00
70.00
70.00
70.00
70.00
70.00
70.00
70.00
70.00
70.00
70.00
70.00
70.00
70.00
70.00
70.00
70.00
70.00
70.00
70.00
70.00
70.00
70.00
70.00
70.00
70.00
70.00
70.00
70.00
70.00
70.00
70.00
70.00
70.00
70.00
70.00
70.00
70.00
70.00
70.00
70.00
70.00
70.00
70.00
70.00
70.00
70.00
70.00
70.00
70.00
70.00
70.00
70.00
70.00
70.00
70.00
70.00
70.00
70.00
70.00
70.00
70.00
70.00
70.00
70.00
70.00
70.00
70.00
70.00
70.00
70.00
70.00
70.00
70.00
70.00
70.00
70.00
70.00
70.00
70.00
70.00
70.00
70.00
70.00
70.00
70.00
70.00
70.00
70.00
70.00
70.00
70.00
70.00
70.00
70.00
70.00
70.00
70.00
70.00
70.00
70.00
70.00
70.00
70.00
70.00
70.00
70.00
70.00
70.00
70.00
70.00
70.00
70.00
70.00
70.00
70.00
70.00
70.00
70.00
70.00
70.00
70.00
70.00
70.00
70.00
70.00
70.00
70.00
70.00
70.00
70.00
70.00
70.00
70.00
70.00
70.00
70.00
70.00
70.00
70.00
70.00
70.00
70.00
70.00
70.00
70.00
70.00
70.00
70.00
70.00
70.00
70.00
70.00
70.00
70.00
70.00
70.00
70.00
70.00
70.00
70.00
70.00
70.00
70.00
70.00
70.00
70.00
70.00
70.00
70.00
70.00
70.00
70.00
70.00
70.00
70.00
70.00
70.00
70.00
70.00
70.00
70.00
70.00
70.00
70.00
70.00
70.00
70.00
70.00
70.00
70.00
70.00
70.00
70.00
70.00
70.00
70.00
70.00
70.00
70.00
70.00
70.00
70.00
70.00
70.00
70.00
70.00
70.00
70.00
70.00
70.00
70.00
70.00
70.00
70.00
70.00
70.00
70.00
70.00
70.00
70.00
70.00
70.00
70.00
70.00
70.00
70.00
70.00
70.00
70.00
70.00
70.00
70.00
70.00
70.00
70.00
70.00
70.00
70.00
70.00
70.00
70.00
70.00
70.00
70.00
70.00
70.00
70.00
70.00
70.00
70.00
70.00
70.00
70.00
70.00
70.00
70.00
70.00
70.00
70.00
70.00
70.00
70.00
70.00
70.000</td> <td>16.30 14.90 14.90 14.90 14.90 14.90 14.90 15.50 15.50 15.50 15.50 15.50 15.50 15.50 15.50 15.50 15.20 15.00 15.00</td> <td>86.8
86.7
86.4
86.6
86.6
86.5
86.7
86.6
86.7
86.6
86.7
86.6
86.6
86.6</td> <td>19.41
19.23
19.25
20.25
20.25
20.29
20.02
18.91
19.36
18.93
18.94
19.28
19.04
18.74
20.15
18.74
18.74
20.15
18.75
18.76
18.95
18.76
19.40
12.77
19.05
21.93
19.29
19.29
19.29</td> <td>12.45
12.64
12.85
12.64
12.85
12.84
13.15
12.53
12.45
12.53
12.46
12.44
12.40
12.43
12.44
12.43
12.44
12.43
12.40
12.41
12.35
12.37
12.37
12.37
12.37
12.41
12.41
12.41</td> <td>3.07
2.474
2.748
3.135
2.889
3.18
3.132
3.106
3.111
3.084
3.125
3.112
3.193
3.125
3.112
3.193
3.125
3.112
3.193
3.857
3.915
3.838
2.896
3.21
3.691
3.21
3.691</td> <td>0.782
0.783
0.785
0.785
0.775
0.775
0.775
0.782
0.784
0.784
0.784
0.784
0.784
0.785
0.785
0.785
0.785
0.785
0.785
0.785
0.785
0.776
0.786
0.785
0.778
0.778
0.778
0.778
0.778
0.785
0.785
0.785
0.785
0.785
0.785
0.785
0.785
0.785
0.785
0.785
0.785
0.785
0.785
0.785
0.785
0.785
0.785
0.785
0.785
0.785
0.785
0.785
0.785
0.785
0.785
0.785
0.785
0.785
0.785
0.785
0.785
0.785
0.785
0.785
0.785
0.785
0.785
0.785
0.785
0.785
0.785
0.785
0.785
0.785
0.785
0.785
0.785
0.785
0.785
0.785
0.785
0.785
0.785
0.785
0.785
0.785
0.785
0.785
0.785
0.785
0.785
0.785
0.785
0.785
0.785
0.785
0.785
0.785
0.785
0.785
0.785
0.785
0.785
0.785
0.785
0.785
0.785
0.785
0.785
0.785
0.785
0.785
0.785
0.785
0.785
0.785
0.785
0.785
0.785
0.785
0.785
0.785
0.785
0.785
0.785
0.785
0.785
0.785
0.785
0.785
0.785
0.785
0.785
0.785
0.785
0.785
0.785
0.785
0.785
0.785
0.785
0.785
0.785
0.785
0.785
0.785
0.785
0.785
0.776
0.785
0.785
0.785
0.785
0.785
0.776
0.785
0.776
0.785
0.776
0.785
0.776
0.785
0.776
0.785
0.776
0.785
0.776
0.785
0.776
0.785
0.785
0.776
0.785
0.785
0.785
0.785
0.785
0.785
0.785
0.785
0.785
0.785
0.785
0.785
0.785
0.785
0.785
0.785
0.785
0.785
0.785
0.785
0.785
0.785
0.785
0.785
0.785
0.785
0.785
0.785
0.785
0.785
0.785
0.785
0.785
0.785
0.785
0.785
0.785
0.785
0.785
0.785
0.785
0.785
0.785
0.785
0.785
0.785
0.785
0.785
0.785
0.785
0.785
0.785
0.785
0.785
0.785
0.785
0.785
0.785
0.785
0.785
0.785
0.785
0.785
0.785
0.785
0.785
0.785
0.785
0.785
0.785
0.785
0.785
0.785
0.785
0.785
0.785
0.785
0.785
0.785
0.785
0.785
0.785
0.785
0.785
0.785
0.785
0.785
0.785
0.785
0.785
0.785
0.785
0.785
0.785
0.785
0.785
0.785
0.785
0.785
0.785
0.785
0.785
0.785
0.785
0.785
0.785
0.785
0.785
0.785
0.785
0.785
0.785
0.785
0.785
0.785
0.785
0.785
0.785
0.785
0.785
0.785
0.785
0.785
0.785
0.785
0.785
0.785
0.785
0.785
0.785
0.785
0.785
0.785
0.785
0.785
0.785
0.785
0.785
0.785
0.785
0.785
0.785
0.785
0.785
0.785
0.785
0.785
0.785
0.785
0.785
0.785
0.785
0.785
0.785
0.785
0.785
0.785
0.785
0.785
0.785
0.785
0.785
0.785
0.785
0.785
0.785
0.785
0.785
0.7850</td> <td>2 1.3.2 7 1.1.3 8 1.1.4 8 1.1.1 8 1.1.1 8 1.1.1 9 1.0.1 1.1.1 1.1.2 1.1.2 1.1.2 1.1.3 1.1.1 5 1.1.2 1.1.1 1.1.1 5 1.1.2 1.1.1 1.1.1 5 1.1.2 1.1.1 1.1.1 5 1.1.2 1.1.1 1.1.1 5 1.1.2 1.1.1 1.1.1 5 1.1.2 1.1.2 1.1.1 5 1.1.1 5 1.1.1 1.1.2 1.1.1 1.1.2 1.1.1 1.1.2 1.1.1 1.1.1 1.1.1 1.1.1 1.1.1 1.1.1 1.1.1</td> <td>30 10 30 10
 30 10 30 10</td> <td>.1 2 .3 1 .6 1 .7 1 .9 2 .1 2 .2 2 .2 2 .2 2 .2 2 .2 2 .2 2 .2 2 .1 2 .2 2 .2 2 .2 2 .2 2 .2 2 .2 .2 .2 .2 .3 .1 .3 .3 .3 .3 .3 .1</td> <td>5</td>

 | PA 1 Membr PA 1 Membr 8 17.74 8 17.74 8 17.74 1 18.44 5 18.51 6 18.26 3 18.51 6 18.000 1 18.000 6 18.000 6 18.000 5 18.000 6 18.000 7 18.001 8 18.002 9 18.023 18.002 18.32 9 18.002 9 18.002 9 14.0000 9 14.00000 9 14.000000 9 14.0000000000 9 14.000000000000000000000000000000000000

 |
anes
8.38
7.66
7.66
7.20
7.10
7.97
7.97
7.97
7.97
7.97
7.97
7.97
7.97
7.97
7.97
7.97
7.97
7.97
7.97
7.97
7.97
7.97
7.97
7.97
7.97
7.97
7.97
7.97
7.97
7.97
7.87
7.82
7.82
7.82
7.82
7.82
7.82
7.82
7.82
7.82
7.82
7.82
7.82
7.82
7.82
7.82
7.82
7.82
7.82
7.82
7.82
7.82
7.82
7.82
7.82
7.82
7.82
7.82
7.82
7.82
7.82
7.82
7.82
7.82
7.82
7.82
7.82
7.82
7.82
7.82
7.82
7.82
7.82
7.82
7.82
7.82
7.82
7.82
7.82
7.82
7.82
7.82
7.82
7.82
7.82
7.82
7.82
7.82
7.82
7.82
7.82
7.82
7.82
7.82
7.82
7.82
7.82
7.82
7.82
7.82
7.82
7.82
7.82
7.82
7.82
7.82
7.82
7.82
7.82
7.82
7.82
7.82
7.82
7.82
7.82
7.82
7.82
7.82
7.82
7.82
7.82
7.82
7.82
7.82
7.82
7.82
7.82
7.82
7.82
7.82
7.82
7.82
7.82
7.82
7.82
7.82
7.82
7.82
7.82
7.82
7.82
7.82
7.82
7.82
7.82
7.82
7.82
7.82
7.82
7.82
7.82
7.82
7.82
7.82
7.82
7.82
7.82
7.82
7.82
7.82
7.82
7.82
7.82
7.82
7.82
7.82
7.82
7.82
7.82
7.82
7.82
7.82
7.82
7.82
7.82
7.82
7.82
7.82
7.82
7.82
7.82
7.82
7.82
7.82
7.82
7.82
7.82
7.82
7.82
7.82
7.82
7.82
7.82
7.82
7.82
7.82
7.82
7.82
7.82
7.82
7.82
7.82
7.82
7.82
7.82
7.82
7.82
7.82
7.82
7.82
7.82
7.82
7.82
7.82
7.82
7.82
7.82
7.82
7.82
7.82
7.82
7.82
7.82
7.82
7.82
7.82
7.82
7.82
7.82
7.82
7.82
7.82
7.82
7.82
7.82
7.82
7.82
7.82
7.82
7.82
7.82
7.82
7.82
7.82
7.82
7.82
7.82
7.82
7.82
7.82
7.82
7.82
7.82
7.82
7.82
7.82
7.82
7.82
7.82
7.82
7.82
7.82
7.82
7.82
7.82
7.82
7.82
7.82
7.82
7.82
7.82
7.82
7.82
7.82
7.82
7.82
7.82
7.82
7.82
7.82
7.82
7.82
7.82
7.82
7.82
7.82
7.82
7.82
7.82
7.82
7.82
7.82
7.82
7.82
7.82
7.82
7.82
7.82
7.82
7.82
7.82
7.82
7.82
7.82
7.82
7.82
7.82
7.82
7.82
7.82
7.82
7.82
7.82
7.82
7.82
7.82
7.82
7.82
7.82
7.82
7.82
7.82
7.82
7.82
7.82
7.82
7.82
7.82
7.82
7.82
7.82
7.82
7.82
7.82
7.82
7.82
7.82
7.82
7.82
7.82 | 0.63
0.64
0.65
0.67
0.66
0.63
0.63
0.63
0.63
0.63
0.63
0.63 | 81.0
80.0
80.0
79.0
79.0
78.0
78.0
78.0
78.0
80.0
80.0
80.0
80 | BA:
35.2
35.3
35.3
35.3
35.5
35.1
34.9
34.8
34.8
34.8
34.8
34.8
34.8
34.8
34.8
34.8
34.8
34.8
34.8
34.8
34.8
34.8
34.8
34.8
34.8
34.8
34.8
34.8
34.8
34.8
34.8
34.8
34.8
34.8
34.8
34.8
34.8
34.8
34.8
34.8
34.8
34.8
34.8
34.8
34.8
34.8
34.8
34.8
34.8
34.8
34.8
34.8
34.8
34.8
34.8
34.8
34.8
34.8
34.8
34.8
34.8
34.8
34.8
34.8
34.8
34.8
34.8
34.8
34.8
34.8
34.8
34.8
34.8
34.8
34.8
34.8
34.8
34.8
34.8
34.8
34.8
34.8
34.8
34.8
34.8
34.8
34.8
34.8
34.8
34.8
34.8
34.8
34.8
34.8
34.8
34.8
34.8
34.8
34.8
34.8
34.8
34.8
34.8
34.8
34.8
34.8
34.8
34.8
34.8
34.9
34.9
34.9
34.9
34.9
34.9
34.9
34.9
34.9
34.9
34.9
34.9
34.9
34.9
34.9
34.9
34.9
34.9
34.9
34.9
34.9
34.9
34.9
34.9
34.9
34.9
34.9
34.9
34.9
34.9
34.9
34.9
34.9
34.9
34.9
34.9
34.9
34.9
34.9
34.9
34.9
34.9
34.9
34.9
34.9
34.9
34.9
34.9
34.9
34.9
34.9
34.9
34.9
34.9
34.9
34.9
34.9
35.0
8
35.0
35.0
35.0
35.0
35.0
35.0
35.0
35.0
35.0
35.0
35.0
35.0
35.0
35.0
35.0
35.0
35.0
35.0
35.0
35.0
35.0
35.0
35.0
35.0
35.0
35.0
35.0
35.0
35.0
35.0
35.0
35.0
35.0
35.0
35.0
35.0
35.0
35.0
35.0
35.0
35.0
35.0
35.0
35.0
35.0
35.0
35.0
35.0
35.0
35.0
35.0
35.0
35.0
35.0
35.0
35.0
35.0
35.0
35.0
35.0
35.0
35.0
35.0
35.0
35.0
35.0
35.0
35.0
35.0
35.0
35.0
35.0
35.0
35.0
35.0
35.0
35.0
35.0
35.0
35.0
35.0
35.0
35.0
35.0
35.0
35.0
35.0
35.0
35.0
35.0
35.0
35.0
35.0
35.0
35.0
35.0
35.0
35.0
35.0
35.0
35.0
35.0
35.0
35.0
35.0
35.0
35.0
35.0
35.0
35.0
35.0
35.0
35.0
35.0
35.0
35.0
35.0
35.0
35.0
35.0
35.0
35.0
35.0
35.0
35.0
35.0
35.0
35.0
35.0
35.0
35.0
35.0
35.0
35.0
35.0
35.0
35.0
35.0
35.0
35.0
35.0
35.0
35.0
35.0
35.0
35.0
35.0
35.0
35.0
35.0
35.0
35.0
35.0
35.0
35.0
35.0
35.0
35.0
35.0
35.0
35.0
35.0
35.0
35.0
35.0
35.0
35.0
35.0
35.0
35.0
35.0
35.0
35.0 | SELINE
30.1
30.2
30.1
30.2
30.1
30.1
30.1
30.2
30.2
30.2
30.2
30.2
30.2
30.2
30.2
30.2
30.2
30.2
30.3
30.2
30.3
30.2
30.2
30.3
30.2
30.2
30.2
30.2
30.2
30.2
30.2
30.2
30.2
30.2
30.2
30.2
30.2
30.2
30.2
30.2
30.2
30.2
30.2
30.2
30.2
30.2
30.2
30.2
30.2
30.2
30.2
30.2
30.2
30.2
30.2
30.2
30.2
30.2
30.2
30.2
30.2
30.2
30.2
30.2
30.2
30.2
30.2
30.2
30.2
30.2
30.2
30.2
30.2
30.2
30.2
30.2
30.2
30.2
30.2
30.2
30.2
30.2
30.2
30.2
30.2
30.2
30.2
30.2
30.2
30.2
30.2
30.2
30.2
30.2
30.2
30.2
30.2
30.2
30.2
30.2
30.2
30.2
30.2
30.2
30.2
30.2
30.2
30.2
30.2
30.2
30.2
30.2
30.2
30.2
30.2
30.2
30.2
30.2
30.2
30.2
30.2
30.2
30.2
30.2
30.2
30.2
30.2
30.2
30.2
30.2
30.2
30.2
30.2
30.2
30.2
30.2
30.2
30.2
30.2
30.2
30.2
30.2
30.2
30.2
30.2
30.2
30.2
30.2
30.2
30.2
30.2
30.2
30.2
30.2
30.2
30.2
30.2
30.2
30.2
30.2
30.2
30.2
30.2
30.2
30.2
30.2
30.2
30.2
30.2
30.2
30.2
30.2
30.2
30.2
30.2
30.2
30.2
30.2
30.2
30.2
30.2
30.2
30.2
30.2
30.2
30.2
30.2
30.2
30.2
30.2
30.2
30.2
30.2
30.2
30.2
30.2
30.2
30.2
30.2
30.2
30.2
30.2
30.2
30.2
30.2
30.2
30.2
30.2
30.2
30.2
30.2
30.2
30.2
30.2
30.2
30.2
30.2
30.2
30.2
30.2
30.2
30.2
30.2
30.2
30.2
30.2
30.2
30.2
30.2
30.2
30.2
30.2
30.2
30.2
30.2
30.2
30.2
30.2
30.2
30.2
30.2
30.2
30.2
30.2
30.2
30.2
30.2
30.2
30.2
30.2
30.2
30.2
30.2
30.2
30.2
30.2
30.2
30.2
30.2
30.2
30.2
30.2
30.2
30.2
30.2
30.2
30.2
30.2
30.2
30.2
30.2
30.2
30.2
30.2
30.2
30.2
30.2
30.2
30.2
30.2
30.2
30.2
30.2
30.2
30.2
30.2
30.2
30.2
30.2
30.2
30.2
30.2
30.2
30.2
30.2
30.2
30.2
30.2
30.2
30.2
30.2
30.2
30.2
30.2
30.2
30.2
30.2
30.2
30.2
30.2
30.2
30.2
30.2
30.2
30.2
30.2
30.2
30.2
30.2
30.2
30.2
30.2
30.2
30.2
30.2
30.2
30.2
30.2
30.2
30.2
30.2
30.2
30.2
30.2
30.2
30.2
30.2
30.2
30.2
30.2 | 29.3
29.4
29.5
29.2
29.3
29.4
29.2
29.2
29.2
29.2
29.2
29.2
29.2 | 25.0
25.1
25.0
24.8
24.8
24.9
24.7
24.7
24.8
24.9
24.7
24.5
25.0
25.0
25.0
25.0
25.0
25.0
25.0
25 | 178 192 178 200 188 200 190 200 200 211 200 212 195 211 195 211 195 211 181 199 181 199 180 199 180 199 180 199 180 199 180 199 180 199 180 199 180 199 180 199 180 199 180 199 180 199 180 199 180 199 190 201 201 212 181 198 181 194 181 194 | 154
154
169
169
177
188
173
160
160
155
159
155
155
155
155
155
155
155
155
 | 180
190
192
202
203
198
183
185
184
182
182
182
182
182
183
184
182
182
182
182
182
182
182
182 | 7.1
7.0
7.0
7.0
7.0
7.1
7.1
7.0
7.1
7.1
7.0
7.1
7.0
7.1
7.0
5.9
5.5
5.5
5.5
5.5
5.5
5.5
5.5
5.5
5.5 | 88.2
88.3
88.4
88.3
88.4
88.2
88.2
88.1
88.0
88.0
88.0
88.0
88.0
88.0
88.0
88.0
88.0
88.0
88.0
88.0
88.0
88.0
88.0
88.0
88.0
88.0
88.0
88.0
88.0
88.0
88.0
88.0
88.0
88.0
88.0
88.0
88.0
88.0
88.0
88.0
88.0
88.0
88.0
88.0
88.0
88.0
88.0
88.0
88.0
88.0
88.0
88.0
88.0
88.0
88.0
88.0
88.0
88.0
88.0
88.0
88.0
88.0
88.0
88.0
88.0
88.0
88.0
88.0
88.0
88.0
88.0
88.0
88.0
88.0
88.0
88.0
88.0
88.0
88.0
88.0
88.0
88.0
88.0
88.2
88.2
88.3
88.4
88.2
88.2
88.2
88.2
88.2
88.2
88.2
88.2
88.2
88.2
88.2
88.2
88.2
88.2
88.2
88.2
88.2
88.2
88.2
88.2
88.2
88.2
88.2
88.2
88.2
88.2
88.2
88.2
88.2
88.2
88.2
88.2
88.2
88.2
88.2
88.2
88.2
88.2
88.2
88.2
88.2
88.2
88.2
88.2
88.2
88.2
88.2
88.2
88.2
88.2
88.2
88.2
88.2
88.2
88.2
88.2
88.2
88.2
88.2
88.2
88.2
88.2
88.2
88.2
88.2
88.2
88.2
88.2
88.2
88.2
88.2
88.2
88.2
88.2
88.2
88.2
88.2
88.2
88.2
88.2
88.2
88.2
88.2
88.2
88.2
88.2
88.2
88.2
88.2
88.2
88.2
88.2
88.2
88.2
88.2
88.2
88.2
88.2
88.2
88.2
88.2
88.2
88.2
88.2
88.2
88.2
88.2
88.2
88.2
88.2
88.2
88.2
88.2
88.2
88.2
88.2
88.2
88.2
88.2
88.2
88.2
88.2
88.2
88.2
88.2
88.2
88.2
88.2
88.2
88.2
88.2
88.2
88.2
88.2
88.2
88.2
88.2
88.2
88.2
88.2
88.2
88.2
88.2
88.2
88.2
88.2
88.2
88.2
88.2
88.2
88.2
88.2
88.2
88.2
88.2
88.2
88.2
88.2
88.2
88.2
88.2
88.2
88.2
88.2
88.2
88.2
88.2
88.2
88.2
88.2
88.2
88.2
88.2
88.2
88.2
88.2
88.2
88.2
88.2
88.2
88.2
88.2
88.2
88.2
88.2
88.2
88.2
88.2
88.2
88.2
88.2
88.2
88.2
88.2
88.2
88.2
88.2
88.2
88.2
88.2
88.2
88.2
88.2
88.2
88.2
88.2
88.2
88.2
88.2
88.2
88.2
88.2
88.2
88.2
88.2
88.2
88.2
88.2
88.2
88.2
88.2
88.2
88.2
88.2
88.2
88.2
88.2
88.2
88.2
88.2
88.2
88.2
88.2
88.2
88.2
88.2
88.2
88.2
88.2
88.2
88.2
88.2
88.2
88.2
88.2
88.2
88.2
88.2
88.2
88.2
88.2
88.2
88.2
88.2 | 20.21
20.34
20.54
20.55
20.25
20.22
20.23
20.84
20.25
20.23
20.84
20.25
20.23
20.84
20.21
20.31
20.71
21.41
20.71
20.53
20.71
20.53
20.63
20.68
20.30
20.68
20.30
20.51
20.68
20.30
20.51
20.52
20.52
20.52
20.52
20.52
20.52
20.52
20.52
20.52
20.52
20.52
20.52
20.55
20.55
20.55
20.55
20.55
20.55
20.55
20.55
20.55
20.55
20.55
20.55
20.55
20.55
20.55
20.55
20.55
20.55
20.55
20.55
20.55
20.55
20.55
20.55
20.55
20.55
20.55
20.55
20.55
20.55
20.55
20.55
20.55
20.55
20.55
20.55
20.55
20.55
20.55
20.55
20.55
20.55
20.55
20.55
20.55
20.55
20.55
20.55
20.55
20.55
20.55
20.55
20.55
20.55
20.55
20.55
20.55
20.55
20.55
20.55
20.55
20.55
20.55
20.55
20.55
20.55
20.55
20.55
20.55
20.55
20.55
20.55
20.55
20.55
20.55
20.55
20.55
20.55
20.55
20.55
20.55
20.55
20.55
20.55
20.55
20.55
20.55
20.55
20.55
20.55
20.55
20.55
20.55
20.55
20.55
20.55
20.55
20.55
20.55
20.55
20.55
20.55
20.55
20.55
20.55
20.55
20.55
20.55
20.55
20.55
20.55
20.55
20.55
20.55
20.55
20.55
20.55
20.55
20.55
20.55
20.55
20.55
20.55
20.55
20.55
20.55
20.55
20.55
20.55
20.55
20.55
20.55
20.55
20.55
20.55
20.55
20.55
20.55
20.55
20.55
20.55
20.55
20.55
20.55
20.55
20.55
20.55
20.55
20.55
20.55
20.55
20.55
20.55
20.55
20.55
20.55
20.55
20.55
20.55
20.55
20.55
20.55
20.55
20.55
20.55
20.55
20.55
20.55
20.55
20.55
20.55
20.55
20.55
20.55
20.55
20.55
20.55
20.55
20.55
20.55
20.55
20.55
20.55
20.55
20.55
20.55
20.55
20.55
20.55
20.55
20.55
20.55
20.55
20.55
20.55
20.55
20.55
20.55
20.55
20.55
20.55
20.55
20.55
20.55
20.55
20.55
20.55
20.55
20.55
20.55
20.55
20.55
20.55
20.55
20.55
20.55
20.55
20.55
20.55
20.55
20.55
20.55
20.55
20.55
20.55
20.55
20.55
20.55
20.55
20.55
20.55
20.55
20.55
20.55
20.55
20.55
20.55
20.55
20.55
20.55
20.55
20.55
20.55
20.55
20.55
20.55
20.55
20.55
20.55
20.55
20.55
20.55
20.55
20.55
20.55
20.55
20.55
20.55
20.55
20.55
20.55
20.55
20.55
20.55
20.55
20.55
20.55
20.55
20.55
20.55
20.55
20.55
20.55
20.55
20.55
20.55
20.55
20.55
20.55
20.55
20.55
20.55
20.55
20.55
20.55
20.55
20.55
20.55
20.55
20.55
20.55
20.55
20.55
20.55
20.55
20.55
20.55
20.55 | 32.94
34.50
34.27
34.48
34.60
34.27
34.48
34.60
34.72
35.34
35.53
33.95
34.30
33.92
34.00
33.92
34.00
34.16
34.00
34.10
33.72
23.76
29.22
23.76
34.31
34.80
34.80
34.72
34.80
34.72
34.80
34.72
34.80
34.72
34.80
34.72
34.72
34.80
34.72
34.72
34.72
34.72
34.72
34.72
34.72
34.72
34.72
34.72
34.72
34.72
34.72
34.72
34.72
34.72
34.72
34.72
34.72
34.72
34.72
34.72
34.72
34.72
34.72
34.72
34.72
34.72
34.72
34.72
34.72
34.72
34.72
34.72
34.72
34.72
34.72
34.72
34.72
34.72
34.72
34.72
34.72
34.72
34.72
34.72
34.72
34.72
34.72
34.72
34.72
34.72
34.72
34.72
34.72
34.72
34.72
34.72
34.72
34.72
34.72
34.72
34.72
34.72
34.72
34.72
34.72
34.72
34.72
34.72
34.72
34.72
34.72
34.72
34.72
34.72
34.72
34.72
34.72
34.72
34.72
34.72
34.72
34.72
34.72
34.72
34.72
34.72
34.72
34.72
34.72
34.72
34.72
34.72
34.72
34.72
34.72
34.72
34.72
34.72
34.72
34.72
34.72
34.72
34.72
34.72
34.72
34.72
34.72
34.72
34.72
34.72
34.72
34.72
34.72
34.72
34.72
34.72
34.72
34.72
34.72
34.72
34.72
34.72
34.72
34.72
34.72
34.72
34.72
34.72
34.72
34.72
34.72
34.72
34.72
34.72
34.72
34.72
34.72
34.72
34.72
34.72
34.72
34.72
34.72
34.72
34.72
34.72
34.72
34.72
34.72
34.72
34.72
34.72
34.72
34.72
34.72
34.72
34.72
34.72
34.72
34.72
34.72
34.72
34.72
34.72
34.72
34.72
34.72
34.72
34.72
34.72
34.72
34.72
34.72
34.72
34.72
34.72
34.72
34.72
34.72
34.72
34.72
34.72
34.72
34.72
34.72
34.72
34.72
34.72
34.72
34.72
34.72
34.72
34.72
34.72
34.72
34.72
34.72
34.72
34.72
34.72
34.72
34.72
34.72
34.72
34.72
34.72
34.72
34.72
34.72
34.72
34.72
34.72
34.72
34.72
34.72
34.72
34.72
34.72
34.72
34.72
34.72
34.72
34.72
34.72
34.72
34.72
34.72
34.72
34.72
34.72
34.72
34.72
34.72
34.72
34.72
34.72
34.72
34.72
34.72
34.72
34.72
34.72
34.72
34.72
34.72
34.72
34.72
34.72
34.72
34.72
34.72
34.72
34 |
69.00
71.00
71.00
72.00
72.40
72.40
72.40
70.80
70.30
70.00
70.00
70.00
70.00
70.00
70.00
70.00
70.00
70.00
70.00
70.00
70.00
70.00
70.00
70.00
70.00
70.00
70.00
70.00
70.00
70.00
70.00
70.00
70.00
70.00
70.00
70.00
70.00
70.00
70.00
70.00
70.00
70.00
70.00
70.00
70.00
70.00
70.00
70.00
70.00
70.00
70.00
70.00
70.00
70.00
70.00
70.00
70.00
70.00
70.00
70.00
70.00
70.00
70.00
70.00
70.00
70.00
70.00
70.00
70.00
70.00
70.00
70.00
70.00
70.00
70.00
70.00
70.00
70.00
70.00
70.00
70.00
70.00
70.00
70.00
70.00
70.00
70.00
70.00
70.00
70.00
70.00
70.00
70.00
70.00
70.00
70.00
70.00
70.00
70.00
70.00
70.00
70.00
70.00
70.00
70.00
70.00
70.00
70.00
70.00
70.00
70.00
70.00
70.00
70.00
70.00
70.00
70.00
70.00
70.00
70.00
70.00
70.00
70.00
70.00
70.00
70.00
70.00
70.00
70.00
70.00
70.00
70.00
70.00
70.00
70.00
70.00
70.00
70.00
70.00
70.00
70.00
70.00
70.00
70.00
70.00
70.00
70.00
70.00
70.00
70.00
70.00
70.00
70.00
70.00
70.00
70.00
70.00
70.00
70.00
70.00
70.00
70.00
70.00
70.00
70.00
70.00
70.00
70.00
70.00
70.00
70.00
70.00
70.00
70.00
70.00
70.00
70.00
70.00
70.00
70.00
70.00
70.00
70.00
70.00
70.00
70.00
70.00
70.00
70.00
70.00
70.00
70.00
70.00
70.00
70.00
70.00
70.00
70.00
70.00
70.00
70.00
70.00
70.00
70.00
70.00
70.00
70.00
70.00
70.00
70.00
70.00
70.00
70.00
70.00
70.00
70.00
70.00
70.00
70.00
70.00
70.00
70.00
70.00
70.00
70.00
70.00
70.00
70.00
70.00
70.00
70.00
70.00
70.00
70.00
70.00
70.00
70.00
70.00
70.00
70.00
70.00
70.00
70.00
70.00
70.00
70.00
70.00
70.00
70.00
70.00
70.00
70.00
70.00
70.00
70.00
70.00
70.00
70.00
70.00
70.00
70.00
70.00
70.00
70.00
70.00
70.00
70.00
70.00
70.00
70.00
70.00
70.00
70.00
70.00
70.00
70.00
70.00
70.00
70.00
70.00
70.00
70.00
70.00
70.00
70.00
70.00
70.00
70.00
70.00
70.00
70.00
70.00
70.00
70.00
70.00
70.00
70.00
70.00
70.00
70.00
70.00
70.00
70.00
70.00
70.00
70.00
70.00
70.00
70.00
70.00
70.00
70.00
70.00
70.00
70.00
70.00
70.00
70.00
70.00
70.00
70.00
70.00
70.00
70.00
70.00
70.00
70.00
70.00
70.00
70.00
70.00
70.00
70.00
70.00
70.00
70.00
70.00
70.00
70.00
70.00
70.000 | 16.30 14.90 14.90 14.90 14.90 14.90 14.90 15.50 15.50 15.50 15.50 15.50 15.50 15.50 15.50 15.50 15.20 15.00 15.00 | 86.8
86.7
86.4
86.6
86.6
86.5
86.7
86.6
86.7
86.6
86.7
86.6
86.6
86.6 | 19.41
19.23
19.25
20.25
20.25
20.29
20.02
18.91
19.36
18.93
18.94
19.28
19.04
18.74
20.15
18.74
18.74
20.15
18.75
18.76
18.95
18.76
19.40
12.77
19.05
21.93
19.29
19.29
19.29 | 12.45
12.64
12.85
12.64
12.85
12.84
13.15
12.53
12.45
12.53
12.46
12.44
12.40
12.43
12.44
12.43
12.44
12.43
12.40
12.41
12.35
12.37
12.37
12.37
12.37
12.41
12.41
12.41
 | 3.07
2.474
2.748
3.135
2.889
3.18
3.132
3.106
3.111
3.084
3.125
3.112
3.193
3.125
3.112
3.193
3.125
3.112
3.193
3.857
3.915
3.838
2.896
3.21
3.691
3.21
3.691 | 0.782
0.783
0.785
0.785
0.775
0.775
0.775
0.782
0.784
0.784
0.784
0.784
0.784
0.785
0.785
0.785
0.785
0.785
0.785
0.785
0.785
0.776
0.786
0.785
0.778
0.778
0.778
0.778
0.778
0.785
0.785
0.785
0.785
0.785
0.785
0.785
0.785
0.785
0.785
0.785
0.785
0.785
0.785
0.785
0.785
0.785
0.785
0.785
0.785
0.785
0.785
0.785
0.785
0.785
0.785
0.785
0.785
0.785
0.785
0.785
0.785
0.785
0.785
0.785
0.785
0.785
0.785
0.785
0.785
0.785
0.785
0.785
0.785
0.785
0.785
0.785
0.785
0.785
0.785
0.785
0.785
0.785
0.785
0.785
0.785
0.785
0.785
0.785
0.785
0.785
0.785
0.785
0.785
0.785
0.785
0.785
0.785
0.785
0.785
0.785
0.785
0.785
0.785
0.785
0.785
0.785
0.785
0.785
0.785
0.785
0.785
0.785
0.785
0.785
0.785
0.785
0.785
0.785
0.785
0.785
0.785
0.785
0.785
0.785
0.785
0.785
0.785
0.785
0.785
0.785
0.785
0.785
0.785
0.785
0.785
0.785
0.785
0.785
0.785
0.785
0.785
0.785
0.785
0.785
0.785
0.785
0.785
0.785
0.776
0.785
0.785
0.785
0.785
0.785
0.776
0.785
0.776
0.785
0.776
0.785
0.776
0.785
0.776
0.785
0.776
0.785
0.776
0.785
0.776
0.785
0.785
0.776
0.785
0.785
0.785
0.785
0.785
0.785
0.785
0.785
0.785
0.785
0.785
0.785
0.785
0.785
0.785
0.785
0.785
0.785
0.785
0.785
0.785
0.785
0.785
0.785
0.785
0.785
0.785
0.785
0.785
0.785
0.785
0.785
0.785
0.785
0.785
0.785
0.785
0.785
0.785
0.785
0.785
0.785
0.785
0.785
0.785
0.785
0.785
0.785
0.785
0.785
0.785
0.785
0.785
0.785
0.785
0.785
0.785
0.785
0.785
0.785
0.785
0.785
0.785
0.785
0.785
0.785
0.785
0.785
0.785
0.785
0.785
0.785
0.785
0.785
0.785
0.785
0.785
0.785
0.785
0.785
0.785
0.785
0.785
0.785
0.785
0.785
0.785
0.785
0.785
0.785
0.785
0.785
0.785
0.785
0.785
0.785
0.785
0.785
0.785
0.785
0.785
0.785
0.785
0.785
0.785
0.785
0.785
0.785
0.785
0.785
0.785
0.785
0.785
0.785
0.785
0.785
0.785
0.785
0.785
0.785
0.785
0.785
0.785
0.785
0.785
0.785
0.785
0.785
0.785
0.785
0.785
0.785
0.785
0.785
0.785
0.785
0.785
0.785
0.785
0.785
0.785
0.785
0.785
0.785
0.785
0.785
0.785
0.785
0.785
0.785
0.785
0.785
0.785
0.785
0.785
0.785
0.785
0.785
0.785
0.785
0.785
0.785
0.785
0.785
0.785
0.785
0.785
0.785
0.7850 | 2 1.3.2 7 1.1.3 8 1.1.4 8 1.1.1 8 1.1.1 8 1.1.1 9 1.0.1 1.1.1 1.1.2 1.1.2 1.1.2 1.1.3 1.1.1 5 1.1.2 1.1.1 1.1.1 5 1.1.2 1.1.1 1.1.1 5 1.1.2 1.1.1 1.1.1 5 1.1.2 1.1.1 1.1.1 5 1.1.2 1.1.1 1.1.1 5 1.1.2 1.1.2 1.1.1 5 1.1.1 5 1.1.1 1.1.2 1.1.1 1.1.2 1.1.1 1.1.2 1.1.1 1.1.1 1.1.1 1.1.1 1.1.1 1.1.1 1.1.1 | 30 10 30 10 30 10 30 10 30 10 30 10 30 10 30 10 30 10 30
 10 30 10 | .1 2 .3 1 .6 1 .7 1 .9 2 .1 2 .2 2 .2 2 .2 2 .2 2 .2 2 .2 2 .2 2 .1 2 .2 2 .2 2 .2 2 .2 2 .2 2 .2 .2 .2 .2 .3 .1 .3 .3 .3 .3 .3 .1

 | 5 | | | |

 |
 | | | | | | | | | | | |
 | | | | | |
 | | | | |
 | | |
| 06/22/10
06/23/10
06/23/10
06/23/10
06/29/10
06/29/10
07/07/10
07/07/10
07/07/10
07/13/10
07/14/10
07/14/10
07/14/10
07/14/10
07/14/10
07/15/10
07/12/10
07/22/10
07/22/10
07/22/10
07/22/10
07/22/10
07/22/10
07/22/10
07/22/10
07/23/10
0ptimized Isobari
07/20/10
0ptimized Isobari
07/21/10
0ptimized Isobari
07/21/10
0ptimized Isobari
07/21/10
0ptimized Isobari
07/21/10
0ptimized Isobari
07/21/10
0ptimized Isobari
07/21/10
0ptimized Isobari
07/21/10
0ptimized Isobari | 11:38 13972.2 12:32 13977.6 12:32 13977.6 12:32 1397.6 12:17 14042.2 12:17 14042.2 11:34 14073.6 11:34 14073.6 11:34 1419.9 10:47 14143.2 12:17 14252.1 12:17 14252.1 12:17 14252.1 12:10 1432.4 12:10 1432.4 12:10 1432.4 12:10 1432.4 12:20 14372.2 12:20 14372.4 12:30 14420.4 13:30 14492.0 12:30 14442.4 13:30 14492.4 13:30 14584.3 12:34 14584.4 13:48 14584.5 12:44 14560.6 12:47 14633.3 14:10 14657.3 14:10 14678.5

 | 72.5%
71.5%
71.6%
71.4%
71.4%
71.4%
71.4%
71.3%
71.9%
71.9%
71.9%
71.9%
71.9%
71.9%
71.9%
71.9%
71.9%
71.9%
71.9%
71.7%
72.0%
71.8%
72.0%
71.8%
71.3%
72.0%
71.3%
71.3% | ion Hydranautics ES 81.1% 14.8 81.0% 14.8 80.9% 14.8 80.9% 14.8 80.9% 14.8 80.9% 14.8 80.9% 14.8 80.9% 14.8 80.9% 14.8 81.1% 14.8 81.1% 14.8 80.6% 14.8 80.6% 14.8 80.7% 14.8 80.7% 14.8 80.7% 14.8 80.7% 14.8 80.7% 14.8 80.7% 14.8 80.7% 14.8 80.7% 14.8 80.7% 14.8 80.7% 14.8 80.7% 14.8 80.7% 14.8 80.7% 14.8 80.7% 14.8 80.7% 14.8 80.7% 14.8 80.7% 14.8 80.7% 14.8 <td>PA
 I Membr PA I Membr 8 17.74 8 17.74 8 17.74 8 18.72 1 18.44 5 18.51 6 18.20 1 18.45 5 18.52 6 18.620 1 18.62 5 18.00 6 18.000 6 18.000 5 18.000 5 18.001 5 18.002 5 18.003 1 18.13 1 18.13 1 18.13 1 18.13 1 18.01 5 18.00 5 18.01 6 18.57 7 1 8 18.57 7 1 8 18.265 1 18.265 1<!--</td--><td>anes
8.38
7.66
7.66
7.20
7.10
7.97
7.97
7.97
7.97
7.97
7.97
7.97
7.97
7.97
7.97
7.97
7.97
7.97
7.97
7.97
7.97
7.97
7.97
7.97
7.97
7.97
7.97
7.97
7.97
7.97
7.87
7.82
7.82
7.82
7.82
7.82
7.82
7.82
7.82
7.82
7.82
7.82
7.82
7.82
7.82
7.82
7.82
7.82
7.82
7.82
7.82
7.82
7.82
7.82
7.82
7.82
7.82
7.82
7.82
7.82
7.82
7.82
7.82
7.82
7.82
7.82
7.82
7.82
7.82
7.82
7.82
7.82
7.82
7.82
7.82
7.82
7.82
7.82
7.82
7.82
7.82
7.82
7.82
7.82
7.82
7.82
7.82
7.82
7.82
7.82
7.82
7.82
7.82
7.82
7.82
7.82
7.82
7.82
7.82
7.82
7.82
7.82
7.82
7.82
7.82
7.82
7.82
7.82
7.82
7.82
7.82
7.82
7.82
7.82
7.82
7.82
7.82
7.82
7.82
7.82
7.82
7.82
7.82
7.82
7.82
7.82
7.82
7.82
7.82
7.82
7.82
7.82
7.82
7.82
7.82
7.82
7.82
7.82
7.82
7.82
7.82
7.82
7.82
7.82
7.82
7.82
7.82
7.82
7.82
7.82
7.82
7.82
7.82
7.82
7.82
7.82
7.82
7.82
7.82
7.82
7.82
7.82
7.82
7.82
7.82
7.82
7.82
7.82
7.82
7.82
7.82
7.82
7.82
7.82
7.82
7.82
7.82
7.82
7.82
7.82
7.82
7.82
7.82
7.82
7.82
7.82
7.82
7.82
7.82
7.82
7.82
7.82
7.82
7.82
7.82
7.82
7.82
7.82
7.82
7.82
7.82
7.82
7.82
7.82
7.82
7.82
7.82
7.82
7.82
7.82
7.82
7.82
7.82
7.82
7.82
7.82
7.82
7.82
7.82
7.82
7.82
7.82
7.82
7.82
7.82
7.82
7.82
7.82
7.82
7.82
7.82
7.82
7.82
7.82
7.82
7.82
7.82
7.82
7.82
7.82
7.82
7.82
7.82
7.82
7.82
7.82
7.82
7.82
7.82
7.82
7.82
7.82
7.82
7.82
7.82
7.82
7.82
7.82
7.82
7.82
7.82
7.82
7.82
7.82
7.82
7.82
7.82
7.82
7.82
7.82
7.82
7.82
7.82
7.82
7.82
7.82
7.82
7.82
7.82
7.82
7.82
7.82
7.82
7.82
7.82
7.82
7.82
7.82
7.82
7.82
7.82
7.82
7.82
7.82
7.82
7.82
7.82
7.82
7.82
7.82
7.82
7.82
7.82
7.82
7.82
7.82
7.82
7.82
7.82
7.82
7.82
7.82
7.82
7.82
7.82
7.82
7.82
7.82
7.82
7.82
7.82
7.82
7.82
7.82
7.82
7.82
7.82
7.82
7.82
7.82
7.82
7.82
7.82
7.82
7.82
7.82
7.82
7.82
7.82
7.82</td><td>0.63
0.64
0.65
0.67
0.66
0.63
0.63
0.63
0.63
0.63
0.63
0.63</td><td>81.0
80.0
80.0
79.0
79.0
78.0
78.0
78.0
78.0
80.0
80.0
80.0
80</td><td>BA:
35.2
35.3
35.3
35.5
35.1
35.2
35.1
34.9
34.8
34.8
34.8
34.8
34.8
34.8
34.8
34.8
34.8
34.8
34.8
34.7
34.9
34.9
34.9
34.9
34.9
34.9
34.3
16 g
35.0
BAX
34.9</td><td>SELINE
30.1
30.2
30.2
30.1
30.1
30.1
30.1
30.2
30.2
30.2
30.2
30.2
30.2
30.2
30.2
30.2
30.2
30.3
30.2
30.3
30.2
30.2
30.2
30.2
30.2
30.2
30.2
30.2
30.2
30.2
30.2
30.2
30.2
30.2
30.2
30.2
30.2
30.2
30.2
30.2
30.2
30.2
30.2
30.2
30.2
30.2
30.2
30.2
30.2
30.2
30.2
30.2
30.2
30.2
30.2
30.2
30.2
30.2
30.2
30.2
30.2
30.2
30.2
30.2
30.2
30.2
30.2
30.2
30.2
30.2
30.2
30.2
30.2
30.2
30.2
30.2
30.2
30.2
30.2
30.2
30.2
30.2
30.2
30.2
30.2
30.2
30.2
30.2
30.2
30.2
30.2
30.2
30.2
30.2
30.2
30.2
30.2
30.2
30.2
30.2
30.2
30.2
30.2
30.2
30.2
30.2
30.2
30.2
30.2
30.2
30.2
30.2
30.2
30.2
30.2
30.2
30.2
30.2
30.2
30.2
30.2
30.2
30.2
30.2
30.2
30.2
30.2
30.2
30.2
30.2
30.2
30.2
30.2
30.2
30.2
30.2
30.2
30.2
30.2
30.2
30.2
30.2
30.2
30.2
30.2
30.2
30.2
30.2
30.2
30.2
30.2
30.2
30.2
30.2
30.2
30.2
30.2
30.2
30.2
30.2
30.2
30.2
30.2
30.2
30.2
30.2
30.2
30.2
30.2
30.2
30.2
30.2
30.2
30.2
30.2
30.2
30.2
30.2
30.2
30.2
30.2
30.2
30.2
30.2
30.2
30.2
30.2
30.2
30.2
30.2
30.2
30.2
30.2
30.2
30.2
30.2
30.2
30.2
30.2
30.2
30.2
30.2
30.2
30.2
30.2
30.2
30.2
30.2
30.2
30.2
30.2
30.2
30.2
30.2
30.2
30.2
30.2
30.2
30.2
30.2
30.2
30.2
30.2
30.2
30.2
30.2
30.2
30.2
30.2
30.2
30.2
30.2
30.2
30.2
30.2
30.2
30.3
30.3
30.3
30.3
30.3
30.3
30.3
30.3
30.3
30.3
30.3
30.3
30.3
30.3
30.3
30.3
30.3
30.3
30.3
30.3
30.3
30.3
30.3
30.3
30.3
30.3
30.3
30.3
30.3
30.3
30.3
30.3
30.3
30.3
30.3
30.3
30.3
30.3
30.3
30.3
30.3
30.3
30.3
30.3
30.3
30.3
30.3
30.3
30.3
30.3
30.3
30.3
30.3
30.3
30.3
30.3
30.3
30.3
30.3
30.3
30.3
30.3
30.3
30.3
30.3
30.3
30.3
30.3
30.3
30.3
30.3
30.3
30.3
30.3
30.3
30.3
30.3
30.3
30.3
30.3
30.3
30.3
30.3
30.3
30.3
30.3
30.3
30.3
30.3
30.3
30.3
30.3
30.3
30.3
30.3
30.3
30.3
30.3
30.3
30.3
30.3
30.3
30.3
30.3</td><td>29.3
29.4
29.5
29.2
29.3
29.2
29.2
29.2
29.2
29.2
29.2</td><td>25.0
25.1
25.0
24.8
24.9
24.7
24.8
24.9
24.7
24.8
24.7
24.5
25.0
25.0
25.0
25.0
25.0
25.0
25.0
25</td><td>178 192 188 200 190 200 190 200 200 211 200 211 181 199 180 191 181 199 180 199 180 199 180 199 180 199 180 199 180 199 180 199 180 199 180 199 180 199 180 199 180 199 180 199 180 199 180 199 180 199 180 199 180 199 180 199 181 199 181 199 181 199 181
199</td><td>154
154
165
169
177
188
177
188
177
188
177
188
160
160
160
155
155
155
155
155
155
155
155
155
15</td><td>180
190
192
202
203
198
183
185
184
182
182
182
182
182
182
182
182</td><td>7.1
7.0
7.0
7.0
7.0
7.1
7.1
7.0
7.1
7.1
7.0
7.1
7.0
7.1
7.0
5.9
5.5
5.5
5.5
5.5
5.5
5.5
5.5
5.5
5.5</td><td>88.2
88.3
88.3
88.4
88.3
88.4
88.2
88.2
88.2
88.0
88.0
88.0
88.0
88.4
88.2
88.3
88.4
88.3
88.4
88.3
88.4
88.3
88.4
88.3
88.4
88.3
88.4
88.3
88.4
88.3
88.4
88.3
88.4
88.3
88.4
88.3
88.4
88.3
88.4
88.3
88.4
88.3
88.4
88.3
88.4
88.3
88.4
88.3
88.4
88.3
88.4
88.4
88.5
88.4
88.5
88.4
88.5
88.4
88.5
88.4
88.5
88.4
88.5
88.4
88.5
88.5
88.4
88.5
88.5
88.5
88.4
88.5
88.4
88.5
88.5
88.5
88.5
88.5
88.5
88.5
88.5
88.5
88.5
88.5
88.4
88.5
88.4
88.5
88.4
88.5
88.4
88.5
88.5
88.4
88.5
88.4
88.5
88.4
88.5
88.4
88.5
88.4
88.5
88.5
88.5
88.4
88.5
88.5
88.5
88.5
88.5
88.5
88.5
88.5
88.5
88.5
88.5
88.5
88.5
88.5
88.5
88.5
88.5
88.5
88.5
88.5
88.5
88.5
88.5
88.5
88.5
88.5
88.5
88.5
88.5
88.5
88.5
88.5
88.5
88.5
88.5
88.5
88.5
88.5
88.5
88.5
88.5
88.5
88.5
88.5
88.5
88.5
88.5
88.5
88.5
88.5
88.5
88.5
88.5
88.5
88.5
88.5
88.5
88.5
88.5
88.5
88.5
88.5
88.5
88.5
88.5
88.5
88.5
88.5
88.5
88.5
88.5
88.5
88.5
88.5
88.5
88.5
88.5
88.5
88.5
88.5
88.5
88.5
88.5
88.5
88.5
88.5
88.5
88.5
88.5
88.5
88.5
88.5
88.5
88.5
88.5
88.5
88.5
88.5
88.5
88.5
88.5
88.5
88.5
88.5
88.5
88.5
88.5
88.5
88.5
88.5
88.5
88.5
88.5
88.5
88.5
88.5
88.5
88.5
88.5
88.5
88.5
88.5
88.5
88.5
88.5
88.5
88.5
88.5
88.5
88.5
88.5
88.5
88.5
88.5
88.5
88.5
88.5
88.5
88.5
88.5
88.5
88.5
88.5
88.5
88.5
88.5
88.5
88.5
88.5
88.5
88.5
88.5
88.5
88.5
88.5
88.5
88.5
88.5
88.5
88.5
88.5
88.5
88.5
88.5
88.5
88.5
88.5
88.5
88.5
88.5
88.5
88.5
88.5
88.5
88.5
88.5
88.5
88.5
88.5
88.5
88.5
88.5
88.5
88.5
88.5
88.5
88.5
88.5
88.5
88.5
88.5
88.5
88.5
88.5
88.5
88.5
88.5
88.5
88.5
88.5
88.5
88.5
88.5
88.5
88.5
88.5
88.5
88.5
88.5
88.5
88.5
88.5
88.5
88.5
88.5
88.5
88.5
88.5
88.5
88.5
88.5
88.5
88.5
88.5
88.5
88.5
88.5
88.5
88.5
88.5
88.5
88.5
88.5
88.5
88.5</td><td>20.21
20.24
20.54
20.50
20.42
20.25
20.22
20.23
20.84
20.25
20.22
20.23
20.84
20.25
20.22
20.23
20.84
20.71
20.53
20.77
20.63
20.77
20.63
20.30
20.27
20.63
20.30
20.30
20.30
20.30
20.30
20.30
20.30
20.30
20.30
20.30
20.30
20.30
20.30
20.30
20.30
20.30
20.30
20.30
20.30
20.30
20.30
20.30
20.30
20.30
20.30
20.30
20.30
20.30
20.30
20.30
20.30
20.30
20.30
20.30
20.30
20.30
20.30
20.30
20.30
20.30
20.30
20.30
20.30
20.30
20.30
20.30
20.30
20.30
20.30
20.30
20.30
20.30
20.30
20.30
20.30
20.30
20.30
20.30
20.30
20.30
20.30
20.30
20.30
20.30
20.30
20.30
20.30
20.30
20.30
20.30
20.30
20.30
20.30
20.30
20.30
20.30
20.30
20.30
20.30
20.30
20.30
20.30
20.30
20.30
20.30
20.30
20.30
20.30
20.30
20.30
20.30
20.30
20.30
20.30
20.30
20.30
20.30
20.30
20.30
20.30
20.30
20.30
20.30
20.30
20.30
20.30
20.30
20.30
20.30
20.30
20.30
20.30
20.30
20.30
20.30
20.30
20.30
20.30
20.30
20.30
20.30
20.30
20.30
20.30
20.30
20.30
20.30
20.30
20.30
20.30
20.30
20.30
20.30
20.30
20.30
20.30
20.30
20.30
20.30
20.30
20.30
20.30
20.30
20.30
20.30
20.30
20.30
20.30
20.30
20.30
20.30
20.30
20.30
20.30
20.30
20.30
20.30
20.30
20.30
20.30
20.30
20.30
20.30
20.30
20.30
20.30
20.30
20.30
20.30
20.30
20.30
20.30
20.30
20.30
20.30
20.30
20.30
20.30
20.30
20.30
20.30
20.30
20.30
20.30
20.30
20.30
20.30
20.30
20.30
20.30
20.30
20.30
20.30
20.30
20.30
20.30
20.30
20.30
20.30
20.30
20.30
20.30
20.30
20.30
20.30
20.30
20.30
20.30
20.30
20.30
20.30
20.30
20.30
20.30
20.30
20.30
20.30
20.30
20.30
20.30
20.30
20.30
20.30
20.30
20.30
20.30
20.30
20.30
20.30
20.30
20.30
20.30
20.30
20.30
20.30
20.30
20.30
20.30
20.30
20.30
20.30
20.30
20.30
20.30
20.30
20.30
20.30
20.30
20.30
20.30
20.30
20.30
20.30
20.30
20.30
20.30
20.30
20.30
20.30
20.30
20.30
20.30
20.30
20.30
20.30
20.30
20.30
20.30
20.30
20.30
20.30
20.30
20.30
20.30
20.30
20.30
20.30
20.30
20.30
20.30
20.30
20.30
20.30
20.30
20.30
20.30
20.30
20.30
20.30
20.30
20.30
20.30
20.30
20.30
20.30
20.30
20.30
20.30
20.30
20.30
20.30
20.30
20.30
20.30
20.30
20.30
20.30
20.30
20.30
20.30
20.30
20.30
20.30
20.30
20.30</td><td>32.94
34.50
34.27
34.48
34.63
34.72
34.48
34.63
34.92
35.34
35.53
33.95
34.30
34.92
34.00
34.16
34.10
33.72
23.76
29.22
34.31
34.80</td><td>69.00 71.00 71.70 71.90 72.00 72.00 70.80 70.80 70.00 70.00 70.00 70.00 70.00 70.00 70.00 70.00 70.00 70.00 70.00 70.00 70.00 70.50 72.20 71.00 71.00 71.00 71.00</td><td>16.30 14.90 14.90 14.90 14.90 14.90 14.90 14.90 14.90 14.90 14.90 14.90 14.90 14.90 14.90 14.90 15.50 15.50 15.50 15.50 15.50 15.20 15.30 15.20 15.30 12.20 13.80 12.20 15.00 15.00 15.00</td><td>86.8
86.7
86.4
86.6
86.6
86.7
86.9
86.9
86.9
86.6
86.7
86.6
86.6
86.5
86.6
86.5
86.5
86.5
86.5</td><td>19.41
19.23
19.25
20.25
20.25
19.94
20.02
18.91
19.36
18.90
19.28
19.04
18.74
18.74
18.74
20.15
18.893
18.59
18.95
18.876
19.40
</td><td>12.45
12.64
12.85
12.64
13.12
13.15
13.03
12.45
12.53
12.46
12.44
12.40
12.43
12.44
12.40
12.43
12.40
12.43
12.40
12.37
12.41
12.39
12.37
12.41
12.37
12.41
12.37</td><td>3.07
2.474
2.748
3.135
2.889
3.18
3.132
3.106
3.111
3.084
3.125
3.112
3.193
3.125
3.112
3.193
3.125
3.112
3.193
3.857
3.915
3.838
2.896
3.21
3.691
3.21
3.691</td><td>0.782
0.783
0.783
0.778
0.778
0.778
0.778
0.778
0.778
0.782
0.784
0.784
0.784
0.784
0.784
0.784
0.784
0.785
0.785
0.785
0.775
0.775
0.775
0.775
0.775</td><td>2 1.3.2 7 1.1.3 8 1.1.4 8 1.1.1 8 1.1.1 8 1.1.1 9 1.0.1 1.1.1 1.1.2 1.1.2 1.1.2 1.1.3 1.1.1 5 1.1.2 1.1.1 1.1.1 5 1.1.2 1.1.1 1.1.1 5 1.1.2 1.1.1 1.1.1 5 1.1.2 1.1.1 1.1.1 5 1.1.2 1.1.1 1.1.1 5 1.1.2 1.1.2 1.1.1 5
 1.1.1 5 1.1.1 1.1.2 1.1.1 1.1.2 1.1.1 1.1.2 1.1.1 1.1.1 1.1.1 1.1.1 1.1.1 1.1.1 1.1.1</td><td>30 10 30 10 30 10 30 10 30 10 30 10 30 10 30 10 30 10 30 10 30 10 30 10 30 10 30 10 30 10 30 10 30 10 30 10 40 10 40 10 40 10 40 10 40 10 40 10 40 10 40 10 40 10 40 12 40 12</td><td>.1 2 .3 1 .6 1 .7 1 .9 2 .1 2 .2 2 .2 2 .1 2 .2 2 .1 2 .1 2 .1 2 .1 2 .2 2 .2 2 .2 2 .2 2 .2 2 .2 2 .2 .2 .3 .1 .3 .3 .3 .1 .3 .1 .3 .1 .3 .1 .2 .1</td><td>5</td></td>

 | PA I Membr PA I Membr 8 17.74 8 17.74 8 17.74 8 18.72 1 18.44 5 18.51 6 18.20 1 18.45 5 18.52 6 18.620 1 18.62 5 18.00 6 18.000 6 18.000 5 18.000 5 18.001 5 18.002 5 18.003 1 18.13 1 18.13 1 18.13 1 18.13 1 18.01 5 18.00 5 18.01 6 18.57 7 1 8 18.57 7 1 8 18.265 1 18.265 1 </td <td>anes
8.38
7.66
7.66
7.20
7.10
7.97
7.97
7.97
7.97
7.97
7.97
7.97
7.97
7.97
7.97
7.97
7.97
7.97
7.97
7.97
7.97
7.97
7.97
7.97
7.97
7.97
7.97
7.97
7.97
7.97
7.87
7.82
7.82
7.82
7.82
7.82
7.82
7.82
7.82
7.82
7.82
7.82
7.82
7.82
7.82
7.82
7.82
7.82
7.82
7.82
7.82
7.82
7.82
7.82
7.82
7.82
7.82
7.82
7.82
7.82
7.82
7.82
7.82
7.82
7.82
7.82
7.82
7.82
7.82
7.82
7.82
7.82
7.82
7.82
7.82
7.82
7.82
7.82
7.82
7.82
7.82
7.82
7.82
7.82
7.82
7.82
7.82
7.82
7.82
7.82
7.82
7.82
7.82
7.82
7.82
7.82
7.82
7.82
7.82
7.82
7.82
7.82
7.82
7.82
7.82
7.82
7.82
7.82
7.82
7.82
7.82
7.82
7.82
7.82
7.82
7.82
7.82
7.82
7.82
7.82
7.82
7.82
7.82
7.82
7.82
7.82
7.82
7.82
7.82
7.82
7.82
7.82
7.82
7.82
7.82
7.82
7.82
7.82
7.82
7.82
7.82
7.82
7.82
7.82
7.82
7.82
7.82
7.82
7.82
7.82
7.82
7.82
7.82
7.82
7.82
7.82
7.82
7.82
7.82
7.82
7.82
7.82
7.82
7.82
7.82
7.82
7.82
7.82
7.82
7.82
7.82
7.82
7.82
7.82
7.82
7.82
7.82
7.82
7.82
7.82
7.82
7.82
7.82
7.82
7.82
7.82
7.82
7.82
7.82
7.82
7.82
7.82
7.82
7.82
7.82
7.82
7.82
7.82
7.82
7.82
7.82
7.82
7.82
7.82
7.82
7.82
7.82
7.82
7.82
7.82
7.82
7.82
7.82
7.82
7.82
7.82
7.82
7.82
7.82
7.82
7.82
7.82
7.82
7.82
7.82
7.82
7.82
7.82
7.82
7.82
7.82
7.82
7.82
7.82
7.82
7.82
7.82
7.82
7.82
7.82
7.82
7.82
7.82
7.82
7.82
7.82
7.82
7.82
7.82
7.82
7.82
7.82
7.82
7.82
7.82
7.82
7.82
7.82
7.82
7.82
7.82
7.82
7.82
7.82
7.82
7.82
7.82
7.82
7.82
7.82
7.82
7.82
7.82
7.82
7.82
7.82
7.82
7.82
7.82
7.82
7.82
7.82
7.82
7.82
7.82
7.82
7.82
7.82
7.82
7.82
7.82
7.82
7.82
7.82
7.82
7.82
7.82
7.82
7.82
7.82
7.82
7.82
7.82
7.82
7.82
7.82
7.82
7.82
7.82
7.82
7.82
7.82
7.82
7.82
7.82
7.82
7.82
7.82
7.82
7.82
7.82
7.82
7.82
7.82
7.82
7.82
7.82
7.82
7.82
7.82
7.82
7.82
7.82
7.82
7.82
7.82
7.82
7.82
7.82
7.82</td> <td>0.63
0.64
0.65
0.67
0.66
0.63
0.63
0.63
0.63
0.63
0.63
0.63</td> <td>81.0
80.0
80.0
79.0
79.0
78.0
78.0
78.0
78.0
80.0
80.0
80.0
80</td>
<td>BA:
35.2
35.3
35.3
35.5
35.1
35.2
35.1
34.9
34.8
34.8
34.8
34.8
34.8
34.8
34.8
34.8
34.8
34.8
34.8
34.7
34.9
34.9
34.9
34.9
34.9
34.9
34.3
16 g
35.0
BAX
34.9</td> <td>SELINE
30.1
30.2
30.2
30.1
30.1
30.1
30.1
30.2
30.2
30.2
30.2
30.2
30.2
30.2
30.2
30.2
30.2
30.3
30.2
30.3
30.2
30.2
30.2
30.2
30.2
30.2
30.2
30.2
30.2
30.2
30.2
30.2
30.2
30.2
30.2
30.2
30.2
30.2
30.2
30.2
30.2
30.2
30.2
30.2
30.2
30.2
30.2
30.2
30.2
30.2
30.2
30.2
30.2
30.2
30.2
30.2
30.2
30.2
30.2
30.2
30.2
30.2
30.2
30.2
30.2
30.2
30.2
30.2
30.2
30.2
30.2
30.2
30.2
30.2
30.2
30.2
30.2
30.2
30.2
30.2
30.2
30.2
30.2
30.2
30.2
30.2
30.2
30.2
30.2
30.2
30.2
30.2
30.2
30.2
30.2
30.2
30.2
30.2
30.2
30.2
30.2
30.2
30.2
30.2
30.2
30.2
30.2
30.2
30.2
30.2
30.2
30.2
30.2
30.2
30.2
30.2
30.2
30.2
30.2
30.2
30.2
30.2
30.2
30.2
30.2
30.2
30.2
30.2
30.2
30.2
30.2
30.2
30.2
30.2
30.2
30.2
30.2
30.2
30.2
30.2
30.2
30.2
30.2
30.2
30.2
30.2
30.2
30.2
30.2
30.2
30.2
30.2
30.2
30.2
30.2
30.2
30.2
30.2
30.2
30.2
30.2
30.2
30.2
30.2
30.2
30.2
30.2
30.2
30.2
30.2
30.2
30.2
30.2
30.2
30.2
30.2
30.2
30.2
30.2
30.2
30.2
30.2
30.2
30.2
30.2
30.2
30.2
30.2
30.2
30.2
30.2
30.2
30.2
30.2
30.2
30.2
30.2
30.2
30.2
30.2
30.2
30.2
30.2
30.2
30.2
30.2
30.2
30.2
30.2
30.2
30.2
30.2
30.2
30.2
30.2
30.2
30.2
30.2
30.2
30.2
30.2
30.2
30.2
30.2
30.2
30.2
30.2
30.2
30.2
30.2
30.2
30.2
30.2
30.2
30.2
30.2
30.3
30.3
30.3
30.3
30.3
30.3
30.3
30.3
30.3
30.3
30.3
30.3
30.3
30.3
30.3
30.3
30.3
30.3
30.3
30.3
30.3
30.3
30.3
30.3
30.3
30.3
30.3
30.3
30.3
30.3
30.3
30.3
30.3
30.3
30.3
30.3
30.3
30.3
30.3
30.3
30.3
30.3
30.3
30.3
30.3
30.3
30.3
30.3
30.3
30.3
30.3
30.3
30.3
30.3
30.3
30.3
30.3
30.3
30.3
30.3
30.3
30.3
30.3
30.3
30.3
30.3
30.3
30.3
30.3
30.3
30.3
30.3
30.3
30.3
30.3
30.3
30.3
30.3
30.3
30.3
30.3
30.3
30.3
30.3
30.3
30.3
30.3
30.3
30.3
30.3
30.3
30.3
30.3
30.3
30.3
30.3
30.3
30.3
30.3
30.3
30.3
30.3
30.3
30.3</td> <td>29.3
29.4
29.5
29.2
29.3
29.2
29.2
29.2
29.2
29.2
29.2</td> <td>25.0
25.1
25.0
24.8
24.9
24.7
24.8
24.9
24.7
24.8
24.7
24.5
25.0
25.0
25.0
25.0
25.0
25.0
25.0
25</td> <td>178 192 188 200 190 200 190 200 200 211 200 211 181 199 180 191 181 199 180 199 180 199 180 199 180 199 180 199 180 199 180 199 180 199 180 199 180 199 180 199 180 199 180 199 180 199 180 199 180 199 180 199 180 199 180 199 181 199 181 199 181 199 181 199</td> <td>154
154
165
169
177
188
177
188
177
188
177
188
160
160
160
155
155
155
155
155
155
155
155
155
15</td> <td>180
190
192
202
203
198
183
185
184
182
182
182
182
182
182
182
182</td> <td>7.1
7.0
7.0
7.0
7.0
7.1
7.1
7.0
7.1
7.1
7.0
7.1
7.0
7.1
7.0
5.9
5.5
5.5
5.5
5.5
5.5
5.5
5.5
5.5
5.5</td> <td>88.2
88.3
88.3
88.4
88.3
88.4
88.2
88.2
88.2
88.0
88.0
88.0
88.0
88.4
88.2
88.3
88.4
88.3
88.4
88.3
88.4
88.3
88.4
88.3
88.4
88.3
88.4
88.3
88.4
88.3
88.4
88.3
88.4
88.3
88.4
88.3
88.4
88.3
88.4
88.3
88.4
88.3
88.4
88.3
88.4
88.3
88.4
88.3
88.4
88.3
88.4
88.4
88.5
88.4
88.5
88.4
88.5
88.4
88.5
88.4
88.5
88.4
88.5
88.4
88.5
88.5
88.4
88.5
88.5
88.5
88.4
88.5
88.4
88.5
88.5
88.5
88.5
88.5
88.5
88.5
88.5
88.5
88.5
88.5
88.4
88.5
88.4
88.5
88.4
88.5
88.4
88.5
88.5
88.4
88.5
88.4
88.5
88.4
88.5
88.4
88.5
88.4
88.5
88.5
88.5
88.4
88.5
88.5
88.5
88.5
88.5
88.5
88.5
88.5
88.5
88.5
88.5
88.5
88.5
88.5
88.5
88.5
88.5
88.5
88.5
88.5
88.5
88.5
88.5
88.5
88.5
88.5
88.5
88.5
88.5
88.5
88.5
88.5
88.5
88.5
88.5
88.5
88.5
88.5
88.5
88.5
88.5
88.5
88.5
88.5
88.5
88.5
88.5
88.5
88.5
88.5
88.5
88.5
88.5
88.5
88.5
88.5
88.5
88.5
88.5
88.5
88.5
88.5
88.5
88.5
88.5
88.5
88.5
88.5
88.5
88.5
88.5
88.5
88.5
88.5
88.5
88.5
88.5
88.5
88.5
88.5
88.5
88.5
88.5
88.5
88.5
88.5
88.5
88.5
88.5
88.5
88.5
88.5
88.5
88.5
88.5
88.5
88.5
88.5
88.5
88.5
88.5
88.5
88.5
88.5
88.5
88.5
88.5
88.5
88.5
88.5
88.5
88.5
88.5
88.5
88.5
88.5
88.5
88.5
88.5
88.5
88.5
88.5
88.5
88.5
88.5
88.5
88.5
88.5
88.5
88.5
88.5
88.5
88.5
88.5
88.5
88.5
88.5
88.5
88.5
88.5
88.5
88.5
88.5
88.5
88.5
88.5
88.5
88.5
88.5
88.5
88.5
88.5
88.5
88.5
88.5
88.5
88.5
88.5
88.5
88.5
88.5
88.5
88.5
88.5
88.5
88.5
88.5
88.5
88.5
88.5
88.5
88.5
88.5
88.5
88.5
88.5
88.5
88.5
88.5
88.5
88.5
88.5
88.5
88.5
88.5
88.5
88.5
88.5
88.5
88.5
88.5
88.5
88.5
88.5
88.5
88.5
88.5
88.5
88.5
88.5
88.5
88.5
88.5
88.5
88.5
88.5
88.5
88.5
88.5
88.5
88.5
88.5
88.5
88.5
88.5
88.5
88.5
88.5
88.5
88.5
88.5
88.5
88.5
88.5
88.5
88.5
88.5
88.5
88.5
88.5
88.5
88.5
88.5
88.5
88.5</td>
<td>20.21
20.24
20.54
20.50
20.42
20.25
20.22
20.23
20.84
20.25
20.22
20.23
20.84
20.25
20.22
20.23
20.84
20.71
20.53
20.77
20.63
20.77
20.63
20.30
20.27
20.63
20.30
20.30
20.30
20.30
20.30
20.30
20.30
20.30
20.30
20.30
20.30
20.30
20.30
20.30
20.30
20.30
20.30
20.30
20.30
20.30
20.30
20.30
20.30
20.30
20.30
20.30
20.30
20.30
20.30
20.30
20.30
20.30
20.30
20.30
20.30
20.30
20.30
20.30
20.30
20.30
20.30
20.30
20.30
20.30
20.30
20.30
20.30
20.30
20.30
20.30
20.30
20.30
20.30
20.30
20.30
20.30
20.30
20.30
20.30
20.30
20.30
20.30
20.30
20.30
20.30
20.30
20.30
20.30
20.30
20.30
20.30
20.30
20.30
20.30
20.30
20.30
20.30
20.30
20.30
20.30
20.30
20.30
20.30
20.30
20.30
20.30
20.30
20.30
20.30
20.30
20.30
20.30
20.30
20.30
20.30
20.30
20.30
20.30
20.30
20.30
20.30
20.30
20.30
20.30
20.30
20.30
20.30
20.30
20.30
20.30
20.30
20.30
20.30
20.30
20.30
20.30
20.30
20.30
20.30
20.30
20.30
20.30
20.30
20.30
20.30
20.30
20.30
20.30
20.30
20.30
20.30
20.30
20.30
20.30
20.30
20.30
20.30
20.30
20.30
20.30
20.30
20.30
20.30
20.30
20.30
20.30
20.30
20.30
20.30
20.30
20.30
20.30
20.30
20.30
20.30
20.30
20.30
20.30
20.30
20.30
20.30
20.30
20.30
20.30
20.30
20.30
20.30
20.30
20.30
20.30
20.30
20.30
20.30
20.30
20.30
20.30
20.30
20.30
20.30
20.30
20.30
20.30
20.30
20.30
20.30
20.30
20.30
20.30
20.30
20.30
20.30
20.30
20.30
20.30
20.30
20.30
20.30
20.30
20.30
20.30
20.30
20.30
20.30
20.30
20.30
20.30
20.30
20.30
20.30
20.30
20.30
20.30
20.30
20.30
20.30
20.30
20.30
20.30
20.30
20.30
20.30
20.30
20.30
20.30
20.30
20.30
20.30
20.30
20.30
20.30
20.30
20.30
20.30
20.30
20.30
20.30
20.30
20.30
20.30
20.30
20.30
20.30
20.30
20.30
20.30
20.30
20.30
20.30
20.30
20.30
20.30
20.30
20.30
20.30
20.30
20.30
20.30
20.30
20.30
20.30
20.30
20.30
20.30
20.30
20.30
20.30
20.30
20.30
20.30
20.30
20.30
20.30
20.30
20.30
20.30
20.30
20.30
20.30
20.30
20.30
20.30
20.30
20.30
20.30
20.30
20.30
20.30
20.30
20.30
20.30
20.30
20.30
20.30
20.30
20.30
20.30
20.30
20.30
20.30
20.30
20.30
20.30
20.30
20.30
20.30
20.30
20.30
20.30
20.30
20.30
20.30
20.30
20.30
20.30
20.30</td> <td>32.94
34.50
34.27
34.48
34.63
34.72
34.48
34.63
34.92
35.34
35.53
33.95
34.30
34.92
34.00
34.16
34.10
33.72
23.76
29.22
34.31
34.80</td> <td>69.00 71.00 71.70 71.90 72.00 72.00 70.80 70.80 70.00 70.00 70.00 70.00 70.00 70.00 70.00 70.00 70.00 70.00 70.00 70.00 70.00 70.50 72.20 71.00 71.00 71.00 71.00</td> <td>16.30 14.90 14.90 14.90 14.90 14.90 14.90 14.90 14.90 14.90 14.90 14.90 14.90 14.90 14.90 14.90 15.50 15.50 15.50 15.50 15.50 15.20 15.30 15.20 15.30 12.20 13.80 12.20 15.00 15.00 15.00</td> <td>86.8
86.7
86.4
86.6
86.6
86.7
86.9
86.9
86.9
86.6
86.7
86.6
86.6
86.5
86.6
86.5
86.5
86.5
86.5</td> <td>19.41
19.23
19.25
20.25
20.25
19.94
20.02
18.91
19.36
18.90
19.28
19.04
18.74
18.74
18.74
20.15
18.893
18.59
18.95
18.876
19.40
</td> <td>12.45
12.64
12.85
12.64
13.12
13.15
13.03
12.45
12.53
12.46
12.44
12.40
12.43
12.44
12.40
12.43
12.40
12.43
12.40
12.37
12.41
12.39
12.37
12.41
12.37
12.41
12.37</td> <td>3.07
2.474
2.748
3.135
2.889
3.18
3.132
3.106
3.111
3.084
3.125
3.112
3.193
3.125
3.112
3.193
3.125
3.112
3.193
3.857
3.915
3.838
2.896
3.21
3.691
3.21
3.691</td> <td>0.782
0.783
0.783
0.778
0.778
0.778
0.778
0.778
0.778
0.782
0.784
0.784
0.784
0.784
0.784
0.784
0.784
0.785
0.785
0.785
0.775
0.775
0.775
0.775
0.775</td> <td>2 1.3.2 7 1.1.3 8 1.1.4 8 1.1.1 8 1.1.1 8 1.1.1 9 1.0.1 1.1.1 1.1.2 1.1.2 1.1.2 1.1.3 1.1.1 5 1.1.2 1.1.1 1.1.1 5 1.1.2 1.1.1 1.1.1 5 1.1.2 1.1.1 1.1.1 5 1.1.2 1.1.1 1.1.1 5 1.1.2 1.1.1 1.1.1 5 1.1.2 1.1.2 1.1.1 5 1.1.1 5 1.1.1 1.1.2 1.1.1 1.1.2 1.1.1 1.1.2 1.1.1 1.1.1 1.1.1 1.1.1 1.1.1 1.1.1 1.1.1</td> <td>30 10 30 10 30 10 30 10 30 10 30 10 30 10 30 10 30 10 30 10 30 10 30 10 30 10 30 10 30 10 30 10 30 10 30 10 40 10 40 10 40 10 40 10 40 10 40 10 40 10 40 10 40 10 40 12 40 12</td> <td>.1 2 .3 1 .6 1 .7 1 .9 2 .1 2 .2 2 .2 2 .1 2 .2 2 .1 2 .1 2 .1 2 .1 2 .2 2 .2 2 .2 2 .2 2 .2 2 .2 2 .2 .2 .3 .1 .3 .3 .3 .1 .3 .1 .3 .1 .3 .1 .2 .1</td> <td>5</td>
 | anes
8.38
7.66
7.66
7.20
7.10
7.97
7.97
7.97
7.97
7.97
7.97
7.97
7.97
7.97
7.97
7.97
7.97
7.97
7.97
7.97
7.97
7.97
7.97
7.97
7.97
7.97
7.97
7.97
7.97
7.97
7.87
7.82
7.82
7.82
7.82
7.82
7.82
7.82
7.82
7.82
7.82
7.82
7.82
7.82
7.82
7.82
7.82
7.82
7.82
7.82
7.82
7.82
7.82
7.82
7.82
7.82
7.82
7.82
7.82
7.82
7.82
7.82
7.82
7.82
7.82
7.82
7.82
7.82
7.82
7.82
7.82
7.82
7.82
7.82
7.82
7.82
7.82
7.82
7.82
7.82
7.82
7.82
7.82
7.82
7.82
7.82
7.82
7.82
7.82
7.82
7.82
7.82
7.82
7.82
7.82
7.82
7.82
7.82
7.82
7.82
7.82
7.82
7.82
7.82
7.82
7.82
7.82
7.82
7.82
7.82
7.82
7.82
7.82
7.82
7.82
7.82
7.82
7.82
7.82
7.82
7.82
7.82
7.82
7.82
7.82
7.82
7.82
7.82
7.82
7.82
7.82
7.82
7.82
7.82
7.82
7.82
7.82
7.82
7.82
7.82
7.82
7.82
7.82
7.82
7.82
7.82
7.82
7.82
7.82
7.82
7.82
7.82
7.82
7.82
7.82
7.82
7.82
7.82
7.82
7.82
7.82
7.82
7.82
7.82
7.82
7.82
7.82
7.82
7.82
7.82
7.82
7.82
7.82
7.82
7.82
7.82
7.82
7.82
7.82
7.82
7.82
7.82
7.82
7.82
7.82
7.82
7.82
7.82
7.82
7.82
7.82
7.82
7.82
7.82
7.82
7.82
7.82
7.82
7.82
7.82
7.82
7.82
7.82
7.82
7.82
7.82
7.82
7.82
7.82
7.82
7.82
7.82
7.82
7.82
7.82
7.82
7.82
7.82
7.82
7.82
7.82
7.82
7.82
7.82
7.82
7.82
7.82
7.82
7.82
7.82
7.82
7.82
7.82
7.82
7.82
7.82
7.82
7.82
7.82
7.82
7.82
7.82
7.82
7.82
7.82
7.82
7.82
7.82
7.82
7.82
7.82
7.82
7.82
7.82
7.82
7.82
7.82
7.82
7.82
7.82
7.82
7.82
7.82
7.82
7.82
7.82
7.82
7.82
7.82
7.82
7.82
7.82
7.82
7.82
7.82
7.82
7.82
7.82
7.82
7.82
7.82
7.82
7.82
7.82
7.82
7.82
7.82
7.82
7.82
7.82
7.82
7.82
7.82
7.82
7.82
7.82
7.82
7.82
7.82
7.82
7.82
7.82
7.82
7.82
7.82
7.82
7.82
7.82
7.82
7.82
7.82
7.82
7.82
7.82
7.82
7.82
7.82
7.82
7.82
7.82
7.82
7.82
7.82
7.82
7.82
7.82
7.82
7.82
7.82
7.82
7.82
7.82
7.82
7.82
7.82
7.82
7.82
7.82
7.82
7.82 | 0.63
0.64
0.65
0.67
0.66
0.63
0.63
0.63
0.63
0.63
0.63
0.63 | 81.0
80.0
80.0
79.0
79.0
78.0
78.0
78.0
78.0
80.0
80.0
80.0
80 | BA:
35.2
35.3
35.3
35.5
35.1
35.2
35.1
34.9
34.8
34.8
34.8
34.8
34.8
34.8
34.8
34.8
34.8
34.8
34.8
34.7
34.9
34.9
34.9
34.9
34.9
34.9
34.3
16 g
35.0
BAX
34.9 |
SELINE
30.1
30.2
30.2
30.1
30.1
30.1
30.1
30.2
30.2
30.2
30.2
30.2
30.2
30.2
30.2
30.2
30.2
30.3
30.2
30.3
30.2
30.2
30.2
30.2
30.2
30.2
30.2
30.2
30.2
30.2
30.2
30.2
30.2
30.2
30.2
30.2
30.2
30.2
30.2
30.2
30.2
30.2
30.2
30.2
30.2
30.2
30.2
30.2
30.2
30.2
30.2
30.2
30.2
30.2
30.2
30.2
30.2
30.2
30.2
30.2
30.2
30.2
30.2
30.2
30.2
30.2
30.2
30.2
30.2
30.2
30.2
30.2
30.2
30.2
30.2
30.2
30.2
30.2
30.2
30.2
30.2
30.2
30.2
30.2
30.2
30.2
30.2
30.2
30.2
30.2
30.2
30.2
30.2
30.2
30.2
30.2
30.2
30.2
30.2
30.2
30.2
30.2
30.2
30.2
30.2
30.2
30.2
30.2
30.2
30.2
30.2
30.2
30.2
30.2
30.2
30.2
30.2
30.2
30.2
30.2
30.2
30.2
30.2
30.2
30.2
30.2
30.2
30.2
30.2
30.2
30.2
30.2
30.2
30.2
30.2
30.2
30.2
30.2
30.2
30.2
30.2
30.2
30.2
30.2
30.2
30.2
30.2
30.2
30.2
30.2
30.2
30.2
30.2
30.2
30.2
30.2
30.2
30.2
30.2
30.2
30.2
30.2
30.2
30.2
30.2
30.2
30.2
30.2
30.2
30.2
30.2
30.2
30.2
30.2
30.2
30.2
30.2
30.2
30.2
30.2
30.2
30.2
30.2
30.2
30.2
30.2
30.2
30.2
30.2
30.2
30.2
30.2
30.2
30.2
30.2
30.2
30.2
30.2
30.2
30.2
30.2
30.2
30.2
30.2
30.2
30.2
30.2
30.2
30.2
30.2
30.2
30.2
30.2
30.2
30.2
30.2
30.2
30.2
30.2
30.2
30.2
30.2
30.2
30.2
30.2
30.2
30.2
30.2
30.2
30.2
30.2
30.2
30.2
30.2
30.2
30.2
30.3
30.3
30.3
30.3
30.3
30.3
30.3
30.3
30.3
30.3
30.3
30.3
30.3
30.3
30.3
30.3
30.3
30.3
30.3
30.3
30.3
30.3
30.3
30.3
30.3
30.3
30.3
30.3
30.3
30.3
30.3
30.3
30.3
30.3
30.3
30.3
30.3
30.3
30.3
30.3
30.3
30.3
30.3
30.3
30.3
30.3
30.3
30.3
30.3
30.3
30.3
30.3
30.3
30.3
30.3
30.3
30.3
30.3
30.3
30.3
30.3
30.3
30.3
30.3
30.3
30.3
30.3
30.3
30.3
30.3
30.3
30.3
30.3
30.3
30.3
30.3
30.3
30.3
30.3
30.3
30.3
30.3
30.3
30.3
30.3
30.3
30.3
30.3
30.3
30.3
30.3
30.3
30.3
30.3
30.3
30.3
30.3
30.3
30.3
30.3
30.3
30.3
30.3
30.3 | 29.3
29.4
29.5
29.2
29.3
29.2
29.2
29.2
29.2
29.2
29.2 | 25.0
25.1
25.0
24.8
24.9
24.7
24.8
24.9
24.7
24.8
24.7
24.5
25.0
25.0
25.0
25.0
25.0
25.0
25.0
25 | 178 192 188 200 190 200 190 200 200 211 200 211 181 199 180 191 181 199 180 199 180 199 180 199 180 199 180 199 180 199 180 199 180 199 180 199 180 199 180 199 180 199 180 199 180 199 180 199 180 199 180 199 180 199 180 199 181 199 181 199 181 199 181 199 | 154
154
165
169
177
188
177
188
177
188
177
188
160
160
160
155
155
155
155
155
155
155
155
155
15 | 180
190
192
202
203
198
183
185
184
182
182
182
182
182
182
182
182 | 7.1
7.0
7.0
7.0
7.0
7.1
7.1
7.0
7.1
7.1
7.0
7.1
7.0
7.1
7.0
5.9
5.5
5.5
5.5
5.5
5.5
5.5
5.5
5.5
5.5 | 88.2
88.3
88.3
88.4
88.3
88.4
88.2
88.2
88.2
88.0
88.0
88.0
88.0
88.4
88.2
88.3
88.4
88.3
88.4
88.3
88.4
88.3
88.4
88.3
88.4
88.3
88.4
88.3
88.4
88.3
88.4
88.3
88.4
88.3
88.4
88.3
88.4
88.3
88.4
88.3
88.4
88.3
88.4
88.3
88.4
88.3
88.4
88.3
88.4
88.3
88.4
88.4
88.5
88.4
88.5
88.4
88.5
88.4
88.5
88.4
88.5
88.4
88.5
88.4
88.5
88.5
88.4
88.5
88.5
88.5
88.4
88.5
88.4
88.5
88.5
88.5
88.5
88.5
88.5
88.5
88.5
88.5
88.5
88.5
88.4
88.5
88.4
88.5
88.4
88.5
88.4
88.5
88.5
88.4
88.5
88.4
88.5
88.4
88.5
88.4
88.5
88.4
88.5
88.5
88.5
88.4
88.5
88.5
88.5
88.5
88.5
88.5
88.5
88.5
88.5
88.5
88.5
88.5
88.5
88.5
88.5
88.5
88.5
88.5
88.5
88.5
88.5
88.5
88.5
88.5
88.5
88.5
88.5
88.5
88.5
88.5
88.5
88.5
88.5
88.5
88.5
88.5
88.5
88.5
88.5
88.5
88.5
88.5
88.5
88.5
88.5
88.5
88.5
88.5
88.5
88.5
88.5
88.5
88.5
88.5
88.5
88.5
88.5
88.5
88.5
88.5
88.5
88.5
88.5
88.5
88.5
88.5
88.5
88.5
88.5
88.5
88.5
88.5
88.5
88.5
88.5
88.5
88.5
88.5
88.5
88.5
88.5
88.5
88.5
88.5
88.5
88.5
88.5
88.5
88.5
88.5
88.5
88.5
88.5
88.5
88.5
88.5
88.5
88.5
88.5
88.5
88.5
88.5
88.5
88.5
88.5
88.5
88.5
88.5
88.5
88.5
88.5
88.5
88.5
88.5
88.5
88.5
88.5
88.5
88.5
88.5
88.5
88.5
88.5
88.5
88.5
88.5
88.5
88.5
88.5
88.5
88.5
88.5
88.5
88.5
88.5
88.5
88.5
88.5
88.5
88.5
88.5
88.5
88.5
88.5
88.5
88.5
88.5
88.5
88.5
88.5
88.5
88.5
88.5
88.5
88.5
88.5
88.5
88.5
88.5
88.5
88.5
88.5
88.5
88.5
88.5
88.5
88.5
88.5
88.5
88.5
88.5
88.5
88.5
88.5
88.5
88.5
88.5
88.5
88.5
88.5
88.5
88.5
88.5
88.5
88.5
88.5
88.5
88.5
88.5
88.5
88.5
88.5
88.5
88.5
88.5
88.5
88.5
88.5
88.5
88.5
88.5
88.5
88.5
88.5
88.5
88.5
88.5
88.5
88.5
88.5
88.5
88.5
88.5
88.5
88.5
88.5
88.5
88.5
88.5
88.5
88.5
88.5
88.5
88.5
88.5
88.5
88.5
88.5
88.5
88.5
88.5
88.5
88.5
88.5
88.5 |
20.21
20.24
20.54
20.50
20.42
20.25
20.22
20.23
20.84
20.25
20.22
20.23
20.84
20.25
20.22
20.23
20.84
20.71
20.53
20.77
20.63
20.77
20.63
20.30
20.27
20.63
20.30
20.30
20.30
20.30
20.30
20.30
20.30
20.30
20.30
20.30
20.30
20.30
20.30
20.30
20.30
20.30
20.30
20.30
20.30
20.30
20.30
20.30
20.30
20.30
20.30
20.30
20.30
20.30
20.30
20.30
20.30
20.30
20.30
20.30
20.30
20.30
20.30
20.30
20.30
20.30
20.30
20.30
20.30
20.30
20.30
20.30
20.30
20.30
20.30
20.30
20.30
20.30
20.30
20.30
20.30
20.30
20.30
20.30
20.30
20.30
20.30
20.30
20.30
20.30
20.30
20.30
20.30
20.30
20.30
20.30
20.30
20.30
20.30
20.30
20.30
20.30
20.30
20.30
20.30
20.30
20.30
20.30
20.30
20.30
20.30
20.30
20.30
20.30
20.30
20.30
20.30
20.30
20.30
20.30
20.30
20.30
20.30
20.30
20.30
20.30
20.30
20.30
20.30
20.30
20.30
20.30
20.30
20.30
20.30
20.30
20.30
20.30
20.30
20.30
20.30
20.30
20.30
20.30
20.30
20.30
20.30
20.30
20.30
20.30
20.30
20.30
20.30
20.30
20.30
20.30
20.30
20.30
20.30
20.30
20.30
20.30
20.30
20.30
20.30
20.30
20.30
20.30
20.30
20.30
20.30
20.30
20.30
20.30
20.30
20.30
20.30
20.30
20.30
20.30
20.30
20.30
20.30
20.30
20.30
20.30
20.30
20.30
20.30
20.30
20.30
20.30
20.30
20.30
20.30
20.30
20.30
20.30
20.30
20.30
20.30
20.30
20.30
20.30
20.30
20.30
20.30
20.30
20.30
20.30
20.30
20.30
20.30
20.30
20.30
20.30
20.30
20.30
20.30
20.30
20.30
20.30
20.30
20.30
20.30
20.30
20.30
20.30
20.30
20.30
20.30
20.30
20.30
20.30
20.30
20.30
20.30
20.30
20.30
20.30
20.30
20.30
20.30
20.30
20.30
20.30
20.30
20.30
20.30
20.30
20.30
20.30
20.30
20.30
20.30
20.30
20.30
20.30
20.30
20.30
20.30
20.30
20.30
20.30
20.30
20.30
20.30
20.30
20.30
20.30
20.30
20.30
20.30
20.30
20.30
20.30
20.30
20.30
20.30
20.30
20.30
20.30
20.30
20.30
20.30
20.30
20.30
20.30
20.30
20.30
20.30
20.30
20.30
20.30
20.30
20.30
20.30
20.30
20.30
20.30
20.30
20.30
20.30
20.30
20.30
20.30
20.30
20.30
20.30
20.30
20.30
20.30
20.30
20.30
20.30
20.30
20.30
20.30
20.30
20.30
20.30
20.30
20.30
20.30
20.30
20.30
20.30
20.30
20.30
20.30
20.30
20.30
20.30
20.30
20.30
20.30
20.30
20.30
20.30
20.30
20.30 | 32.94
34.50
34.27
34.48
34.63
34.72
34.48
34.63
34.92
35.34
35.53
33.95
34.30
34.92
34.00
34.16
34.10
33.72
23.76
29.22
34.31
34.80 | 69.00 71.00 71.70 71.90 72.00 72.00 70.80 70.80 70.00 70.00 70.00 70.00 70.00 70.00 70.00 70.00 70.00 70.00 70.00 70.00 70.00 70.50 72.20 71.00 71.00 71.00 71.00 | 16.30 14.90 14.90 14.90 14.90 14.90 14.90 14.90 14.90 14.90 14.90 14.90 14.90 14.90 14.90 14.90 15.50 15.50 15.50 15.50 15.50 15.20 15.30 15.20 15.30 12.20 13.80 12.20 15.00 15.00 15.00 | 86.8
86.7
86.4
86.6
86.6
86.7
86.9
86.9
86.9
86.6
86.7
86.6
86.6
86.5
86.6
86.5
86.5
86.5
86.5
 | 19.41
19.23
19.25
20.25
20.25
19.94
20.02
18.91
19.36
18.90
19.28
19.04
18.74
18.74
18.74
20.15
18.893
18.59
18.95
18.876
19.40
 | 12.45
12.64
12.85
12.64
13.12
13.15
13.03
12.45
12.53
12.46
12.44
12.40
12.43
12.44
12.40
12.43
12.40
12.43
12.40
12.37
12.41
12.39
12.37
12.41
12.37
12.41
12.37 | 3.07
2.474
2.748
3.135
2.889
3.18
3.132
3.106
3.111
3.084
3.125
3.112
3.193
3.125
3.112
3.193
3.125
3.112
3.193
3.857
3.915
3.838
2.896
3.21
3.691
3.21
3.691 | 0.782
0.783
0.783
0.778
0.778
0.778
0.778
0.778
0.778
0.782
0.784
0.784
0.784
0.784
0.784
0.784
0.784
0.785
0.785
0.785
0.775
0.775
0.775
0.775
0.775
 | 2 1.3.2 7 1.1.3 8 1.1.4 8 1.1.1 8 1.1.1 8 1.1.1 9 1.0.1 1.1.1 1.1.2 1.1.2 1.1.2 1.1.3 1.1.1 5 1.1.2 1.1.1 1.1.1 5 1.1.2 1.1.1 1.1.1 5 1.1.2 1.1.1 1.1.1 5 1.1.2 1.1.1 1.1.1 5 1.1.2 1.1.1 1.1.1 5 1.1.2 1.1.2 1.1.1 5 1.1.1 5 1.1.1 1.1.2 1.1.1 1.1.2 1.1.1 1.1.2 1.1.1 1.1.1 1.1.1 1.1.1 1.1.1 1.1.1 1.1.1 | 30 10 30 10 30 10 30 10 30 10 30 10 30 10 30 10 30 10 30 10 30 10 30 10 30 10 30 10 30 10 30 10 30 10 30 10 40 10 40 10 40 10 40 10 40 10 40 10 40 10 40 10 40 10 40 12 40 12 | .1 2 .3 1 .6 1 .7 1 .9 2 .1 2 .2 2 .2 2 .1 2 .2 2 .1 2 .1 2 .1 2 .1 2 .2 2 .2 2 .2 2 .2 2 .2 2 .2 2 .2 .2 .3 .1 .3 .3 .3 .1 .3 .1 .3 .1 .3 .1 .2 .1

 | 5 | | |
 |

 | | | | | | | |
 | | | | | | | |
 | | | | | | |
 | | | | | |
| 06/22/10
06/23/10
06/23/10
06/23/10
06/29/10
06/29/10
06/29/10
07/07/10
07/07/10
07/11/10
07/11/10
07/11/10
07/11/10
07/11/10
07/11/10
07/11/10
07/12/10
07/22/10
07/22/10
07/22/10
07/22/10
07/21/10
07/21/10
07/21/10
07/21/10
07/21/10
07/21/10
07/21/10
07/21/10
07/21/10
07/21/10
07/21/10
07/21/10
07/21/10
07/21/10
07/21/10
07/21/10
07/21/10
07/21/10
07/21/10
07/21/10
07/21/10
07/21/10
07/21/10
07/21/10
07/21/10
07/21/10
07/21/10
07/21/10
07/21/10
07/21/10
07/21/10
07/21/10
07/21/10
07/21/10
00
07/21/10
07/21/10
07/21/10
07/21/10
07/21/10
07/21/10
07/21/10
07/21/10
07/21/10
07/21/10
07/21/10
07/21/10
07/21/10
07/21/10
07/21/10
07/21/10
07/21/10
07/21/10
07/21/10
07/21/10
07/21/10
07/21/10
07/21/10
07/21/10
07/21/10
07/21/10
07/21/10
07/21/10
07/21/10
07/21/10
07/21/10
07/21/10
07/21/10
07/21/10
07/21/10
07/21/10
07/21/10
07/21/10
07/21/10
07/21/10
07/21/10
07/21/10
07/21/10
07/21/10
07/21/10
07/21/10
07/21/10
07/21/10
07/21/10
07/21/10
07/21/10
07/21/10
07/21/10
07/21/10
07/21/10
07/21/10
07/21/10
07/21/10
07/22/10
07/21/10
07/21/10
07/21/10
07/21/10
07/21/10
07/21/10
07/21/10
07/21/10
07/21/10
07/21/10
07/21/10
07/21/10
07/21/10
07/21/10
07/21/10
07/21/10
07/21/10
07/21/10
07/21/10
07/21/10
07/21/10
07/21/10
07/21/10
07/21/10
07/21/10
07/21/10
07/21/10
07/21/10
07/21/10
07/21/10
07/21/10
07/21/10
07/21/10
07/21/10
07/21/10
07/21/10
07/21/10
07/21/10
07/21/10
07/21/10
07/21/10
07/21/10
07/21/10
07/21/10
07/21/10
07/21/10
07/21/10
07/21/10
07/21/10
07/21/10
07/21/10
07/21/10
07/21/10
07/21/10
07/21/10
07/21/10
07/21/10
07/21/10
07/21/10
07/21/10
07/21/10
07/21/10
07/21/10
07/21/10
07/21/10
07/21/10
07/21/10
07/21/10
07/21/10
07/21/10
07/21/10
07/21/10
07/21/10
07/21/10
07/21/10
07/21/10
07/21/10
07/21/10
07/21/10
07/21/10
07/21/10
07/21/10
07/21/10
07/21/10
07/21/10
07/21/10
07/21/10
07/21/10
07/21/10
07/21/10
07/21/10
07/21/10
07/21/10
07/21/10
07/21/10
07/21/10
07/21/10
07/21/10
07/21/10
07/21/10
07/21/10
07/21/10
07/21/10
07/21/10
07/21/10
07/21/20
07/21/20
07/20
07/20
07/20
07/20
07/20
07/20
07/20
07/20
07/20 | 11:38 13972.2 12:32 13977.6 12:32 13977.6 12:32 1397.6 12:17 14042.2 12:17 14042.2 11:34 14073.6 11:34 14073.6 11:34 1419.9 10:47 14143.2 12:17 14252.1 12:17 14252.1 12:17 14252.1 12:10 1432.4 12:10 1432.4 12:10 1432.4 12:10 1432.4 12:20 14372.2 12:20 14372.4 12:30 14420.4 13:30 14492.0 12:30 14442.4 13:30 14492.4 13:30 14584.3 12:34 14584.4 13:48 14584.5 12:44 14560.6 12:47 14633.3 14:10 14657.3 14:10 14678.5

 | 72.5%
71.5%
71.5%
71.4%
71.4%
71.4%
71.4%
71.4%
71.9%
71.9%
71.9%
71.9%
71.9%
71.9%
71.9%
71.9%
71.9%
71.9%
71.9%
71.9%
71.7%
71.9%
71.7%
71.7%
71.7%
71.7%
71.7%
71.8%
71.7%
71.7%
71.7%
71.7%
71.7%
71.7%
71.7%
71.7%
71.7%
71.7%
71.7%
71.7%
71.7%
71.7%
71.7%
71.7%
71.7%
71.7%
71.3%
71.3% | tion Hydranautics ES 81.1% 14.8 81.0% 14.8 80.8% 14.8 80.9% 14.8 80.9% 14.8 80.9% 14.8 81.1% 14.8 81.1% 14.8 81.1% 14.8 81.1% 14.8 81.1% 14.8 80.6% 14.8 80.6% 14.8 80.6% 14.5 80.2% 14.8 80.7% 14.8 80.5% 14.8 80.7% 14.8 80.7% 14.8 80.7% 14.8 80.7% 14.8 80.7% 14.8 80.7% 14.8 80.7% 14.8 80.7% 14.8 80.7% 14.8 80.7% 14.8 80.7% 14.8 80.7% 14.8 80.7% 14.8 80.7% 14.8 </td
<td>PA 1 Membr PA 1 Membr 8 17.74 8 17.74 8 17.74 11 18.44 12 18.44 13 18.44 14 18.44 15 18.51 16 18.62 17 18.00 18.000 18.00 18.000 18.00 18.13 18.000 18.13 18.000 18.13 18.000 18.14 18.000 18.18.00 18.13 19 18.000 10 15.33 PA 1 Membr 11 20.06 20.16 18.275 18.26 18.26 18.27 18.26 18.26 18.27 19 10.100 10 10.100 10 10.100 10 10.100</td> <td>anes
8.38
7.66
7.66
7.20
7.10
7.97
7.97
7.97
7.97
7.97
7.97
7.97
7.97
7.97
7.97
7.97
7.97
7.97
7.97
7.97
7.97
7.97
7.97
7.97
7.97
7.97
7.97
7.97
7.97
7.97
7.87
7.82
7.82
7.82
7.82
7.82
7.82
7.82
7.82
7.82
7.82
7.82
7.82
7.82
7.82
7.82
7.82
7.82
7.82
7.82
7.82
7.82
7.82
7.82
7.82
7.82
7.82
7.82
7.82
7.82
7.82
7.82
7.82
7.82
7.82
7.82
7.82
7.82
7.82
7.82
7.82
7.82
7.82
7.82
7.82
7.82
7.82
7.82
7.82
7.82
7.82
7.82
7.82
7.82
7.82
7.82
7.82
7.82
7.82
7.82
7.82
7.82
7.82
7.82
7.82
7.82
7.82
7.82
7.82
7.82
7.82
7.82
7.82
7.82
7.82
7.82
7.82
7.82
7.82
7.82
7.82
7.82
7.82
7.82
7.82
7.82
7.82
7.82
7.82
7.82
7.82
7.82
7.82
7.82
7.82
7.82
7.82
7.82
7.82
7.82
7.82
7.82
7.82
7.82
7.82
7.82
7.82
7.82
7.82
7.82
7.82
7.82
7.82
7.82
7.82
7.82
7.82
7.82
7.82
7.82
7.82
7.82
7.82
7.82
7.82
7.82
7.82
7.82
7.82
7.82
7.82
7.82
7.82
7.82
7.82
7.82
7.82
7.82
7.82
7.82
7.82
7.82
7.82
7.82
7.82
7.82
7.82
7.82
7.82
7.82
7.82
7.82
7.82
7.82
7.82
7.82
7.82
7.82
7.82
7.82
7.82
7.82
7.82
7.82
7.82
7.82
7.82
7.82
7.82
7.82
7.82
7.82
7.82
7.82
7.82
7.82
7.82
7.82
7.82
7.82
7.82
7.82
7.82
7.82
7.82
7.82
7.82
7.82
7.82
7.82
7.82
7.82
7.82
7.82
7.82
7.82
7.82
7.82
7.82
7.82
7.82
7.82
7.82
7.82
7.82
7.82
7.82
7.82
7.82
7.82
7.82
7.82
7.82
7.82
7.82
7.82
7.82
7.82
7.82
7.82
7.82
7.82
7.82
7.82
7.82
7.82
7.82
7.82
7.82
7.82
7.82
7.82
7.82
7.82
7.82
7.82
7.82
7.82
7.82
7.82
7.82
7.82
7.82
7.82
7.82
7.82
7.82
7.82
7.82
7.82
7.82
7.82
7.82
7.82
7.82
7.82
7.82
7.82
7.82
7.82
7.82
7.82
7.82
7.82
7.82
7.82
7.82
7.82
7.82
7.82
7.82
7.82
7.82
7.82
7.82
7.82
7.82
7.82
7.82
7.82
7.82
7.82
7.82
7.82
7.82
7.82
7.82
7.82
7.82
7.82
7.82
7.82
7.82
7.82
7.82
7.82
7.82
7.82
7.82
7.82
7.82
7.82
7.82
7.82
7.82
7.82
7.82
7.82
7.82
7.82</td> <td>0.63
0.64
0.65
0.67
0.66
0.63
0.63
0.63
0.63
0.63
0.63
0.63</td> <td>81.0
80.0
80.0
79.0
79.0
78.0
78.0
78.0
78.0
80.0
80.0
80.0
80</td> <td>BA:
35.2
35.3
35.3
35.5
35.1
34.9
34.8
34.8
34.8
34.8
34.8
34.8
34.8
34.8
34.8
34.8
34.7
34.5
34.9
34.9
35.0
BA:
35.0
35.0
34.9
35.0
35.0
35.0
35.0
35.0
34.9
35.0
35.0
35.0
35.0
35.0
35.0
35.0
35.0
35.0
35.0
35.0
35.0
35.0
35.0
35.0
35.0
35.0
35.0
35.0
35.0
35.0
35.0
35.0
35.0
35.0
35.0
35.0
35.0
35.0
35.0
35.0
35.0
35.0
35.0
35.0
35.0
35.0
35.0
35.0
35.0
35.0
35.0
35.0
35.0
35.0
35.0
35.0
35.0
35.0
35.0
35.0
35.0
35.0
35.0
35.0
35.0
35.0
35.0
35.0
35.0
35.0
35.0
35.0
35.0
35.0
35.0
35.0
35.0
35.0
35.0
35.0
35.0
35.0
35.0
35.0
35.0
35.0
35.0
35.0
35.0
35.0
35.0
35.0
35.0
35.0
35.0
35.0
35.0
35.0
35.0
35.0
35.0
35.0
35.0
35.0
35.0
35.0
35.0
35.0
35.0
35.0
35.0
35.0
35.0
35.0
35.0
35.0
35.0
35.0
35.0
35.0
35.0
35.0
35.0
35.0
35.0
35.0
35.0
35.0
35.0
35.0
35.0
35.0
35.0
35.0
35.0
35.0
35.0
35.0
35.0
35.0
35.0
35.0
35.0
35.0
35.0
35.0
35.0
35.0
35.0
35.0
35.0
35.0
35.0
35.0
35.0
35.0
35.0
35.0
35.0
35.0
35.0
35.0
35.0
35.0
35.0
35.0
35.0
35.0
35.0
35.0
35.0
35.0
35.0
35.0
35.0
35.0
35.0
35.0
35.0
35.0
35.0
35.0
35.0
35.0
35.0
35.0
35.0
35.0
35.0
35.0
35.0
35.0
35.0
35.0
35.0
35.0
35.0
35.0
35.0
35.0
35.0
35.0
35.0
35.0
35.0
35.0
35.0
35.0
35.0
35.0
35.0
35.0
35.0
35.0
35.0
35.0
35.0
35.0
35.0
35.0
35.0
35.0
35.0
35.0
35.0
35.0
35.0
35.0
35.0
35.0
35.0
35.0
35.0
35.0
35.0
35.0
35.0
35.0
35.0
35.0
35.0
35.0
35.0
35.0
35.0
35.0
35.0
35.0
35.0
35.0
35.0
35.0
35.0
35.0
35.0
35.0
35.0
35.0
35.0
35.0
35.0
35.0
35.0
35.0
35.0
35.0
35.0
35.0
35.0
35.0
35.0
35.0
35.0
35.0
35.0
35.0
35.0
35.0
35.0
35.0
35.0
35.0
35.0
35.0
35.0
35.0
35.0
35.0
35.0
35.0
35.0
35.0
35.0
35.0
35.0
35.0
35.0
35.0
35.0
35.0
35.0
35.0
35.0
35.0
35.0
35.0
35.0
35.0
35.0
35.0
35.0
35.0
35.0
35.0
35.0
35.0
35.0
35.0
35</td>
<td>SELINE
30.1
30.2
30.1
30.1
30.1
30.1
30.1
30.2
30.2
30.2
30.2
30.2
30.2
30.2
30.2
30.2
30.3
30.2
30.3
30.2
30.3
30.2
30.3
30.2
30.3
30.2
30.3
30.2
30.2
30.3
30.2
30.2
30.2
30.2
30.2
30.2
30.2
30.2
30.2
30.2
30.2
30.2
30.2
30.2
30.2
30.2
30.2
30.2
30.2
30.2
30.2
30.2
30.2
30.2
30.2
30.2
30.2
30.2
30.2
30.2
30.2
30.2
30.2
30.2
30.2
30.2
30.2
30.2
30.2
30.2
30.2
30.2
30.2
30.2
30.2
30.2
30.2
30.2
30.2
30.2
30.2
30.2
30.2
30.2
30.2
30.2
30.2
30.2
30.2
30.2
30.2
30.2
30.2
30.2
30.2
30.2
30.2
30.2
30.2
30.2
30.2
30.2
30.2
30.2
30.2
30.2
30.2
30.2
30.2
30.2
30.3
30.2
30.2
30.2
30.2
30.2
30.3
30.2
30.2
30.2
30.2
30.2
30.2
30.2
30.2
30.2
30.2
30.2
30.2
30.2
30.2
30.2
30.2
30.2
30.2
30.2
30.2
30.2
30.2
30.2
30.2
30.2
30.2
30.2
30.2
30.2
30.2
30.2
30.2
30.2
30.2
30.2
30.2
30.2
30.2
30.2
30.2
30.2
30.2
30.2
30.2
30.2
30.2
30.2
30.2
30.2
30.2
30.2
30.2
30.2
30.2
30.2
30.2
30.2
30.2
30.2
30.2
30.2
30.2
30.2
30.2
30.2
30.2
30.2
30.2
30.2
30.2
30.2
30.2
30.2
30.2
30.2
30.2
30.2
30.2
30.2
30.2
30.2
30.2
30.2
30.2
30.2
30.2
30.2
30.2
30.2
30.2
30.2
30.2
30.2
30.2
30.2
30.3
30.2
30.3
30.2
30.3
30.2
30.2
30.2
30.2
30.2
30.2
30.2
30.2
30.2
30.2
30.2
30.2
30.2
30.2
30.2
30.2
30.2
30.2
30.2
30.2
30.2
30.2
30.2
30.2
30.2
30.2
30.2
30.2
30.2
30.2
30.2
30.2
30.2
30.2
30.2
30.2
30.2
30.2
30.2
30.2
30.2
30.2
30.2
30.2
30.2
30.2
30.2
30.2
30.2
30.2
30.2
30.2
30.2
30.2
30.2
30.2
30.2
30.2
30.2
30.2
30.2
30.2
30.2
30.2
30.2
30.2
30.2
30.2
30.2
30.2
30.2
30.2
30.2
30.2
30.2
30.2
30.2
30.2
30.2
30.2
30.2
30.2
30.2
30.2
30.2
30.2
30.2
30.2
30.2
30.2
30.2
30.2
30.2
30.2
30.2
30.2
30.2
30.2
30.2
30.2
30.2
30.2
30.2
30.2
30.2
30.2
30.2
30.2
30.2
30.2
30.2
30.2
30.2
30.2
30.2
30.2
30.2
30.2
30.2
30.2
30.2
30.2
30.2</td> <td>29.3
29.4
29.5
29.2
29.2
29.2
29.2
29.2
29.2
29.2</td> <td>25.0
25.1
25.0
24.8
24.9
24.7
24.8
24.9
24.7
24.8
24.9
24.7
24.5
25.0
25.0
25.0
25.0
25.0
25.0
25.0
25</td> <td>178 192 188 200 190 200 190 200 200 211 200 211 181 199 180 191 181 199 180 199 180 199 180 199 180 199 180 199 180 199 180 199 180 199 180 199 180 199 180 199 180 199 180 199 180 199 180 199 180 199 180 199 180 199 180 199 181 199 181 199 181 199 181 199</td> <td>154
154
165
169
177
188
173
188
173
160
160
155
155
155
155
155
155
155
155
155
15</td> <td>180
190
192
202
203
198
183
185
184
182
182
182
182
182
182
182
182</td> <td>7.1
7.0
7.0
7.0
7.0
7.1
7.1
7.0
7.1
7.1
7.0
7.1
7.0
7.1
7.0
5.9
5.5
5.5
5.5
5.5
5.5
5.5
5.5
5.5
5.5</td> <td>88.2
88.3
88.4
88.3
88.4
88.2
88.2
88.1
88.0
88.0
88.0
88.0
88.0
88.0
88.0
88.0
88.0
88.0
88.0
88.0
88.0
88.0
88.0
88.0
88.0
88.0
88.0
88.0
88.0
88.0
88.0
88.0
88.0
88.0
88.0
88.0
88.0
88.0
88.0
88.0
88.0
88.0
88.0
88.0
88.0
88.0
88.0
88.0
88.0
88.0
88.0
88.0
88.0
88.0
88.0
88.0
88.0
88.0
88.0
88.0
88.0
88.0
88.0
88.0
88.0
88.0
88.0
88.0
88.0
88.0
88.0
88.0
88.0
88.0
88.0
88.0
88.0
88.0
88.0
88.0
88.0
88.0
88.0
88.2
88.2
88.3
88.4
88.2
88.2
88.2
88.2
88.3
88.4
88.2
88.2
88.2
88.2
88.2
88.2
88.2
88.2
88.2
88.2
88.2
88.2
88.2
88.2
88.2
88.2
88.2
88.2
88.2
88.2
88.2
88.2
88.2
88.2
88.2
88.2
88.2
88.2
88.2
88.2
88.2
88.2
88.2
88.2
88.2
88.2
88.2
88.2
88.2
88.2
88.2
88.2
88.2
88.2
88.2
88.2
88.2
88.2
88.2
88.2
88.2
88.2
88.2
88.2
88.2
88.2
88.2
88.2
88.2
88.2
88.2
88.2
88.2
88.2
88.2
88.2
88.2
88.2
88.2
88.2
88.2
88.2
88.2
88.2
88.2
88.2
88.2
88.2
88.2
88.2
88.2
88.2
88.2
88.2
88.2
88.2
88.2
88.2
88.2
88.2
88.2
88.2
88.2
88.2
88.2
88.2
88.2
88.2
88.2
88.2
88.2
88.2
88.2
88.2
88.2
88.2
88.2
88.2
88.2
88.2
88.2
88.2
88.2
88.2
88.2
88.2
88.2
88.2
88.2
88.2
88.2
88.2
88.2
88.2
88.2
88.2
88.2
88.2
88.2
88.2
88.2
88.2
88.2
88.2
88.2
88.2
88.2
88.2
88.2
88.2
88.2
88.2
88.2
88.2
88.2
88.2
88.2
88.2
88.2
88.2
88.2
88.2
88.2
88.2
88.2
88.2
88.2
88.2
88.2
88.2
88.2
88.2
88.2
88.2
88.2
88.2
88.2
88.2
88.2
88.2
88.2
88.2
88.2
88.2
88.2
88.2
88.2
88.2
88.2
88.2
88.2
88.2
88.2
88.2
88.2
88.2
88.2
88.2
88.2
88.2
88.2
88.2
88.2
88.2
88.2
88.2
88.2
88.2
88.2
88.2
88.2
88.2
88.2
88.2
88.2
88.2
88.2
88.2
88.2
88.2
88.2
88.2
88.2
88.2
88.2
88.2
88.2
88.2
88.2
88.2
88.2
88.2
88.2
88.2
88.2
88.2
88.2
88.2
88.2
88.2
88.2
88.2
88.2
88.2
88.2
88.2
88.2
88.2
88.2
88.2
88.2
88.2
88.2
88.2
88.2
88.2
88.2
88.2</td>
<td>20.21
20.34
20.54
20.55
20.25
20.22
20.23
20.84
20.25
20.23
20.84
20.25
20.23
20.84
20.21
20.31
20.71
21.41
20.71
20.53
20.71
20.53
20.63
20.68
20.30
20.68
20.30
20.51
20.68
20.30
20.51
20.52
20.52
20.52
20.52
20.52
20.52
20.52
20.52
20.52
20.52
20.52
20.52
20.55
20.55
20.55
20.55
20.55
20.55
20.55
20.55
20.55
20.55
20.55
20.55
20.55
20.55
20.55
20.55
20.55
20.55
20.55
20.55
20.55
20.55
20.55
20.55
20.55
20.55
20.55
20.55
20.55
20.55
20.55
20.55
20.55
20.55
20.55
20.55
20.55
20.55
20.55
20.55
20.55
20.55
20.55
20.55
20.55
20.55
20.55
20.55
20.55
20.55
20.55
20.55
20.55
20.55
20.55
20.55
20.55
20.55
20.55
20.55
20.55
20.55
20.55
20.55
20.55
20.55
20.55
20.55
20.55
20.55
20.55
20.55
20.55
20.55
20.55
20.55
20.55
20.55
20.55
20.55
20.55
20.55
20.55
20.55
20.55
20.55
20.55
20.55
20.55
20.55
20.55
20.55
20.55
20.55
20.55
20.55
20.55
20.55
20.55
20.55
20.55
20.55
20.55
20.55
20.55
20.55
20.55
20.55
20.55
20.55
20.55
20.55
20.55
20.55
20.55
20.55
20.55
20.55
20.55
20.55
20.55
20.55
20.55
20.55
20.55
20.55
20.55
20.55
20.55
20.55
20.55
20.55
20.55
20.55
20.55
20.55
20.55
20.55
20.55
20.55
20.55
20.55
20.55
20.55
20.55
20.55
20.55
20.55
20.55
20.55
20.55
20.55
20.55
20.55
20.55
20.55
20.55
20.55
20.55
20.55
20.55
20.55
20.55
20.55
20.55
20.55
20.55
20.55
20.55
20.55
20.55
20.55
20.55
20.55
20.55
20.55
20.55
20.55
20.55
20.55
20.55
20.55
20.55
20.55
20.55
20.55
20.55
20.55
20.55
20.55
20.55
20.55
20.55
20.55
20.55
20.55
20.55
20.55
20.55
20.55
20.55
20.55
20.55
20.55
20.55
20.55
20.55
20.55
20.55
20.55
20.55
20.55
20.55
20.55
20.55
20.55
20.55
20.55
20.55
20.55
20.55
20.55
20.55
20.55
20.55
20.55
20.55
20.55
20.55
20.55
20.55
20.55
20.55
20.55
20.55
20.55
20.55
20.55
20.55
20.55
20.55
20.55
20.55
20.55
20.55
20.55
20.55
20.55
20.55
20.55
20.55
20.55
20.55
20.55
20.55
20.55
20.55
20.55
20.55
20.55
20.55
20.55
20.55
20.55
20.55
20.55
20.55
20.55
20.55
20.55
20.55
20.55
20.55
20.55
20.55
20.55
20.55
20.55
20.55
20.55
20.55
20.55
20.55
20.55
20.55
20.55
20.55
20.55
20.55
20.55
20.55
20.55
20.55
20.55
20.55
20.55
20.55
20.55</td> <td>32.94
34.50
34.27
34.48
34.63
34.72
34.48
34.60
34.92
35.34
35.34
35.93
34.90
34.90
34.90
34.90
34.90
34.90
34.90
34.90
34.90
34.90
34.90
34.90
34.90
34.90
34.90
34.90
34.90
34.90
34.90
34.90
34.90
34.90
34.90
34.90
34.90
34.90
34.90
34.90
34.90
34.90
34.90
34.90
34.90
34.90
34.90
34.90
34.90
34.90
34.90
34.90
34.90
34.90
34.90
34.90
34.90
34.90
34.90
34.90
34.90
34.90
34.90
34.90
34.90
34.90
34.90
34.90
34.90
34.90
34.90
34.90
34.90
34.90
34.90
34.90
34.90
34.90
34.90
34.90
34.90
34.90
34.90
34.90
34.90
34.90
34.90
34.90
34.90
34.90
34.90
34.90
34.90
34.90
34.90
34.90
34.90
34.90
34.90
34.90
34.90
34.90
34.90
34.90
34.90
34.90
34.90
34.90
34.90
34.90
34.90
34.90
34.90
34.90
34.90
34.90
34.90
34.90
34.90
34.90
34.90
34.90
34.90
34.90
34.90
34.90
34.90
34.90
34.90
34.90
34.90
34.90
34.90
34.90
34.90
34.90
34.90
34.90
34.90
34.90
34.90
34.90
34.90
34.90
34.90
34.90
34.90
34.90
34.90
34.90
34.90
34.90
34.90
34.90
34.90
34.90
34.90
34.90
34.90
34.90
34.90
34.90
34.90
34.90
34.90
34.90
34.90
34.90
34.90
34.90
34.90
34.90
34.90
34.90
34.90
34.90
34.90
34.90
34.90
34.90
34.90
34.90
34.90
34.90
34.90
34.90
34.90
34.90
34.90
34.90
34.90
34.90
34.90
34.90
34.90
34.90
34.90
34.90
34.90
34.90
34.90
34.90
34.90
34.90
34.90
34.90
34.90
34.90
34.90
34.90
34.90
34.90
34.90
34.90
34.90
34.90
34.90
34.90
34.90
34.90
34.90
34.90
34.90
34.90
34.90
34.90
34.90
34.90
34.90
34.90
34.90
34.90
34.90
34.90
34.90
34.90
34.90
34.90
34.90
34.90
34.90
34.90
34.90
34.90
34.90
34.90
34.90
34.90
34.90
34.90
34.90
34.90
34.90
34.90
34.90
34.90
34.90
34.90
34.90
34.90
34.90
34.90
34.90
34.90
34.90
34.90
34.90
34.90
34.90
34.90
34.90
34.90
34.90
34.90
34.90
34.90
34.90
34.90
34.90
34.90
34.90
34.90
34.90
34.90
34.90
34.90
34.90
34.90
34.90
34.90
34.90
34.90
34</td> <td>69.00
71.00
71.00
72.00
72.40
72.40
72.40
70.80
70.30
70.00
70.00
70.00
70.00
70.00
70.00
70.00
70.00
70.00
70.00
70.00
70.00
70.00
70.00
70.00
70.00
70.00
70.00
70.00
70.00
70.00
70.00
70.00
70.00
70.00
70.00
70.00
70.00
70.00
70.00
70.00
70.00
70.00
70.00
70.00
70.00
70.00
70.00
70.00
70.00
70.00
70.00
70.00
70.00
70.00
70.00
70.00
70.00
70.00
70.00
70.00
70.00
70.00
70.00
70.00
70.00
70.00
70.00
70.00
70.00
70.00
70.00
70.00
70.00
70.00
70.00
70.00
70.00
70.00
70.00
70.00
70.00
70.00
70.00
70.00
70.00
70.00
70.00
70.00
70.00
70.00
70.00
70.00
70.00
70.00
70.00
70.00
70.00
70.00
70.00
70.00
70.00
70.00
70.00
70.00
70.00
70.00
70.00
70.00
70.00
70.00
70.00
70.00
70.00
70.00
70.00
70.00
70.00
70.00
70.00
70.00
70.00
70.00
70.00
70.00
70.00
70.00
70.00
70.00
70.00
70.00
70.00
70.00
70.00
70.00
70.00
70.00
70.00
70.00
70.00
70.00
70.00
70.00
70.00
70.00
70.00
70.00
70.00
70.00
70.00
70.00
70.00
70.00
70.00
70.00
70.00
70.00
70.00
70.00
70.00
70.00
70.00
70.00
70.00
70.00
70.00
70.00
70.00
70.00
70.00
70.00
70.00
70.00
70.00
70.00
70.00
70.00
70.00
70.00
70.00
70.00
70.00
70.00
70.00
70.00
70.00
70.00
70.00
70.00
70.00
70.00
70.00
70.00
70.00
70.00
70.00
70.00
70.00
70.00
70.00
70.00
70.00
70.00
70.00
70.00
70.00
70.00
70.00
70.00
70.00
70.00
70.00
70.00
70.00
70.00
70.00
70.00
70.00
70.00
70.00
70.00
70.00
70.00
70.00
70.00
70.00
70.00
70.00
70.00
70.00
70.00
70.00
70.00
70.00
70.00
70.00
70.00
70.00
70.00
70.00
70.00
70.00
70.00
70.00
70.00
70.00
70.00
70.00
70.00
70.00
70.00
70.00
70.00
70.00
70.00
70.00
70.00
70.00
70.00
70.00
70.00
70.00
70.00
70.00
70.00
70.00
70.00
70.00
70.00
70.00
70.00
70.00
70.00
70.00
70.00
70.00
70.00
70.00
70.00
70.00
70.00
70.00
70.00
70.00
70.00
70.00
70.00
70.00
70.00
70.00
70.00
70.00
70.00
70.00
70.00
70.00
70.00
70.00
70.00
70.00
70.00
70.00
70.00
70.00
70.00
70.00
70.00
70.00
70.00
70.00
70.00
70.00
70.00
70.00
70.00
70.00
70.00
70.00
70.00
70.00
70.00
70.00
70.00
70.00
70.00
70.00
70.00
70.00
70.00
70.00
70.00
70.00
70.00
70.00
70.00
70.00
70.00
70.00
70.00
70.00
70.00
70.000</td> <td>16.30 14.90 14.90 14.90 14.90 14.90 14.90 15.50 15.50 15.50 15.50 15.50 15.50 15.50 15.50
 15.50 15.20 15.00 15.00</td> <td>86.8
86.7
86.4
86.6
86.6
86.5
86.7
86.6
86.7
86.6
86.7
86.6
86.6
86.6</td> <td>19.41
19.23
19.25
20.25
20.25
20.29
20.02
18.91
19.36
18.90
19.28
19.04
18.74
20.15
18.74
18.74
20.15
18.75
18.76
18.95
18.76
19.40
12.77
19.05
21.93
19.29
19.29
19.29</td> <td>12.45
12.64
12.85
12.64
12.85
12.84
13.15
12.53
12.45
12.53
12.46
12.44
12.40
12.43
12.44
12.43
12.44
12.43
12.40
12.41
12.35
12.37
12.37
12.37
12.37
12.41
12.41
12.41</td> <td>3.07
2.474
2.748
3.135
2.889
3.18
2.918
3.132
3.106
3.111
3.084
2.984
3.125
3.112
3.106
3.111
3.084
2.984
3.125
3.125
3.125
3.132
2.934
3.051
3.837
3.857
3.837
3.857
3.837
3.857
3.837
3.857
3.837
3.857
3.837
3.857
3.857
3.857
3.857
3.857
3.857
3.857
3.857
3.857
3.857
3.857
3.857
3.857
3.857
3.857
3.857
3.857
3.857
3.857
3.857
3.857
3.857
3.857
3.857
3.857
3.857
3.857
3.857
3.857
3.857
3.857
3.857
3.857
3.857
3.857
3.857
3.857
3.857
3.857
3.857
3.857
3.857
3.857
3.857
3.857
3.857
3.857
3.857
3.857
3.857
3.857
3.857
3.857
3.857
3.857
3.857
3.857
3.857
3.857
3.857
3.857
3.857
3.857
3.857
3.857
3.857
3.857
3.857
3.857
3.857
3.857
3.857
3.857
3.857
3.857
3.857
3.857
3.857
3.857
3.857
3.857
3.857
3.857
3.857
3.857
3.857
3.857
3.857
3.857
3.857
3.857
3.857
3.857
3.857
3.857
3.857
3.857
3.857
3.857
3.857
3.857
3.857
3.857
3.857
3.857
3.857
3.857
3.857
3.857
3.857
3.857
3.857
3.857
3.857
3.857
3.857
3.857
3.857
3.857
3.857
3.857
3.857
3.857
3.857
3.857
3.857
3.857
3.857
3.857
3.857
3.857
3.857
3.857
3.857
3.857
3.857
3.857
3.857
3.857
3.857
3.857
3.857
3.857
3.857
3.857
3.857
3.857
3.857
3.857
3.857
3.857
3.857
3.857
3.857
3.857
3.857
3.857
3.857
3.857
3.857
3.857
3.857
3.857
3.857
3.857
3.857
3.857
3.857
3.857
3.857
3.857
3.857
3.857
3.857
3.857
3.857
3.857
3.857
3.857
3.857
3.857
3.857
3.857
3.857
3.857
3.857
3.857
3.857
3.857
3.857
3.857
3.857
3.857
3.857
3.857
3.857
3.857
3.857
3.857
3.857
3.857
3.857
3.857
3.857
3.857
3.857
3.857
3.857
3.857
3.857
3.857
3.857
3.857
3.857
3.857
3.857
3.857
3.857
3.857
3.857
3.857
3.857
3.857
3.857
3.857
3.857
3.857
3.857
3.857
3.857
3.857
3.857
3.857
3.857
3.857
3.857
3.857
3.857
3.857
3.857
3.857
3.857
3.857
3.857
3.857
3.857
3.857
3.857
3.857
3.857
3.857
3.857
3.857
3.857
3.857
3.857
3.857
3.857
3.857
3.857
3.857
3.857
3.857
3.857
3.857
3.857
3.857
3.857
3.857
3.857
3.857
3.857
3.857
3.857
3.857
3.857
3.857
3.857
3.857
3.857
3.857
3.857
3.857
3.857
3.857
3.857
3.857
3.857
3.857
3.857
3.857
3.857
3.857
3.857
3.857
3.8577
3.8577
3.8577
3.8577
3.8577
3.8577
3.8577
3.8577
3.8577
3.857</td> <td>0.782
0.783
0.783
0.778
0.778
0.778
0.783
0.778
0.784
0.786
0.786
0.786
0.786
0.786
0.786
0.786
0.786
0.786
0.786
0.786
0.786
0.786
0.786
0.786
0.786
0.786
0.786
0.786
0.786
0.786
0.786
0.786
0.786
0.786
0.786
0.786
0.786
0.786
0.786
0.786
0.786
0.786
0.786
0.786
0.786
0.786
0.786
0.786
0.786
0.786
0.786
0.786
0.786
0.786
0.786
0.786
0.786
0.786
0.786
0.786
0.786
0.786
0.786
0.786
0.786
0.786
0.786
0.786
0.786
0.786
0.786
0.786
0.786
0.786
0.786
0.786
0.786
0.786
0.786
0.786
0.786
0.786
0.786
0.786
0.786
0.786
0.786
0.786
0.786
0.786
0.786
0.786
0.786
0.786
0.786
0.786
0.786
0.786
0.786
0.786
0.786
0.786
0.786
0.786
0.786
0.786
0.786
0.786
0.786
0.786
0.786
0.786
0.786
0.786
0.786
0.786
0.786
0.786
0.786
0.786
0.786
0.786
0.786
0.786
0.786
0.786
0.786
0.786
0.786
0.786
0.786
0.786
0.786
0.786
0.786
0.786
0.786
0.786
0.786
0.786
0.786
0.786
0.786
0.786
0.786
0.786
0.786
0.786
0.786
0.786
0.786
0.786
0.786
0.786
0.786
0.786
0.786
0.786
0.786
0.786
0.786
0.786
0.786
0.786
0.786
0.786
0.786
0.786
0.786
0.786
0.786
0.786
0.786
0.786
0.786
0.786
0.786
0.786
0.786
0.786
0.786
0.786
0.786
0.786
0.786
0.786
0.786
0.786
0.786
0.786
0.786
0.786
0.786
0.786
0.786
0.786
0.786
0.786
0.786
0.786
0.786
0.786
0.786
0.786
0.786
0.786
0.786
0.786
0.786
0.786
0.786
0.786
0.786
0.786
0.786
0.786
0.786
0.786
0.786</td> <td>2 1.3.2 7 1.1.3 8 1.1.4 8 1.1.1 8 1.1.1 8 1.1.1 9 1.0.1 1.1.1 1.1.2 1.1.2 1.1.2 1.1.3 1.1.1 5 1.1.2 1.1.1 1.1.1 5 1.1.2 1.1.1 1.1.1 5 1.1.2 1.1.1 1.1.1 5 1.1.2 1.1.1 1.1.1 5 1.1.2 1.1.1 1.1.1 5 1.1.2 1.1.2 1.1.1 5 1.1.1 5 1.1.1 1.1.2 1.1.1 1.1.2 1.1.1 1.1.2 1.1.1 1.1.1 1.1.1 1.1.1 1.1.1 1.1.1 1.1.1</td> <td>30 10 30 10 30 10 30 10 30 10 30 10 30 10 30 10 30 10 30 10 30 10 30 10 30 10 30 10 30 10 30 10 30 10 30 10 30 10 30 12 30 12 30 10 30 10</td> <td>.1 2 .3 1 .6 1 .7 1 .9 2 .1 2 .2 2 .2 2 .2 2 .2 2 .1 2 .2 2 .1 2 .2 2 .2 2 .2 2 .2 2 .2 2 .2 2 .2 2 .2 2 .3 .3 .3 .3 .3 .3 .3 .3 .2 .1 .2 .1 .3 .1 .3 .1 .3 .1 .3 .1 .2 .1 .2 .1</td> <td>5</td>

 | PA 1 Membr PA 1 Membr 8 17.74 8 17.74 8 17.74 11 18.44 12 18.44 13 18.44 14 18.44 15 18.51 16 18.62 17 18.00 18.000 18.00 18.000 18.00 18.13 18.000 18.13 18.000 18.13 18.000 18.14 18.000 18.18.00 18.13 19 18.000 10 15.33 PA 1 Membr 11 20.06 20.16 18.275 18.26
18.26 18.27 18.26 18.26 18.27 19 10.100 10 10.100 10 10.100 10 10.100

 | anes
8.38
7.66
7.66
7.20
7.10
7.97
7.97
7.97
7.97
7.97
7.97
7.97
7.97
7.97
7.97
7.97
7.97
7.97
7.97
7.97
7.97
7.97
7.97
7.97
7.97
7.97
7.97
7.97
7.97
7.97
7.87
7.82
7.82
7.82
7.82
7.82
7.82
7.82
7.82
7.82
7.82
7.82
7.82
7.82
7.82
7.82
7.82
7.82
7.82
7.82
7.82
7.82
7.82
7.82
7.82
7.82
7.82
7.82
7.82
7.82
7.82
7.82
7.82
7.82
7.82
7.82
7.82
7.82
7.82
7.82
7.82
7.82
7.82
7.82
7.82
7.82
7.82
7.82
7.82
7.82
7.82
7.82
7.82
7.82
7.82
7.82
7.82
7.82
7.82
7.82
7.82
7.82
7.82
7.82
7.82
7.82
7.82
7.82
7.82
7.82
7.82
7.82
7.82
7.82
7.82
7.82
7.82
7.82
7.82
7.82
7.82
7.82
7.82
7.82
7.82
7.82
7.82
7.82
7.82
7.82
7.82
7.82
7.82
7.82
7.82
7.82
7.82
7.82
7.82
7.82
7.82
7.82
7.82
7.82
7.82
7.82
7.82
7.82
7.82
7.82
7.82
7.82
7.82
7.82
7.82
7.82
7.82
7.82
7.82
7.82
7.82
7.82
7.82
7.82
7.82
7.82
7.82
7.82
7.82
7.82
7.82
7.82
7.82
7.82
7.82
7.82
7.82
7.82
7.82
7.82
7.82
7.82
7.82
7.82
7.82
7.82
7.82
7.82
7.82
7.82
7.82
7.82
7.82
7.82
7.82
7.82
7.82
7.82
7.82
7.82
7.82
7.82
7.82
7.82
7.82
7.82
7.82
7.82
7.82
7.82
7.82
7.82
7.82
7.82
7.82
7.82
7.82
7.82
7.82
7.82
7.82
7.82
7.82
7.82
7.82
7.82
7.82
7.82
7.82
7.82
7.82
7.82
7.82
7.82
7.82
7.82
7.82
7.82
7.82
7.82
7.82
7.82
7.82
7.82
7.82
7.82
7.82
7.82
7.82
7.82
7.82
7.82
7.82
7.82
7.82
7.82
7.82
7.82
7.82
7.82
7.82
7.82
7.82
7.82
7.82
7.82
7.82
7.82
7.82
7.82
7.82
7.82
7.82
7.82
7.82
7.82
7.82
7.82
7.82
7.82
7.82
7.82
7.82
7.82
7.82
7.82
7.82
7.82
7.82
7.82
7.82
7.82
7.82
7.82
7.82
7.82
7.82
7.82
7.82
7.82
7.82
7.82
7.82
7.82
7.82
7.82
7.82
7.82
7.82
7.82
7.82
7.82
7.82
7.82
7.82
7.82
7.82
7.82
7.82
7.82
7.82
7.82
7.82
7.82
7.82
7.82
7.82
7.82
7.82
7.82
7.82
7.82
7.82
7.82
7.82
7.82
7.82
7.82
7.82
7.82
7.82
7.82
7.82
7.82
7.82
7.82
7.82
7.82
7.82
7.82 | 0.63
0.64
0.65
0.67
0.66
0.63
0.63
0.63
0.63
0.63
0.63
0.63 | 81.0
80.0
80.0
79.0
79.0
78.0
78.0
78.0
78.0
80.0
80.0
80.0
80 | BA:
35.2
35.3
35.3
35.5
35.1
34.9
34.8
34.8
34.8
34.8
34.8
34.8
34.8
34.8
34.8
34.8
34.7
34.5
34.9
34.9
35.0
BA:
35.0
35.0
34.9
35.0
35.0
35.0
35.0
35.0
34.9
35.0
35.0
35.0
35.0
35.0
35.0
35.0
35.0
35.0
35.0
35.0
35.0
35.0
35.0
35.0
35.0
35.0
35.0
35.0
35.0
35.0
35.0
35.0
35.0
35.0
35.0
35.0
35.0
35.0
35.0
35.0
35.0
35.0
35.0
35.0
35.0
35.0
35.0
35.0
35.0
35.0
35.0
35.0
35.0
35.0
35.0
35.0
35.0
35.0
35.0
35.0
35.0
35.0
35.0
35.0
35.0
35.0
35.0
35.0
35.0
35.0
35.0
35.0
35.0
35.0
35.0
35.0
35.0
35.0
35.0
35.0
35.0
35.0
35.0
35.0
35.0
35.0
35.0
35.0
35.0
35.0
35.0
35.0
35.0
35.0
35.0
35.0
35.0
35.0
35.0
35.0
35.0
35.0
35.0
35.0
35.0
35.0
35.0
35.0
35.0
35.0
35.0
35.0
35.0
35.0
35.0
35.0
35.0
35.0
35.0
35.0
35.0
35.0
35.0
35.0
35.0
35.0
35.0
35.0
35.0
35.0
35.0
35.0
35.0
35.0
35.0
35.0
35.0
35.0
35.0
35.0
35.0
35.0
35.0
35.0
35.0
35.0
35.0
35.0
35.0
35.0
35.0
35.0
35.0
35.0
35.0
35.0
35.0
35.0
35.0
35.0
35.0
35.0
35.0
35.0
35.0
35.0
35.0
35.0
35.0
35.0
35.0
35.0
35.0
35.0
35.0
35.0
35.0
35.0
35.0
35.0
35.0
35.0
35.0
35.0
35.0
35.0
35.0
35.0
35.0
35.0
35.0
35.0
35.0
35.0
35.0
35.0
35.0
35.0
35.0
35.0
35.0
35.0
35.0
35.0
35.0
35.0
35.0
35.0
35.0
35.0
35.0
35.0
35.0
35.0
35.0
35.0
35.0
35.0
35.0
35.0
35.0
35.0
35.0
35.0
35.0
35.0
35.0
35.0
35.0
35.0
35.0
35.0
35.0
35.0
35.0
35.0
35.0
35.0
35.0
35.0
35.0
35.0
35.0
35.0
35.0
35.0
35.0
35.0
35.0
35.0
35.0
35.0
35.0
35.0
35.0
35.0
35.0
35.0
35.0
35.0
35.0
35.0
35.0
35.0
35.0
35.0
35.0
35.0
35.0
35.0
35.0
35.0
35.0
35.0
35.0
35.0
35.0
35.0
35.0
35.0
35.0
35.0
35.0
35.0
35.0
35.0
35.0
35.0
35.0
35.0
35.0
35.0
35.0
35.0
35.0
35.0
35.0
35.0
35.0
35.0
35.0
35.0
35.0
35.0
35.0
35.0
35.0
35.0
35.0
35.0
35.0
35.0
35.0
35.0
35.0
35.0
35.0
35.0
35 |
SELINE
30.1
30.2
30.1
30.1
30.1
30.1
30.1
30.2
30.2
30.2
30.2
30.2
30.2
30.2
30.2
30.2
30.3
30.2
30.3
30.2
30.3
30.2
30.3
30.2
30.3
30.2
30.3
30.2
30.2
30.3
30.2
30.2
30.2
30.2
30.2
30.2
30.2
30.2
30.2
30.2
30.2
30.2
30.2
30.2
30.2
30.2
30.2
30.2
30.2
30.2
30.2
30.2
30.2
30.2
30.2
30.2
30.2
30.2
30.2
30.2
30.2
30.2
30.2
30.2
30.2
30.2
30.2
30.2
30.2
30.2
30.2
30.2
30.2
30.2
30.2
30.2
30.2
30.2
30.2
30.2
30.2
30.2
30.2
30.2
30.2
30.2
30.2
30.2
30.2
30.2
30.2
30.2
30.2
30.2
30.2
30.2
30.2
30.2
30.2
30.2
30.2
30.2
30.2
30.2
30.2
30.2
30.2
30.2
30.2
30.2
30.3
30.2
30.2
30.2
30.2
30.2
30.3
30.2
30.2
30.2
30.2
30.2
30.2
30.2
30.2
30.2
30.2
30.2
30.2
30.2
30.2
30.2
30.2
30.2
30.2
30.2
30.2
30.2
30.2
30.2
30.2
30.2
30.2
30.2
30.2
30.2
30.2
30.2
30.2
30.2
30.2
30.2
30.2
30.2
30.2
30.2
30.2
30.2
30.2
30.2
30.2
30.2
30.2
30.2
30.2
30.2
30.2
30.2
30.2
30.2
30.2
30.2
30.2
30.2
30.2
30.2
30.2
30.2
30.2
30.2
30.2
30.2
30.2
30.2
30.2
30.2
30.2
30.2
30.2
30.2
30.2
30.2
30.2
30.2
30.2
30.2
30.2
30.2
30.2
30.2
30.2
30.2
30.2
30.2
30.2
30.2
30.2
30.2
30.2
30.2
30.2
30.2
30.3
30.2
30.3
30.2
30.3
30.2
30.2
30.2
30.2
30.2
30.2
30.2
30.2
30.2
30.2
30.2
30.2
30.2
30.2
30.2
30.2
30.2
30.2
30.2
30.2
30.2
30.2
30.2
30.2
30.2
30.2
30.2
30.2
30.2
30.2
30.2
30.2
30.2
30.2
30.2
30.2
30.2
30.2
30.2
30.2
30.2
30.2
30.2
30.2
30.2
30.2
30.2
30.2
30.2
30.2
30.2
30.2
30.2
30.2
30.2
30.2
30.2
30.2
30.2
30.2
30.2
30.2
30.2
30.2
30.2
30.2
30.2
30.2
30.2
30.2
30.2
30.2
30.2
30.2
30.2
30.2
30.2
30.2
30.2
30.2
30.2
30.2
30.2
30.2
30.2
30.2
30.2
30.2
30.2
30.2
30.2
30.2
30.2
30.2
30.2
30.2
30.2
30.2
30.2
30.2
30.2
30.2
30.2
30.2
30.2
30.2
30.2
30.2
30.2
30.2
30.2
30.2
30.2
30.2
30.2
30.2
30.2
30.2
30.2
30.2
30.2
30.2
30.2 | 29.3
29.4
29.5
29.2
29.2
29.2
29.2
29.2
29.2
29.2 | 25.0
25.1
25.0
24.8
24.9
24.7
24.8
24.9
24.7
24.8
24.9
24.7
24.5
25.0
25.0
25.0
25.0
25.0
25.0
25.0
25 | 178 192 188 200 190 200 190 200 200 211 200 211 181 199 180 191 181 199 180 199 180 199 180 199 180 199 180 199 180 199 180 199 180 199 180 199 180 199 180 199 180 199 180 199 180 199 180 199 180 199 180 199 180 199 180 199 181 199 181 199 181 199 181 199 | 154
154
165
169
177
188
173
188
173
160
160
155
155
155
155
155
155
155
155
155
15 | 180
190
192
202
203
198
183
185
184
182
182
182
182
182
182
182
182 | 7.1
7.0
7.0
7.0
7.0
7.1
7.1
7.0
7.1
7.1
7.0
7.1
7.0
7.1
7.0
5.9
5.5
5.5
5.5
5.5
5.5
5.5
5.5
5.5
5.5 | 88.2
88.3
88.4
88.3
88.4
88.2
88.2
88.1
88.0
88.0
88.0
88.0
88.0
88.0
88.0
88.0
88.0
88.0
88.0
88.0
88.0
88.0
88.0
88.0
88.0
88.0
88.0
88.0
88.0
88.0
88.0
88.0
88.0
88.0
88.0
88.0
88.0
88.0
88.0
88.0
88.0
88.0
88.0
88.0
88.0
88.0
88.0
88.0
88.0
88.0
88.0
88.0
88.0
88.0
88.0
88.0
88.0
88.0
88.0
88.0
88.0
88.0
88.0
88.0
88.0
88.0
88.0
88.0
88.0
88.0
88.0
88.0
88.0
88.0
88.0
88.0
88.0
88.0
88.0
88.0
88.0
88.0
88.0
88.2
88.2
88.3
88.4
88.2
88.2
88.2
88.2
88.3
88.4
88.2
88.2
88.2
88.2
88.2
88.2
88.2
88.2
88.2
88.2
88.2
88.2
88.2
88.2
88.2
88.2
88.2
88.2
88.2
88.2
88.2
88.2
88.2
88.2
88.2
88.2
88.2
88.2
88.2
88.2
88.2
88.2
88.2
88.2
88.2
88.2
88.2
88.2
88.2
88.2
88.2
88.2
88.2
88.2
88.2
88.2
88.2
88.2
88.2
88.2
88.2
88.2
88.2
88.2
88.2
88.2
88.2
88.2
88.2
88.2
88.2
88.2
88.2
88.2
88.2
88.2
88.2
88.2
88.2
88.2
88.2
88.2
88.2
88.2
88.2
88.2
88.2
88.2
88.2
88.2
88.2
88.2
88.2
88.2
88.2
88.2
88.2
88.2
88.2
88.2
88.2
88.2
88.2
88.2
88.2
88.2
88.2
88.2
88.2
88.2
88.2
88.2
88.2
88.2
88.2
88.2
88.2
88.2
88.2
88.2
88.2
88.2
88.2
88.2
88.2
88.2
88.2
88.2
88.2
88.2
88.2
88.2
88.2
88.2
88.2
88.2
88.2
88.2
88.2
88.2
88.2
88.2
88.2
88.2
88.2
88.2
88.2
88.2
88.2
88.2
88.2
88.2
88.2
88.2
88.2
88.2
88.2
88.2
88.2
88.2
88.2
88.2
88.2
88.2
88.2
88.2
88.2
88.2
88.2
88.2
88.2
88.2
88.2
88.2
88.2
88.2
88.2
88.2
88.2
88.2
88.2
88.2
88.2
88.2
88.2
88.2
88.2
88.2
88.2
88.2
88.2
88.2
88.2
88.2
88.2
88.2
88.2
88.2
88.2
88.2
88.2
88.2
88.2
88.2
88.2
88.2
88.2
88.2
88.2
88.2
88.2
88.2
88.2
88.2
88.2
88.2
88.2
88.2
88.2
88.2
88.2
88.2
88.2
88.2
88.2
88.2
88.2
88.2
88.2
88.2
88.2
88.2
88.2
88.2
88.2
88.2
88.2
88.2
88.2
88.2
88.2
88.2
88.2
88.2
88.2
88.2
88.2
88.2
88.2
88.2
88.2
88.2
88.2
88.2
88.2
88.2
88.2
88.2 |
20.21
20.34
20.54
20.55
20.25
20.22
20.23
20.84
20.25
20.23
20.84
20.25
20.23
20.84
20.21
20.31
20.71
21.41
20.71
20.53
20.71
20.53
20.63
20.68
20.30
20.68
20.30
20.51
20.68
20.30
20.51
20.52
20.52
20.52
20.52
20.52
20.52
20.52
20.52
20.52
20.52
20.52
20.52
20.55
20.55
20.55
20.55
20.55
20.55
20.55
20.55
20.55
20.55
20.55
20.55
20.55
20.55
20.55
20.55
20.55
20.55
20.55
20.55
20.55
20.55
20.55
20.55
20.55
20.55
20.55
20.55
20.55
20.55
20.55
20.55
20.55
20.55
20.55
20.55
20.55
20.55
20.55
20.55
20.55
20.55
20.55
20.55
20.55
20.55
20.55
20.55
20.55
20.55
20.55
20.55
20.55
20.55
20.55
20.55
20.55
20.55
20.55
20.55
20.55
20.55
20.55
20.55
20.55
20.55
20.55
20.55
20.55
20.55
20.55
20.55
20.55
20.55
20.55
20.55
20.55
20.55
20.55
20.55
20.55
20.55
20.55
20.55
20.55
20.55
20.55
20.55
20.55
20.55
20.55
20.55
20.55
20.55
20.55
20.55
20.55
20.55
20.55
20.55
20.55
20.55
20.55
20.55
20.55
20.55
20.55
20.55
20.55
20.55
20.55
20.55
20.55
20.55
20.55
20.55
20.55
20.55
20.55
20.55
20.55
20.55
20.55
20.55
20.55
20.55
20.55
20.55
20.55
20.55
20.55
20.55
20.55
20.55
20.55
20.55
20.55
20.55
20.55
20.55
20.55
20.55
20.55
20.55
20.55
20.55
20.55
20.55
20.55
20.55
20.55
20.55
20.55
20.55
20.55
20.55
20.55
20.55
20.55
20.55
20.55
20.55
20.55
20.55
20.55
20.55
20.55
20.55
20.55
20.55
20.55
20.55
20.55
20.55
20.55
20.55
20.55
20.55
20.55
20.55
20.55
20.55
20.55
20.55
20.55
20.55
20.55
20.55
20.55
20.55
20.55
20.55
20.55
20.55
20.55
20.55
20.55
20.55
20.55
20.55
20.55
20.55
20.55
20.55
20.55
20.55
20.55
20.55
20.55
20.55
20.55
20.55
20.55
20.55
20.55
20.55
20.55
20.55
20.55
20.55
20.55
20.55
20.55
20.55
20.55
20.55
20.55
20.55
20.55
20.55
20.55
20.55
20.55
20.55
20.55
20.55
20.55
20.55
20.55
20.55
20.55
20.55
20.55
20.55
20.55
20.55
20.55
20.55
20.55
20.55
20.55
20.55
20.55
20.55
20.55
20.55
20.55
20.55
20.55
20.55
20.55
20.55
20.55
20.55
20.55
20.55
20.55
20.55
20.55
20.55
20.55
20.55
20.55
20.55
20.55
20.55
20.55
20.55
20.55
20.55
20.55
20.55
20.55
20.55
20.55
20.55
20.55
20.55
20.55
20.55
20.55
20.55
20.55
20.55
20.55
20.55
20.55
20.55 | 32.94
34.50
34.27
34.48
34.63
34.72
34.48
34.60
34.92
35.34
35.34
35.93
34.90
34.90
34.90
34.90
34.90
34.90
34.90
34.90
34.90
34.90
34.90
34.90
34.90
34.90
34.90
34.90
34.90
34.90
34.90
34.90
34.90
34.90
34.90
34.90
34.90
34.90
34.90
34.90
34.90
34.90
34.90
34.90
34.90
34.90
34.90
34.90
34.90
34.90
34.90
34.90
34.90
34.90
34.90
34.90
34.90
34.90
34.90
34.90
34.90
34.90
34.90
34.90
34.90
34.90
34.90
34.90
34.90
34.90
34.90
34.90
34.90
34.90
34.90
34.90
34.90
34.90
34.90
34.90
34.90
34.90
34.90
34.90
34.90
34.90
34.90
34.90
34.90
34.90
34.90
34.90
34.90
34.90
34.90
34.90
34.90
34.90
34.90
34.90
34.90
34.90
34.90
34.90
34.90
34.90
34.90
34.90
34.90
34.90
34.90
34.90
34.90
34.90
34.90
34.90
34.90
34.90
34.90
34.90
34.90
34.90
34.90
34.90
34.90
34.90
34.90
34.90
34.90
34.90
34.90
34.90
34.90
34.90
34.90
34.90
34.90
34.90
34.90
34.90
34.90
34.90
34.90
34.90
34.90
34.90
34.90
34.90
34.90
34.90
34.90
34.90
34.90
34.90
34.90
34.90
34.90
34.90
34.90
34.90
34.90
34.90
34.90
34.90
34.90
34.90
34.90
34.90
34.90
34.90
34.90
34.90
34.90
34.90
34.90
34.90
34.90
34.90
34.90
34.90
34.90
34.90
34.90
34.90
34.90
34.90
34.90
34.90
34.90
34.90
34.90
34.90
34.90
34.90
34.90
34.90
34.90
34.90
34.90
34.90
34.90
34.90
34.90
34.90
34.90
34.90
34.90
34.90
34.90
34.90
34.90
34.90
34.90
34.90
34.90
34.90
34.90
34.90
34.90
34.90
34.90
34.90
34.90
34.90
34.90
34.90
34.90
34.90
34.90
34.90
34.90
34.90
34.90
34.90
34.90
34.90
34.90
34.90
34.90
34.90
34.90
34.90
34.90
34.90
34.90
34.90
34.90
34.90
34.90
34.90
34.90
34.90
34.90
34.90
34.90
34.90
34.90
34.90
34.90
34.90
34.90
34.90
34.90
34.90
34.90
34.90
34.90
34.90
34.90
34.90
34.90
34.90
34.90
34.90
34.90
34.90
34.90
34.90
34.90
34.90
34.90
34.90
34.90
34.90
34.90
34.90
34.90
34.90
34.90
34.90
34.90
34.90
34 | 69.00
71.00
71.00
72.00
72.40
72.40
72.40
70.80
70.30
70.00
70.00
70.00
70.00
70.00
70.00
70.00
70.00
70.00
70.00
70.00
70.00
70.00
70.00
70.00
70.00
70.00
70.00
70.00
70.00
70.00
70.00
70.00
70.00
70.00
70.00
70.00
70.00
70.00
70.00
70.00
70.00
70.00
70.00
70.00
70.00
70.00
70.00
70.00
70.00
70.00
70.00
70.00
70.00
70.00
70.00
70.00
70.00
70.00
70.00
70.00
70.00
70.00
70.00
70.00
70.00
70.00
70.00
70.00
70.00
70.00
70.00
70.00
70.00
70.00
70.00
70.00
70.00
70.00
70.00
70.00
70.00
70.00
70.00
70.00
70.00
70.00
70.00
70.00
70.00
70.00
70.00
70.00
70.00
70.00
70.00
70.00
70.00
70.00
70.00
70.00
70.00
70.00
70.00
70.00
70.00
70.00
70.00
70.00
70.00
70.00
70.00
70.00
70.00
70.00
70.00
70.00
70.00
70.00
70.00
70.00
70.00
70.00
70.00
70.00
70.00
70.00
70.00
70.00
70.00
70.00
70.00
70.00
70.00
70.00
70.00
70.00
70.00
70.00
70.00
70.00
70.00
70.00
70.00
70.00
70.00
70.00
70.00
70.00
70.00
70.00
70.00
70.00
70.00
70.00
70.00
70.00
70.00
70.00
70.00
70.00
70.00
70.00
70.00
70.00
70.00
70.00
70.00
70.00
70.00
70.00
70.00
70.00
70.00
70.00
70.00
70.00
70.00
70.00
70.00
70.00
70.00
70.00
70.00
70.00
70.00
70.00
70.00
70.00
70.00
70.00
70.00
70.00
70.00
70.00
70.00
70.00
70.00
70.00
70.00
70.00
70.00
70.00
70.00
70.00
70.00
70.00
70.00
70.00
70.00
70.00
70.00
70.00
70.00
70.00
70.00
70.00
70.00
70.00
70.00
70.00
70.00
70.00
70.00
70.00
70.00
70.00
70.00
70.00
70.00
70.00
70.00
70.00
70.00
70.00
70.00
70.00
70.00
70.00
70.00
70.00
70.00
70.00
70.00
70.00
70.00
70.00
70.00
70.00
70.00
70.00
70.00
70.00
70.00
70.00
70.00
70.00
70.00
70.00
70.00
70.00
70.00
70.00
70.00
70.00
70.00
70.00
70.00
70.00
70.00
70.00
70.00
70.00
70.00
70.00
70.00
70.00
70.00
70.00
70.00
70.00
70.00
70.00
70.00
70.00
70.00
70.00
70.00
70.00
70.00
70.00
70.00
70.00
70.00
70.00
70.00
70.00
70.00
70.00
70.00
70.00
70.00
70.00
70.00
70.00
70.00
70.00
70.00
70.00
70.00
70.00
70.00
70.00
70.00
70.00
70.00
70.00
70.00
70.00
70.00
70.00
70.00
70.00
70.00
70.00
70.00
70.00
70.00
70.00
70.00
70.00
70.00
70.00
70.00
70.00
70.00
70.00
70.00
70.00
70.00
70.00
70.000 | 16.30 14.90 14.90 14.90 14.90 14.90 14.90 15.50 15.50 15.50 15.50 15.50 15.50 15.50 15.50 15.50 15.20 15.00 15.00 | 86.8
86.7
86.4
86.6
86.6
86.5
86.7
86.6
86.7
86.6
86.7
86.6
86.6
86.6
 | 19.41
19.23
19.25
20.25
20.25
20.29
20.02
18.91
19.36
18.90
19.28
19.04
18.74
20.15
18.74
18.74
20.15
18.75
18.76
18.95
18.76
19.40
12.77
19.05
21.93
19.29
19.29
19.29 | 12.45
12.64
12.85
12.64
12.85
12.84
13.15
12.53
12.45
12.53
12.46
12.44
12.40
12.43
12.44
12.43
12.44
12.43
12.40
12.41
12.35
12.37
12.37
12.37
12.37
12.41
12.41
12.41 | 3.07
2.474
2.748
3.135
2.889
3.18
2.918
3.132
3.106
3.111
3.084
2.984
3.125
3.112
3.106
3.111
3.084
2.984
3.125
3.125
3.125
3.132
2.934
3.051
3.837
3.857
3.837
3.857
3.837
3.857
3.837
3.857
3.837
3.857
3.837
3.857
3.857
3.857
3.857
3.857
3.857
3.857
3.857
3.857
3.857
3.857
3.857
3.857
3.857
3.857
3.857
3.857
3.857
3.857
3.857
3.857
3.857
3.857
3.857
3.857
3.857
3.857
3.857
3.857
3.857
3.857
3.857
3.857
3.857
3.857
3.857
3.857
3.857
3.857
3.857
3.857
3.857
3.857
3.857
3.857
3.857
3.857
3.857
3.857
3.857
3.857
3.857
3.857
3.857
3.857
3.857
3.857
3.857
3.857
3.857
3.857
3.857
3.857
3.857
3.857
3.857
3.857
3.857
3.857
3.857
3.857
3.857
3.857
3.857
3.857
3.857
3.857
3.857
3.857
3.857
3.857
3.857
3.857
3.857
3.857
3.857
3.857
3.857
3.857
3.857
3.857
3.857
3.857
3.857
3.857
3.857
3.857
3.857
3.857
3.857
3.857
3.857
3.857
3.857
3.857
3.857
3.857
3.857
3.857
3.857
3.857
3.857
3.857
3.857
3.857
3.857
3.857
3.857
3.857
3.857
3.857
3.857
3.857
3.857
3.857
3.857
3.857
3.857
3.857
3.857
3.857
3.857
3.857
3.857
3.857
3.857
3.857
3.857
3.857
3.857
3.857
3.857
3.857
3.857
3.857
3.857
3.857
3.857
3.857
3.857
3.857
3.857
3.857
3.857
3.857
3.857
3.857
3.857
3.857
3.857
3.857
3.857
3.857
3.857
3.857
3.857
3.857
3.857
3.857
3.857
3.857
3.857
3.857
3.857
3.857
3.857
3.857
3.857
3.857
3.857
3.857
3.857
3.857
3.857
3.857
3.857
3.857
3.857
3.857
3.857
3.857
3.857
3.857
3.857
3.857
3.857
3.857
3.857
3.857
3.857
3.857
3.857
3.857
3.857
3.857
3.857
3.857
3.857
3.857
3.857
3.857
3.857
3.857
3.857
3.857
3.857
3.857
3.857
3.857
3.857
3.857
3.857
3.857
3.857
3.857
3.857
3.857
3.857
3.857
3.857
3.857
3.857
3.857
3.857
3.857
3.857
3.857
3.857
3.857
3.857
3.857
3.857
3.857
3.857
3.857
3.857
3.857
3.857
3.857
3.857
3.857
3.857
3.857
3.857
3.857
3.857
3.857
3.857
3.857
3.857
3.857
3.857
3.857
3.857
3.857
3.857
3.857
3.857
3.857
3.857
3.857
3.857
3.857
3.857
3.857
3.857
3.857
3.857
3.857
3.857
3.857
3.857
3.857
3.857
3.857
3.857
3.857
3.857
3.857
3.857
3.857
3.857
3.857
3.857
3.857
3.8577
3.8577
3.8577
3.8577
3.8577
3.8577
3.8577
3.8577
3.8577
3.857 |
0.782
0.783
0.783
0.778
0.778
0.778
0.783
0.778
0.784
0.786
0.786
0.786
0.786
0.786
0.786
0.786
0.786
0.786
0.786
0.786
0.786
0.786
0.786
0.786
0.786
0.786
0.786
0.786
0.786
0.786
0.786
0.786
0.786
0.786
0.786
0.786
0.786
0.786
0.786
0.786
0.786
0.786
0.786
0.786
0.786
0.786
0.786
0.786
0.786
0.786
0.786
0.786
0.786
0.786
0.786
0.786
0.786
0.786
0.786
0.786
0.786
0.786
0.786
0.786
0.786
0.786
0.786
0.786
0.786
0.786
0.786
0.786
0.786
0.786
0.786
0.786
0.786
0.786
0.786
0.786
0.786
0.786
0.786
0.786
0.786
0.786
0.786
0.786
0.786
0.786
0.786
0.786
0.786
0.786
0.786
0.786
0.786
0.786
0.786
0.786
0.786
0.786
0.786
0.786
0.786
0.786
0.786
0.786
0.786
0.786
0.786
0.786
0.786
0.786
0.786
0.786
0.786
0.786
0.786
0.786
0.786
0.786
0.786
0.786
0.786
0.786
0.786
0.786
0.786
0.786
0.786
0.786
0.786
0.786
0.786
0.786
0.786
0.786
0.786
0.786
0.786
0.786
0.786
0.786
0.786
0.786
0.786
0.786
0.786
0.786
0.786
0.786
0.786
0.786
0.786
0.786
0.786
0.786
0.786
0.786
0.786
0.786
0.786
0.786
0.786
0.786
0.786
0.786
0.786
0.786
0.786
0.786
0.786
0.786
0.786
0.786
0.786
0.786
0.786
0.786
0.786
0.786
0.786
0.786
0.786
0.786
0.786
0.786
0.786
0.786
0.786
0.786
0.786
0.786
0.786
0.786
0.786
0.786
0.786
0.786
0.786
0.786
0.786
0.786
0.786
0.786
0.786
0.786
0.786
0.786
0.786
0.786
0.786
0.786
0.786
0.786
0.786
0.786
0.786 | 2 1.3.2 7 1.1.3 8 1.1.4 8 1.1.1 8 1.1.1 8 1.1.1 9 1.0.1 1.1.1 1.1.2 1.1.2 1.1.2 1.1.3 1.1.1 5 1.1.2 1.1.1 1.1.1 5 1.1.2 1.1.1 1.1.1 5 1.1.2 1.1.1 1.1.1 5 1.1.2 1.1.1 1.1.1 5 1.1.2 1.1.1 1.1.1 5 1.1.2 1.1.2 1.1.1 5 1.1.1 5 1.1.1 1.1.2 1.1.1 1.1.2 1.1.1 1.1.2 1.1.1 1.1.1 1.1.1 1.1.1 1.1.1 1.1.1 1.1.1 | 30 10 30 10 30 10 30 10 30 10 30 10 30 10 30 10 30 10 30 10 30 10 30 10 30 10 30 10 30 10 30 10 30 10 30 10 30 10 30 12 30 12 30 10 30 10 | .1 2 .3 1 .6 1 .7 1 .9 2 .1 2 .2 2 .2 2 .2 2 .2 2 .1 2 .2 2 .1 2 .2 2 .2 2 .2 2 .2 2 .2 2 .2 2 .2 2 .2 2 .3 .3 .3 .3 .3 .3 .3 .3 .2 .1 .2 .1 .3 .1 .3 .1 .3 .1 .3 .1 .2 .1 .2 .1

 | 5 | | |
 |

 | | | | | | | | |
 | | | | | | | | |
 | | | | | | |
 | | | | | |
| 06/22/10
06/22/10
06/23/10
06/23/10
06/29/10
06/29/10
06/30/10
07/07/10
07/07/10
07/07/10
07/13/10
07/14/10
07/14/10
07/14/10
07/14/10
07/15/10
07/12/10
07/22/10
07/22/10
07/22/10
07/22/10
07/22/10
07/22/10
07/22/10
07/22/10
07/22/10
07/22/10
07/22/10
07/22/10
07/22/10
07/22/10
07/22/10
07/22/10
07/22/10
07/22/10
07/22/10
07/22/10
07/22/10
07/22/10
07/22/10
07/22/10
07/22/10
07/22/10
07/23/10
00ptimized Isobari
07/31/10
08/03/10
08/03/10
08/03/10
08/03/10
08/03/10 | 11:38 13972.2 1397.6 13977.6 12:32 1397.6 12:17 14042.0 12:17 14042.0 11:36 14073.6 11:31 1409.0 10:37 14143.2 11:34 1419.9 10:47 14143.2 12:17 14252.1 12:16 1422.2 12:17 1422.2 12:10 1423.2 12:11 1424.2 12:12 14276.0 12:10 1432.4 12:20 14372.2 12:20 14372.2 12:20 14372.4 12:20 14376.0 12:20 14374.4 12:30 14442.0 12:30 14442.4 12:30 14442.4 12:30 14442.4 12:31 14007.4 12:41 14560.1 12:42 14560.1 12:44 14560.1 12:45 <

 | 72.5%
71.5%
71.6%
71.4%
71.4%
71.4%
71.4%
71.4%
71.9%
71.9%
71.9%
71.9%
71.9%
71.9%
71.9%
71.9%
71.9%
71.9%
71.9%
71.7%
72.0%
71.7%
72.0%
71.7%
71.8%
71.5%
71.5%
71.5%
71.5%
71.5% | ion Hydranautics ES 81.1% 14.8 81.0% 14.8 80.0% 14.8 80.9% 14.8 80.9% 14.8 80.9% 14.8 80.9% 14.8 81.9% 14.8 81.9% 14.8 81.1% 14.5 80.6% 14.8 80.6% 14.8 80.6% 14.8 80.7% 14.8 80.7% 14.8 80.7% 14.8 80.7% 14.8 80.7% 14.8 80.7% 14.8 80.7% 14.8 80.7% 14.8 80.7% 14.8 80.7% 14.8 80.7% 14.8 80.7% 14.8 80.7% 14.8 81.0% 14.8 81.0% 14.8 80.7% 14.8 81.0% 14.8 81.0% 14.8 <td>PA
 I Membr PA I Membr 8 17.74 8 17.74 8 17.74 8 18.72 11 18.44 5 18.51 5 18.51 6 18.62 6 18.62 6 18.62 6 18.00 6 18.00 6 18.00 5 18.00 6 18.00 5 18.00 5 18.00 5 18.00 5 18.00 5 18.00 5 18.00 5 18.00 5 18.00 5 18.00 5 18.13 7 1 8 1 1 18.26 7 18.26 8 18.13 9 18.26 18</td> <td>anes
8.38
7.66
7.66
7.20
7.10
7.97
7.97
7.97
7.97
7.97
7.97
7.97
7.97
7.97
7.97
7.97
7.97
7.97
7.97
7.97
7.97
7.97
7.97
7.97
7.97
7.97
7.97
7.97
7.97
7.97
7.87
7.82
7.82
7.82
7.82
7.82
7.82
7.82
7.82
7.82
7.82
7.82
7.82
7.82
7.82
7.82
7.82
7.82
7.82
7.82
7.82
7.82
7.82
7.82
7.82
7.82
7.82
7.82
7.82
7.82
7.82
7.82
7.82
7.82
7.82
7.82
7.82
7.82
7.82
7.82
7.82
7.82
7.82
7.82
7.82
7.82
7.82
7.82
7.82
7.82
7.82
7.82
7.82
7.82
7.82
7.82
7.82
7.82
7.82
7.82
7.82
7.82
7.82
7.82
7.82
7.82
7.82
7.82
7.82
7.82
7.82
7.82
7.82
7.82
7.82
7.82
7.82
7.82
7.82
7.82
7.82
7.82
7.82
7.82
7.82
7.82
7.82
7.82
7.82
7.82
7.82
7.82
7.82
7.82
7.82
7.82
7.82
7.82
7.82
7.82
7.82
7.82
7.82
7.82
7.82
7.82
7.82
7.82
7.82
7.82
7.82
7.82
7.82
7.82
7.82
7.82
7.82
7.82
7.82
7.82
7.82
7.82
7.82
7.82
7.82
7.82
7.82
7.82
7.82
7.82
7.82
7.82
7.82
7.82
7.82
7.82
7.82
7.82
7.82
7.82
7.82
7.82
7.82
7.82
7.82
7.82
7.82
7.82
7.82
7.82
7.82
7.82
7.82
7.82
7.82
7.82
7.82
7.82
7.82
7.82
7.82
7.82
7.82
7.82
7.82
7.82
7.82
7.82
7.82
7.82
7.82
7.82
7.82
7.82
7.82
7.82
7.82
7.82
7.82
7.82
7.82
7.82
7.82
7.82
7.82
7.82
7.82
7.82
7.82
7.82
7.82
7.82
7.82
7.82
7.82
7.82
7.82
7.82
7.82
7.82
7.82
7.82
7.82
7.82
7.82
7.82
7.82
7.82
7.82
7.82
7.82
7.82
7.82
7.82
7.82
7.82
7.82
7.82
7.82
7.82
7.82
7.82
7.82
7.82
7.82
7.82
7.82
7.82
7.82
7.82
7.82
7.82
7.82
7.82
7.82
7.82
7.82
7.82
7.82
7.82
7.82
7.82
7.82
7.82
7.82
7.82
7.82
7.82
7.82
7.82
7.82
7.82
7.82
7.82
7.82
7.82
7.82
7.82
7.82
7.82
7.82
7.82
7.82
7.82
7.82
7.82
7.82
7.82
7.82
7.82
7.82
7.82
7.82
7.82
7.82
7.82
7.82
7.82
7.82
7.82
7.82
7.82
7.82
7.82
7.82
7.82
7.82
7.82
7.82
7.82
7.82
7.82
7.82
7.82
7.82
7.82
7.82
7.82
7.82
7.82
7.82
7.82
7.82
7.82
7.82
7.82
7.82
7.82
7.82
7.82</td> <td>0.63
0.64
0.65
0.67
0.66
0.63
0.63
0.63
0.63
0.63
0.63
0.63</td> <td>81.0
80.0
80.0
79.0
79.0
78.0
78.0
78.0
78.0
80.0
80.0
80.0
80</td> <td>BA:
35.2
35.3
35.5
35.1
35.5
35.1
34.9
34.8
34.8
34.8
34.8
34.8
34.8
34.8
34.8
34.8
34.8
34.8
34.8
34.8
34.8
34.8
34.8
34.8
34.8
34.8
34.8
34.8
34.8
34.8
34.8
34.8
34.8
34.8
34.8
34.8
34.8
34.8
34.8
34.8
34.8
34.8
34.8
34.8
34.8
34.8
34.8
34.8
34.8
34.8
34.8
34.8
34.8
34.8
34.8
34.8
34.8
34.8
34.8
34.8
34.8
34.8
34.8
34.8
34.8
34.8
34.8
34.8
34.8
34.8
34.8
34.8
34.8
34.8
34.8
34.8
34.8
34.8
34.8
34.8
34.8
34.8
34.8
34.8
34.8
34.8
34.8
34.8
34.8
34.8
34.9
34.9
34.9
34.9
35.0
BAX
34.9
35.0
35.0
35.0
35.0
35.0
35.0
35.0
35.0
35.0
35.0
35.0
35.0
35.0
35.0
35.0
35.0
35.0
35.0
35.0
35.0
35.0
35.0
35.0
35.0
35.0
35.0
35.0
35.0
35.0
35.0
35.0
35.0
35.0
35.0
35.0
35.0
35.0
35.0
35.0
35.0
35.0
35.0
35.0
35.0
35.0
35.0
35.0
35.0
35.0
35.0
35.0
35.0
35.0
35.0
35.0
35.0
35.0
35.0
35.0
35.0
35.0
35.0
35.0
35.0
35.0
35.0
35.0
35.0
35.0
35.0
35.0
35.0
35.0
35.0
35.0
35.0
35.0
35.0
35.0
35.0
35.0
35.0
35.0
35.0
35.0
35.0
35.0
35.0
35.0
35.0
35.0
35.0
35.0
35.0
35.0
35.0
35.0
35.0
35.0
35.0
35.0
35.0
35.0
35.0
35.0
35.0
35.0
35.0
35.0
35.0
35.0
35.0
35.0
35.0
35.0
35.0
35.0
35.0
35.0
35.0
35.0
35.0
35.0
35.0
35.0
35.0
35.0
35.0
35.0
35.0
35.0
35.0
35.0
35.0
35.0
35.0
35.0
35.0
35.0
35.0
35.0
35.0
35.0
35.0
35.0
35.0
35.0
35.0
35.0
35.0
35.0
35.0
35.0
35.0
35.0
35.0
35.0
35.0
35.0
35.0
35.0
35.0
35.0
35.0
35.0
35.0
35.0
35.0
35.0
35.0
35.0
35.0
35.0
35.0
35.0
35.0
35.0
35.0
35.0
35.0
35.0
35.0
35.0
35.0
35.0
35.0
35.0
35.0
35.0
35.0
35.0
35.0
35.0
35.0
35.0
35.0
35.0
35.0
35.0
35.0
35.0
35.0
35.0
35.0
35.0
35.0
35.0
35.0
35.0
35.0
35.0
35.0
35.0
35.0
35.0
35.0
35.0
35.0
35.0
35.0
35.0
35.0
35.0
35.0
35.0
35.0
35.0
35.0
35.0
35.0
35.0
35.0
35.0
35.0
35.0
35.0
35.0
35.0
35.0
35.0
35.0
35.0
35.0
35</td>
<td>SELINE
30.1
30.2
30.1
30.2
30.1
30.1
30.2
30.2
30.2
30.2
30.2
30.2
30.2
30.2
30.2
30.2
30.2
30.3
30.2
30.3
30.2
30.3
30.2
30.3
30.2
30.3
30.2
30.3
30.2
30.3
30.2
30.3
30.2
30.3
30.2
30.3
30.2
30.3
30.2
30.3
30.2
30.3
30.2
30.3
30.2
30.3
30.2
30.3
30.2
30.3
30.2
30.3
30.2
30.3
30.2
30.3
30.2
30.3
30.2
30.3
30.2
30.3
30.2
30.3
30.2
30.3
30.2
30.3
30.2
30.3
30.2
30.3
30.2
30.3
30.2
30.3
30.2
30.3
30.2
30.3
30.2
30.3
30.2
30.3
30.2
30.3
30.2
30.3
30.2
30.3
30.2
30.3
30.2
30.3
30.2
30.3
30.2
30.3
30.2
30.3
30.2
30.3
30.2
30.3
30.2
30.3
30.2
30.3
30.2
30.3
30.2
30.3
30.2
30.3
30.2
30.3
30.2
30.3
30.2
30.2
30.3
30.2
30.3
30.2
30.2
30.2
30.2
30.2
30.2
30.2
30.2
30.2
30.2
30.2
30.2
30.2
30.2
30.2
30.2
30.2
30.2
30.2
30.2
30.2
30.2
30.2
30.2
30.2
30.2
30.2
30.2
30.2
30.2
30.2
30.2
30.3
30.2
30.3
30.2
30.3
30.2
30.3
30.2
30.3
30.2
30.3
30.2
30.3
30.2
30.3
30.2
30.3
30.2
30.3
30.2
30.3
30.2
30.3
30.2
30.2
30.2
30.3
30.2
30.2
30.2
30.3
30.2
30.2
30.2
30.2
30.2
30.2
30.2
30.2
30.2
30.2
30.2
30.2
30.2
30.2
30.2
30.2
30.2
30.2
30.2
30.2
30.2
30.2
30.2
30.2
30.2
30.2
30.2
30.2
30.2
30.2
30.2
30.2
30.2
30.2
30.2
30.2
30.2
30.2
30.2
30.2
30.2
30.2
30.2
30.2
30.2
30.2
30.2
30.2
30.2
30.2
30.2
30.2
30.2
30.2
30.2
30.2
30.2
30.2
30.2
30.2
30.2
30.2
30.2
30.2
30.2
30.2
30.2
30.2
30.2
30.2
30.2
30.2
30.2
30.2
30.2
30.2
30.2
30.2
30.2
30.2
30.2
30.2
30.2
30.2
30.2
30.2
30.2
30.2
30.2
30.2
30.2
30.2
30.2
30.2
30.2
30.2
30.2
30.2
30.2
30.2
30.2
30.2
30.2
30.2
30.2
30.2
30.2
30.2
30.2
30.2
30.2
30.2
30.2
30.2
30.2
30.2
30.2
30.2
30.2
30.2
30.2
30.2
30.2
30.2
30.2
30.2
30.2
30.2
30.2
30.2
30.2
30.2
30.2
30.2
30.2
30.2
30.2
30.2
30.2
30.2
30.2
30.2
30.2
30.2
30.2
30.2
30.2
30.2
30.2
30.2
30.2
30.2
30.2
30.2</td> <td>29.3
29.4
29.2
29.2
29.3
29.4
29.2
29.2
29.2
29.2
29.2
29.2
29.2</td> <td>25.0
25.1
25.0
24.8
24.9
24.7
24.8
24.9
24.7
24.8
24.9
25.0
25.0
25.0
25.0
25.0
25.0
25.0
25.0</td> <td>178 199 188 200 190 200 200 211 200 211 200 211 181 199 180 191 181 199 180 199 180 199 180 199 180 199 180 199 180 199 180 199 180 199 180 199 180 199 180 199 180 199 180 199 180 199 180 199 180 199 181 199 181 199 181 199 181 199 181 199 181 199 182 199</td> <td>154 165 169 167 177 180 177 180 160 160 161 162 155 158 158 159 159 159 159 159 159 159 159 159 159 159 159 159 159 159 159 158 158 158 158 158 158 158 158 158 158 158 158 158 158 158 158 158 158 158 160</td> <td>180
190
192
202
203
198
183
185
184
182
182
182
182
182
182
182
182
182
182</td> <td>7.1
7.0
7.0
7.0
7.0
7.1
7.1
7.0
7.1
7.1
7.0
7.1
7.0
7.1
7.0
5.9
5.5
5.5
5.5
5.5
5.5
5.5
5.5
5.5
5.5</td> <td>88.2
88.3
88.4
88.3
88.4
88.2
88.2
88.2
88.2
88.2
88.0
88.0
88.0
88.0
88.0
88.4
88.2
88.2
88.3
88.4
88.2
88.3
88.4
88.3
88.4
88.3
88.4
88.2
88.3
88.4
88.2
88.2
88.2
88.2
88.2
88.2
88.2
88.2
88.2
88.2
88.2
88.3
88.4
88.4
88.3
88.4
88.4
88.4
88.5
88.4
88.5
88.4
88.5
88.4
88.5
88.5
88.5
88.5
88.5
88.5
88.5
88.5
88.5
88.5
88.5
88.5
88.5
88.5
88.5
88.5
88.5
88.5
88.5
88.5
88.5
88.5
88.5
88.5
88.5
88.5
88.5
88.5
88.5
88.5
88.5
88.5
88.5
88.5
88.5
88.5
88.5
88.5
88.5
88.5
88.5
88.5
88.5
88.5
88.5
88.5
88.5
88.5
88.5
88.5
88.5
88.5
88.5
88.5
88.5
88.5
88.5
88.5
88.5
88.5
88.5
88.5
88.5
88.5
88.5
88.5
88.5
88.5
88.5
88.5
88.5
88.5
88.5
88.5
88.5
88.5
88.5
88.5
88.5
88.5
88.5
88.5
88.5
88.5
88.5
88.5
88.5
88.5
88.5
88.5
88.5
88.5
88.5
88.5
88.5
88.5
88.5
88.5
88.5
88.5
88.5
88.5
88.5
88.5
88.5
88.5
88.5
88.5
88.5
88.5
88.5
88.5
88.5
88.5
88.5
88.5
88.5
88.5
88.5
88.5
88.5
88.5
88.5
88.5
88.5
88.5
88.5
88.5
88.5
88.5
88.5
88.5
88.5
88.5
88.5
88.5
88.5
88.5
88.5
88.5
88.5
88.5
88.5
88.5
88.5
88.5
88.5
88.5
88.5
88.5
88.5
88.5
88.5
88.5
88.5
88.5
88.5
88.5
88.5
88.5
88.5
88.5
88.5
88.5
88.5
88.5
88.5
88.5
88.5
88.5
88.5
88.5
88.5
88.5
88.5
88.5
88.5
88.5
88.5
88.5
88.5
88.5
88.5
88.5
88.5
88.5
88.5
88.5
88.5
88.5
88.5
88.5
88.5
88.5
88.5
88.5
88.5
88.5
88.5
88.5
88.5
88.5
88.5
88.5
88.5
88.5
88.5
88.5
88.5
88.5
88.5
88.5
88.5
88.5
88.5
88.5
88.5
88.5
88.5
88.5
88.5
88.5
88.5
88.5
88.5
88.5
88.5
88.5
88.5
88.5
88.5
88.5
88.5
88.5
88.5
88.5
88.5
88.5
88.5
88.5
88.5
88.5
88.5
88.5
88.5
88.5
88.5
88.5
88.5
88.5
88.5
88.5
88.5
88.5
88.5
88.5
88.5
88.5
88.5
88.5
88.5
88.5
88.5
88.5
88.5
88.5
88.5
88.5
88.5
88.5
88.5
88.5
88.5
88.5
88.5
88.5
88.5
88.5
88.5
88.5
88.5
88.5
88.5
88.5
88.5
88.5
88.5</td>
<td>20.21
20.24
20.54
20.50
20.42
20.25
20.22
20.23
20.23
20.24
20.23
20.23
20.23
20.23
20.23
20.23
20.23
20.23
20.23
20.23
20.23
20.23
20.23
20.23
20.23
20.23
20.23
20.23
20.23
20.23
20.23
20.23
20.23
20.23
20.23
20.23
20.23
20.23
20.23
20.23
20.23
20.23
20.23
20.23
20.23
20.23
20.23
20.23
20.23
20.23
20.23
20.23
20.23
20.23
20.23
20.23
20.23
20.23
20.23
20.23
20.23
20.23
20.23
20.23
20.23
20.23
20.23
20.23
20.23
20.23
20.23
20.23
20.23
20.23
20.23
20.23
20.23
20.23
20.23
20.23
20.23
20.23
20.23
20.23
20.23
20.23
20.23
20.23
20.23
20.23
20.23
20.23
20.23
20.23
20.23
20.23
20.23
20.23
20.23
20.23
20.23
20.23
20.23
20.23
20.23
20.23
20.23
20.23
20.23
20.23
20.23
20.23
20.24
20.23
20.23
20.23
20.23
20.23
20.23
20.23
20.23
20.23
20.23
20.23
20.23
20.23
20.23
20.23
20.23
20.23
20.23
20.23
20.23
20.23
20.23
20.23
20.23
20.23
20.23
20.23
20.23
20.23
20.23
20.30
20.27
20.32
20.30
20.30
20.30
20.30
20.30
20.30
20.30
20.30
20.30
20.30
20.30
20.30
20.30
20.30
20.30
20.30
20.30
20.30
20.30
20.20
20.20
20.20
20.20
20.20
20.20
20.20
20.20
20.20
20.20
20.20
20.20
20.20
20.20
20.20
20.20
20.20
20.20
20.20
20.20
20.20
20.20
20.20
20.20
20.20
20.20
20.20
20.20
20.20
20.20
20.20
20.20
20.20
20.20
20.20
20.20
20.20
20.20
20.20
20.20
20.20
20.20
20.20
20.20
20.20
20.20
20.20
20.20
20.20
20.20
20.20
20.20
20.20
20.20
20.20
20.20
20.20
20.20
20.20
20.20
20.20
20.20
20.20
20.20
20.20
20.20
20.20
20.20
20.20
20.20
20.20
20.20
20.20
20.20
20.20
20.20
20.20
20.20
20.20
20.20
20.20
20.20
20.20
20.20
20.20
20.20
20.20
20.20
20.20
20.20
20.20
20.20
20.20
20.20
20.20
20.20
20.20
20.20
20.20
20.20
20.20
20.20
20.20
20.20
20.20
20.20
20.20
20.20
20.20
20.20
20.20
20.20
20.20
20.20
20.20
20.20
20.20
20.20
20.20
20.20
20.20
20.20
20.20
20.20
20.20
20.20
20.20
20.20
20.20
20.20
20.20
20.20
20.20
20.20
20.20
20.20
20.20
20.20
20.20
20.20
20.20
20.20
20.20
20.20
20.20
20.20
20.20
20.20
20.20
20.20
20.20
20.20
20.20
20.20
20.20
20.20
20.20
20.20
20.20
20.20
20.20
20.20
20.20
20.20
20.20
20.20
20.20
20.20
20.20
20.20
20.20
20.20
20.20
20.20
20.20
20.20</td> <td>32.94
34.50
34.27
34.48
34.63
34.72
34.48
34.63
34.92
34.72
35.34
35.53
34.30
34.92
34.30
34.16
34.16
34.16
34.16
34.10
34.12
34.02
23.76
29.22
29.22
34.31
34.80
34.73
34.97
34.97
34.89
34.75
34.97
34.80
34.75
34.97
34.97
34.80
34.75
34.97
34.97
34.97
34.97
34.97
34.97
34.97
34.97
34.97
34.97
34.97
34.97
34.97
34.97
34.97
34.97
34.97
34.97
34.97
34.97
34.97
34.97
34.97
34.97
34.97
34.97
34.97
34.97
34.97
34.97
34.97
34.97
34.97
34.97
34.97
34.97
34.97
34.97
34.97
34.97
34.97
34.97
34.97
34.97
34.97
34.97
34.97
34.97
34.97
34.97
34.97
34.97
34.97
34.97
34.97
34.97
34.97
34.97
34.97
34.97
34.97
34.97
34.97
34.97
34.97
34.97
34.97
34.97
34.97
34.97
34.97
34.97
34.97
34.97
34.97
34.97
34.97
34.97
34.97
34.97
34.97
34.97
34.97
34.97
34.97
34.97
34.97
34.97
34.97
34.97
34.97
34.97
34.97
34.97
34.97
34.97
34.97
34.97
34.97
34.97
34.97
34.97
34.97
34.97
34.97
34.97
34.97
34.97
34.97
34.97
34.97
34.97
34.97
34.97
34.97
34.97
34.97
34.97
34.97
34.97
34.97
34.97
34.97
34.97
34.97
34.97
34.97
34.97
34.97
34.97
34.97
34.97
34.97
34.97
34.97
34.97
34.97
34.97
34.97
34.97
34.97
34.97
34.97
34.97
34.97
34.97
34.97
34.97
34.97
34.97
34.97
34.97
34.97
34.97
34.97
34.97
34.97
34.97
34.97
34.97
34.97
34.97
34.97
34.97
34.97
34.97
34.97
34.97
34.97
34.97
34.97
34.97
34.97
34.97
34.97
34.97
34.97
34.97
34.97
34.97
34.97
34.97
34.97
34.97
34.97
34.97
34.97
34.97
34.97
34.97
34.97
34.97
34.97
34.97
34.97
34.97
34.97
34.97
34.97
34.97
34.97
34.97
34.97
34.97
34.97
34.97
34.97
34.97
34.97
34.97
34.97
34.97
34.97
34.97
34.97
34.97
34.97
34.97
34.97
34.97
34.97
34.97
34.97
34.97
34.97
34.97
34.97
34.97
34.97
34.97
34.97
34.97
34.97
34.97
34.97
34.97
34.97
34.97
34.97
34.97
34.97
34.97
34.97
34.97
34.97
34.97
34.97
34.97
34.97
34.97
34.97
34.97
34.97
34</td> <td>69.00
71.00
71.70
71.70
72.00
72.40
72.40
72.40
70.80
70.00
70.00
70.00
70.00
70.00
70.00
70.00
70.00
70.00
70.00
70.00
70.00
70.00
70.00
70.00
70.00
70.00
70.00
70.00
70.00
70.00
70.00
70.00
70.00
70.00
70.00
70.00
70.00
70.00
70.00
70.00
70.00
70.00
70.00
70.00
70.00
70.00
70.00
70.00
70.00
70.00
70.00
70.00
70.00
70.00
70.00
70.00
70.00
70.00
70.00
70.00
70.00
70.00
70.00
70.00
70.00
70.00
70.00
70.00
70.00
70.00
70.00
70.00
70.00
70.00
70.00
70.00
70.00
70.00
70.00
70.00
70.00
70.00
70.00
70.00
70.00
70.00
70.00
70.00
70.00
70.00
70.00
70.00
70.00
70.00
70.00
70.00
70.00
70.00
70.00
70.00
70.00
70.00
70.00
70.00
70.00
70.00
70.00
70.00
70.00
70.00
70.00
70.00
70.00
70.00
70.00
70.00
70.00
70.00
70.00
70.00
70.00
70.00
70.00
70.00
70.00
70.00
70.00
70.00
70.00
70.00
70.00
70.00
70.00
70.00
70.00
70.00
70.00
70.00
70.00
70.00
70.00
70.00
70.00
70.00
70.00
70.00
70.00
70.00
70.00
70.00
70.00
70.00
70.00
70.00
70.00
70.00
70.00
70.00
70.00
70.00
70.00
70.00
70.00
70.00
70.00
70.00
70.00
70.00
70.00
70.00
70.00
70.00
70.00
70.00
70.00
70.00
70.00
70.00
70.00
70.00
70.00
70.00
70.00
70.00
70.00
70.00
70.00
70.00
70.00
70.00
70.00
70.00
70.00
70.00
70.00
70.00
70.00
70.00
70.00
70.00
70.00
70.00
70.00
70.00
70.00
70.00
70.00
70.00
70.00
70.00
70.00
70.00
70.00
70.00
70.00
70.00
70.00
70.00
70.00
70.00
70.00
70.00
70.00
70.00
70.00
70.00
70.00
70.00
70.00
70.00
70.00
70.00
70.00
70.00
70.00
70.00
70.00
70.00
70.00
70.00
70.00
70.00
70.00
70.00
70.00
70.00
70.00
70.00
70.00
70.00
70.00
70.00
70.00
70.00
70.00
70.00
70.00
70.00
70.00
70.00
70.00
70.00
70.00
70.00
70.00
70.00
70.00
70.00
70.00
70.00
70.00
70.00
70.00
70.00
70.00
70.00
70.00
70.00
70.00
70.00
70.00
70.00
70.00
70.00
70.00
70.00
70.00
70.00
70.00
70.00
70.00
70.00
70.00
70.00
70.00
70.00
70.00
70.00
70.00
70.00
70.00
70.00
70.00
70.00
70.00
70.00
70.00
70.00
70.00
70.00
70.00
70.00
70.00
70.00
70.00
70.00
70.00
70.00
70.00
70.00
70.00
70.00
70.00
70.00
70.00
70.00
70.00
70.00
70.00
70.00
70.00
70.00
70.00
70.00
70.00
70.00
70.00
70.00
70.00
70.00
70.000</td> <td>16.30 14.90 14.90 14.90 14.90 14.90 14.90 14.90 14.90 14.90 14.90 14.90 14.90 14.90 14.90
 14.90 14.90 15.50 15.50 15.50 15.50 15.00 15.20 15.20 15.20 15.20 15.20 15.20 15.20 15.20 15.20 15.20 15.20 15.20 15.20 15.20 15.00 15.00 15.10 15.00 15.10 15.00 15.00</td> <td>86.8 86.7 86.6 86.7 86.6 86.7 86.6 86.7 86.8 86.7 86.6 86.7 86.6 86.7 86.8 86.8 86.5 86.6 86.6 86.8 70 93.4 86.8 87.2 86.8 87.1 87.1</td> <td>19.41
19.23
19.25
20.25
20.25
20.25
20.25
20.21
19.94
20.02
18.91
19.36
18.90
19.28
19.04
18.74
20.15
18.870
18.74
18.54
18.55
18.76
19.40
19.40
19.40
19.05
21.93
21.93
21.93</td> <td>12.45
12.64
12.85
12.64
13.12
13.15
13.03
12.45
12.43
12.44
12.43
12.44
12.43
12.44
12.43
12.44
12.43
12.44
12.43
12.41
12.35
12.37
12.41
12.37
12.41
12.37
12.41
12.37
12.41
12.37</td> <td>3.07
2.474
2.748
3.135
2.889
3.18
2.918
3.106
3.111
3.084
2.984
3.102
3.106
3.112
3.106
3.112
3.106
3.112
3.112
3.105
3.125
3.125
3.125
3.125
3.125
3.125
3.125
3.125
3.125
3.125
3.125
3.125
3.125
3.125
3.125
3.125
3.125
3.125
3.125
3.125
3.125
3.125
3.125
3.125
3.125
3.125
3.125
3.125
3.125
3.125
3.125
3.125
3.125
3.125
3.125
3.125
3.125
3.125
3.125
3.125
3.125
3.125
3.125
3.125
3.125
3.125
3.125
3.125
3.125
3.125
3.125
3.125
3.125
3.125
3.125
3.125
3.125
3.125
3.125
3.125
3.125
3.125
3.125
3.125
3.125
3.125
3.125
3.125
3.125
3.125
3.125
3.125
3.125
3.125
3.125
3.125
3.125
3.125
3.125
3.125
3.125
3.125
3.125
3.125
3.125
3.125
3.125
3.125
3.125
3.125
3.125
3.125
3.125
3.125
3.125
3.125
3.125
3.125
3.125
3.125
3.125
3.125
3.125
3.125
3.125
3.125
3.125
3.217
3.217
3.217
3.217
3.217
3.217
3.217
3.217
3.217
3.217
3.217
3.217
3.217
3.217
3.217
3.217
3.217
3.217
3.217
3.217
3.217
3.217
3.217
3.217
3.217
3.217
3.217
3.217
3.217
3.217
3.217
3.217
3.217
3.217
3.217
3.217
3.217
3.217
3.217
3.217
3.217
3.217
3.217
3.217
3.217
3.217
3.217
3.217
3.217
3.217
3.217
3.217
3.217
3.217
3.217
3.217
3.217
3.217
3.217
3.217
3.217
3.217
3.217
3.217
3.217
3.217
3.217
3.217
3.217
3.217
3.217
3.217
3.217
3.217
3.217
3.217
3.217
3.217
3.217
3.217
3.217
3.217
3.217
3.217
3.217
3.217
3.217
3.217
3.217
3.217
3.217
3.217
3.217
3.217
3.217
3.217
3.217
3.217
3.217
3.217
3.217
3.217
3.217
3.217
3.217
3.217
3.217
3.217
3.217
3.217
3.217
3.217
3.217
3.217
3.217
3.217
3.217
3.217
3.217
3.217
3.217
3.217
3.217
3.217
3.217
3.217
3.217
3.217
3.217
3.217
3.217
3.217
3.217
3.217
3.217
3.217
3.217
3.217
3.217
3.217
3.217
3.217
3.217
3.217
3.217
3.217
3.217
3.217
3.217
3.217
3.217
3.217
3.217
3.217
3.217
3.217
3.217
3.217
3.217
3.217
3.217
3.217
3.217
3.217
3.217
3.217
3.217
3.217
3.217
3.217
3.217
3.217
3.217
3.217
3.217
3.217
3.217
3.217
3.217
3.217
3.217
3.217
3.217
3.217
3.217
3.217
3.217
3.217
3.217
3.217
3.217
3.217
3.217
3.217
3.217
3.217
3.217
3.217
3.217
3.217
3.217
3.217
3.2177
3.2177
3.2177
3.2177
3.2177
3.2177
3.2177
3.2177
3.2177
3.2177
3.21</td> <td>0.782
0.783
0.783
0.778
0.778
0.778
0.778
0.778
0.784
0.784
0.784
0.784
0.784
0.784
0.784
0.785
0.785
0.785
0.785
0.7785
0.785
0.7785
0.7785
0.7785
0.7785
0.785
0.785
0.785
0.785
0.785
0.785
0.785
0.785
0.785
0.785
0.785
0.785
0.785
0.785
0.785
0.785
0.785
0.785
0.785
0.785
0.785
0.785
0.785
0.785
0.785
0.785
0.785
0.785
0.785
0.785
0.785
0.785
0.785
0.785
0.785
0.785
0.785
0.785
0.785
0.785
0.785
0.785
0.785
0.785
0.785
0.785
0.785
0.785
0.785
0.785
0.785
0.785
0.785
0.785
0.785
0.785
0.785
0.785
0.785
0.785
0.785
0.785
0.785
0.785
0.785
0.785
0.785
0.785
0.785
0.785
0.785
0.785
0.785
0.785
0.785
0.785
0.785
0.785
0.785
0.785
0.785
0.785
0.785
0.785
0.785
0.785
0.785
0.785
0.785
0.785
0.785
0.785
0.785
0.785
0.785
0.785
0.785
0.785
0.785
0.785
0.785
0.785
0.785
0.785
0.785
0.785
0.785
0.785
0.785
0.785
0.785
0.785
0.785
0.785
0.785
0.785
0.785
0.785
0.785
0.785
0.785
0.785
0.785
0.785
0.785
0.785
0.785
0.785
0.785
0.785
0.785
0.785
0.785
0.785
0.785
0.785
0.785
0.785
0.785
0.785
0.785
0.785
0.785
0.785
0.785
0.785
0.785
0.785
0.785
0.785
0.785
0.785
0.785
0.785
0.785
0.785
0.785
0.785
0.785
0.785
0.785
0.785
0.785
0.785
0.785
0.785
0.785
0.785
0.785
0.785
0.785
0.785
0.785
0.785
0.785
0.785
0.785
0.785
0.785
0.785
0.785
0.785
0.785
0.785
0.785
0.785
0.785
0.785
0.785
0.785
0.785
0.785
0.785</td> <td>2 1.3.2 7 1.1.3 8 1.1.4 8 1.1.1 8 1.1.1 8 1.1.1 9 1.0.1 1.1.1 1.1.2 1.1.2 1.1.2 1.1.3 1.1.1 5 1.1.2 1.1.1 1.1.1 5 1.1.2 1.1.1 1.1.1 5 1.1.2 1.1.1 1.1.1 5 1.1.2 1.1.1 1.1.1 5 1.1.2 1.1.1 1.1.1 5 1.1.2 1.1.2 1.1.1 5 1.1.1 5 1.1.1 1.1.2 1.1.1 1.1.2 1.1.1 1.1.2 1.1.1 1.1.1 1.1.1 1.1.1 1.1.1 1.1.1 1.1.1</td> <td>30 10 30 12 30 10 30 10 30 10 30 10 30 10 30 10</td> <td>.1 2 .3 1 .6 1 .7 1 .9 2 .1 2 .2 2 .2 2 .3 2 .1 2 .2 2 .1 2 .2 2 .2 2 .2 2 .2 2 .2 2 .2 2 .2 2 .2 2 .2 .2 .2 .2 .2 .2 .2 .2 .2 .2 .2 .1 .3 .3 .3 .1 .3 .1 .2 .1 .2 .1 .2 .1 .2 .1 .2 .1 .2 .1 <tr tbo<<=""
td=""><td>5</td></tr><tr><td>06/22/10
06/23/10
06/23/10
06/23/10
06/25/10
06/25/10
06/25/10
07/07/10
07/07/10
07/11/10
07/11/10
07/11/10
07/11/10
07/11/10
07/11/10
07/11/10
07/11/10
07/12/10
07/22/10
07/22/10
07/22/10
07/22/10
07/22/10
07/22/10
07/22/10
07/22/10
07/22/10
07/22/10
07/22/10
07/22/10
07/22/10
07/22/10
07/22/10
07/22/10
07/22/10
07/22/10
07/23/10
07/23/10
07/23/10
07/23/10
07/23/10
07/23/10
07/23/10
07/23/10
07/23/10
07/23/10
07/23/10
00/07/23/10
08/02/10
08/02/10
08/03/10
08/04/10
08/05/10
08/07/10</td><td>11:38 13972.2 11:32 13977.6 2:348 14019.3 12:17 14042.2 11:46 14073.4 11:32 14096.1 11:34 1419.3 10:47 14143.2 10:47 14143.2 12:17 14252.2 12:16 14324.4 12:17 14252.2 12:10 14324.4 12:10 14324.4 12:20 14324.4 12:20 14324.4 12:20 14324.4 12:30 14442.4 12:30 14442.4 12:30 14442.4 12:30 14442.4 12:30 14442.4 12:30 14442.4 12:30 14442.4 12:30 14442.4 12:30 14442.4 12:31 146077 12:34 14584.5 12:15 146077 12:15 146077 11:48</td><td>72.5%
71.5%
71.5%
71.4%
71.4%
71.4%
71.4%
71.4%
71.9%
71.9%
71.9%
71.9%
71.9%
71.9%
71.9%
71.9%
71.9%
71.9%
71.9%
71.9%
71.9%
71.9%
71.9%
71.9%
71.9%
71.9%
71.9%
71.9%
71.9%
71.9%
71.9%
71.9%
71.9%
71.9%
71.9%
71.9%
71.9%
71.9%
71.9%
71.9%
71.9%
71.9%
71.9%
71.9%
71.9%
71.9%
71.9%
71.9%
71.9%
71.9%
71.9%
71.9%
71.9%
71.9%
71.9%
71.9%
71.9%
71.9%
71.9%
71.9%
71.9%
71.9%
71.9%
71.9%
71.9%
71.9%
71.9%
71.9%
71.9%
71.9%
71.9%
71.9%
71.9%
71.9%
71.9%
71.9%
71.9%
71.9%
71.9%
71.9%
71.9%
71.9%
71.9%
71.9%
71.9%
71.9%
71.9%
71.9%
71.9%
71.9%
71.9%
71.9%
71.9%
71.9%
71.9%
71.9%
71.9%
71.9%
71.9%
71.9%
71.9%
71.9%
71.9%
71.9%
71.9%
71.9%
71.9%
71.9%
71.9%
71.9%
71.9%
71.9%
71.9%
71.9%
71.9%
71.9%
71.9%
71.9%
71.9%
71.9%
71.9%
71.9%
71.9%
71.9%
71.9%
71.9%
71.9%
71.9%
71.9%
71.9%
71.9%
71.9%
71.9%
71.9%
71.9%
71.9%
71.9%
71.9%
71.9%
71.9%
71.9%
71.9%
71.9%
71.9%
71.9%
71.9%
71.9%
71.9%
71.9%
71.9%
71.9%
71.9%
71.9%
71.9%
71.9%
71.9%
71.9%
71.9%
71.9%
71.9%
71.9%
71.9%
71.9%
71.9%
71.9%
71.9%
71.9%
71.9%
71.9%
71.9%
71.9%
71.9%
71.9%
71.9%
71.9%
71.9%
71.9%
71.9%
71.9%
71.9%
71.9%
71.9%
71.9%
71.9%
71.9%
71.9%
71.9%
71.9%
71.9%
71.9%
71.9%
71.9%
71.9%
71.9%
71.9%
71.9%
71.9%
71.9%
71.9%
71.9%
71.9%
71.9%
71.9%
71.9%
71.9%
71.9%
71.9%
71.9%
71.9%
71.9%
71.9%
71.9%
71.9%
71.9%
71.9%
71.9%
71.9%
71.9%
71.9%
71.9%
71.9%
71.9%
71.9%
71.9%
71.9%
71.9%
71.9%</td><td>tion Hydranautics ES 81.1% 14.8 81.0% 14.8 80.9% 14.8 80.9% 14.8 80.9% 14.8 80.9% 14.8 81.1% 14.8 81.9% 14.8 81.1% 14.8 81.1% 14.8 81.1% 14.8 80.6% 14.8 80.6% 14.8 80.6% 14.8 80.7% 14.8 80.7% 14.8 80.7% 14.8 80.7% 14.8 80.7% 14.8 80.7% 14.8 80.7% 14.8 80.7% 14.8 80.7% 14.8 80.7% 14.8 80.7% 14.8 80.7% 14.8 80.7% 14.8 80.7% 14.8 80.7% 14.8 80.7% 14.8 80.7% 14.8<!--</td--><td>PA I Membr PA I Membr 8 17.74 8 17.74 8 17.74 8 18.72 11 18.44 5 18.51 5 18.51 6 18.62 6 18.62 6 18.62 6 18.00 6 18.00 6 18.00 5 18.00 6 18.00 5 18.00 5 18.00 5 18.00 5 18.00 5 18.00 5 18.00 5 18.00 5 18.00 5 18.00 5 18.13 7 1 8 1 1 18.26 7 18.26 8 18.13 9 18.26 18</td><td>anes anes 7.66 7.66 7.66 7.66 7.60 7.20 7.10 7.97 7.97 7.97 7.97 7.97 7.97 7.97 7.97 7.97 7.97 7.97 7.97 7.97 7.82 7.71 300
7.71</td><td>0.63
0.64
0.65
0.67
0.66
0.63
0.63
0.63
0.63
0.63
0.63
0.63</td><td>81.0
80.0
80.0
79.0
79.0
78.0
78.0
78.0
78.0
80.0
80.0
80.0
80</td><td>BA:
35.2
35.3
35.3
35.3
35.3
35.1
34.9
34.8
34.8
34.8
34.8
34.8
34.8
34.8
34.8
34.8
34.8
34.8
34.8
34.8
34.8
34.8
34.8
34.8
34.8
34.8
34.8
34.8
34.8
34.8
34.8
34.8
34.8
34.8
34.8
34.8
34.8
34.8
34.8
34.8
34.8
34.8
34.8
34.8
34.8
34.8
34.8
34.8
34.8
34.8
34.8
34.8
34.8
34.8
34.8
34.8
34.8
34.8
34.8
34.8
34.8
34.8
34.8
34.8
34.8
34.8
34.8
34.8
34.8
34.8
34.8
34.8
34.8
34.8
34.8
34.8
34.8
34.8
34.8
34.8
34.8
34.8
34.8
34.8
34.8
34.8
34.8
34.8
34.8
34.8
34.8
34.8
34.8
34.8
34.8
34.8
34.8
34.8
34.8
34.8
34.8
34.8
34.8
34.8
34.8
34.8
34.8
34.8
34.8
34.8
34.8
34.9
34.9
35.0
35.0
35.0
35.0
35.0
34.9
35.0
35.0
35.0
35.0
35.0
34.9
35.0
35.0
35.0
35.0
35.0
35.0
35.0
35.0
35.0
35.0
35.0
35.0
35.0
35.0
35.0
35.0
35.0
35.0
35.0
35.0
35.0
35.0
35.0
35.0
35.0
35.0
35.0
35.0
35.0
35.0
35.0
35.0
35.0
35.0
35.0
35.0
35.0
35.0
35.0
35.0
35.0
35.0
35.0
35.0
35.0
35.0
35.0
35.0
35.0
35.0
35.0
35.0
35.0
35.0
35.0
35.0
35.0
35.0
35.0
35.0
35.0
35.0
35.0
35.0
35.0
35.0
35.0
35.0
35.0
35.0
35.0
35.0
35.0
35.0
35.0
35.0
35.0
35.0
35.0
35.0
35.0
35.0
35.0
35.0
35.0
35.0
35.0
35.0
35.0
35.0
35.0
35.0
35.0
35.0
35.0
35.0
35.0
35.0
35.0
35.0
35.0
35.0
35.0
35.0
35.0
35.0
35.0
35.0
35.0
35.0
35.0
35.0
35.0
35.0
35.0
35.0
35.0
35.0
35.0
35.0
35.0
35.0
35.0
35.0
35.0
35.0
35.0
35.0
35.0
35.0
35.0
35.0
35.0
35.0
35.0
35.0
35.0
35.0
35.0
35.0
35.0
35.0
35.0
35.0
35.0
35.0
35.0
35.0
35.0
35.0
35.0
35.0
35.0
35.0
35.0
35.0
35.0
35.0
35.0
35.0
35.0
35.0
35.0
35.0
35.0
35.0
35.0
35.0
35.0
35.0
35.0
35.0
35.0
35.0
35.0
35.0
35.0
35.0
35.0
35.0
35.0
35.0
35.0
35.0
35.0
35.0
35.0
35.0
35.0
35.0
35.0
35.0
35.0
35.0
35.0
35.0
35.0
35.0
35.0
35.0
35.0
35.0
35.0
35.0
35.0
35.0
35.0
35.0
35.0
35.0
35.0
35.0
35.0
35.0
35.0
3</td><td>SELINE
30.1
30.2
30.1
30.2
30.1
30.1
30.1
30.2
30.2
30.2
30.2
30.2
30.2
30.2
30.2
30.2
30.2
30.3
30.2
30.3
30.2
30.2
30.3
30.2
30.2
30.2
30.2
30.2
30.2
30.2
30.2
30.2
30.2
30.2
30.2
30.2
30.2
30.2
30.2
30.2
30.2
30.2
30.2
30.2
30.2
30.2
30.2
30.2
30.2
30.2
30.2
30.2
30.2
30.2
30.2
30.2
30.2
30.2
30.2
30.2
30.2
30.2
30.2
30.2
30.2
30.2
30.2
30.2
30.2
30.2
30.2
30.2
30.2
30.2
30.2
30.2
30.2
30.2
30.2
30.2
30.2
30.2
30.2
30.2
30.2
30.2
30.2
30.2
30.2
30.2
30.2
30.2
30.2
30.2
30.2
30.2
30.2
30.2
30.2
30.2
30.2
30.2
30.2
30.2
30.2
30.2
30.2
30.2
30.2
30.2
30.2
30.2
30.2
30.2
30.2
30.2
30.2
30.2
30.2
30.2
30.2
30.2
30.2
30.2
30.2
30.2
30.2
30.2
30.2
30.2
30.2
30.2
30.2
30.2
30.2
30.2
30.2
30.2
30.2
30.2
30.2
30.2
30.2
30.2
30.2
30.2
30.2
30.2
30.2
30.2
30.2
30.2
30.2
30.2
30.2
30.2
30.2
30.2
30.2
30.2
30.2
30.2
30.2
30.2
30.2
30.2
30.2
30.2
30.2
30.2
30.2
30.2
30.2
30.2
30.2
30.2
30.2
30.2
30.2
30.2
30.2
30.2
30.2
30.2
30.2
30.2
30.2
30.2
30.2
30.2
30.2
30.2
30.2
30.2
30.2
30.2
30.2
30.2
30.2
30.2
30.2
30.2
30.2
30.2
30.2
30.2
30.2
30.2
30.2
30.2
30.2
30.2
30.2
30.2
30.2
30.2
30.2
30.2
30.2
30.2
30.2
30.2
30.2
30.2
30.2
30.2
30.2
30.2
30.2
30.2
30.2
30.2
30.2
30.2
30.2
30.2
30.2
30.2
30.2
30.2
30.2
30.2
30.2
30.2
30.2
30.2
30.2
30.2
30.2
30.2
30.2
30.2
30.2
30.2
30.2
30.2
30.2
30.2
30.2
30.2
30.2
30.2
30.2
30.2
30.2
30.2
30.2
30.2
30.2
30.2
30.2
30.2
30.2
30.2
30.2
30.2
30.2
30.2
30.2
30.2
30.2
30.2
30.2
30.2
30.2
30.2
30.2
30.2
30.2
30.2
30.2
30.2
30.2
30.2
30.2
30.2
30.2
30.2
30.2
30.2
30.2
30.2
30.2
30.2
30.2
30.2
30.2
30.2
30.2
30.2
30.2
30.2
30.2
30.2
30.2
30.2
30.2
30.2
30.2
30.2
30.2
30.2
30.2
30.2
30.2
30.2
30.2
30.2
30.2
30.2
30.2
30.2
30.2
30.2
30.2
30.2
30.2
30.2
30.2
30.2</td><td>29.3
29.4
29.5
29.2
29.3
29.4
29.2
29.4
29.2
29.4
29.2
29.2
29.2</td><td>25.0
25.1
25.0
24.8
24.8
24.9
24.7
24.7
24.8
24.9
24.9
24.9
25.0
25.0
25.0
25.0
25.0
25.0
25.0
25.0</td><td>178 199 178 200 190 200 200 211 200 211 200 211 195 211 195 211 181 199 181 199 180 199 180 199 180 199 180 199 180 199 180 199 180 199 180 199 180 199 180 199 180 199 180 199 180 199 180 199 180 199 180 199 180 199 180 199 180 199 181 199 181 199 181 199 181 199 181</td><td>154 165 169 167 177 180 177 180 160 160 161 162 155 158 158 159 159 159 159 159 159 159 159 159 159 159 159 159 159 159 159 158 158 158 158 158 158 158 158 158 158 158 158 158 158 158 158 158 158 158
160</td><td>180
190
192
202
203
198
183
185
184
182
182
182
182
182
182
182
182</td><td>7.1
7.0
7.0
7.0
7.0
7.1
7.1
7.0
7.1
7.1
7.0
7.1
7.0
7.1
7.0
5.9
5.5
5.5
5.5
5.5
5.5
5.5
5.5
5.5
5.5</td><td>88.2
88.3
88.4
88.3
88.4
88.2
88.1
88.0
88.0
88.0
88.0
88.0
88.0
88.0
88.0
88.4
88.2
88.3
88.4
88.3
88.4
88.2
88.2
88.2
88.3
88.4
88.2
88.2
88.4
88.2
88.4
88.2
88.4
88.2
88.4
88.4
88.2
88.4
88.4
88.2
88.4
88.4
88.4
88.4
88.4
88.2
88.4
88.4
88.4
88.4
88.4
88.4
88.4
88.4
88.4
88.4
88.4
88.4
88.4
88.4
88.4
88.4
88.4
88.4
88.4
88.4
88.4
88.4
88.4
88.4
88.4
88.4
88.4
88.4
88.4
88.4
88.4
88.4
88.4
88.4
88.4
88.4
88.4
88.4
88.4
88.4
88.4
88.4
88.4
88.4
88.4
88.4
88.4
88.4
88.4
88.4
88.4
88.4
88.4
88.4
88.4
88.4
88.4
88.4
88.4
88.4
88.4
88.4
88.4
88.4
88.4
88.4
88.4
88.4
88.4
88.4
88.4
88.4
88.4
88.4
88.4
88.4
88.4
88.4
88.4
88.4
88.4
88.4
88.4
88.4
88.4
88.4
88.4
88.4
88.4
88.4
88.4
88.4
88.4
88.4
88.4
88.4
88.4
88.4
88.4
88.4
88.4
88.4
88.2
88.2
88.2
88.2
88.4
88.4
88.4
88.4
88.2
88.4
88.4
88.4
88.4
88.4
88.4
88.4
88.4
88.4
88.4
88.4
88.4
88.4
88.4
88.4
88.4
88.4
88.4
88.4
88.4
88.4
88.4
88.4
88.4
88.4
88.4
88.4
88.4
88.4
88.4
88.4
88.4
88.4
88.4
88.4
88.4
88.4
88.4
88.4
88.4
88.4
88.4
88.4
88.4
88.4
88.4
88.4
88.4
88.4
88.4
88.4
88.4
88.4
88.4
88.4
88.4
88.4
88.4
88.4
88.4
88.4
88.4
88.4
88.4
88.4
88.4
88.4
88.4
88.4
88.4
88.4
88.4
88.4
88.4
88.4
88.4
88.4
88.4
88.4
88.4
88.4
88.4
88.4
88.4
88.4
88.4
88.4
88.4
88.4
88.4
88.4
88.4
88.4
88.4
88.4
88.4
88.4
88.4
88.4
88.4
88.4
88.4
88.4
88.4
88.4
88.4
88.4
88.4
88.4
88.4
88.4
88.4
88.4
88.4
88.4
88.4
88.4
88.4
88.4
88.4
88.4
88.4
88.4
88.4
88.4
88.4
88.4
88.4
88.4
88.4
88.4
88.4
88.4
88.4
88.4
88.4
88.4
88.4
88.4
88.4
88.4
88.4
88.4
88.4
88.4
88.4
88.4
88.4
88.4
88.4
88.4
88.4
88.4
88.4
88.4
88.4
88.4
88.4
88.4
88.4
88.4
88.4
88.4
88.4
88.4
88.4
88.4
88.4
88.4
88.4
88.4
88.4
88.4
88.4
88.4
88.4
88.4
88.4
88.4
88.4
88.4
88.4
88.4
88.4</td><td>20.21
20.34
20.54
20.55
20.25
20.22
20.23
20.84
20.23
20.84
20.91
20.71
20.53
20.91
20.71
20.53
20.48
20.71
20.53
20.48
20.71
20.53
20.48
20.71
20.53
20.90
20.27
20.63
20.68
20.30
11.03
13.92
15.35
20.36
20.36
20.36
20.36
20.36
20.36
20.36
20.36
20.30
20.89
20.21
20.55
20.22
20.22
20.21
20.55
20.22
20.22
20.25
20.22
20.25
20.25
20.25
20.25
20.25
20.25
20.25
20.25
20.25
20.25
20.25
20.25
20.25
20.25
20.25
20.25
20.25
20.25
20.25
20.25
20.25
20.25
20.25
20.25
20.25
20.25
20.25
20.25
20.25
20.25
20.25
20.25
20.25
20.25
20.25
20.25
20.25
20.25
20.25
20.25
20.25
20.25
20.25
20.25
20.25
20.25
20.25
20.25
20.25
20.25
20.25
20.25
20.25
20.25
20.25
20.25
20.25
20.25
20.25
20.25
20.25
20.25
20.25
20.25
20.25
20.25
20.25
20.25
20.25
20.25
20.25
20.25
20.25
20.25
20.25
20.25
20.25
20.25
20.25
20.25
20.25
20.25
20.25
20.25
20.25
20.25
20.25
20.25
20.25
20.25
20.25
20.25
20.25
20.25
20.25
20.25
20.25
20.25
20.25
20.25
20.25
20.25
20.25
20.25
20.25
20.25
20.25
20.25
20.25
20.25
20.25
20.25
20.25
20.25
20.25
20.25
20.25
20.25
20.25
20.25
20.25
20.25
20.25
20.25
20.25
20.25
20.25
20.25
20.25
20.25
20.25
20.25
20.25
20.25
20.25
20.25
20.25
20.25
20.25
20.25
20.25
20.25
20.25
20.25
20.25
20.25
20.25
20.25
20.25
20.25
20.25
20.25
20.25
20.25
20.25
20.25
20.25
20.25
20.25
20.25
20.25
20.25
20.25
20.25
20.25
20.25
20.25
20.25
20.25
20.25
20.25
20.25
20.25
20.25
20.25
20.25
20.25
20.25
20.25
20.25
20.25
20.25
20.25
20.25
20.25
20.25
20.25
20.25
20.25
20.25
20.25
20.25
20.25
20.25
20.25
20.25
20.25
20.25
20.25
20.25
20.25
20.25
20.25
20.25
20.25
20.25
20.25
20.25
20.25
20.25
20.25
20.25
20.25
20.25
20.25
20.25
20.25
20.25
20.25
20.25
20.25
20.25
20.25
20.25
20.25
20.25
20.25
20.25
20.25
20.25
20.25
20.25
20.25
20.25
20.25
20.25
20.25
20.25
20.25
20.25
20.25
20.25
20.25
20.25
20.25
20.25
20.25
20.25
20.25
20.25
20.25
20.25
20.25
20.25
20.25
20.25
20.25
20.25
20.25
20.25
20.25
20.25
20.25
20.25
20.25
20.25
20.25
20.25
20.25
20.25
20.25
20.25
20.25
20.25
20.25
20.25
20.25
20.25
20.25
20.25
20.25
20.25
20.25
20.25
20.25
20.25
20.25
20.25</td><td>32.94
34.50
34.27
34.48
34.60
34.27
34.78
34.72
34.72
34.72
34.72
34.72
34.90
33.95
34.30
33.95
34.30
33.95
34.30
33.95
34.30
34.16
34.16
34.16
34.16
34.10
33.72
34.00
33.72
34.00
33.92
34.00
34.16
34.16
34.16
34.16
34.16
34.16
34.16
34.16
34.16
34.16
34.16
34.16
34.16
34.16
34.16
34.16
34.16
34.16
34.16
34.16
34.16
34.16
34.16
34.16
34.16
34.16
34.16
34.16
34.16
34.16
34.16
34.16
34.16
34.16
34.16
34.16
34.16
34.16
34.16
34.16
34.16
34.16
34.16
34.16
34.16
34.16
34.16
34.16
34.16
34.16
34.16
34.16
34.16
34.16
34.16
34.16
34.16
34.16
34.16
34.16
34.16
34.16
34.16
34.16
34.16
34.16
34.16
34.16
34.16
34.16
34.16
34.16
34.16
34.16
34.16
34.16
34.16
34.16
34.16
34.16
34.16
34.16
34.16
34.16
34.16
34.16
34.16
34.16
34.16
34.16
34.16
34.16
34.16
34.16
34.16
34.16
34.16
34.16
34.16
34.16
34.16
34.16
34.16
34.17
34.00
34.76
34.31
34.80
34.75
34.98
34.75
34.97
34.97
34.97
34.98
34.75
34.97
34.97
34.97
34.97
34.98
34.75
34.97
34.97
34.97
34.97
34.97
34.97
34.97
34.97
34.97
34.97
34.97
34.97
34.97
34.97
34.97
34.97
34.97
34.97
34.97
34.97
34.97
34.97
34.97
34.97
34.97
34.97
34.97
34.97
34.97
34.97
34.97
34.97
34.97
34.97
34.97
34.97
34.97
34.97
34.97
34.97
34.97
34.97
34.97
34.97
34.97
34.97
34.97
34.97
34.97
34.97
34.97
34.97
34.97
34.97
34.97
34.97
34.97
34.97
34.97
34.97
34.97
34.97
34.97
34.97
34.97
34.97
34.97
34.97
34.97
34.97
34.97
34.97
34.97
34.97
34.97
34.97
34.97
34.97
34.97
34.97
34.97
34.97
34.97
34.97
34.97
34.97
34.97
34.97
34.97
34.97
34.97
34.97
34.97
34.97
34.97
34.97
34.97
34.97
34.97
34.97
34.97
34.97
34.97
34.97
34.97
34.97
34.97
34.97
34.97
34.97
34.97
34.97
34.97
34.97
34.97
34.97
34.97
34.97
34.97
34.97
34.97
34.97
34.97
34.97
34.97
34.97
34.97
34.97
34.97
34.97
34.97
34.97
34.97
34.97
34.97
34.97
34.97
34.97
34</td><td>69.00
71.00
71.00
72.00
72.40
72.40
72.00
70.80
70.80
70.00
70.00
70.00
70.00
70.00
70.00
70.00
70.00
70.00
70.00
70.00
70.00
70.00
70.00

70.00
70.50
72.20
73.80
72.20
73.80
70.50
71.00
70.50
71.00
70.50
71.00
70.50
70.00</td><td>16.30 14.90 14.90 14.90 14.90 14.90 13.80 15.50 15.50 15.50 15.50 15.50 15.50 15.50 15.20 15.00 15.00 15.00 15.00 15.00 15.00</td><td>86.8 86.7 86.4 86.6 86.7 86.6 86.7 86.6 86.7 86.6 86.6 86.6 86.7 86.6 86.6 86.6 86.6 86.6 86.6 86.6 86.6 86.6 86.6 86.6 86.6 86.6 86.6 86.6 86.8 86.6 86.8 86.8 93.4 86.8 87 87.1 87.8
87.1</td><td>19.41
19.23
19.25
20.25
20.25
20.25
20.25
20.20
20.02
18.91
19.36
18.92
18.91
19.36
19.28
19.04
19.28
19.04
19.28
19.04
19.28
18.74
18.74
20.15
18.875
18.54
18.59
18.876
19.40
19.40
19.40
19.40
19.40
19.40
19.40
19.40
19.40
19.40
19.40
19.40
19.40
19.40
19.40
19.40
19.40
19.40
19.40
19.40
19.50
19.50
19.50
19.50
19.50
19.50
19.50
19.50
19.50
19.50
19.50
19.50
19.50
19.50
19.50
19.50
19.50
19.50
19.50
19.50
19.50
19.50
19.50
19.50
19.50
19.50
19.50
19.50
19.50
19.50
19.50
19.50
19.50
19.50
19.50
19.50
19.50
19.50
19.50
19.50
19.50
19.50
19.50
19.50
19.50
19.50
19.50
19.50
19.50
19.50
19.50
19.50
19.50
19.50
19.50
19.50
19.50
19.50
19.50
19.50
19.50
19.50
19.50
19.50
19.50
19.50
19.50
19.50
19.50
19.50
19.50
19.50
19.50
19.50
19.50
19.50
19.50
19.50
19.50
19.50
19.50
19.50
19.50
19.50
19.50
19.50
19.50
19.50
19.50
19.50
19.50
19.50
19.50
19.50
19.50
19.50
19.50
19.50
19.50
19.50
19.50
19.50
19.50
19.50
19.50
19.50
19.50
19.50
19.50
19.50
19.50
19.50
19.50
19.50
19.50
19.50
19.50
19.50
19.50
19.50
19.50
19.50
19.50
19.50
19.50
19.50
19.50
19.50
19.50
19.50
19.50
19.50
19.50
19.50
19.50
19.50
19.50
19.50
19.50
19.50
19.50
19.50
19.50
19.50
19.50
19.50
19.50
19.50
19.50
19.50
19.50
19.50
19.50
19.50
19.50
19.50
19.50
19.50
19.50
19.50
19.50
19.50
19.50
19.50
19.50
19.50
19.50
19.50
19.50
19.50
19.50
19.50
19.50
19.50
19.50
19.50
19.50
19.50
19.50
19.50
19.50
19.50
19.50
19.50
19.50
19.50
19.50
19.50
19.50
19.50
19.50
19.50
19.50
19.50
19.50
19.50
19.50
19.50
19.50
19.50
19.50
19.50
19.50
19.50
19.50
19.50
19.50
19.50
19.50
19.50
19.50
19.50
19.50
19.50
19.50
19.50
19.50
19.50
19.50
19.50
19.50
19.50
19.50
19.50
19.50
19.50
19.50
19.50
19.50
19.50
19.50
19.50
19.50
19.50
19.50
19.50
19.50
19.50
19.50
19.50
19.50
19.50
19.50
19.50
19.50
19.50
19.50
19.50
19.50
19.50
19.50
19.50
19.50
19.50
19.50
19.50
19.50
19.50
19.50
19.50
19.50
19.50
19.50
19.50
19.50
19.50
19.50
19.50
19.50
19.50
19.50
19.50
19.50
19.50
19.50
19.50
19.50
19.50
19.50
19.50
19.50
19.50
19.50
19.50
19.50
19.50
19.50
19.50
19.50
19.50
19.50
19.50
19.5</td><td>12.45
12.64
12.64
12.85
12.64
13.12
13.15
12.53
12.45
12.53
12.46
12.44
12.40
12.43
12.44
12.43
12.44
12.43
12.44
12.43
12.41
12.37
12.41
12.37
12.41
12.37
12.41
12.37
12.41
12.42
12.42
12.42
12.42
12.42</td><td>3.07
2.474
2.748
3.135
2.889
3.18
2.918
3.132
3.106
3.111
3.084
3.125
3.112
3.193
2.934
3.084
3.125
3.112
3.193
2.934
3.069
3.838
3.838
3.838
3.838
3.838
3.838
3.838
3.838
3.838
3.838
3.838
3.838
3.838
3.838
3.838
3.838
3.838
3.838
3.838
3.838
3.838
3.838
3.838
3.838
3.838
3.838
3.838
3.838
3.838
3.838
3.838
3.838
3.838
3.838
3.838
3.838
3.838
3.838
3.838
3.838
3.838
3.838
3.838
3.838
3.838
3.838
3.838
3.838
3.838
3.838
3.838
3.838
3.838
3.838
3.838
3.838
3.838
3.838
3.838
3.838
3.838
3.838
3.838
3.838
3.838
3.838
3.838
3.838
3.838
3.838
3.838
3.838
3.838
3.838
3.838
3.838
3.838
3.838
3.838
3.838
3.838
3.838
3.838
3.838
3.838
3.838
3.838
3.838
3.838
3.838
3.838
3.838
3.838
3.838
3.838
3.838
3.838
3.838
3.838
3.838
3.838
3.838
3.838
3.838
3.838
3.838
3.838
3.838
3.838
3.838
3.838
3.838
3.838
3.838
3.838
3.838
3.838
3.838
3.838
3.838
3.838
3.838
3.838
3.838
3.838
3.838
3.838
3.838
3.838
3.838
3.838
3.838
3.838
3.838
3.838
3.838
3.838
3.838
3.838
3.838
3.838
3.838
3.838
3.847
3.847
3.847
3.847
3.847
3.847
3.847
3.847
3.847
3.847
3.847
3.847
3.847
3.847
3.847
3.847
3.847
3.847
3.847
3.847
3.847
3.847
3.847
3.847
3.847
3.847
3.847
3.847
3.847
3.847
3.847
3.847
3.847
3.847
3.847
3.847
3.847
3.847
3.848
3.848
3.848
3.848
3.848
3.848
3.848
3.848
3.848
3.848
3.848
3.848
3.848
3.848
3.848
3.848
3.848
3.848
3.848
3.848
3.848
3.848
3.848
3.848
3.848
3.848
3.848
3.848
3.848
3.848
3.848
3.848
3.848
3.848
3.848
3.848
3.848
3.848
3.848
3.848
3.848
3.848
3.848
3.848
3.848
3.848
3.848
3.848
3.848
3.848
3.848
3.848
3.848
3.848
3.848
3.848
3.848
3.848
3.848
3.848
3.848
3.848
3.848
3.848
3.848
3.848
3.848
3.848
3.848
3.848
3.848
3.848
3.848
3.848
3.848
3.848
3.848
3.848
3.848
3.848
3.848
3.848
3.848
3.848
3.848
3.848
3.848
3.848
3.848
3.848
3.848
3.848
3.848
3.848
3.848
3.848
3.848
3.848
3.848
3.848
3.848
3.848
3.848
3.848
3.848
3.848
3.848
3.848
3.848
3.848
3.848
3.848
3.848
3.848
3.848
3.848
3.848
3.848
3.848
3.848
3.848
3.848
3.848
3.848
3.848
3.848
3.848
3.848
3.8488
3.8488
3.8486
3.8488
3.8486
3.8488
3.8486
3.8486
3.8486
3.848</td><td>0.782
0.783
0.785
0.785
0.775
0.775
0.775
0.782
0.784
0.784
0.784
0.784
0.784
0.785
0.784
0.785
0.785
0.785
0.785
0.785
0.785
0.785
0.785
0.785
0.785
0.785
0.785
0.785
0.785
0.785
0.785
0.785
0.785
0.785
0.785
0.785
0.785
0.785
0.785
0.785
0.785
0.785
0.785
0.785
0.785
0.785
0.785
0.785
0.785
0.785
0.785
0.785
0.785
0.785
0.785
0.785
0.785
0.785
0.785
0.785
0.785
0.785
0.785
0.785
0.785
0.785
0.785
0.785
0.785
0.785
0.785
0.785
0.785
0.785
0.785
0.785
0.785
0.785
0.785
0.785
0.785
0.785
0.785
0.785
0.785
0.785
0.785
0.785
0.785
0.785
0.785
0.785
0.785
0.785
0.785
0.785
0.785
0.785
0.785
0.785
0.785
0.785
0.785
0.785
0.785
0.785
0.785
0.785
0.785
0.785
0.785
0.785
0.785
0.785
0.785
0.785
0.785
0.785
0.785
0.785
0.785
0.785
0.785
0.785
0.785
0.785
0.785
0.785
0.785
0.785
0.785
0.785
0.785
0.785
0.785
0.785
0.785
0.785
0.785
0.785
0.785
0.785
0.785
0.785
0.785
0.785
0.785
0.785
0.785
0.785
0.785
0.785
0.785
0.785
0.785
0.785
0.785
0.785
0.785
0.785
0.785
0.785
0.785
0.785
0.785
0.785
0.785
0.785
0.785
0.785
0.785
0.785
0.785
0.785
0.785
0.785
0.785
0.785
0.785
0.785
0.785
0.785
0.785
0.785
0.785
0.785
0.785
0.785
0.785
0.785
0.785
0.785
0.785
0.785
0.785
0.785
0.785
0.785
0.785
0.785
0.785
0.785
0.785
0.785
0.785
0.785
0.785
0.785
0.785
0.785
0.785
0.785
0.785
0.785
0.785
0.785
0.785
0.785
0.785
0.785
0.785
0.785
0.785
0.785
0.785
0.785
0.785
0.785
0.785
0.785
0.785
0.785
0.785
0.785
0.785
0.785
0.785
0.785
0.785
0.785
0.785
0.785
0.785
0.785
0.785
0.785
0.785
0.785
0.785
0.785
0.785
0.785
0.785
0.785
0.785
0.7850.785
0.785
0.785
0.785
0.785
0.785
0.785
0.785
0.785
0.785
0.785
0.785
0.785
0.785
0.785
0.785
0.785
0.785
0.785
0.785
0.785
0.785
0.785
0.785
0.785
0.785
0.
785
0.785
0.785
0.785
0.785
0.785
0.785
0.785
0.785
0.785
0.785
0.785
0.785
0.785
0.785
0.785
0.785
0.785
0.785
0.785
0.785
0.785
0.785
0.785
0.785
0.785
0.785
0.785
0.785
0.785
0.785
0.785
0.785
0.785
0.785
0.785
0.785
0.785
0.785
0.785
0.785
0.785
0.785
0.785
0.785
0.785
0.785
0.785
0.785
0.785
0.785
0.785
0.785
0.785
0.785
0.785
0.785
0.785
0.7850</td><td>2 1.3.2 7 1.1.3 8 1.1.4 8 1.1.1 8 1.1.1 8 1.1.1 9 1.0.1 1.1.1 1.1.2 1.1.2 1.1.2 1.1.3 1.1.1 5 1.1.2 1.1.1 1.1.1 5 1.1.2 1.1.1 1.1.1 5 1.1.2 1.1.1 1.1.1 5 1.1.2 1.1.1 1.1.1 5 1.1.2 1.1.1 1.1.1 5 1.1.2 1.1.2 1.1.1 5 1.1.1 5 1.1.1 1.1.2 1.1.1 1.1.2 1.1.1 1.1.2 1.1.1 1.1.1 1.1.1 1.1.1 1.1.1 1.1.1 1.1.1</td><td>30 100 30 100</td><td>.1 2 .3 1 .6 1 .7 1 .9 2 .1 2 .2 2 .2 2 .3 2 .1 2 .2 2 .1 2 .2 2 .2 2 .2 2 .2 2 .2 2 .2 2 .2 2 .2 2 .2 .2 .2 .2 .2 .2 .2 .2 .2 .2 .2 .1 .3 .3 .3 .1 .3 .1 .2 .1 .2 .1 .2 .1 .2 .1 .2 .1 .2 .1 <tr tbo<<="" td=""><td>5</td></tr></td></td></tr></td> | PA I Membr PA I Membr 8 17.74 8 17.74 8 17.74 8 18.72 11 18.44 5 18.51 5 18.51 6 18.62 6 18.62 6 18.62 6 18.00 6 18.00 6 18.00 5 18.00 6 18.00 5 18.00 5 18.00 5 18.00 5 18.00 5 18.00 5 18.00 5 18.00 5 18.00 5 18.00 5 18.13 7 1 8 1 1 18.26 7 18.26 8 18.13 9 18.26 18

 |
anes
8.38
7.66
7.66
7.20
7.10
7.97
7.97
7.97
7.97
7.97
7.97
7.97
7.97
7.97
7.97
7.97
7.97
7.97
7.97
7.97
7.97
7.97
7.97
7.97
7.97
7.97
7.97
7.97
7.97
7.97
7.87
7.82
7.82
7.82
7.82
7.82
7.82
7.82
7.82
7.82
7.82
7.82
7.82
7.82
7.82
7.82
7.82
7.82
7.82
7.82
7.82
7.82
7.82
7.82
7.82
7.82
7.82
7.82
7.82
7.82
7.82
7.82
7.82
7.82
7.82
7.82
7.82
7.82
7.82
7.82
7.82
7.82
7.82
7.82
7.82
7.82
7.82
7.82
7.82
7.82
7.82
7.82
7.82
7.82
7.82
7.82
7.82
7.82
7.82
7.82
7.82
7.82
7.82
7.82
7.82
7.82
7.82
7.82
7.82
7.82
7.82
7.82
7.82
7.82
7.82
7.82
7.82
7.82
7.82
7.82
7.82
7.82
7.82
7.82
7.82
7.82
7.82
7.82
7.82
7.82
7.82
7.82
7.82
7.82
7.82
7.82
7.82
7.82
7.82
7.82
7.82
7.82
7.82
7.82
7.82
7.82
7.82
7.82
7.82
7.82
7.82
7.82
7.82
7.82
7.82
7.82
7.82
7.82
7.82
7.82
7.82
7.82
7.82
7.82
7.82
7.82
7.82
7.82
7.82
7.82
7.82
7.82
7.82
7.82
7.82
7.82
7.82
7.82
7.82
7.82
7.82
7.82
7.82
7.82
7.82
7.82
7.82
7.82
7.82
7.82
7.82
7.82
7.82
7.82
7.82
7.82
7.82
7.82
7.82
7.82
7.82
7.82
7.82
7.82
7.82
7.82
7.82
7.82
7.82
7.82
7.82
7.82
7.82
7.82
7.82
7.82
7.82
7.82
7.82
7.82
7.82
7.82
7.82
7.82
7.82
7.82
7.82
7.82
7.82
7.82
7.82
7.82
7.82
7.82
7.82
7.82
7.82
7.82
7.82
7.82
7.82
7.82
7.82
7.82
7.82
7.82
7.82
7.82
7.82
7.82
7.82
7.82
7.82
7.82
7.82
7.82
7.82
7.82
7.82
7.82
7.82
7.82
7.82
7.82
7.82
7.82
7.82
7.82
7.82
7.82
7.82
7.82
7.82
7.82
7.82
7.82
7.82
7.82
7.82
7.82
7.82
7.82
7.82
7.82
7.82
7.82
7.82
7.82
7.82
7.82
7.82
7.82
7.82
7.82
7.82
7.82
7.82
7.82
7.82
7.82
7.82
7.82
7.82
7.82
7.82
7.82
7.82
7.82
7.82
7.82
7.82
7.82
7.82
7.82
7.82
7.82
7.82
7.82
7.82
7.82
7.82
7.82
7.82
7.82
7.82
7.82
7.82
7.82
7.82
7.82
7.82
7.82
7.82
7.82
7.82
7.82
7.82
7.82
7.82
7.82
7.82
7.82
7.82
7.82
7.82
7.82
7.82
7.82
7.82
7.82 | 0.63
0.64
0.65
0.67
0.66
0.63
0.63
0.63
0.63
0.63
0.63
0.63 | 81.0
80.0
80.0
79.0
79.0
78.0
78.0
78.0
78.0
80.0
80.0
80.0
80 | BA:
35.2
35.3
35.5
35.1
35.5
35.1
34.9
34.8
34.8
34.8
34.8
34.8
34.8
34.8
34.8
34.8
34.8
34.8
34.8
34.8
34.8
34.8
34.8
34.8
34.8
34.8
34.8
34.8
34.8
34.8
34.8
34.8
34.8
34.8
34.8
34.8
34.8
34.8
34.8
34.8
34.8
34.8
34.8
34.8
34.8
34.8
34.8
34.8
34.8
34.8
34.8
34.8
34.8
34.8
34.8
34.8
34.8
34.8
34.8
34.8
34.8
34.8
34.8
34.8
34.8
34.8
34.8
34.8
34.8
34.8
34.8
34.8
34.8
34.8
34.8
34.8
34.8
34.8
34.8
34.8
34.8
34.8
34.8
34.8
34.8
34.8
34.8
34.8
34.8
34.8
34.9
34.9
34.9
34.9
35.0
BAX
34.9
35.0
35.0
35.0
35.0
35.0
35.0
35.0
35.0
35.0
35.0
35.0
35.0
35.0
35.0
35.0
35.0
35.0
35.0
35.0
35.0
35.0
35.0
35.0
35.0
35.0
35.0
35.0
35.0
35.0
35.0
35.0
35.0
35.0
35.0
35.0
35.0
35.0
35.0
35.0
35.0
35.0
35.0
35.0
35.0
35.0
35.0
35.0
35.0
35.0
35.0
35.0
35.0
35.0
35.0
35.0
35.0
35.0
35.0
35.0
35.0
35.0
35.0
35.0
35.0
35.0
35.0
35.0
35.0
35.0
35.0
35.0
35.0
35.0
35.0
35.0
35.0
35.0
35.0
35.0
35.0
35.0
35.0
35.0
35.0
35.0
35.0
35.0
35.0
35.0
35.0
35.0
35.0
35.0
35.0
35.0
35.0
35.0
35.0
35.0
35.0
35.0
35.0
35.0
35.0
35.0
35.0
35.0
35.0
35.0
35.0
35.0
35.0
35.0
35.0
35.0
35.0
35.0
35.0
35.0
35.0
35.0
35.0
35.0
35.0
35.0
35.0
35.0
35.0
35.0
35.0
35.0
35.0
35.0
35.0
35.0
35.0
35.0
35.0
35.0
35.0
35.0
35.0
35.0
35.0
35.0
35.0
35.0
35.0
35.0
35.0
35.0
35.0
35.0
35.0
35.0
35.0
35.0
35.0
35.0
35.0
35.0
35.0
35.0
35.0
35.0
35.0
35.0
35.0
35.0
35.0
35.0
35.0
35.0
35.0
35.0
35.0
35.0
35.0
35.0
35.0
35.0
35.0
35.0
35.0
35.0
35.0
35.0
35.0
35.0
35.0
35.0
35.0
35.0
35.0
35.0
35.0
35.0
35.0
35.0
35.0
35.0
35.0
35.0
35.0
35.0
35.0
35.0
35.0
35.0
35.0
35.0
35.0
35.0
35.0
35.0
35.0
35.0
35.0
35.0
35.0
35.0
35.0
35.0
35.0
35.0
35.0
35.0
35.0
35.0
35.0
35.0
35.0
35.0
35.0
35.0
35.0
35.0
35.0
35.0
35.0
35.0
35.0
35.0
35 | SELINE
30.1
30.2
30.1
30.2
30.1
30.1
30.2
30.2
30.2
30.2
30.2
30.2
30.2
30.2
30.2
30.2
30.2
30.3
30.2
30.3
30.2
30.3
30.2
30.3
30.2
30.3
30.2
30.3
30.2
30.3
30.2
30.3
30.2
30.3
30.2
30.3
30.2
30.3
30.2
30.3
30.2
30.3
30.2
30.3
30.2
30.3
30.2
30.3
30.2
30.3
30.2
30.3
30.2
30.3
30.2
30.3
30.2
30.3
30.2
30.3
30.2
30.3
30.2
30.3
30.2
30.3
30.2
30.3
30.2
30.3
30.2
30.3
30.2
30.3
30.2
30.3
30.2
30.3
30.2
30.3
30.2
30.3
30.2
30.3
30.2
30.3
30.2
30.3
30.2
30.3
30.2
30.3
30.2
30.3
30.2
30.3
30.2
30.3
30.2
30.3
30.2
30.3
30.2
30.3
30.2
30.3
30.2
30.3
30.2
30.3
30.2
30.3
30.2
30.3
30.2
30.3
30.2
30.3
30.2
30.2
30.3
30.2
30.3
30.2
30.2
30.2
30.2
30.2
30.2
30.2
30.2
30.2
30.2
30.2
30.2
30.2
30.2
30.2
30.2
30.2
30.2
30.2
30.2
30.2
30.2
30.2
30.2
30.2
30.2
30.2
30.2
30.2
30.2
30.2
30.2
30.3
30.2
30.3
30.2
30.3
30.2
30.3
30.2
30.3
30.2
30.3
30.2
30.3
30.2
30.3
30.2
30.3
30.2
30.3
30.2
30.3
30.2
30.3
30.2
30.2
30.2
30.3
30.2
30.2
30.2
30.3
30.2
30.2
30.2
30.2
30.2
30.2
30.2
30.2
30.2
30.2
30.2
30.2
30.2
30.2
30.2
30.2
30.2
30.2
30.2
30.2
30.2
30.2
30.2
30.2
30.2
30.2
30.2
30.2
30.2
30.2
30.2
30.2
30.2
30.2
30.2
30.2
30.2
30.2
30.2
30.2
30.2
30.2
30.2
30.2
30.2
30.2
30.2
30.2
30.2
30.2
30.2
30.2
30.2
30.2
30.2
30.2
30.2
30.2
30.2
30.2
30.2
30.2
30.2
30.2
30.2
30.2
30.2
30.2
30.2
30.2
30.2
30.2
30.2
30.2
30.2
30.2
30.2
30.2
30.2
30.2
30.2
30.2
30.2
30.2
30.2
30.2
30.2
30.2
30.2
30.2
30.2
30.2
30.2
30.2
30.2
30.2
30.2
30.2
30.2
30.2
30.2
30.2
30.2
30.2
30.2
30.2
30.2
30.2
30.2
30.2
30.2
30.2
30.2
30.2
30.2
30.2
30.2
30.2
30.2
30.2
30.2
30.2
30.2
30.2
30.2
30.2
30.2
30.2
30.2
30.2
30.2
30.2
30.2
30.2
30.2
30.2
30.2
30.2
30.2
30.2
30.2
30.2
30.2
30.2
30.2
30.2
30.2
30.2
30.2
30.2
30.2
30.2
30.2
30.2 | 29.3
29.4
29.2
29.2
29.3
29.4
29.2
29.2
29.2
29.2
29.2
29.2
29.2 | 25.0
25.1
25.0
24.8
24.9
24.7
24.8
24.9
24.7
24.8
24.9
25.0
25.0
25.0
25.0
25.0
25.0
25.0
25.0 | 178 199 188 200 190 200 200 211 200 211 200 211 181 199 180 191 181 199 180 199 180 199 180 199 180 199 180 199 180 199 180 199 180 199 180 199 180 199 180 199 180 199 180 199 180 199 180 199 180 199 181 199 181 199 181 199 181 199 181 199 181 199 182 199 | 154 165 169 167 177 180 177 180 160 160 161 162 155 158 158 159 159 159 159 159 159 159 159 159 159 159 159 159 159
 159 159 158 158 158 158 158 158 158 158 158 158 158 158 158 158 158 158 158 158 158 160 | 180
190
192
202
203
198
183
185
184
182
182
182
182
182
182
182
182
182
182 | 7.1
7.0
7.0
7.0
7.0
7.1
7.1
7.0
7.1
7.1
7.0
7.1
7.0
7.1
7.0
5.9
5.5
5.5
5.5
5.5
5.5
5.5
5.5
5.5
5.5 | 88.2
88.3
88.4
88.3
88.4
88.2
88.2
88.2
88.2
88.2
88.0
88.0
88.0
88.0
88.0
88.4
88.2
88.2
88.3
88.4
88.2
88.3
88.4
88.3
88.4
88.3
88.4
88.2
88.3
88.4
88.2
88.2
88.2
88.2
88.2
88.2
88.2
88.2
88.2
88.2
88.2
88.3
88.4
88.4
88.3
88.4
88.4
88.4
88.5
88.4
88.5
88.4
88.5
88.4
88.5
88.5
88.5
88.5
88.5
88.5
88.5
88.5
88.5
88.5
88.5
88.5
88.5
88.5
88.5
88.5
88.5
88.5
88.5
88.5
88.5
88.5
88.5
88.5
88.5
88.5
88.5
88.5
88.5
88.5
88.5
88.5
88.5
88.5
88.5
88.5
88.5
88.5
88.5
88.5
88.5
88.5
88.5
88.5
88.5
88.5
88.5
88.5
88.5
88.5
88.5
88.5
88.5
88.5
88.5
88.5
88.5
88.5
88.5
88.5
88.5
88.5
88.5
88.5
88.5
88.5
88.5
88.5
88.5
88.5
88.5
88.5
88.5
88.5
88.5
88.5
88.5
88.5
88.5
88.5
88.5
88.5
88.5
88.5
88.5
88.5
88.5
88.5
88.5
88.5
88.5
88.5
88.5
88.5
88.5
88.5
88.5
88.5
88.5
88.5
88.5
88.5
88.5
88.5
88.5
88.5
88.5
88.5
88.5
88.5
88.5
88.5
88.5
88.5
88.5
88.5
88.5
88.5
88.5
88.5
88.5
88.5
88.5
88.5
88.5
88.5
88.5
88.5
88.5
88.5
88.5
88.5
88.5
88.5
88.5
88.5
88.5
88.5
88.5
88.5
88.5
88.5
88.5
88.5
88.5
88.5
88.5
88.5
88.5
88.5
88.5
88.5
88.5
88.5
88.5
88.5
88.5
88.5
88.5
88.5
88.5
88.5
88.5
88.5
88.5
88.5
88.5
88.5
88.5
88.5
88.5
88.5
88.5
88.5
88.5
88.5
88.5
88.5
88.5
88.5
88.5
88.5
88.5
88.5
88.5
88.5
88.5
88.5
88.5
88.5
88.5
88.5
88.5
88.5
88.5
88.5
88.5
88.5
88.5
88.5
88.5
88.5
88.5
88.5
88.5
88.5
88.5
88.5
88.5
88.5
88.5
88.5
88.5
88.5
88.5
88.5
88.5
88.5
88.5
88.5
88.5
88.5
88.5
88.5
88.5
88.5
88.5
88.5
88.5
88.5
88.5
88.5
88.5
88.5
88.5
88.5
88.5
88.5
88.5
88.5
88.5
88.5
88.5
88.5
88.5
88.5
88.5
88.5
88.5
88.5
88.5
88.5
88.5
88.5
88.5
88.5
88.5
88.5
88.5
88.5
88.5
88.5
88.5
88.5
88.5
88.5
88.5
88.5
88.5
88.5
88.5
88.5
88.5
88.5
88.5
88.5
88.5
88.5
88.5
88.5
88.5
88.5
88.5
88.5
88.5
88.5
88.5 | 20.21
20.24
20.54
20.50
20.42
20.25
20.22
20.23
20.23
20.24
20.23
20.23
20.23
20.23
20.23
20.23
20.23
20.23
20.23
20.23
20.23
20.23
20.23
20.23
20.23
20.23
20.23
20.23
20.23
20.23
20.23
20.23
20.23
20.23
20.23
20.23
20.23
20.23
20.23
20.23
20.23
20.23
20.23
20.23
20.23
20.23
20.23
20.23
20.23
20.23
20.23
20.23
20.23
20.23
20.23
20.23
20.23
20.23
20.23
20.23
20.23
20.23
20.23
20.23
20.23
20.23
20.23
20.23
20.23
20.23
20.23
20.23
20.23
20.23
20.23
20.23
20.23
20.23
20.23
20.23
20.23
20.23
20.23
20.23
20.23
20.23
20.23
20.23
20.23
20.23
20.23
20.23
20.23
20.23
20.23
20.23
20.23
20.23
20.23
20.23
20.23
20.23
20.23
20.23
20.23
20.23
20.23
20.23
20.23
20.23
20.23
20.23
20.24
20.23
20.23
20.23
20.23
20.23
20.23
20.23
20.23
20.23
20.23
20.23
20.23
20.23
20.23
20.23
20.23
20.23
20.23
20.23
20.23
20.23
20.23
20.23
20.23
20.23
20.23
20.23
20.23
20.23
20.23
20.30
20.27
20.32
20.30
20.30
20.30
20.30
20.30
20.30
20.30
20.30
20.30
20.30
20.30
20.30
20.30
20.30
20.30
20.30
20.30
20.30
20.30
20.20
20.20
20.20
20.20
20.20
20.20
20.20
20.20
20.20
20.20
20.20
20.20
20.20
20.20
20.20
20.20
20.20
20.20
20.20
20.20
20.20
20.20
20.20
20.20
20.20
20.20
20.20
20.20
20.20
20.20
20.20
20.20
20.20
20.20
20.20
20.20
20.20
20.20
20.20
20.20
20.20
20.20
20.20
20.20
20.20
20.20
20.20
20.20
20.20
20.20
20.20
20.20
20.20
20.20
20.20
20.20
20.20
20.20
20.20
20.20
20.20
20.20
20.20
20.20
20.20
20.20
20.20
20.20
20.20
20.20
20.20
20.20
20.20
20.20
20.20
20.20
20.20
20.20
20.20
20.20
20.20
20.20
20.20
20.20
20.20
20.20
20.20
20.20
20.20
20.20
20.20
20.20
20.20
20.20
20.20
20.20
20.20
20.20
20.20
20.20
20.20
20.20
20.20
20.20
20.20
20.20
20.20
20.20
20.20
20.20
20.20
20.20
20.20
20.20
20.20
20.20
20.20
20.20
20.20
20.20
20.20
20.20
20.20
20.20
20.20
20.20
20.20
20.20
20.20
20.20
20.20
20.20
20.20
20.20
20.20
20.20
20.20
20.20
20.20
20.20
20.20
20.20
20.20
20.20
20.20
20.20
20.20
20.20
20.20
20.20
20.20
20.20
20.20
20.20
20.20
20.20
20.20
20.20
20.20
20.20
20.20
20.20
20.20
20.20
20.20
20.20
20.20
20.20
20.20
20.20
20.20
20.20
20.20
20.20
20.20
20.20 | 32.94
34.50
34.27
34.48
34.63
34.72
34.48
34.63
34.92
34.72
35.34
35.53
34.30
34.92
34.30
34.16
34.16
34.16
34.16
34.10
34.12
34.02
23.76
29.22
29.22
34.31
34.80
34.73
34.97
34.97
34.89
34.75
34.97
34.80
34.75
34.97
34.97
34.80
34.75
34.97
34.97
34.97
34.97
34.97
34.97
34.97
34.97
34.97
34.97
34.97
34.97
34.97
34.97
34.97
34.97
34.97
34.97
34.97
34.97
34.97
34.97
34.97
34.97
34.97
34.97
34.97
34.97
34.97
34.97
34.97
34.97
34.97
34.97
34.97
34.97
34.97
34.97
34.97
34.97
34.97
34.97
34.97
34.97
34.97
34.97
34.97
34.97
34.97
34.97
34.97
34.97
34.97
34.97
34.97
34.97
34.97
34.97
34.97
34.97
34.97
34.97
34.97
34.97
34.97
34.97
34.97
34.97
34.97
34.97
34.97
34.97
34.97
34.97
34.97
34.97
34.97
34.97
34.97
34.97
34.97
34.97
34.97
34.97
34.97
34.97
34.97
34.97
34.97
34.97
34.97
34.97
34.97
34.97
34.97
34.97
34.97
34.97
34.97
34.97
34.97
34.97
34.97
34.97
34.97
34.97
34.97
34.97
34.97
34.97
34.97
34.97
34.97
34.97
34.97
34.97
34.97
34.97
34.97
34.97
34.97
34.97
34.97
34.97
34.97
34.97
34.97
34.97
34.97
34.97
34.97
34.97
34.97
34.97
34.97
34.97
34.97
34.97
34.97
34.97
34.97
34.97
34.97
34.97
34.97
34.97
34.97
34.97
34.97
34.97
34.97
34.97
34.97
34.97
34.97
34.97
34.97
34.97
34.97
34.97
34.97
34.97
34.97
34.97
34.97
34.97
34.97
34.97
34.97
34.97
34.97
34.97
34.97
34.97
34.97
34.97
34.97
34.97
34.97
34.97
34.97
34.97
34.97
34.97
34.97
34.97
34.97
34.97
34.97
34.97
34.97
34.97
34.97
34.97
34.97
34.97
34.97
34.97
34.97
34.97
34.97
34.97
34.97
34.97
34.97
34.97
34.97
34.97
34.97
34.97
34.97
34.97
34.97
34.97
34.97
34.97
34.97
34.97
34.97
34.97
34.97
34.97
34.97
34.97
34.97
34.97
34.97
34.97
34.97
34.97
34.97
34.97
34.97
34.97
34.97
34.97
34.97
34.97
34.97
34.97
34.97
34.97
34.97
34.97
34.97
34.97
34.97
34.97
34.97
34.97
34.97
34.97
34.97
34 |
69.00
71.00
71.70
71.70
72.00
72.40
72.40
72.40
70.80
70.00
70.00
70.00
70.00
70.00
70.00
70.00
70.00
70.00
70.00
70.00
70.00
70.00
70.00
70.00
70.00
70.00
70.00
70.00
70.00
70.00
70.00
70.00
70.00
70.00
70.00
70.00
70.00
70.00
70.00
70.00
70.00
70.00
70.00
70.00
70.00
70.00
70.00
70.00
70.00
70.00
70.00
70.00
70.00
70.00
70.00
70.00
70.00
70.00
70.00
70.00
70.00
70.00
70.00
70.00
70.00
70.00
70.00
70.00
70.00
70.00
70.00
70.00
70.00
70.00
70.00
70.00
70.00
70.00
70.00
70.00
70.00
70.00
70.00
70.00
70.00
70.00
70.00
70.00
70.00
70.00
70.00
70.00
70.00
70.00
70.00
70.00
70.00
70.00
70.00
70.00
70.00
70.00
70.00
70.00
70.00
70.00
70.00
70.00
70.00
70.00
70.00
70.00
70.00
70.00
70.00
70.00
70.00
70.00
70.00
70.00
70.00
70.00
70.00
70.00
70.00
70.00
70.00
70.00
70.00
70.00
70.00
70.00
70.00
70.00
70.00
70.00
70.00
70.00
70.00
70.00
70.00
70.00
70.00
70.00
70.00
70.00
70.00
70.00
70.00
70.00
70.00
70.00
70.00
70.00
70.00
70.00
70.00
70.00
70.00
70.00
70.00
70.00
70.00
70.00
70.00
70.00
70.00
70.00
70.00
70.00
70.00
70.00
70.00
70.00
70.00
70.00
70.00
70.00
70.00
70.00
70.00
70.00
70.00
70.00
70.00
70.00
70.00
70.00
70.00
70.00
70.00
70.00
70.00
70.00
70.00
70.00
70.00
70.00
70.00
70.00
70.00
70.00
70.00
70.00
70.00
70.00
70.00
70.00
70.00
70.00
70.00
70.00
70.00
70.00
70.00
70.00
70.00
70.00
70.00
70.00
70.00
70.00
70.00
70.00
70.00
70.00
70.00
70.00
70.00
70.00
70.00
70.00
70.00
70.00
70.00
70.00
70.00
70.00
70.00
70.00
70.00
70.00
70.00
70.00
70.00
70.00
70.00
70.00
70.00
70.00
70.00
70.00
70.00
70.00
70.00
70.00
70.00
70.00
70.00
70.00
70.00
70.00
70.00
70.00
70.00
70.00
70.00
70.00
70.00
70.00
70.00
70.00
70.00
70.00
70.00
70.00
70.00
70.00
70.00
70.00
70.00
70.00
70.00
70.00
70.00
70.00
70.00
70.00
70.00
70.00
70.00
70.00
70.00
70.00
70.00
70.00
70.00
70.00
70.00
70.00
70.00
70.00
70.00
70.00
70.00
70.00
70.00
70.00
70.00
70.00
70.00
70.00
70.00
70.00
70.00
70.00
70.00
70.00
70.00
70.00
70.00
70.00
70.00
70.00
70.00
70.00
70.00
70.00
70.00
70.00
70.00
70.00
70.00
70.00
70.00
70.00
70.00
70.00
70.00
70.00
70.000 | 16.30 14.90 14.90 14.90 14.90 14.90 14.90 14.90 14.90 14.90 14.90 14.90 14.90 14.90 14.90 14.90 14.90 15.50 15.50 15.50 15.50 15.00 15.20 15.20 15.20 15.20 15.20 15.20 15.20 15.20 15.20 15.20 15.20 15.20 15.20 15.20 15.00 15.00 15.10 15.00 15.10 15.00 15.00 | 86.8 86.7 86.6 86.7 86.6 86.7 86.6 86.7 86.8 86.7 86.6 86.7 86.6 86.7 86.8 86.8 86.5 86.6 86.6 86.8 70 93.4 86.8 87.2 86.8 87.1 87.1 | 19.41
19.23
19.25
20.25
20.25
20.25
20.25
20.21
19.94
20.02
18.91
19.36
18.90
19.28
19.04
18.74
20.15
18.870
18.74
18.54
18.55
18.76
19.40
19.40
19.40
19.05
21.93
21.93
21.93 | 12.45
12.64
12.85
12.64
13.12
13.15
13.03
12.45
12.43
12.44
12.43
12.44
12.43
12.44
12.43
12.44
12.43
12.44
12.43
12.41
12.35
12.37
12.41
12.37
12.41
12.37
12.41
12.37
12.41
12.37
 | 3.07
2.474
2.748
3.135
2.889
3.18
2.918
3.106
3.111
3.084
2.984
3.102
3.106
3.112
3.106
3.112
3.106
3.112
3.112
3.105
3.125
3.125
3.125
3.125
3.125
3.125
3.125
3.125
3.125
3.125
3.125
3.125
3.125
3.125
3.125
3.125
3.125
3.125
3.125
3.125
3.125
3.125
3.125
3.125
3.125
3.125
3.125
3.125
3.125
3.125
3.125
3.125
3.125
3.125
3.125
3.125
3.125
3.125
3.125
3.125
3.125
3.125
3.125
3.125
3.125
3.125
3.125
3.125
3.125
3.125
3.125
3.125
3.125
3.125
3.125
3.125
3.125
3.125
3.125
3.125
3.125
3.125
3.125
3.125
3.125
3.125
3.125
3.125
3.125
3.125
3.125
3.125
3.125
3.125
3.125
3.125
3.125
3.125
3.125
3.125
3.125
3.125
3.125
3.125
3.125
3.125
3.125
3.125
3.125
3.125
3.125
3.125
3.125
3.125
3.125
3.125
3.125
3.125
3.125
3.125
3.125
3.125
3.125
3.125
3.125
3.125
3.125
3.217
3.217
3.217
3.217
3.217
3.217
3.217
3.217
3.217
3.217
3.217
3.217
3.217
3.217
3.217
3.217
3.217
3.217
3.217
3.217
3.217
3.217
3.217
3.217
3.217
3.217
3.217
3.217
3.217
3.217
3.217
3.217
3.217
3.217
3.217
3.217
3.217
3.217
3.217
3.217
3.217
3.217
3.217
3.217
3.217
3.217
3.217
3.217
3.217
3.217
3.217
3.217
3.217
3.217
3.217
3.217
3.217
3.217
3.217
3.217
3.217
3.217
3.217
3.217
3.217
3.217
3.217
3.217
3.217
3.217
3.217
3.217
3.217
3.217
3.217
3.217
3.217
3.217
3.217
3.217
3.217
3.217
3.217
3.217
3.217
3.217
3.217
3.217
3.217
3.217
3.217
3.217
3.217
3.217
3.217
3.217
3.217
3.217
3.217
3.217
3.217
3.217
3.217
3.217
3.217
3.217
3.217
3.217
3.217
3.217
3.217
3.217
3.217
3.217
3.217
3.217
3.217
3.217
3.217
3.217
3.217
3.217
3.217
3.217
3.217
3.217
3.217
3.217
3.217
3.217
3.217
3.217
3.217
3.217
3.217
3.217
3.217
3.217
3.217
3.217
3.217
3.217
3.217
3.217
3.217
3.217
3.217
3.217
3.217
3.217
3.217
3.217
3.217
3.217
3.217
3.217
3.217
3.217
3.217
3.217
3.217
3.217
3.217
3.217
3.217
3.217
3.217
3.217
3.217
3.217
3.217
3.217
3.217
3.217
3.217
3.217
3.217
3.217
3.217
3.217
3.217
3.217
3.217
3.217
3.217
3.217
3.217
3.217
3.217
3.217
3.217
3.217
3.217
3.217
3.217
3.217
3.217
3.217
3.217
3.217
3.217
3.217
3.2177
3.2177
3.2177
3.2177
3.2177
3.2177
3.2177
3.2177
3.2177
3.2177
3.21 | 0.782
0.783
0.783
0.778
0.778
0.778
0.778
0.778
0.784
0.784
0.784
0.784
0.784
0.784
0.784
0.785
0.785
0.785
0.785
0.7785
0.785
0.7785
0.7785
0.7785
0.7785
0.785
0.785
0.785
0.785
0.785
0.785
0.785
0.785
0.785
0.785
0.785
0.785
0.785
0.785
0.785
0.785
0.785
0.785
0.785
0.785
0.785
0.785
0.785
0.785
0.785
0.785
0.785
0.785
0.785
0.785
0.785
0.785
0.785
0.785
0.785
0.785
0.785
0.785
0.785
0.785
0.785
0.785
0.785
0.785
0.785
0.785
0.785
0.785
0.785
0.785
0.785
0.785
0.785
0.785
0.785
0.785
0.785
0.785
0.785
0.785
0.785
0.785
0.785
0.785
0.785
0.785
0.785
0.785
0.785
0.785
0.785
0.785
0.785
0.785
0.785
0.785
0.785
0.785
0.785
0.785
0.785
0.785
0.785
0.785
0.785
0.785
0.785
0.785
0.785
0.785
0.785
0.785
0.785
0.785
0.785
0.785
0.785
0.785
0.785
0.785
0.785
0.785
0.785
0.785
0.785
0.785
0.785
0.785
0.785
0.785
0.785
0.785
0.785
0.785
0.785
0.785
0.785
0.785
0.785
0.785
0.785
0.785
0.785
0.785
0.785
0.785
0.785
0.785
0.785
0.785
0.785
0.785
0.785
0.785
0.785
0.785
0.785
0.785
0.785
0.785
0.785
0.785
0.785
0.785
0.785
0.785
0.785
0.785
0.785
0.785
0.785
0.785
0.785
0.785
0.785
0.785
0.785
0.785
0.785
0.785
0.785
0.785
0.785
0.785
0.785
0.785
0.785
0.785
0.785
0.785
0.785
0.785
0.785
0.785
0.785
0.785
0.785
0.785
0.785
0.785
0.785
0.785
0.785
0.785
0.785
0.785
0.785
0.785
0.785
0.785
0.785
0.785
0.785 | 2 1.3.2 7 1.1.3 8 1.1.4 8 1.1.1 8 1.1.1 8 1.1.1 9 1.0.1 1.1.1 1.1.2 1.1.2 1.1.2 1.1.3 1.1.1 5 1.1.2 1.1.1 1.1.1 5 1.1.2 1.1.1 1.1.1 5 1.1.2 1.1.1 1.1.1 5 1.1.2 1.1.1 1.1.1 5 1.1.2 1.1.1 1.1.1 5 1.1.2 1.1.2 1.1.1 5 1.1.1 5 1.1.1 1.1.2 1.1.1 1.1.2 1.1.1 1.1.2 1.1.1 1.1.1 1.1.1 1.1.1 1.1.1 1.1.1 1.1.1 | 30 10 30 10 30 10 30 10 30 10 30 10 30 10 30 10 30 10 30
 10 30 10 30 10 30 10 30 10 30 10 30 10 30 10 30 10 30 10 30 10 30 10 30 10 30 10 30 10 30 10 30 10 30 12 30 10 30 10 30 10 30 10 30 10 30 10 | .1 2 .3 1 .6 1 .7 1 .9 2 .1 2 .2 2 .2 2 .3 2 .1 2 .2 2 .1 2 .2 2 .2 2 .2 2 .2 2 .2 2 .2 2 .2 2 .2 2 .2 .2 .2 .2 .2 .2 .2 .2 .2 .2 .2 .1 .3 .3 .3 .1 .3 .1 .2 .1 .2 .1 .2 .1 .2 .1 .2 .1 .2 .1 <tr tbo<<="" td=""><td>5</td></tr> <tr><td>06/22/10
06/23/10
06/23/10
06/23/10
06/25/10
06/25/10
06/25/10
07/07/10
07/07/10
07/11/10
07/11/10
07/11/10
07/11/10
07/11/10
07/11/10
07/11/10
07/11/10
07/12/10
07/22/10
07/22/10
07/22/10
07/22/10
07/22/10
07/22/10
07/22/10
07/22/10
07/22/10
07/22/10
07/22/10
07/22/10
07/22/10
07/22/10
07/22/10
07/22/10
07/22/10
07/22/10
07/23/10
07/23/10
07/23/10
07/23/10
07/23/10
07/23/10
07/23/10
07/23/10
07/23/10
07/23/10
07/23/10
00/07/23/10
08/02/10
08/02/10
08/03/10
08/04/10
08/05/10
08/07/10</td><td>11:38 13972.2 11:32 13977.6 2:348 14019.3 12:17 14042.2 11:46 14073.4 11:32 14096.1 11:34 1419.3 10:47 14143.2 10:47 14143.2 12:17 14252.2 12:16 14324.4 12:17 14252.2 12:10 14324.4 12:10 14324.4 12:20 14324.4 12:20 14324.4 12:20 14324.4 12:30 14442.4 12:30 14442.4 12:30 14442.4 12:30 14442.4 12:30 14442.4 12:30 14442.4 12:30 14442.4 12:30 14442.4 12:30 14442.4 12:31 146077 12:34 14584.5 12:15 146077 12:15 146077 11:48</td><td>72.5%
71.5%
71.5%
71.4%
71.4%
71.4%
71.4%
71.4%
71.9%
71.9%
71.9%
71.9%
71.9%
71.9%
71.9%
71.9%
71.9%
71.9%
71.9%
71.9%
71.9%
71.9%
71.9%
71.9%
71.9%
71.9%
71.9%
71.9%
71.9%
71.9%
71.9%
71.9%
71.9%
71.9%
71.9%
71.9%
71.9%
71.9%
71.9%
71.9%
71.9%
71.9%
71.9%
71.9%
71.9%
71.9%
71.9%
71.9%
71.9%
71.9%
71.9%
71.9%
71.9%
71.9%
71.9%
71.9%
71.9%
71.9%
71.9%
71.9%
71.9%
71.9%
71.9%
71.9%
71.9%
71.9%
71.9%
71.9%
71.9%
71.9%
71.9%
71.9%
71.9%
71.9%
71.9%
71.9%
71.9%
71.9%
71.9%
71.9%
71.9%
71.9%
71.9%
71.9%
71.9%
71.9%
71.9%
71.9%
71.9%
71.9%
71.9%
71.9%
71.9%
71.9%
71.9%
71.9%
71.9%
71.9%
71.9%
71.9%
71.9%
71.9%
71.9%
71.9%
71.9%
71.9%
71.9%
71.9%
71.9%
71.9%
71.9%
71.9%
71.9%
71.9%
71.9%
71.9%
71.9%
71.9%
71.9%
71.9%
71.9%
71.9%
71.9%
71.9%
71.9%
71.9%
71.9%
71.9%
71.9%
71.9%
71.9%
71.9%
71.9%
71.9%
71.9%
71.9%
71.9%
71.9%
71.9%
71.9%
71.9%
71.9%
71.9%
71.9%
71.9%
71.9%
71.9%
71.9%
71.9%
71.9%
71.9%
71.9%
71.9%
71.9%
71.9%
71.9%
71.9%
71.9%
71.9%
71.9%
71.9%
71.9%
71.9%
71.9%
71.9%
71.9%
71.9%
71.9%
71.9%
71.9%
71.9%
71.9%
71.9%
71.9%
71.9%
71.9%
71.9%
71.9%
71.9%
71.9%
71.9%
71.9%
71.9%
71.9%
71.9%
71.9%
71.9%
71.9%
71.9%
71.9%
71.9%
71.9%
71.9%
71.9%
71.9%
71.9%
71.9%
71.9%
71.9%
71.9%
71.9%
71.9%
71.9%
71.9%
71.9%
71.9%
71.9%
71.9%
71.9%
71.9%
71.9%
71.9%
71.9%
71.9%
71.9%
71.9%
71.9%
71.9%
71.9%
71.9%
71.9%
71.9%
71.9%
71.9%
71.9%
71.9%
71.9%</td><td>tion Hydranautics ES 81.1% 14.8 81.0% 14.8 80.9% 14.8 80.9% 14.8 80.9% 14.8 80.9% 14.8 81.1% 14.8 81.9% 14.8 81.1% 14.8 81.1% 14.8 81.1% 14.8 80.6% 14.8 80.6% 14.8 80.6% 14.8 80.7% 14.8 80.7% 14.8 80.7% 14.8 80.7% 14.8 80.7% 14.8 80.7% 14.8 80.7% 14.8 80.7% 14.8 80.7% 14.8 80.7% 14.8 80.7% 14.8 80.7% 14.8 80.7% 14.8 80.7% 14.8 80.7% 14.8 80.7% 14.8 80.7% 14.8<!--</td--><td>PA I Membr PA I Membr 8 17.74 8 17.74 8 17.74 8 18.72 11 18.44 5 18.51 5 18.51 6 18.62 6 18.62 6 18.62 6 18.00 6 18.00 6 18.00 5 18.00 6 18.00 5 18.00 5 18.00 5 18.00 5 18.00 5 18.00 5 18.00 5 18.00 5 18.00 5 18.00 5 18.13 7 1 8 1 1 18.26 7 18.26 8 18.13 9 18.26 18</td><td>anes anes 7.66 7.66 7.66 7.66 7.60 7.20 7.10 7.97 7.97 7.97 7.97 7.97 7.97 7.97 7.97 7.97 7.97 7.97 7.97 7.97 7.82 7.71 300
7.71</td><td>0.63
0.64
0.65
0.67
0.66
0.63
0.63
0.63
0.63
0.63
0.63
0.63</td><td>81.0
80.0
80.0
79.0
79.0
78.0
78.0
78.0
78.0
80.0
80.0
80.0
80</td><td>BA:
35.2
35.3
35.3
35.3
35.3
35.1
34.9
34.8
34.8
34.8
34.8
34.8
34.8
34.8
34.8
34.8
34.8
34.8
34.8
34.8
34.8
34.8
34.8
34.8
34.8
34.8
34.8
34.8
34.8
34.8
34.8
34.8
34.8
34.8
34.8
34.8
34.8
34.8
34.8
34.8
34.8
34.8
34.8
34.8
34.8
34.8
34.8
34.8
34.8
34.8
34.8
34.8
34.8
34.8
34.8
34.8
34.8
34.8
34.8
34.8
34.8
34.8
34.8
34.8
34.8
34.8
34.8
34.8
34.8
34.8
34.8
34.8
34.8
34.8
34.8
34.8
34.8
34.8
34.8
34.8
34.8
34.8
34.8
34.8
34.8
34.8
34.8
34.8
34.8
34.8
34.8
34.8
34.8
34.8
34.8
34.8
34.8
34.8
34.8
34.8
34.8
34.8
34.8
34.8
34.8
34.8
34.8
34.8
34.8
34.8
34.8
34.9
34.9
35.0
35.0
35.0
35.0
35.0
34.9
35.0
35.0
35.0
35.0
35.0
34.9
35.0
35.0
35.0
35.0
35.0
35.0
35.0
35.0
35.0
35.0
35.0
35.0
35.0
35.0
35.0
35.0
35.0
35.0
35.0
35.0
35.0
35.0
35.0
35.0
35.0
35.0
35.0
35.0
35.0
35.0
35.0
35.0
35.0
35.0
35.0
35.0
35.0
35.0
35.0
35.0
35.0
35.0
35.0
35.0
35.0
35.0
35.0
35.0
35.0
35.0
35.0
35.0
35.0
35.0
35.0
35.0
35.0
35.0
35.0
35.0
35.0
35.0
35.0
35.0
35.0
35.0
35.0
35.0
35.0
35.0
35.0
35.0
35.0
35.0
35.0
35.0
35.0
35.0
35.0
35.0
35.0
35.0
35.0
35.0
35.0
35.0
35.0
35.0
35.0
35.0
35.0
35.0
35.0
35.0
35.0
35.0
35.0
35.0
35.0
35.0
35.0
35.0
35.0
35.0
35.0
35.0
35.0
35.0
35.0
35.0
35.0
35.0
35.0
35.0
35.0
35.0
35.0
35.0
35.0
35.0
35.0
35.0
35.0
35.0
35.0
35.0
35.0
35.0
35.0
35.0
35.0
35.0
35.0
35.0
35.0
35.0
35.0
35.0
35.0
35.0
35.0
35.0
35.0
35.0
35.0
35.0
35.0
35.0
35.0
35.0
35.0
35.0
35.0
35.0
35.0
35.0
35.0
35.0
35.0
35.0
35.0
35.0
35.0
35.0
35.0
35.0
35.0
35.0
35.0
35.0
35.0
35.0
35.0
35.0
35.0
35.0
35.0
35.0
35.0
35.0
35.0
35.0
35.0
35.0
35.0
35.0
35.0
35.0
35.0
35.0
35.0
35.0
35.0
35.0
35.0
35.0
35.0
35.0
35.0
35.0
35.0
35.0
35.0
35.0
35.0
35.0
35.0
35.0
35.0
35.0
35.0
35.0
35.0
35.0
35.0
3</td><td>SELINE
30.1
30.2
30.1
30.2
30.1
30.1
30.1
30.2
30.2
30.2
30.2
30.2
30.2
30.2
30.2
30.2
30.2
30.3
30.2
30.3
30.2
30.2
30.3
30.2
30.2
30.2
30.2
30.2
30.2
30.2
30.2
30.2
30.2
30.2
30.2
30.2
30.2
30.2
30.2
30.2
30.2
30.2
30.2
30.2
30.2
30.2
30.2
30.2
30.2
30.2
30.2
30.2
30.2
30.2
30.2
30.2
30.2
30.2
30.2
30.2
30.2
30.2
30.2
30.2
30.2
30.2
30.2
30.2
30.2
30.2
30.2
30.2
30.2
30.2
30.2
30.2
30.2
30.2
30.2
30.2
30.2
30.2
30.2
30.2
30.2
30.2
30.2
30.2
30.2
30.2
30.2
30.2
30.2
30.2
30.2
30.2
30.2
30.2
30.2
30.2
30.2
30.2
30.2
30.2
30.2
30.2
30.2
30.2
30.2
30.2
30.2
30.2
30.2
30.2
30.2
30.2
30.2
30.2
30.2
30.2
30.2
30.2
30.2
30.2
30.2
30.2
30.2
30.2
30.2
30.2
30.2
30.2
30.2
30.2
30.2
30.2
30.2
30.2
30.2
30.2
30.2
30.2
30.2
30.2
30.2
30.2
30.2
30.2
30.2
30.2
30.2
30.2
30.2
30.2
30.2
30.2
30.2
30.2
30.2
30.2
30.2
30.2
30.2
30.2
30.2
30.2
30.2
30.2
30.2
30.2
30.2
30.2
30.2
30.2
30.2
30.2
30.2
30.2
30.2
30.2
30.2
30.2
30.2
30.2
30.2
30.2
30.2
30.2
30.2
30.2
30.2
30.2
30.2
30.2
30.2
30.2
30.2
30.2
30.2
30.2
30.2
30.2
30.2
30.2
30.2
30.2
30.2
30.2
30.2
30.2
30.2
30.2
30.2
30.2
30.2
30.2
30.2
30.2
30.2
30.2
30.2
30.2
30.2
30.2
30.2
30.2
30.2
30.2
30.2
30.2
30.2
30.2
30.2
30.2
30.2
30.2
30.2
30.2
30.2
30.2
30.2
30.2
30.2
30.2
30.2
30.2
30.2
30.2
30.2
30.2
30.2
30.2
30.2
30.2
30.2
30.2
30.2
30.2
30.2
30.2
30.2
30.2
30.2
30.2
30.2
30.2
30.2
30.2
30.2
30.2
30.2
30.2
30.2
30.2
30.2
30.2
30.2
30.2
30.2
30.2
30.2
30.2
30.2
30.2
30.2
30.2
30.2
30.2
30.2
30.2
30.2
30.2
30.2
30.2
30.2
30.2
30.2
30.2
30.2
30.2
30.2
30.2
30.2
30.2
30.2
30.2
30.2
30.2
30.2
30.2
30.2
30.2
30.2
30.2
30.2
30.2
30.2
30.2
30.2
30.2
30.2
30.2
30.2
30.2
30.2
30.2
30.2
30.2
30.2
30.2
30.2
30.2
30.2
30.2
30.2
30.2
30.2
30.2
30.2
30.2</td><td>29.3
29.4
29.5
29.2
29.3
29.4
29.2
29.4
29.2
29.4
29.2
29.2
29.2</td><td>25.0
25.1
25.0
24.8
24.8
24.9
24.7
24.7
24.8
24.9
24.9
24.9
25.0
25.0
25.0
25.0
25.0
25.0
25.0
25.0</td><td>178 199 178 200 190 200 200 211 200 211 200 211 195 211 195 211 181 199 181 199 180 199 180 199 180 199 180 199 180 199 180 199 180 199 180 199 180 199 180 199 180 199 180 199 180 199 180 199 180 199 180 199 180 199 180 199 180 199 181 199 181 199 181 199 181 199 181</td><td>154 165 169 167 177 180 177 180 160 160 161 162 155 158 158 159 159 159 159 159 159 159 159 159 159 159 159 159 159 159 159 158 158 158 158 158 158 158 158 158 158 158 158 158 158 158 158 158 158 158
160</td><td>180
190
192
202
203
198
183
185
184
182
182
182
182
182
182
182
182</td><td>7.1
7.0
7.0
7.0
7.0
7.1
7.1
7.0
7.1
7.1
7.0
7.1
7.0
7.1
7.0
5.9
5.5
5.5
5.5
5.5
5.5
5.5
5.5
5.5
5.5</td><td>88.2
88.3
88.4
88.3
88.4
88.2
88.1
88.0
88.0
88.0
88.0
88.0
88.0
88.0
88.0
88.4
88.2
88.3
88.4
88.3
88.4
88.2
88.2
88.2
88.3
88.4
88.2
88.2
88.4
88.2
88.4
88.2
88.4
88.2
88.4
88.4
88.2
88.4
88.4
88.2
88.4
88.4
88.4
88.4
88.4
88.2
88.4
88.4
88.4
88.4
88.4
88.4
88.4
88.4
88.4
88.4
88.4
88.4
88.4
88.4
88.4
88.4
88.4
88.4
88.4
88.4
88.4
88.4
88.4
88.4
88.4
88.4
88.4
88.4
88.4
88.4
88.4
88.4
88.4
88.4
88.4
88.4
88.4
88.4
88.4
88.4
88.4
88.4
88.4
88.4
88.4
88.4
88.4
88.4
88.4
88.4
88.4
88.4
88.4
88.4
88.4
88.4
88.4
88.4
88.4
88.4
88.4
88.4
88.4
88.4
88.4
88.4
88.4
88.4
88.4
88.4
88.4
88.4
88.4
88.4
88.4
88.4
88.4
88.4
88.4
88.4
88.4
88.4
88.4
88.4
88.4
88.4
88.4
88.4
88.4
88.4
88.4
88.4
88.4
88.4
88.4
88.4
88.4
88.4
88.4
88.4
88.4
88.4
88.2
88.2
88.2
88.2
88.4
88.4
88.4
88.4
88.2
88.4
88.4
88.4
88.4
88.4
88.4
88.4
88.4
88.4
88.4
88.4
88.4
88.4
88.4
88.4
88.4
88.4
88.4
88.4
88.4
88.4
88.4
88.4
88.4
88.4
88.4
88.4
88.4
88.4
88.4
88.4
88.4
88.4
88.4
88.4
88.4
88.4
88.4
88.4
88.4
88.4
88.4
88.4
88.4
88.4
88.4
88.4
88.4
88.4
88.4
88.4
88.4
88.4
88.4
88.4
88.4
88.4
88.4
88.4
88.4
88.4
88.4
88.4
88.4
88.4
88.4
88.4
88.4
88.4
88.4
88.4
88.4
88.4
88.4
88.4
88.4
88.4
88.4
88.4
88.4
88.4
88.4
88.4
88.4
88.4
88.4
88.4
88.4
88.4
88.4
88.4
88.4
88.4
88.4
88.4
88.4
88.4
88.4
88.4
88.4
88.4
88.4
88.4
88.4
88.4
88.4
88.4
88.4
88.4
88.4
88.4
88.4
88.4
88.4
88.4
88.4
88.4
88.4
88.4
88.4
88.4
88.4
88.4
88.4
88.4
88.4
88.4
88.4
88.4
88.4
88.4
88.4
88.4
88.4
88.4
88.4
88.4
88.4
88.4
88.4
88.4
88.4
88.4
88.4
88.4
88.4
88.4
88.4
88.4
88.4
88.4
88.4
88.4
88.4
88.4
88.4
88.4
88.4
88.4
88.4
88.4
88.4
88.4
88.4
88.4
88.4
88.4
88.4
88.4
88.4
88.4
88.4
88.4
88.4
88.4
88.4
88.4
88.4
88.4
88.4
88.4
88.4
88.4
88.4</td><td>20.21
20.34
20.54
20.55
20.25
20.22
20.23
20.84
20.23
20.84
20.91
20.71
20.53
20.91
20.71
20.53
20.48
20.71
20.53
20.48
20.71
20.53
20.48
20.71
20.53
20.90
20.27
20.63
20.68
20.30
11.03
13.92
15.35
20.36
20.36
20.36
20.36
20.36
20.36
20.36
20.36
20.30
20.89
20.21
20.55
20.22
20.22
20.21
20.55
20.22
20.22
20.25
20.22
20.25
20.25
20.25
20.25
20.25
20.25
20.25
20.25
20.25
20.25
20.25
20.25
20.25
20.25
20.25
20.25
20.25
20.25
20.25
20.25
20.25
20.25
20.25
20.25
20.25
20.25
20.25
20.25
20.25
20.25
20.25
20.25
20.25
20.25
20.25
20.25
20.25
20.25
20.25
20.25
20.25
20.25
20.25
20.25
20.25
20.25
20.25
20.25
20.25
20.25
20.25
20.25
20.25
20.25
20.25
20.25
20.25
20.25
20.25
20.25
20.25
20.25
20.25
20.25
20.25
20.25
20.25
20.25
20.25
20.25
20.25
20.25
20.25
20.25
20.25
20.25
20.25
20.25
20.25
20.25
20.25
20.25
20.25
20.25
20.25
20.25
20.25
20.25
20.25
20.25
20.25
20.25
20.25
20.25
20.25
20.25
20.25
20.25
20.25
20.25
20.25
20.25
20.25
20.25
20.25
20.25
20.25
20.25
20.25
20.25
20.25
20.25
20.25
20.25
20.25
20.25
20.25
20.25
20.25
20.25
20.25
20.25
20.25
20.25
20.25
20.25
20.25
20.25
20.25
20.25
20.25
20.25
20.25
20.25
20.25
20.25
20.25
20.25
20.25
20.25
20.25
20.25
20.25
20.25
20.25
20.25
20.25
20.25
20.25
20.25
20.25
20.25
20.25
20.25
20.25
20.25
20.25
20.25
20.25
20.25
20.25
20.25
20.25
20.25
20.25
20.25
20.25
20.25
20.25
20.25
20.25
20.25
20.25
20.25
20.25
20.25
20.25
20.25
20.25
20.25
20.25
20.25
20.25
20.25
20.25
20.25
20.25
20.25
20.25
20.25
20.25
20.25
20.25
20.25
20.25
20.25
20.25
20.25
20.25
20.25
20.25
20.25
20.25
20.25
20.25
20.25
20.25
20.25
20.25
20.25
20.25
20.25
20.25
20.25
20.25
20.25
20.25
20.25
20.25
20.25
20.25
20.25
20.25
20.25
20.25
20.25
20.25
20.25
20.25
20.25
20.25
20.25
20.25
20.25
20.25
20.25
20.25
20.25
20.25
20.25
20.25
20.25
20.25
20.25
20.25
20.25
20.25
20.25
20.25
20.25
20.25
20.25
20.25
20.25
20.25
20.25
20.25
20.25
20.25
20.25
20.25
20.25
20.25
20.25
20.25
20.25
20.25
20.25
20.25
20.25
20.25
20.25
20.25
20.25
20.25
20.25
20.25
20.25
20.25
20.25
20.25
20.25
20.25
20.25
20.25
20.25
20.25
20.25</td><td>32.94
34.50
34.27
34.48
34.60
34.27
34.78
34.72
34.72
34.72
34.72
34.72
34.90
33.95
34.30
33.95
34.30
33.95
34.30
33.95
34.30
34.16
34.16
34.16
34.16
34.10
33.72
34.00
33.72
34.00
33.92
34.00
34.16
34.16
34.16
34.16
34.16
34.16
34.16
34.16
34.16
34.16
34.16
34.16
34.16
34.16
34.16
34.16
34.16
34.16
34.16
34.16
34.16
34.16
34.16
34.16
34.16
34.16
34.16
34.16
34.16
34.16
34.16
34.16
34.16
34.16
34.16
34.16
34.16
34.16
34.16
34.16
34.16
34.16
34.16
34.16
34.16
34.16
34.16
34.16
34.16
34.16
34.16
34.16
34.16
34.16
34.16
34.16
34.16
34.16
34.16
34.16
34.16
34.16
34.16
34.16
34.16
34.16
34.16
34.16
34.16
34.16
34.16
34.16
34.16
34.16
34.16
34.16
34.16
34.16
34.16
34.16
34.16
34.16
34.16
34.16
34.16
34.16
34.16
34.16
34.16
34.16
34.16
34.16
34.16
34.16
34.16
34.16
34.16
34.16
34.16
34.16
34.16
34.16
34.16
34.17
34.00
34.76
34.31
34.80
34.75
34.98
34.75
34.97
34.97
34.97
34.98
34.75
34.97
34.97
34.97
34.97
34.98
34.75
34.97
34.97
34.97
34.97
34.97
34.97
34.97
34.97
34.97
34.97
34.97
34.97
34.97
34.97
34.97
34.97
34.97
34.97
34.97
34.97
34.97
34.97
34.97
34.97
34.97
34.97
34.97
34.97
34.97
34.97
34.97
34.97
34.97
34.97
34.97
34.97
34.97
34.97
34.97
34.97
34.97
34.97
34.97
34.97
34.97
34.97
34.97
34.97
34.97
34.97
34.97
34.97
34.97
34.97
34.97
34.97
34.97
34.97
34.97
34.97
34.97
34.97
34.97
34.97
34.97
34.97
34.97
34.97
34.97
34.97
34.97
34.97
34.97
34.97
34.97
34.97
34.97
34.97
34.97
34.97
34.97
34.97
34.97
34.97
34.97
34.97
34.97
34.97
34.97
34.97
34.97
34.97
34.97
34.97
34.97
34.97
34.97
34.97
34.97
34.97
34.97
34.97
34.97
34.97
34.97
34.97
34.97
34.97
34.97
34.97
34.97
34.97
34.97
34.97
34.97
34.97
34.97
34.97
34.97
34.97
34.97
34.97
34.97
34.97
34.97
34.97
34.97
34.97
34.97
34.97
34.97
34.97
34.97
34.97
34.97
34.97
34.97
34.97
34</td><td>69.00
71.00
71.00
72.00
72.40
72.40
72.00
70.80
70.80
70.00
70.00
70.00
70.00
70.00
70.00
70.00
70.00
70.00
70.00
70.00
70.00
70.00
70.00

70.00
70.50
72.20
73.80
72.20
73.80
70.50
71.00
70.50
71.00
70.50
71.00
70.50
70.00</td><td>16.30 14.90 14.90 14.90 14.90 14.90 13.80 15.50 15.50 15.50 15.50 15.50 15.50 15.50 15.20 15.00 15.00 15.00 15.00 15.00 15.00</td><td>86.8 86.7 86.4 86.6 86.7 86.6 86.7 86.6 86.7 86.6 86.6 86.6 86.7 86.6 86.6 86.6 86.6 86.6 86.6 86.6 86.6 86.6 86.6 86.6 86.6 86.6 86.6 86.6 86.8 86.6 86.8 86.8 93.4 86.8 87 87.1 87.8
87.1</td><td>19.41
19.23
19.25
20.25
20.25
20.25
20.25
20.20
20.02
18.91
19.36
18.92
18.91
19.36
19.28
19.04
19.28
19.04
19.28
19.04
19.28
18.74
18.74
20.15
18.875
18.54
18.59
18.876
19.40
19.40
19.40
19.40
19.40
19.40
19.40
19.40
19.40
19.40
19.40
19.40
19.40
19.40
19.40
19.40
19.40
19.40
19.40
19.40
19.50
19.50
19.50
19.50
19.50
19.50
19.50
19.50
19.50
19.50
19.50
19.50
19.50
19.50
19.50
19.50
19.50
19.50
19.50
19.50
19.50
19.50
19.50
19.50
19.50
19.50
19.50
19.50
19.50
19.50
19.50
19.50
19.50
19.50
19.50
19.50
19.50
19.50
19.50
19.50
19.50
19.50
19.50
19.50
19.50
19.50
19.50
19.50
19.50
19.50
19.50
19.50
19.50
19.50
19.50
19.50
19.50
19.50
19.50
19.50
19.50
19.50
19.50
19.50
19.50
19.50
19.50
19.50
19.50
19.50
19.50
19.50
19.50
19.50
19.50
19.50
19.50
19.50
19.50
19.50
19.50
19.50
19.50
19.50
19.50
19.50
19.50
19.50
19.50
19.50
19.50
19.50
19.50
19.50
19.50
19.50
19.50
19.50
19.50
19.50
19.50
19.50
19.50
19.50
19.50
19.50
19.50
19.50
19.50
19.50
19.50
19.50
19.50
19.50
19.50
19.50
19.50
19.50
19.50
19.50
19.50
19.50
19.50
19.50
19.50
19.50
19.50
19.50
19.50
19.50
19.50
19.50
19.50
19.50
19.50
19.50
19.50
19.50
19.50
19.50
19.50
19.50
19.50
19.50
19.50
19.50
19.50
19.50
19.50
19.50
19.50
19.50
19.50
19.50
19.50
19.50
19.50
19.50
19.50
19.50
19.50
19.50
19.50
19.50
19.50
19.50
19.50
19.50
19.50
19.50
19.50
19.50
19.50
19.50
19.50
19.50
19.50
19.50
19.50
19.50
19.50
19.50
19.50
19.50
19.50
19.50
19.50
19.50
19.50
19.50
19.50
19.50
19.50
19.50
19.50
19.50
19.50
19.50
19.50
19.50
19.50
19.50
19.50
19.50
19.50
19.50
19.50
19.50
19.50
19.50
19.50
19.50
19.50
19.50
19.50
19.50
19.50
19.50
19.50
19.50
19.50
19.50
19.50
19.50
19.50
19.50
19.50
19.50
19.50
19.50
19.50
19.50
19.50
19.50
19.50
19.50
19.50
19.50
19.50
19.50
19.50
19.50
19.50
19.50
19.50
19.50
19.50
19.50
19.50
19.50
19.50
19.50
19.50
19.50
19.50
19.50
19.50
19.50
19.50
19.50
19.50
19.50
19.50
19.50
19.50
19.50
19.50
19.50
19.50
19.50
19.50
19.50
19.50
19.50
19.50
19.50
19.50
19.50
19.50
19.50
19.50
19.50
19.50
19.50
19.50
19.50
19.50
19.50
19.50
19.50
19.50
19.50
19.5</td><td>12.45
12.64
12.64
12.85
12.64
13.12
13.15
12.53
12.45
12.53
12.46
12.44
12.40
12.43
12.44
12.43
12.44
12.43
12.44
12.43
12.41
12.37
12.41
12.37
12.41
12.37
12.41
12.37
12.41
12.42
12.42
12.42
12.42
12.42</td><td>3.07
2.474
2.748
3.135
2.889
3.18
2.918
3.132
3.106
3.111
3.084
3.125
3.112
3.193
2.934
3.084
3.125
3.112
3.193
2.934
3.069
3.838
3.838
3.838
3.838
3.838
3.838
3.838
3.838
3.838
3.838
3.838
3.838
3.838
3.838
3.838
3.838
3.838
3.838
3.838
3.838
3.838
3.838
3.838
3.838
3.838
3.838
3.838
3.838
3.838
3.838
3.838
3.838
3.838
3.838
3.838
3.838
3.838
3.838
3.838
3.838
3.838
3.838
3.838
3.838
3.838
3.838
3.838
3.838
3.838
3.838
3.838
3.838
3.838
3.838
3.838
3.838
3.838
3.838
3.838
3.838
3.838
3.838
3.838
3.838
3.838
3.838
3.838
3.838
3.838
3.838
3.838
3.838
3.838
3.838
3.838
3.838
3.838
3.838
3.838
3.838
3.838
3.838
3.838
3.838
3.838
3.838
3.838
3.838
3.838
3.838
3.838
3.838
3.838
3.838
3.838
3.838
3.838
3.838
3.838
3.838
3.838
3.838
3.838
3.838
3.838
3.838
3.838
3.838
3.838
3.838
3.838
3.838
3.838
3.838
3.838
3.838
3.838
3.838
3.838
3.838
3.838
3.838
3.838
3.838
3.838
3.838
3.838
3.838
3.838
3.838
3.838
3.838
3.838
3.838
3.838
3.838
3.838
3.838
3.838
3.838
3.838
3.838
3.838
3.847
3.847
3.847
3.847
3.847
3.847
3.847
3.847
3.847
3.847
3.847
3.847
3.847
3.847
3.847
3.847
3.847
3.847
3.847
3.847
3.847
3.847
3.847
3.847
3.847
3.847
3.847
3.847
3.847
3.847
3.847
3.847
3.847
3.847
3.847
3.847
3.847
3.847
3.848
3.848
3.848
3.848
3.848
3.848
3.848
3.848
3.848
3.848
3.848
3.848
3.848
3.848
3.848
3.848
3.848
3.848
3.848
3.848
3.848
3.848
3.848
3.848
3.848
3.848
3.848
3.848
3.848
3.848
3.848
3.848
3.848
3.848
3.848
3.848
3.848
3.848
3.848
3.848
3.848
3.848
3.848
3.848
3.848
3.848
3.848
3.848
3.848
3.848
3.848
3.848
3.848
3.848
3.848
3.848
3.848
3.848
3.848
3.848
3.848
3.848
3.848
3.848
3.848
3.848
3.848
3.848
3.848
3.848
3.848
3.848
3.848
3.848
3.848
3.848
3.848
3.848
3.848
3.848
3.848
3.848
3.848
3.848
3.848
3.848
3.848
3.848
3.848
3.848
3.848
3.848
3.848
3.848
3.848
3.848
3.848
3.848
3.848
3.848
3.848
3.848
3.848
3.848
3.848
3.848
3.848
3.848
3.848
3.848
3.848
3.848
3.848
3.848
3.848
3.848
3.848
3.848
3.848
3.848
3.848
3.848
3.848
3.848
3.848
3.848
3.848
3.848
3.8488
3.8488
3.8486
3.8488
3.8486
3.8488
3.8486
3.8486
3.8486
3.848</td><td>0.782
0.783
0.785
0.785
0.775
0.775
0.775
0.782
0.784
0.784
0.784
0.784
0.784
0.785
0.784
0.785
0.785
0.785
0.785
0.785
0.785
0.785
0.785
0.785
0.785
0.785
0.785
0.785
0.785
0.785
0.785
0.785
0.785
0.785
0.785
0.785
0.785
0.785
0.785
0.785
0.785
0.785
0.785
0.785
0.785
0.785
0.785
0.785
0.785
0.785
0.785
0.785
0.785
0.785
0.785
0.785
0.785
0.785
0.785
0.785
0.785
0.785
0.785
0.785
0.785
0.785
0.785
0.785
0.785
0.785
0.785
0.785
0.785
0.785
0.785
0.785
0.785
0.785
0.785
0.785
0.785
0.785
0.785
0.785
0.785
0.785
0.785
0.785
0.785
0.785
0.785
0.785
0.785
0.785
0.785
0.785
0.785
0.785
0.785
0.785
0.785
0.785
0.785
0.785
0.785
0.785
0.785
0.785
0.785
0.785
0.785
0.785
0.785
0.785
0.785
0.785
0.785
0.785
0.785
0.785
0.785
0.785
0.785
0.785
0.785
0.785
0.785
0.785
0.785
0.785
0.785
0.785
0.785
0.785
0.785
0.785
0.785
0.785
0.785
0.785
0.785
0.785
0.785
0.785
0.785
0.785
0.785
0.785
0.785
0.785
0.785
0.785
0.785
0.785
0.785
0.785
0.785
0.785
0.785
0.785
0.785
0.785
0.785
0.785
0.785
0.785
0.785
0.785
0.785
0.785
0.785
0.785
0.785
0.785
0.785
0.785
0.785
0.785
0.785
0.785
0.785
0.785
0.785
0.785
0.785
0.785
0.785
0.785
0.785
0.785
0.785
0.785
0.785
0.785
0.785
0.785
0.785
0.785
0.785
0.785
0.785
0.785
0.785
0.785
0.785
0.785
0.785
0.785
0.785
0.785
0.785
0.785
0.785
0.785
0.785
0.785
0.785
0.785
0.785
0.785
0.785
0.785
0.785
0.785
0.785
0.785
0.785
0.785
0.785
0.785
0.785
0.785
0.785
0.785
0.785
0.785
0.785
0.785
0.785
0.785
0.785
0.785
0.785
0.785
0.785
0.785
0.785
0.785
0.785
0.785
0.785
0.785
0.785
0.785
0.785
0.7850.785
0.785
0.785
0.785
0.785
0.785
0.785
0.785
0.785
0.785
0.785
0.785
0.785
0.785
0.785
0.785
0.785
0.785
0.785
0.785
0.785
0.785
0.785
0.785
0.785
0.785
0.
785
0.785
0.785
0.785
0.785
0.785
0.785
0.785
0.785
0.785
0.785
0.785
0.785
0.785
0.785
0.785
0.785
0.785
0.785
0.785
0.785
0.785
0.785
0.785
0.785
0.785
0.785
0.785
0.785
0.785
0.785
0.785
0.785
0.785
0.785
0.785
0.785
0.785
0.785
0.785
0.785
0.785
0.785
0.785
0.785
0.785
0.785
0.785
0.785
0.785
0.785
0.785
0.785
0.785
0.785
0.785
0.785
0.785
0.7850</td><td>2 1.3.2 7 1.1.3 8 1.1.4 8 1.1.1 8 1.1.1 8 1.1.1 9 1.0.1 1.1.1 1.1.2 1.1.2 1.1.2 1.1.3 1.1.1 5 1.1.2 1.1.1 1.1.1 5 1.1.2 1.1.1 1.1.1 5 1.1.2 1.1.1 1.1.1 5 1.1.2 1.1.1 1.1.1 5 1.1.2 1.1.1 1.1.1 5 1.1.2 1.1.2 1.1.1 5 1.1.1 5 1.1.1 1.1.2 1.1.1 1.1.2 1.1.1 1.1.2 1.1.1 1.1.1 1.1.1 1.1.1 1.1.1 1.1.1 1.1.1</td><td>30 100 30 100</td><td>.1 2 .3 1 .6 1 .7 1 .9 2 .1 2 .2 2 .2 2 .3 2 .1 2 .2 2 .1 2 .2 2 .2 2 .2 2 .2 2 .2 2 .2 2 .2 2 .2 2 .2 .2 .2 .2 .2 .2 .2 .2 .2 .2 .2 .1 .3 .3 .3 .1 .3 .1 .2 .1 .2 .1 .2 .1 .2 .1 .2 .1 .2 .1 <tr tbo<<="" td=""><td>5</td></tr></td></td></tr> | 5 | 06/22/10
06/23/10
06/23/10
06/23/10
06/25/10
06/25/10
06/25/10
07/07/10
07/07/10
07/11/10
07/11/10
07/11/10
07/11/10
07/11/10
07/11/10
07/11/10
07/11/10
07/12/10
07/22/10
07/22/10
07/22/10
07/22/10
07/22/10
07/22/10
07/22/10
07/22/10
07/22/10
07/22/10
07/22/10
07/22/10
07/22/10
07/22/10
07/22/10
07/22/10
07/22/10
07/22/10
07/23/10
07/23/10
07/23/10
07/23/10
07/23/10
07/23/10
07/23/10
07/23/10
07/23/10
07/23/10
07/23/10
00/07/23/10
08/02/10
08/02/10
08/03/10
08/04/10
08/05/10
08/07/10 | 11:38 13972.2 11:32 13977.6 2:348 14019.3 12:17 14042.2 11:46 14073.4 11:32 14096.1 11:34 1419.3 10:47 14143.2 10:47 14143.2 12:17 14252.2 12:16 14324.4 12:17 14252.2 12:10 14324.4 12:10 14324.4 12:20 14324.4 12:20 14324.4 12:20 14324.4 12:30 14442.4 12:30 14442.4 12:30 14442.4 12:30 14442.4 12:30 14442.4 12:30 14442.4 12:30 14442.4 12:30 14442.4 12:30 14442.4 12:31 146077 12:34 14584.5 12:15 146077 12:15 146077 11:48 | 72.5%
71.5%
71.5%
71.4%
71.4%
71.4%
71.4%
71.4%
71.9%
71.9%
71.9%
71.9%
71.9%
71.9%
71.9%
71.9%
71.9%
71.9%
71.9%
71.9%
71.9%
71.9%
71.9%
71.9%
71.9%
71.9%
71.9%
71.9%
71.9%
71.9%
71.9%
71.9%
71.9%
71.9%
71.9%
71.9%
71.9%
71.9%
71.9%
71.9%
71.9%
71.9%
71.9%
71.9%
71.9%
71.9%
71.9%
71.9%
71.9%
71.9%
71.9%
71.9%
71.9%
71.9%
71.9%
71.9%
71.9%
71.9%
71.9%
71.9%
71.9%
71.9%
71.9%
71.9%
71.9%
71.9%
71.9%
71.9%
71.9%
71.9%
71.9%
71.9%
71.9%
71.9%
71.9%
71.9%
71.9%
71.9%
71.9%
71.9%
71.9%
71.9%
71.9%
71.9%
71.9%
71.9%
71.9%
71.9%
71.9%
71.9%
71.9%
71.9%
71.9%
71.9%
71.9%
71.9%
71.9%
71.9%
71.9%
71.9%
71.9%
71.9%
71.9%
71.9%
71.9%
71.9%
71.9%
71.9%
71.9%
71.9%
71.9%
71.9%
71.9%
71.9%
71.9%
71.9%
71.9%
71.9%
71.9%
71.9%
71.9%
71.9%
71.9%
71.9%
71.9%
71.9%
71.9%
71.9%
71.9%
71.9%
71.9%
71.9%
71.9%
71.9%
71.9%
71.9%
71.9%
71.9%
71.9%
71.9%
71.9%
71.9%
71.9%
71.9%
71.9%
71.9%
71.9%
71.9%
71.9%
71.9%
71.9%
71.9%
71.9%
71.9%
71.9%
71.9%
71.9%
71.9%
71.9%
71.9%
71.9%
71.9%
71.9%
71.9%
71.9%
71.9%
71.9%
71.9%
71.9%
71.9%
71.9%
71.9%
71.9%
71.9%
71.9%
71.9%
71.9%
71.9%
71.9%
71.9%
71.9%
71.9%
71.9%
71.9%
71.9%
71.9%
71.9%
71.9%
71.9%
71.9%
71.9%
71.9%
71.9%
71.9%
71.9%
71.9%
71.9%
71.9%
71.9%
71.9%
71.9%
71.9%
71.9%
71.9%
71.9%
71.9%
71.9%
71.9%
71.9%
71.9%
71.9%
71.9%
71.9%
71.9%
71.9%
71.9%
71.9%
71.9%
71.9%
71.9%
71.9%
71.9%
71.9%
71.9%
71.9%
71.9%
71.9% | tion Hydranautics ES 81.1% 14.8 81.0% 14.8 80.9% 14.8 80.9% 14.8 80.9% 14.8 80.9% 14.8 81.1% 14.8 81.9% 14.8 81.1% 14.8 81.1% 14.8 81.1% 14.8 80.6% 14.8 80.6% 14.8 80.6% 14.8 80.7% 14.8 80.7% 14.8 80.7% 14.8 80.7% 14.8 80.7% 14.8 80.7% 14.8 80.7% 14.8 80.7% 14.8 80.7% 14.8 80.7% 14.8 80.7% 14.8 80.7% 14.8 80.7% 14.8 80.7% 14.8 80.7% 14.8 80.7% 14.8 80.7% 14.8 </td <td>PA I Membr PA I Membr 8 17.74 8 17.74 8 17.74 8 18.72 11 18.44 5 18.51 5 18.51 6 18.62 6 18.62 6 18.62 6 18.00 6 18.00 6 18.00 5 18.00 6 18.00 5 18.00 5 18.00 5 18.00 5 18.00 5 18.00 5 18.00 5 18.00 5 18.00 5 18.00 5 18.13 7 1 8 1 1 18.26 7 18.26 8 18.13 9 18.26 18</td> <td>anes anes 7.66 7.66 7.66 7.66 7.60 7.20 7.10 7.97 7.97 7.97 7.97 7.97 7.97 7.97 7.97 7.97 7.97 7.97 7.97 7.97 7.82 7.71 300 7.71</td> <td>0.63
0.64
0.65
0.67
0.66
0.63
0.63
0.63
0.63
0.63
0.63
0.63</td> <td>81.0
80.0
80.0
79.0
79.0
78.0
78.0
78.0
78.0
80.0
80.0
80.0
80</td>
<td>BA:
35.2
35.3
35.3
35.3
35.3
35.1
34.9
34.8
34.8
34.8
34.8
34.8
34.8
34.8
34.8
34.8
34.8
34.8
34.8
34.8
34.8
34.8
34.8
34.8
34.8
34.8
34.8
34.8
34.8
34.8
34.8
34.8
34.8
34.8
34.8
34.8
34.8
34.8
34.8
34.8
34.8
34.8
34.8
34.8
34.8
34.8
34.8
34.8
34.8
34.8
34.8
34.8
34.8
34.8
34.8
34.8
34.8
34.8
34.8
34.8
34.8
34.8
34.8
34.8
34.8
34.8
34.8
34.8
34.8
34.8
34.8
34.8
34.8
34.8
34.8
34.8
34.8
34.8
34.8
34.8
34.8
34.8
34.8
34.8
34.8
34.8
34.8
34.8
34.8
34.8
34.8
34.8
34.8
34.8
34.8
34.8
34.8
34.8
34.8
34.8
34.8
34.8
34.8
34.8
34.8
34.8
34.8
34.8
34.8
34.8
34.8
34.9
34.9
35.0
35.0
35.0
35.0
35.0
34.9
35.0
35.0
35.0
35.0
35.0
34.9
35.0
35.0
35.0
35.0
35.0
35.0
35.0
35.0
35.0
35.0
35.0
35.0
35.0
35.0
35.0
35.0
35.0
35.0
35.0
35.0
35.0
35.0
35.0
35.0
35.0
35.0
35.0
35.0
35.0
35.0
35.0
35.0
35.0
35.0
35.0
35.0
35.0
35.0
35.0
35.0
35.0
35.0
35.0
35.0
35.0
35.0
35.0
35.0
35.0
35.0
35.0
35.0
35.0
35.0
35.0
35.0
35.0
35.0
35.0
35.0
35.0
35.0
35.0
35.0
35.0
35.0
35.0
35.0
35.0
35.0
35.0
35.0
35.0
35.0
35.0
35.0
35.0
35.0
35.0
35.0
35.0
35.0
35.0
35.0
35.0
35.0
35.0
35.0
35.0
35.0
35.0
35.0
35.0
35.0
35.0
35.0
35.0
35.0
35.0
35.0
35.0
35.0
35.0
35.0
35.0
35.0
35.0
35.0
35.0
35.0
35.0
35.0
35.0
35.0
35.0
35.0
35.0
35.0
35.0
35.0
35.0
35.0
35.0
35.0
35.0
35.0
35.0
35.0
35.0
35.0
35.0
35.0
35.0
35.0
35.0
35.0
35.0
35.0
35.0
35.0
35.0
35.0
35.0
35.0
35.0
35.0
35.0
35.0
35.0
35.0
35.0
35.0
35.0
35.0
35.0
35.0
35.0
35.0
35.0
35.0
35.0
35.0
35.0
35.0
35.0
35.0
35.0
35.0
35.0
35.0
35.0
35.0
35.0
35.0
35.0
35.0
35.0
35.0
35.0
35.0
35.0
35.0
35.0
35.0
35.0
35.0
35.0
35.0
35.0
35.0
35.0
35.0
35.0
35.0
35.0
35.0
35.0
35.0
35.0
35.0
35.0
35.0
35.0
35.0
35.0
35.0
35.0
35.0
35.0
35.0
35.0
35.0
35.0
35.0
35.0
3</td> <td>SELINE
30.1
30.2
30.1
30.2
30.1
30.1
30.1
30.2
30.2
30.2
30.2
30.2
30.2
30.2
30.2
30.2
30.2
30.3
30.2
30.3
30.2
30.2
30.3
30.2
30.2
30.2
30.2
30.2
30.2
30.2
30.2
30.2
30.2
30.2
30.2
30.2
30.2
30.2
30.2
30.2
30.2
30.2
30.2
30.2
30.2
30.2
30.2
30.2
30.2
30.2
30.2
30.2
30.2
30.2
30.2
30.2
30.2
30.2
30.2
30.2
30.2
30.2
30.2
30.2
30.2
30.2
30.2
30.2
30.2
30.2
30.2
30.2
30.2
30.2
30.2
30.2
30.2
30.2
30.2
30.2
30.2
30.2
30.2
30.2
30.2
30.2
30.2
30.2
30.2
30.2
30.2
30.2
30.2
30.2
30.2
30.2
30.2
30.2
30.2
30.2
30.2
30.2
30.2
30.2
30.2
30.2
30.2
30.2
30.2
30.2
30.2
30.2
30.2
30.2
30.2
30.2
30.2
30.2
30.2
30.2
30.2
30.2
30.2
30.2
30.2
30.2
30.2
30.2
30.2
30.2
30.2
30.2
30.2
30.2
30.2
30.2
30.2
30.2
30.2
30.2
30.2
30.2
30.2
30.2
30.2
30.2
30.2
30.2
30.2
30.2
30.2
30.2
30.2
30.2
30.2
30.2
30.2
30.2
30.2
30.2
30.2
30.2
30.2
30.2
30.2
30.2
30.2
30.2
30.2
30.2
30.2
30.2
30.2
30.2
30.2
30.2
30.2
30.2
30.2
30.2
30.2
30.2
30.2
30.2
30.2
30.2
30.2
30.2
30.2
30.2
30.2
30.2
30.2
30.2
30.2
30.2
30.2
30.2
30.2
30.2
30.2
30.2
30.2
30.2
30.2
30.2
30.2
30.2
30.2
30.2
30.2
30.2
30.2
30.2
30.2
30.2
30.2
30.2
30.2
30.2
30.2
30.2
30.2
30.2
30.2
30.2
30.2
30.2
30.2
30.2
30.2
30.2
30.2
30.2
30.2
30.2
30.2
30.2
30.2
30.2
30.2
30.2
30.2
30.2
30.2
30.2
30.2
30.2
30.2
30.2
30.2
30.2
30.2
30.2
30.2
30.2
30.2
30.2
30.2
30.2
30.2
30.2
30.2
30.2
30.2
30.2
30.2
30.2
30.2
30.2
30.2
30.2
30.2
30.2
30.2
30.2
30.2
30.2
30.2
30.2
30.2
30.2
30.2
30.2
30.2
30.2
30.2
30.2
30.2
30.2
30.2
30.2
30.2
30.2
30.2
30.2
30.2
30.2
30.2
30.2
30.2
30.2
30.2
30.2
30.2
30.2
30.2
30.2
30.2
30.2
30.2
30.2
30.2
30.2
30.2
30.2
30.2
30.2
30.2
30.2
30.2
30.2
30.2
30.2
30.2
30.2
30.2
30.2
30.2
30.2
30.2
30.2
30.2
30.2
30.2
30.2
30.2
30.2
30.2
30.2</td> <td>29.3
29.4
29.5
29.2
29.3
29.4
29.2
29.4
29.2
29.4
29.2
29.2
29.2</td> <td>25.0
25.1
25.0
24.8
24.8
24.9
24.7
24.7
24.8
24.9
24.9
24.9
25.0
25.0
25.0
25.0
25.0
25.0
25.0
25.0</td> <td>178 199 178 200 190 200 200 211 200 211 200 211 195 211 195 211 181 199 181 199 180 199 180 199 180 199 180 199 180 199 180 199 180 199 180 199 180 199 180 199 180 199 180 199 180 199 180 199 180 199 180 199 180 199 180 199 180 199 181 199 181 199 181 199 181 199 181</td> <td>154 165 169 167 177 180 177 180 160 160 161 162 155 158 158 159 159 159 159 159 159 159 159 159 159 159 159 159 159 159 159 158 158 158 158 158 158 158 158 158 158 158 158 158 158 158 158 158 158 158 160</td> <td>180
190
192
202
203
198
183
185
184
182
182
182
182
182
182
182
182</td> <td>7.1
7.0
7.0
7.0
7.0
7.1
7.1
7.0
7.1
7.1
7.0
7.1
7.0
7.1
7.0
5.9
5.5
5.5
5.5
5.5
5.5
5.5
5.5
5.5
5.5</td>
<td>88.2
88.3
88.4
88.3
88.4
88.2
88.1
88.0
88.0
88.0
88.0
88.0
88.0
88.0
88.0
88.4
88.2
88.3
88.4
88.3
88.4
88.2
88.2
88.2
88.3
88.4
88.2
88.2
88.4
88.2
88.4
88.2
88.4
88.2
88.4
88.4
88.2
88.4
88.4
88.2
88.4
88.4
88.4
88.4
88.4
88.2
88.4
88.4
88.4
88.4
88.4
88.4
88.4
88.4
88.4
88.4
88.4
88.4
88.4
88.4
88.4
88.4
88.4
88.4
88.4
88.4
88.4
88.4
88.4
88.4
88.4
88.4
88.4
88.4
88.4
88.4
88.4
88.4
88.4
88.4
88.4
88.4
88.4
88.4
88.4
88.4
88.4
88.4
88.4
88.4
88.4
88.4
88.4
88.4
88.4
88.4
88.4
88.4
88.4
88.4
88.4
88.4
88.4
88.4
88.4
88.4
88.4
88.4
88.4
88.4
88.4
88.4
88.4
88.4
88.4
88.4
88.4
88.4
88.4
88.4
88.4
88.4
88.4
88.4
88.4
88.4
88.4
88.4
88.4
88.4
88.4
88.4
88.4
88.4
88.4
88.4
88.4
88.4
88.4
88.4
88.4
88.4
88.4
88.4
88.4
88.4
88.4
88.4
88.2
88.2
88.2
88.2
88.4
88.4
88.4
88.4
88.2
88.4
88.4
88.4
88.4
88.4
88.4
88.4
88.4
88.4
88.4
88.4
88.4
88.4
88.4
88.4
88.4
88.4
88.4
88.4
88.4
88.4
88.4
88.4
88.4
88.4
88.4
88.4
88.4
88.4
88.4
88.4
88.4
88.4
88.4
88.4
88.4
88.4
88.4
88.4
88.4
88.4
88.4
88.4
88.4
88.4
88.4
88.4
88.4
88.4
88.4
88.4
88.4
88.4
88.4
88.4
88.4
88.4
88.4
88.4
88.4
88.4
88.4
88.4
88.4
88.4
88.4
88.4
88.4
88.4
88.4
88.4
88.4
88.4
88.4
88.4
88.4
88.4
88.4
88.4
88.4
88.4
88.4
88.4
88.4
88.4
88.4
88.4
88.4
88.4
88.4
88.4
88.4
88.4
88.4
88.4
88.4
88.4
88.4
88.4
88.4
88.4
88.4
88.4
88.4
88.4
88.4
88.4
88.4
88.4
88.4
88.4
88.4
88.4
88.4
88.4
88.4
88.4
88.4
88.4
88.4
88.4
88.4
88.4
88.4
88.4
88.4
88.4
88.4
88.4
88.4
88.4
88.4
88.4
88.4
88.4
88.4
88.4
88.4
88.4
88.4
88.4
88.4
88.4
88.4
88.4
88.4
88.4
88.4
88.4
88.4
88.4
88.4
88.4
88.4
88.4
88.4
88.4
88.4
88.4
88.4
88.4
88.4
88.4
88.4
88.4
88.4
88.4
88.4
88.4
88.4
88.4
88.4
88.4
88.4
88.4
88.4
88.4
88.4
88.4
88.4
88.4
88.4
88.4
88.4</td> <td>20.21
20.34
20.54
20.55
20.25
20.22
20.23
20.84
20.23
20.84
20.91
20.71
20.53
20.91
20.71
20.53
20.48
20.71
20.53
20.48
20.71
20.53
20.48
20.71
20.53
20.90
20.27
20.63
20.68
20.30
11.03
13.92
15.35
20.36
20.36
20.36
20.36
20.36
20.36
20.36
20.36
20.30
20.89
20.21
20.55
20.22
20.22
20.21
20.55
20.22
20.22
20.25
20.22
20.25
20.25
20.25
20.25
20.25
20.25
20.25
20.25
20.25
20.25
20.25
20.25
20.25
20.25
20.25
20.25
20.25
20.25
20.25
20.25
20.25
20.25
20.25
20.25
20.25
20.25
20.25
20.25
20.25
20.25
20.25
20.25
20.25
20.25
20.25
20.25
20.25
20.25
20.25
20.25
20.25
20.25
20.25
20.25
20.25
20.25
20.25
20.25
20.25
20.25
20.25
20.25
20.25
20.25
20.25
20.25
20.25
20.25
20.25
20.25
20.25
20.25
20.25
20.25
20.25
20.25
20.25
20.25
20.25
20.25
20.25
20.25
20.25
20.25
20.25
20.25
20.25
20.25
20.25
20.25
20.25
20.25
20.25
20.25
20.25
20.25
20.25
20.25
20.25
20.25
20.25
20.25
20.25
20.25
20.25
20.25
20.25
20.25
20.25
20.25
20.25
20.25
20.25
20.25
20.25
20.25
20.25
20.25
20.25
20.25
20.25
20.25
20.25
20.25
20.25
20.25
20.25
20.25
20.25
20.25
20.25
20.25
20.25
20.25
20.25
20.25
20.25
20.25
20.25
20.25
20.25
20.25
20.25
20.25
20.25
20.25
20.25
20.25
20.25
20.25
20.25
20.25
20.25
20.25
20.25
20.25
20.25
20.25
20.25
20.25
20.25
20.25
20.25
20.25
20.25
20.25
20.25
20.25
20.25
20.25
20.25
20.25
20.25
20.25
20.25
20.25
20.25
20.25
20.25
20.25
20.25
20.25
20.25
20.25
20.25
20.25
20.25
20.25
20.25
20.25
20.25
20.25
20.25
20.25
20.25
20.25
20.25
20.25
20.25
20.25
20.25
20.25
20.25
20.25
20.25
20.25
20.25
20.25
20.25
20.25
20.25
20.25
20.25
20.25
20.25
20.25
20.25
20.25
20.25
20.25
20.25
20.25
20.25
20.25
20.25
20.25
20.25
20.25
20.25
20.25
20.25
20.25
20.25
20.25
20.25
20.25
20.25
20.25
20.25
20.25
20.25
20.25
20.25
20.25
20.25
20.25
20.25
20.25
20.25
20.25
20.25
20.25
20.25
20.25
20.25
20.25
20.25
20.25
20.25
20.25
20.25
20.25
20.25
20.25
20.25
20.25
20.25
20.25
20.25
20.25
20.25
20.25
20.25
20.25
20.25
20.25
20.25
20.25
20.25
20.25
20.25
20.25
20.25
20.25
20.25
20.25
20.25
20.25
20.25
20.25
20.25
20.25
20.25
20.25
20.25
20.25
20.25
20.25</td> <td>32.94
34.50
34.27
34.48
34.60
34.27
34.78
34.72
34.72
34.72
34.72
34.72
34.90
33.95
34.30
33.95
34.30
33.95
34.30
33.95
34.30
34.16
34.16
34.16
34.16
34.10
33.72
34.00
33.72
34.00
33.92
34.00
34.16
34.16
34.16
34.16
34.16
34.16
34.16
34.16
34.16
34.16
34.16
34.16
34.16
34.16
34.16
34.16
34.16
34.16
34.16
34.16
34.16
34.16
34.16
34.16
34.16
34.16
34.16
34.16
34.16
34.16
34.16
34.16
34.16
34.16
34.16
34.16
34.16
34.16
34.16
34.16
34.16
34.16
34.16
34.16
34.16
34.16
34.16
34.16
34.16
34.16
34.16
34.16
34.16
34.16
34.16
34.16
34.16
34.16
34.16
34.16
34.16
34.16
34.16
34.16
34.16
34.16
34.16
34.16
34.16
34.16
34.16
34.16
34.16
34.16
34.16
34.16
34.16
34.16
34.16
34.16
34.16
34.16
34.16
34.16
34.16
34.16
34.16
34.16
34.16
34.16
34.16
34.16
34.16
34.16
34.16
34.16
34.16
34.16
34.16
34.16
34.16
34.16
34.16
34.17
34.00
34.76
34.31
34.80
34.75
34.98
34.75
34.97
34.97
34.97
34.98
34.75
34.97
34.97
34.97
34.97
34.98
34.75
34.97
34.97
34.97
34.97
34.97
34.97
34.97
34.97
34.97
34.97
34.97
34.97
34.97
34.97
34.97
34.97
34.97
34.97
34.97
34.97
34.97
34.97
34.97
34.97
34.97
34.97
34.97
34.97
34.97
34.97
34.97
34.97
34.97
34.97
34.97
34.97
34.97
34.97
34.97
34.97
34.97
34.97
34.97
34.97
34.97
34.97
34.97
34.97
34.97
34.97
34.97
34.97
34.97
34.97
34.97
34.97
34.97
34.97
34.97
34.97
34.97
34.97
34.97
34.97
34.97
34.97
34.97
34.97
34.97
34.97
34.97
34.97
34.97
34.97
34.97
34.97
34.97
34.97
34.97
34.97
34.97
34.97
34.97
34.97
34.97
34.97
34.97
34.97
34.97
34.97
34.97
34.97
34.97
34.97
34.97
34.97
34.97
34.97
34.97
34.97
34.97
34.97
34.97
34.97
34.97
34.97
34.97
34.97
34.97
34.97
34.97
34.97
34.97
34.97
34.97
34.97
34.97
34.97
34.97
34.97
34.97
34.97
34.97
34.97
34.97
34.97
34.97
34.97
34.97
34.97
34.97
34.97
34.97
34.97
34.97
34.97
34.97
34.97
34</td> <td>69.00
71.00
71.00
72.00
72.40
72.40
72.00
70.80
70.80
70.00
70.00
70.00
70.00
70.00
70.00
70.00
70.00
70.00
70.00
70.00
70.00
70.00
70.00
70.00
70.50
72.20
73.80
72.20
73.80
70.50
71.00
70.50
71.00
70.50
71.00
70.50
70.00</td> <td>16.30 14.90 14.90 14.90 14.90 14.90 13.80 15.50 15.50 15.50 15.50 15.50 15.50
 15.50 15.20 15.00 15.00 15.00 15.00 15.00 15.00</td> <td>86.8 86.7 86.4 86.6 86.7 86.6 86.7 86.6 86.7 86.6 86.6 86.6 86.7 86.6 86.6 86.6 86.6 86.6 86.6 86.6 86.6 86.6 86.6 86.6 86.6 86.6 86.6 86.6 86.8 86.6 86.8 86.8 93.4 86.8 87 87.1 87.8 87.1</td> <td>19.41
19.23
19.25
20.25
20.25
20.25
20.25
20.20
20.02
18.91
19.36
18.92
18.91
19.36
19.28
19.04
19.28
19.04
19.28
19.04
19.28
18.74
18.74
20.15
18.875
18.54
18.59
18.876
19.40
19.40
19.40
19.40
19.40
19.40
19.40
19.40
19.40
19.40
19.40
19.40
19.40
19.40
19.40
19.40
19.40
19.40
19.40
19.40
19.50
19.50
19.50
19.50
19.50
19.50
19.50
19.50
19.50
19.50
19.50
19.50
19.50
19.50
19.50
19.50
19.50
19.50
19.50
19.50
19.50
19.50
19.50
19.50
19.50
19.50
19.50
19.50
19.50
19.50
19.50
19.50
19.50
19.50
19.50
19.50
19.50
19.50
19.50
19.50
19.50
19.50
19.50
19.50
19.50
19.50
19.50
19.50
19.50
19.50
19.50
19.50
19.50
19.50
19.50
19.50
19.50
19.50
19.50
19.50
19.50
19.50
19.50
19.50
19.50
19.50
19.50
19.50
19.50
19.50
19.50
19.50
19.50
19.50
19.50
19.50
19.50
19.50
19.50
19.50
19.50
19.50
19.50
19.50
19.50
19.50
19.50
19.50
19.50
19.50
19.50
19.50
19.50
19.50
19.50
19.50
19.50
19.50
19.50
19.50
19.50
19.50
19.50
19.50
19.50
19.50
19.50
19.50
19.50
19.50
19.50
19.50
19.50
19.50
19.50
19.50
19.50
19.50
19.50
19.50
19.50
19.50
19.50
19.50
19.50
19.50
19.50
19.50
19.50
19.50
19.50
19.50
19.50
19.50
19.50
19.50
19.50
19.50
19.50
19.50
19.50
19.50
19.50
19.50
19.50
19.50
19.50
19.50
19.50
19.50
19.50
19.50
19.50
19.50
19.50
19.50
19.50
19.50
19.50
19.50
19.50
19.50
19.50
19.50
19.50
19.50
19.50
19.50
19.50
19.50
19.50
19.50
19.50
19.50
19.50
19.50
19.50
19.50
19.50
19.50
19.50
19.50
19.50
19.50
19.50
19.50
19.50
19.50
19.50
19.50
19.50
19.50
19.50
19.50
19.50
19.50
19.50
19.50
19.50
19.50
19.50
19.50
19.50
19.50
19.50
19.50
19.50
19.50
19.50
19.50
19.50
19.50
19.50
19.50
19.50
19.50
19.50
19.50
19.50
19.50
19.50
19.50
19.50
19.50
19.50
19.50
19.50
19.50
19.50
19.50
19.50
19.50
19.50
19.50
19.50
19.50
19.50
19.50
19.50
19.50
19.50
19.50
19.50
19.50
19.50
19.50
19.50
19.50
19.50
19.50
19.50
19.50
19.50
19.50
19.50
19.50
19.50
19.50
19.50
19.50
19.50
19.50
19.50
19.50
19.50
19.50
19.50
19.50
19.50
19.50
19.50
19.50
19.50
19.50
19.50
19.50
19.50
19.50
19.50
19.50
19.50
19.50
19.50
19.50
19.50
19.50
19.50
19.50
19.50
19.50
19.50
19.50
19.5</td> <td>12.45
12.64
12.64
12.85
12.64
13.12
13.15
12.53
12.45
12.53
12.46
12.44
12.40
12.43
12.44
12.43
12.44
12.43
12.44
12.43
12.41
12.37
12.41
12.37
12.41
12.37
12.41
12.37
12.41
12.42
12.42
12.42
12.42
12.42</td> <td>3.07
2.474
2.748
3.135
2.889
3.18
2.918
3.132
3.106
3.111
3.084
3.125
3.112
3.193
2.934
3.084
3.125
3.112
3.193
2.934
3.069
3.838
3.838
3.838
3.838
3.838
3.838
3.838
3.838
3.838
3.838
3.838
3.838
3.838
3.838
3.838
3.838
3.838
3.838
3.838
3.838
3.838
3.838
3.838
3.838
3.838
3.838
3.838
3.838
3.838
3.838
3.838
3.838
3.838
3.838
3.838
3.838
3.838
3.838
3.838
3.838
3.838
3.838
3.838
3.838
3.838
3.838
3.838
3.838
3.838
3.838
3.838
3.838
3.838
3.838
3.838
3.838
3.838
3.838
3.838
3.838
3.838
3.838
3.838
3.838
3.838
3.838
3.838
3.838
3.838
3.838
3.838
3.838
3.838
3.838
3.838
3.838
3.838
3.838
3.838
3.838
3.838
3.838
3.838
3.838
3.838
3.838
3.838
3.838
3.838
3.838
3.838
3.838
3.838
3.838
3.838
3.838
3.838
3.838
3.838
3.838
3.838
3.838
3.838
3.838
3.838
3.838
3.838
3.838
3.838
3.838
3.838
3.838
3.838
3.838
3.838
3.838
3.838
3.838
3.838
3.838
3.838
3.838
3.838
3.838
3.838
3.838
3.838
3.838
3.838
3.838
3.838
3.838
3.838
3.838
3.838
3.838
3.838
3.838
3.838
3.838
3.838
3.838
3.838
3.847
3.847
3.847
3.847
3.847
3.847
3.847
3.847
3.847
3.847
3.847
3.847
3.847
3.847
3.847
3.847
3.847
3.847
3.847
3.847
3.847
3.847
3.847
3.847
3.847
3.847
3.847
3.847
3.847
3.847
3.847
3.847
3.847
3.847
3.847
3.847
3.847
3.847
3.848
3.848
3.848
3.848
3.848
3.848
3.848
3.848
3.848
3.848
3.848
3.848
3.848
3.848
3.848
3.848
3.848
3.848
3.848
3.848
3.848
3.848
3.848
3.848
3.848
3.848
3.848
3.848
3.848
3.848
3.848
3.848
3.848
3.848
3.848
3.848
3.848
3.848
3.848
3.848
3.848
3.848
3.848
3.848
3.848
3.848
3.848
3.848
3.848
3.848
3.848
3.848
3.848
3.848
3.848
3.848
3.848
3.848
3.848
3.848
3.848
3.848
3.848
3.848
3.848
3.848
3.848
3.848
3.848
3.848
3.848
3.848
3.848
3.848
3.848
3.848
3.848
3.848
3.848
3.848
3.848
3.848
3.848
3.848
3.848
3.848
3.848
3.848
3.848
3.848
3.848
3.848
3.848
3.848
3.848
3.848
3.848
3.848
3.848
3.848
3.848
3.848
3.848
3.848
3.848
3.848
3.848
3.848
3.848
3.848
3.848
3.848
3.848
3.848
3.848
3.848
3.848
3.848
3.848
3.848
3.848
3.848
3.848
3.848
3.848
3.848
3.848
3.848
3.8488
3.8488
3.8486
3.8488
3.8486
3.8488
3.8486
3.8486
3.8486
3.848</td>
<td>0.782
0.783
0.785
0.785
0.775
0.775
0.775
0.782
0.784
0.784
0.784
0.784
0.784
0.785
0.784
0.785
0.785
0.785
0.785
0.785
0.785
0.785
0.785
0.785
0.785
0.785
0.785
0.785
0.785
0.785
0.785
0.785
0.785
0.785
0.785
0.785
0.785
0.785
0.785
0.785
0.785
0.785
0.785
0.785
0.785
0.785
0.785
0.785
0.785
0.785
0.785
0.785
0.785
0.785
0.785
0.785
0.785
0.785
0.785
0.785
0.785
0.785
0.785
0.785
0.785
0.785
0.785
0.785
0.785
0.785
0.785
0.785
0.785
0.785
0.785
0.785
0.785
0.785
0.785
0.785
0.785
0.785
0.785
0.785
0.785
0.785
0.785
0.785
0.785
0.785
0.785
0.785
0.785
0.785
0.785
0.785
0.785
0.785
0.785
0.785
0.785
0.785
0.785
0.785
0.785
0.785
0.785
0.785
0.785
0.785
0.785
0.785
0.785
0.785
0.785
0.785
0.785
0.785
0.785
0.785
0.785
0.785
0.785
0.785
0.785
0.785
0.785
0.785
0.785
0.785
0.785
0.785
0.785
0.785
0.785
0.785
0.785
0.785
0.785
0.785
0.785
0.785
0.785
0.785
0.785
0.785
0.785
0.785
0.785
0.785
0.785
0.785
0.785
0.785
0.785
0.785
0.785
0.785
0.785
0.785
0.785
0.785
0.785
0.785
0.785
0.785
0.785
0.785
0.785
0.785
0.785
0.785
0.785
0.785
0.785
0.785
0.785
0.785
0.785
0.785
0.785
0.785
0.785
0.785
0.785
0.785
0.785
0.785
0.785
0.785
0.785
0.785
0.785
0.785
0.785
0.785
0.785
0.785
0.785
0.785
0.785
0.785
0.785
0.785
0.785
0.785
0.785
0.785
0.785
0.785
0.785
0.785
0.785
0.785
0.785
0.785
0.785
0.785
0.785
0.785
0.785
0.785
0.785
0.785
0.785
0.785
0.785
0.785
0.785
0.785
0.785
0.785
0.785
0.785
0.785
0.785
0.785
0.785
0.785
0.785
0.785
0.785
0.785
0.785
0.785
0.785
0.785
0.785
0.785
0.785
0.785
0.785
0.785
0.785
0.785
0.7850.785
0.785
0.785
0.785
0.785
0.785
0.785
0.785
0.785
0.785
0.785
0.785
0.785
0.785
0.785
0.785
0.785
0.785
0.785
0.785
0.785
0.785
0.785
0.785
0.785
0.785
0.785
0.785
0.785
0.785
0.785
0.785
0.785
0.785
0.785
0.785
0.785
0.785
0.785
0.785
0.785
0.785
0.785
0.785
0.785
0.785
0.785
0.785
0.785
0.785
0.785
0.785
0.785
0.785
0.785
0.785
0.785
0.785
0.785
0.785
0.785
0.785
0.785
0.785
0.785
0.785
0.785
0.785
0.785
0.785
0.785
0.785
0.785
0.785
0.785
0.785
0.785
0.785
0.785
0.785
0.785
0.785
0.785
0.785
0.7850</td> <td>2 1.3.2 7 1.1.3 8 1.1.4 8 1.1.1 8 1.1.1 8 1.1.1 9 1.0.1 1.1.1 1.1.2 1.1.2 1.1.2 1.1.3 1.1.1 5 1.1.2 1.1.1 1.1.1 5 1.1.2 1.1.1 1.1.1 5 1.1.2 1.1.1 1.1.1 5 1.1.2 1.1.1 1.1.1 5 1.1.2 1.1.1 1.1.1 5 1.1.2 1.1.2 1.1.1 5 1.1.1 5 1.1.1 1.1.2 1.1.1 1.1.2 1.1.1 1.1.2 1.1.1 1.1.1 1.1.1 1.1.1 1.1.1 1.1.1 1.1.1</td> <td>30 100 30 100</td> <td>.1 2 .3 1 .6 1 .7 1 .9 2 .1 2 .2 2 .2 2 .3 2 .1 2 .2 2 .1 2 .2 2 .2 2 .2 2 .2 2 .2 2 .2 2 .2 2 .2 2 .2 .2 .2 .2 .2 .2 .2 .2 .2 .2 .2 .1 .3 .3 .3 .1 .3 .1 .2 .1 .2 .1 .2 .1 .2 .1 .2 .1 .2 .1 <tr tbo<<="" td=""><td>5</td></tr></td> | PA I Membr PA I Membr 8 17.74 8 17.74 8 17.74 8 18.72 11 18.44 5 18.51 5 18.51 6 18.62 6 18.62 6 18.62 6 18.00 6 18.00 6 18.00 5 18.00 6 18.00 5 18.00 5 18.00 5 18.00 5 18.00 5 18.00 5 18.00 5 18.00 5 18.00 5 18.00 5 18.13 7 1 8 1 1 18.26 7 18.26 8 18.13 9 18.26 18 | anes anes 7.66 7.66 7.66 7.66 7.60 7.20 7.10 7.97 7.97 7.97 7.97 7.97 7.97 7.97 7.97 7.97 7.97 7.97 7.97 7.97 7.82 7.71 300 7.71 | 0.63
0.64
0.65
0.67
0.66
0.63
0.63
0.63
0.63
0.63
0.63
0.63 | 81.0
80.0
80.0
79.0
79.0
78.0
78.0
78.0
78.0
80.0
80.0
80.0
80 |
BA:
35.2
35.3
35.3
35.3
35.3
35.1
34.9
34.8
34.8
34.8
34.8
34.8
34.8
34.8
34.8
34.8
34.8
34.8
34.8
34.8
34.8
34.8
34.8
34.8
34.8
34.8
34.8
34.8
34.8
34.8
34.8
34.8
34.8
34.8
34.8
34.8
34.8
34.8
34.8
34.8
34.8
34.8
34.8
34.8
34.8
34.8
34.8
34.8
34.8
34.8
34.8
34.8
34.8
34.8
34.8
34.8
34.8
34.8
34.8
34.8
34.8
34.8
34.8
34.8
34.8
34.8
34.8
34.8
34.8
34.8
34.8
34.8
34.8
34.8
34.8
34.8
34.8
34.8
34.8
34.8
34.8
34.8
34.8
34.8
34.8
34.8
34.8
34.8
34.8
34.8
34.8
34.8
34.8
34.8
34.8
34.8
34.8
34.8
34.8
34.8
34.8
34.8
34.8
34.8
34.8
34.8
34.8
34.8
34.8
34.8
34.8
34.9
34.9
35.0
35.0
35.0
35.0
35.0
34.9
35.0
35.0
35.0
35.0
35.0
34.9
35.0
35.0
35.0
35.0
35.0
35.0
35.0
35.0
35.0
35.0
35.0
35.0
35.0
35.0
35.0
35.0
35.0
35.0
35.0
35.0
35.0
35.0
35.0
35.0
35.0
35.0
35.0
35.0
35.0
35.0
35.0
35.0
35.0
35.0
35.0
35.0
35.0
35.0
35.0
35.0
35.0
35.0
35.0
35.0
35.0
35.0
35.0
35.0
35.0
35.0
35.0
35.0
35.0
35.0
35.0
35.0
35.0
35.0
35.0
35.0
35.0
35.0
35.0
35.0
35.0
35.0
35.0
35.0
35.0
35.0
35.0
35.0
35.0
35.0
35.0
35.0
35.0
35.0
35.0
35.0
35.0
35.0
35.0
35.0
35.0
35.0
35.0
35.0
35.0
35.0
35.0
35.0
35.0
35.0
35.0
35.0
35.0
35.0
35.0
35.0
35.0
35.0
35.0
35.0
35.0
35.0
35.0
35.0
35.0
35.0
35.0
35.0
35.0
35.0
35.0
35.0
35.0
35.0
35.0
35.0
35.0
35.0
35.0
35.0
35.0
35.0
35.0
35.0
35.0
35.0
35.0
35.0
35.0
35.0
35.0
35.0
35.0
35.0
35.0
35.0
35.0
35.0
35.0
35.0
35.0
35.0
35.0
35.0
35.0
35.0
35.0
35.0
35.0
35.0
35.0
35.0
35.0
35.0
35.0
35.0
35.0
35.0
35.0
35.0
35.0
35.0
35.0
35.0
35.0
35.0
35.0
35.0
35.0
35.0
35.0
35.0
35.0
35.0
35.0
35.0
35.0
35.0
35.0
35.0
35.0
35.0
35.0
35.0
35.0
35.0
35.0
35.0
35.0
35.0
35.0
35.0
35.0
35.0
35.0
35.0
35.0
35.0
35.0
35.0
35.0
35.0
35.0
35.0
35.0
35.0
35.0
35.0
35.0
35.0
35.0
3 | SELINE
30.1
30.2
30.1
30.2
30.1
30.1
30.1
30.2
30.2
30.2
30.2
30.2
30.2
30.2
30.2
30.2
30.2
30.3
30.2
30.3
30.2
30.2
30.3
30.2
30.2
30.2
30.2
30.2
30.2
30.2
30.2
30.2
30.2
30.2
30.2
30.2
30.2
30.2
30.2
30.2
30.2
30.2
30.2
30.2
30.2
30.2
30.2
30.2
30.2
30.2
30.2
30.2
30.2
30.2
30.2
30.2
30.2
30.2
30.2
30.2
30.2
30.2
30.2
30.2
30.2
30.2
30.2
30.2
30.2
30.2
30.2
30.2
30.2
30.2
30.2
30.2
30.2
30.2
30.2
30.2
30.2
30.2
30.2
30.2
30.2
30.2
30.2
30.2
30.2
30.2
30.2
30.2
30.2
30.2
30.2
30.2
30.2
30.2
30.2
30.2
30.2
30.2
30.2
30.2
30.2
30.2
30.2
30.2
30.2
30.2
30.2
30.2
30.2
30.2
30.2
30.2
30.2
30.2
30.2
30.2
30.2
30.2
30.2
30.2
30.2
30.2
30.2
30.2
30.2
30.2
30.2
30.2
30.2
30.2
30.2
30.2
30.2
30.2
30.2
30.2
30.2
30.2
30.2
30.2
30.2
30.2
30.2
30.2
30.2
30.2
30.2
30.2
30.2
30.2
30.2
30.2
30.2
30.2
30.2
30.2
30.2
30.2
30.2
30.2
30.2
30.2
30.2
30.2
30.2
30.2
30.2
30.2
30.2
30.2
30.2
30.2
30.2
30.2
30.2
30.2
30.2
30.2
30.2
30.2
30.2
30.2
30.2
30.2
30.2
30.2
30.2
30.2
30.2
30.2
30.2
30.2
30.2
30.2
30.2
30.2
30.2
30.2
30.2
30.2
30.2
30.2
30.2
30.2
30.2
30.2
30.2
30.2
30.2
30.2
30.2
30.2
30.2
30.2
30.2
30.2
30.2
30.2
30.2
30.2
30.2
30.2
30.2
30.2
30.2
30.2
30.2
30.2
30.2
30.2
30.2
30.2
30.2
30.2
30.2
30.2
30.2
30.2
30.2
30.2
30.2
30.2
30.2
30.2
30.2
30.2
30.2
30.2
30.2
30.2
30.2
30.2
30.2
30.2
30.2
30.2
30.2
30.2
30.2
30.2
30.2
30.2
30.2
30.2
30.2
30.2
30.2
30.2
30.2
30.2
30.2
30.2
30.2
30.2
30.2
30.2
30.2
30.2
30.2
30.2
30.2
30.2
30.2
30.2
30.2
30.2
30.2
30.2
30.2
30.2
30.2
30.2
30.2
30.2
30.2
30.2
30.2
30.2
30.2
30.2
30.2
30.2
30.2
30.2
30.2
30.2
30.2
30.2
30.2
30.2
30.2
30.2
30.2
30.2
30.2
30.2
30.2
30.2
30.2
30.2
30.2
30.2
30.2
30.2
30.2
30.2
30.2
30.2
30.2
30.2
30.2
30.2
30.2
30.2
30.2
30.2 | 29.3
29.4
29.5
29.2
29.3
29.4
29.2
29.4
29.2
29.4
29.2
29.2
29.2 | 25.0
25.1
25.0
24.8
24.8
24.9
24.7
24.7
24.8
24.9
24.9
24.9
25.0
25.0
25.0
25.0
25.0
25.0
25.0
25.0 | 178 199 178 200 190 200 200 211 200 211 200 211 195 211 195 211 181 199 181 199 180 199 180 199 180 199 180 199 180 199 180 199 180 199 180 199 180 199 180 199 180 199 180 199 180 199 180 199 180 199 180 199 180 199 180 199 180 199 181 199 181 199 181 199 181 199 181 | 154 165 169 167 177 180 177 180 160 160 161 162 155 158 158 159 159 159 159 159 159 159 159 159 159 159 159 159 159 159 159 158 158 158 158 158 158 158 158 158 158 158 158 158 158 158 158 158 158 158 160 | 180
190
192
202
203
198
183
185
184
182
182
182
182
182
182
182
182 | 7.1
7.0
7.0
7.0
7.0
7.1
7.1
7.0
7.1
7.1
7.0
7.1
7.0
7.1
7.0
5.9
5.5
5.5
5.5
5.5
5.5
5.5
5.5
5.5
5.5 |
88.2
88.3
88.4
88.3
88.4
88.2
88.1
88.0
88.0
88.0
88.0
88.0
88.0
88.0
88.0
88.4
88.2
88.3
88.4
88.3
88.4
88.2
88.2
88.2
88.3
88.4
88.2
88.2
88.4
88.2
88.4
88.2
88.4
88.2
88.4
88.4
88.2
88.4
88.4
88.2
88.4
88.4
88.4
88.4
88.4
88.2
88.4
88.4
88.4
88.4
88.4
88.4
88.4
88.4
88.4
88.4
88.4
88.4
88.4
88.4
88.4
88.4
88.4
88.4
88.4
88.4
88.4
88.4
88.4
88.4
88.4
88.4
88.4
88.4
88.4
88.4
88.4
88.4
88.4
88.4
88.4
88.4
88.4
88.4
88.4
88.4
88.4
88.4
88.4
88.4
88.4
88.4
88.4
88.4
88.4
88.4
88.4
88.4
88.4
88.4
88.4
88.4
88.4
88.4
88.4
88.4
88.4
88.4
88.4
88.4
88.4
88.4
88.4
88.4
88.4
88.4
88.4
88.4
88.4
88.4
88.4
88.4
88.4
88.4
88.4
88.4
88.4
88.4
88.4
88.4
88.4
88.4
88.4
88.4
88.4
88.4
88.4
88.4
88.4
88.4
88.4
88.4
88.4
88.4
88.4
88.4
88.4
88.4
88.2
88.2
88.2
88.2
88.4
88.4
88.4
88.4
88.2
88.4
88.4
88.4
88.4
88.4
88.4
88.4
88.4
88.4
88.4
88.4
88.4
88.4
88.4
88.4
88.4
88.4
88.4
88.4
88.4
88.4
88.4
88.4
88.4
88.4
88.4
88.4
88.4
88.4
88.4
88.4
88.4
88.4
88.4
88.4
88.4
88.4
88.4
88.4
88.4
88.4
88.4
88.4
88.4
88.4
88.4
88.4
88.4
88.4
88.4
88.4
88.4
88.4
88.4
88.4
88.4
88.4
88.4
88.4
88.4
88.4
88.4
88.4
88.4
88.4
88.4
88.4
88.4
88.4
88.4
88.4
88.4
88.4
88.4
88.4
88.4
88.4
88.4
88.4
88.4
88.4
88.4
88.4
88.4
88.4
88.4
88.4
88.4
88.4
88.4
88.4
88.4
88.4
88.4
88.4
88.4
88.4
88.4
88.4
88.4
88.4
88.4
88.4
88.4
88.4
88.4
88.4
88.4
88.4
88.4
88.4
88.4
88.4
88.4
88.4
88.4
88.4
88.4
88.4
88.4
88.4
88.4
88.4
88.4
88.4
88.4
88.4
88.4
88.4
88.4
88.4
88.4
88.4
88.4
88.4
88.4
88.4
88.4
88.4
88.4
88.4
88.4
88.4
88.4
88.4
88.4
88.4
88.4
88.4
88.4
88.4
88.4
88.4
88.4
88.4
88.4
88.4
88.4
88.4
88.4
88.4
88.4
88.4
88.4
88.4
88.4
88.4
88.4
88.4
88.4
88.4
88.4
88.4
88.4
88.4
88.4
88.4
88.4
88.4
88.4
88.4
88.4
88.4
88.4 | 20.21
20.34
20.54
20.55
20.25
20.22
20.23
20.84
20.23
20.84
20.91
20.71
20.53
20.91
20.71
20.53
20.48
20.71
20.53
20.48
20.71
20.53
20.48
20.71
20.53
20.90
20.27
20.63
20.68
20.30
11.03
13.92
15.35
20.36
20.36
20.36
20.36
20.36
20.36
20.36
20.36
20.30
20.89
20.21
20.55
20.22
20.22
20.21
20.55
20.22
20.22
20.25
20.22
20.25
20.25
20.25
20.25
20.25
20.25
20.25
20.25
20.25
20.25
20.25
20.25
20.25
20.25
20.25
20.25
20.25
20.25
20.25
20.25
20.25
20.25
20.25
20.25
20.25
20.25
20.25
20.25
20.25
20.25
20.25
20.25
20.25
20.25
20.25
20.25
20.25
20.25
20.25
20.25
20.25
20.25
20.25
20.25
20.25
20.25
20.25
20.25
20.25
20.25
20.25
20.25
20.25
20.25
20.25
20.25
20.25
20.25
20.25
20.25
20.25
20.25
20.25
20.25
20.25
20.25
20.25
20.25
20.25
20.25
20.25
20.25
20.25
20.25
20.25
20.25
20.25
20.25
20.25
20.25
20.25
20.25
20.25
20.25
20.25
20.25
20.25
20.25
20.25
20.25
20.25
20.25
20.25
20.25
20.25
20.25
20.25
20.25
20.25
20.25
20.25
20.25
20.25
20.25
20.25
20.25
20.25
20.25
20.25
20.25
20.25
20.25
20.25
20.25
20.25
20.25
20.25
20.25
20.25
20.25
20.25
20.25
20.25
20.25
20.25
20.25
20.25
20.25
20.25
20.25
20.25
20.25
20.25
20.25
20.25
20.25
20.25
20.25
20.25
20.25
20.25
20.25
20.25
20.25
20.25
20.25
20.25
20.25
20.25
20.25
20.25
20.25
20.25
20.25
20.25
20.25
20.25
20.25
20.25
20.25
20.25
20.25
20.25
20.25
20.25
20.25
20.25
20.25
20.25
20.25
20.25
20.25
20.25
20.25
20.25
20.25
20.25
20.25
20.25
20.25
20.25
20.25
20.25
20.25
20.25
20.25
20.25
20.25
20.25
20.25
20.25
20.25
20.25
20.25
20.25
20.25
20.25
20.25
20.25
20.25
20.25
20.25
20.25
20.25
20.25
20.25
20.25
20.25
20.25
20.25
20.25
20.25
20.25
20.25
20.25
20.25
20.25
20.25
20.25
20.25
20.25
20.25
20.25
20.25
20.25
20.25
20.25
20.25
20.25
20.25
20.25
20.25
20.25
20.25
20.25
20.25
20.25
20.25
20.25
20.25
20.25
20.25
20.25
20.25
20.25
20.25
20.25
20.25
20.25
20.25
20.25
20.25
20.25
20.25
20.25
20.25
20.25
20.25
20.25
20.25
20.25
20.25
20.25
20.25
20.25
20.25
20.25
20.25
20.25
20.25
20.25
20.25
20.25
20.25
20.25
20.25
20.25
20.25
20.25
20.25
20.25
20.25
20.25
20.25
20.25
20.25
20.25
20.25 | 32.94
34.50
34.27
34.48
34.60
34.27
34.78
34.72
34.72
34.72
34.72
34.72
34.90
33.95
34.30
33.95
34.30
33.95
34.30
33.95
34.30
34.16
34.16
34.16
34.16
34.10
33.72
34.00
33.72
34.00
33.92
34.00
34.16
34.16
34.16
34.16
34.16
34.16
34.16
34.16
34.16
34.16
34.16
34.16
34.16
34.16
34.16
34.16
34.16
34.16
34.16
34.16
34.16
34.16
34.16
34.16
34.16
34.16
34.16
34.16
34.16
34.16
34.16
34.16
34.16
34.16
34.16
34.16
34.16
34.16
34.16
34.16
34.16
34.16
34.16
34.16
34.16
34.16
34.16
34.16
34.16
34.16
34.16
34.16
34.16
34.16
34.16
34.16
34.16
34.16
34.16
34.16
34.16
34.16
34.16
34.16
34.16
34.16
34.16
34.16
34.16
34.16
34.16
34.16
34.16
34.16
34.16
34.16
34.16
34.16
34.16
34.16
34.16
34.16
34.16
34.16
34.16
34.16
34.16
34.16
34.16
34.16
34.16
34.16
34.16
34.16
34.16
34.16
34.16
34.16
34.16
34.16
34.16
34.16
34.16
34.17
34.00
34.76
34.31
34.80
34.75
34.98
34.75
34.97
34.97
34.97
34.98
34.75
34.97
34.97
34.97
34.97
34.98
34.75
34.97
34.97
34.97
34.97
34.97
34.97
34.97
34.97
34.97
34.97
34.97
34.97
34.97
34.97
34.97
34.97
34.97
34.97
34.97
34.97
34.97
34.97
34.97
34.97
34.97
34.97
34.97
34.97
34.97
34.97
34.97
34.97
34.97
34.97
34.97
34.97
34.97
34.97
34.97
34.97
34.97
34.97
34.97
34.97
34.97
34.97
34.97
34.97
34.97
34.97
34.97
34.97
34.97
34.97
34.97
34.97
34.97
34.97
34.97
34.97
34.97
34.97
34.97
34.97
34.97
34.97
34.97
34.97
34.97
34.97
34.97
34.97
34.97
34.97
34.97
34.97
34.97
34.97
34.97
34.97
34.97
34.97
34.97
34.97
34.97
34.97
34.97
34.97
34.97
34.97
34.97
34.97
34.97
34.97
34.97
34.97
34.97
34.97
34.97
34.97
34.97
34.97
34.97
34.97
34.97
34.97
34.97
34.97
34.97
34.97
34.97
34.97
34.97
34.97
34.97
34.97
34.97
34.97
34.97
34.97
34.97
34.97
34.97
34.97
34.97
34.97
34.97
34.97
34.97
34.97
34.97
34.97
34.97
34.97
34.97
34.97
34.97
34.97
34 | 69.00
71.00
71.00
72.00
72.40
72.40
72.00
70.80
70.80
70.00
70.00
70.00
70.00
70.00
70.00
70.00
70.00
70.00
70.00
70.00
70.00
70.00
70.00
70.00
70.50
72.20
73.80
72.20
73.80
70.50
71.00
70.50
71.00
70.50
71.00
70.50
70.00 | 16.30 14.90 14.90 14.90 14.90 14.90 13.80 15.50 15.50 15.50 15.50 15.50 15.50 15.50 15.20 15.00 15.00 15.00 15.00 15.00 15.00 | 86.8 86.7 86.4 86.6 86.7 86.6 86.7 86.6 86.7 86.6 86.6 86.6 86.7 86.6 86.6 86.6 86.6 86.6 86.6 86.6 86.6 86.6 86.6 86.6 86.6 86.6 86.6 86.6 86.8 86.6 86.8 86.8 93.4 86.8 87 87.1 87.8 87.1 |
19.41
19.23
19.25
20.25
20.25
20.25
20.25
20.20
20.02
18.91
19.36
18.92
18.91
19.36
19.28
19.04
19.28
19.04
19.28
19.04
19.28
18.74
18.74
20.15
18.875
18.54
18.59
18.876
19.40
19.40
19.40
19.40
19.40
19.40
19.40
19.40
19.40
19.40
19.40
19.40
19.40
19.40
19.40
19.40
19.40
19.40
19.40
19.40
19.50
19.50
19.50
19.50
19.50
19.50
19.50
19.50
19.50
19.50
19.50
19.50
19.50
19.50
19.50
19.50
19.50
19.50
19.50
19.50
19.50
19.50
19.50
19.50
19.50
19.50
19.50
19.50
19.50
19.50
19.50
19.50
19.50
19.50
19.50
19.50
19.50
19.50
19.50
19.50
19.50
19.50
19.50
19.50
19.50
19.50
19.50
19.50
19.50
19.50
19.50
19.50
19.50
19.50
19.50
19.50
19.50
19.50
19.50
19.50
19.50
19.50
19.50
19.50
19.50
19.50
19.50
19.50
19.50
19.50
19.50
19.50
19.50
19.50
19.50
19.50
19.50
19.50
19.50
19.50
19.50
19.50
19.50
19.50
19.50
19.50
19.50
19.50
19.50
19.50
19.50
19.50
19.50
19.50
19.50
19.50
19.50
19.50
19.50
19.50
19.50
19.50
19.50
19.50
19.50
19.50
19.50
19.50
19.50
19.50
19.50
19.50
19.50
19.50
19.50
19.50
19.50
19.50
19.50
19.50
19.50
19.50
19.50
19.50
19.50
19.50
19.50
19.50
19.50
19.50
19.50
19.50
19.50
19.50
19.50
19.50
19.50
19.50
19.50
19.50
19.50
19.50
19.50
19.50
19.50
19.50
19.50
19.50
19.50
19.50
19.50
19.50
19.50
19.50
19.50
19.50
19.50
19.50
19.50
19.50
19.50
19.50
19.50
19.50
19.50
19.50
19.50
19.50
19.50
19.50
19.50
19.50
19.50
19.50
19.50
19.50
19.50
19.50
19.50
19.50
19.50
19.50
19.50
19.50
19.50
19.50
19.50
19.50
19.50
19.50
19.50
19.50
19.50
19.50
19.50
19.50
19.50
19.50
19.50
19.50
19.50
19.50
19.50
19.50
19.50
19.50
19.50
19.50
19.50
19.50
19.50
19.50
19.50
19.50
19.50
19.50
19.50
19.50
19.50
19.50
19.50
19.50
19.50
19.50
19.50
19.50
19.50
19.50
19.50
19.50
19.50
19.50
19.50
19.50
19.50
19.50
19.50
19.50
19.50
19.50
19.50
19.50
19.50
19.50
19.50
19.50
19.50
19.50
19.50
19.50
19.50
19.50
19.50
19.50
19.50
19.50
19.50
19.50
19.50
19.50
19.50
19.50
19.50
19.50
19.50
19.50
19.50
19.50
19.50
19.50
19.50
19.50
19.50
19.50
19.50
19.50
19.50
19.50
19.50
19.50
19.50
19.50
19.50
19.50
19.50
19.50
19.50
19.50
19.50
19.50
19.50
19.50
19.5 | 12.45
12.64
12.64
12.85
12.64
13.12
13.15
12.53
12.45
12.53
12.46
12.44
12.40
12.43
12.44
12.43
12.44
12.43
12.44
12.43
12.41
12.37
12.41
12.37
12.41
12.37
12.41
12.37
12.41
12.42
12.42
12.42
12.42
12.42 | 3.07
2.474
2.748
3.135
2.889
3.18
2.918
3.132
3.106
3.111
3.084
3.125
3.112
3.193
2.934
3.084
3.125
3.112
3.193
2.934
3.069
3.838
3.838
3.838
3.838
3.838
3.838
3.838
3.838
3.838
3.838
3.838
3.838
3.838
3.838
3.838
3.838
3.838
3.838
3.838
3.838
3.838
3.838
3.838
3.838
3.838
3.838
3.838
3.838
3.838
3.838
3.838
3.838
3.838
3.838
3.838
3.838
3.838
3.838
3.838
3.838
3.838
3.838
3.838
3.838
3.838
3.838
3.838
3.838
3.838
3.838
3.838
3.838
3.838
3.838
3.838
3.838
3.838
3.838
3.838
3.838
3.838
3.838
3.838
3.838
3.838
3.838
3.838
3.838
3.838
3.838
3.838
3.838
3.838
3.838
3.838
3.838
3.838
3.838
3.838
3.838
3.838
3.838
3.838
3.838
3.838
3.838
3.838
3.838
3.838
3.838
3.838
3.838
3.838
3.838
3.838
3.838
3.838
3.838
3.838
3.838
3.838
3.838
3.838
3.838
3.838
3.838
3.838
3.838
3.838
3.838
3.838
3.838
3.838
3.838
3.838
3.838
3.838
3.838
3.838
3.838
3.838
3.838
3.838
3.838
3.838
3.838
3.838
3.838
3.838
3.838
3.838
3.838
3.838
3.838
3.838
3.838
3.838
3.838
3.838
3.838
3.838
3.838
3.838
3.847
3.847
3.847
3.847
3.847
3.847
3.847
3.847
3.847
3.847
3.847
3.847
3.847
3.847
3.847
3.847
3.847
3.847
3.847
3.847
3.847
3.847
3.847
3.847
3.847
3.847
3.847
3.847
3.847
3.847
3.847
3.847
3.847
3.847
3.847
3.847
3.847
3.847
3.848
3.848
3.848
3.848
3.848
3.848
3.848
3.848
3.848
3.848
3.848
3.848
3.848
3.848
3.848
3.848
3.848
3.848
3.848
3.848
3.848
3.848
3.848
3.848
3.848
3.848
3.848
3.848
3.848
3.848
3.848
3.848
3.848
3.848
3.848
3.848
3.848
3.848
3.848
3.848
3.848
3.848
3.848
3.848
3.848
3.848
3.848
3.848
3.848
3.848
3.848
3.848
3.848
3.848
3.848
3.848
3.848
3.848
3.848
3.848
3.848
3.848
3.848
3.848
3.848
3.848
3.848
3.848
3.848
3.848
3.848
3.848
3.848
3.848
3.848
3.848
3.848
3.848
3.848
3.848
3.848
3.848
3.848
3.848
3.848
3.848
3.848
3.848
3.848
3.848
3.848
3.848
3.848
3.848
3.848
3.848
3.848
3.848
3.848
3.848
3.848
3.848
3.848
3.848
3.848
3.848
3.848
3.848
3.848
3.848
3.848
3.848
3.848
3.848
3.848
3.848
3.848
3.848
3.848
3.848
3.848
3.848
3.848
3.848
3.848
3.848
3.848
3.848
3.8488
3.8488
3.8486
3.8488
3.8486
3.8488
3.8486
3.8486
3.8486
3.848 | 0.782
0.783
0.785
0.785
0.775
0.775
0.775
0.782
0.784
0.784
0.784
0.784
0.784
0.785
0.784
0.785
0.785
0.785
0.785
0.785
0.785
0.785
0.785
0.785
0.785
0.785
0.785
0.785
0.785
0.785
0.785
0.785
0.785
0.785
0.785
0.785
0.785
0.785
0.785
0.785
0.785
0.785
0.785
0.785
0.785
0.785
0.785
0.785
0.785
0.785
0.785
0.785
0.785
0.785
0.785
0.785
0.785
0.785
0.785
0.785
0.785
0.785
0.785
0.785
0.785
0.785
0.785
0.785
0.785
0.785
0.785
0.785
0.785
0.785
0.785
0.785
0.785
0.785
0.785
0.785
0.785
0.785
0.785
0.785
0.785
0.785
0.785
0.785
0.785
0.785
0.785
0.785
0.785
0.785
0.785
0.785
0.785
0.785
0.785
0.785
0.785
0.785
0.785
0.785
0.785
0.785
0.785
0.785
0.785
0.785
0.785
0.785
0.785
0.785
0.785
0.785
0.785
0.785
0.785
0.785
0.785
0.785
0.785
0.785
0.785
0.785
0.785
0.785
0.785
0.785
0.785
0.785
0.785
0.785
0.785
0.785
0.785
0.785
0.785
0.785
0.785
0.785
0.785
0.785
0.785
0.785
0.785
0.785
0.785
0.785
0.785
0.785
0.785
0.785
0.785
0.785
0.785
0.785
0.785
0.785
0.785
0.785
0.785
0.785
0.785
0.785
0.785
0.785
0.785
0.785
0.785
0.785
0.785
0.785
0.785
0.785
0.785
0.785
0.785
0.785
0.785
0.785
0.785
0.785
0.785
0.785
0.785
0.785
0.785
0.785
0.785
0.785
0.785
0.785
0.785
0.785
0.785
0.785
0.785
0.785
0.785
0.785
0.785
0.785
0.785
0.785
0.785
0.785
0.785
0.785
0.785
0.785
0.785
0.785
0.785
0.785
0.785
0.785
0.785
0.785
0.785
0.785
0.785
0.785
0.785
0.785
0.785
0.785
0.785
0.785
0.785
0.785
0.785
0.785
0.785
0.785
0.785
0.785
0.785
0.785
0.785
0.785
0.785
0.785
0.785
0.785
0.785
0.785
0.785
0.785
0.785
0.785
0.785
0.785
0.785
0.7850.785
0.785
0.785
0.785
0.785
0.785
0.785
0.785
0.785
0.785
0.785
0.785
0.785
0.785
0.785
0.785
0.785
0.785
0.785
0.785
0.785
0.785
0.785
0.785
0.785
0.785
0.785
0.785
0.785
0.785
0.785
0.785
0.785
0.785
0.785
0.785
0.785
0.785
0.785
0.785
0.785
0.785
0.785
0.785
0.785
0.785
0.785
0.785
0.785
0.785
0.785
0.785
0.785
0.785
0.785
0.785
0.785
0.785
0.785
0.785
0.785
0.785
0.785
0.785
0.785
0.785
0.785
0.785
0.785
0.785
0.785
0.785
0.785
0.785
0.785
0.785
0.785
0.785
0.785
0.785
0.785
0.785
0.785
0.785
0.7850 | 2 1.3.2 7 1.1.3 8 1.1.4 8 1.1.1 8 1.1.1 8 1.1.1 9 1.0.1 1.1.1 1.1.2 1.1.2 1.1.2 1.1.3 1.1.1 5 1.1.2 1.1.1 1.1.1 5 1.1.2 1.1.1 1.1.1 5 1.1.2 1.1.1 1.1.1 5 1.1.2 1.1.1 1.1.1
 5 1.1.2 1.1.1 1.1.1 5 1.1.2 1.1.2 1.1.1 5 1.1.1 5 1.1.1 1.1.2 1.1.1 1.1.2 1.1.1 1.1.2 1.1.1 1.1.1 1.1.1 1.1.1 1.1.1 1.1.1 1.1.1 | 30 100 30 100 | .1 2 .3 1 .6 1 .7 1 .9 2 .1 2 .2 2 .2 2 .3 2 .1 2 .2 2 .1 2 .2 2 .2 2 .2 2 .2 2 .2 2 .2 2 .2 2 .2 2 .2 .2 .2 .2 .2 .2 .2 .2 .2 .2 .2 .1 .3 .3 .3 .1 .3 .1 .2 .1 .2 .1 .2 .1 .2 .1 .2 .1 .2 .1 <tr tbo<<="" td=""><td>5</td></tr> | 5 |
| 5 |

 | |

 |

 |
 | | | | | | | | | | |
 | | |
 | | | | |
 | | | |

 | | |
 | |

 | | | | | | | | |
 | | | | | | | | |
 | | | | |
 | | | | | | | |
| 06/22/10
06/23/10
06/23/10
06/23/10
06/25/10
06/25/10
06/25/10
07/07/10
07/07/10
07/11/10
07/11/10
07/11/10
07/11/10
07/11/10
07/11/10
07/11/10
07/11/10
07/12/10
07/22/10
07/22/10
07/22/10
07/22/10
07/22/10
07/22/10
07/22/10
07/22/10
07/22/10
07/22/10
07/22/10
07/22/10
07/22/10
07/22/10
07/22/10
07/22/10
07/22/10
07/22/10
07/23/10
07/23/10
07/23/10
07/23/10
07/23/10
07/23/10
07/23/10
07/23/10
07/23/10
07/23/10
07/23/10
00/07/23/10
08/02/10
08/02/10
08/03/10
08/04/10
08/05/10
08/07/10 | 11:38 13972.2 11:32 13977.6 2:348 14019.3 12:17 14042.2 11:46 14073.4 11:32 14096.1 11:34 1419.3 10:47 14143.2 10:47 14143.2 12:17 14252.2 12:16 14324.4 12:17 14252.2 12:10 14324.4 12:10 14324.4 12:20 14324.4 12:20 14324.4 12:20 14324.4 12:30 14442.4 12:30 14442.4 12:30 14442.4 12:30 14442.4 12:30 14442.4 12:30 14442.4 12:30 14442.4 12:30 14442.4 12:30 14442.4 12:31 146077 12:34 14584.5 12:15 146077 12:15 146077 11:48

 | 72.5%
71.5%
71.5%
71.4%
71.4%
71.4%
71.4%
71.4%
71.9%
71.9%
71.9%
71.9%
71.9%
71.9%
71.9%
71.9%
71.9%
71.9%
71.9%
71.9%
71.9%
71.9%
71.9%
71.9%
71.9%
71.9%
71.9%
71.9%
71.9%
71.9%
71.9%
71.9%
71.9%
71.9%
71.9%
71.9%
71.9%
71.9%
71.9%
71.9%
71.9%
71.9%
71.9%
71.9%
71.9%
71.9%
71.9%
71.9%
71.9%
71.9%
71.9%
71.9%
71.9%
71.9%
71.9%
71.9%
71.9%
71.9%
71.9%
71.9%
71.9%
71.9%
71.9%
71.9%
71.9%
71.9%
71.9%
71.9%
71.9%
71.9%
71.9%
71.9%
71.9%
71.9%
71.9%
71.9%
71.9%
71.9%
71.9%
71.9%
71.9%
71.9%
71.9%
71.9%
71.9%
71.9%
71.9%
71.9%
71.9%
71.9%
71.9%
71.9%
71.9%
71.9%
71.9%
71.9%
71.9%
71.9%
71.9%
71.9%
71.9%
71.9%
71.9%
71.9%
71.9%
71.9%
71.9%
71.9%
71.9%
71.9%
71.9%
71.9%
71.9%
71.9%
71.9%
71.9%
71.9%
71.9%
71.9%
71.9%
71.9%
71.9%
71.9%
71.9%
71.9%
71.9%
71.9%
71.9%
71.9%
71.9%
71.9%
71.9%
71.9%
71.9%
71.9%
71.9%
71.9%
71.9%
71.9%
71.9%
71.9%
71.9%
71.9%
71.9%
71.9%
71.9%
71.9%
71.9%
71.9%
71.9%
71.9%
71.9%
71.9%
71.9%
71.9%
71.9%
71.9%
71.9%
71.9%
71.9%
71.9%
71.9%
71.9%
71.9%
71.9%
71.9%
71.9%
71.9%
71.9%
71.9%
71.9%
71.9%
71.9%
71.9%
71.9%
71.9%
71.9%
71.9%
71.9%
71.9%
71.9%
71.9%
71.9%
71.9%
71.9%
71.9%
71.9%
71.9%
71.9%
71.9%
71.9%
71.9%
71.9%
71.9%
71.9%
71.9%
71.9%
71.9%
71.9%
71.9%
71.9%
71.9%
71.9%
71.9%
71.9%
71.9%
71.9%
71.9%
71.9%
71.9%
71.9%
71.9%
71.9%
71.9%
71.9%
71.9%
71.9%
71.9%
71.9%
71.9%
71.9%
71.9%
71.9%
71.9%
71.9%
71.9%
71.9% | tion Hydranautics ES 81.1% 14.8 81.0% 14.8 80.9% 14.8 80.9% 14.8 80.9% 14.8 80.9% 14.8 81.1% 14.8 81.9% 14.8 81.1% 14.8 81.1% 14.8 81.1% 14.8 80.6% 14.8 80.6% 14.8 80.6% 14.8 80.7% 14.8 80.7% 14.8 80.7% 14.8 80.7% 14.8 80.7% 14.8 80.7% 14.8 80.7% 14.8 80.7% 14.8 80.7% 14.8 80.7% 14.8 80.7% 14.8 80.7% 14.8 80.7% 14.8 80.7% 14.8 80.7% 14.8 80.7% 14.8 80.7% 14.8 </td
<td>PA I Membr PA I Membr 8 17.74 8 17.74 8 17.74 8 18.72 11 18.44 5 18.51 5 18.51 6 18.62 6 18.62 6 18.62 6 18.00 6 18.00 6 18.00 5 18.00 6 18.00 5 18.00 5 18.00 5 18.00 5 18.00 5 18.00 5 18.00 5 18.00 5 18.00 5 18.00 5 18.13 7 1 8 1 1 18.26 7 18.26 8 18.13 9 18.26 18</td> <td>anes anes 7.66 7.66 7.66 7.66 7.60 7.20 7.10 7.97 7.97 7.97 7.97 7.97 7.97 7.97 7.97 7.97 7.97 7.97 7.97 7.97 7.82 7.71 300 7.71</td> <td>0.63
0.64
0.65
0.67
0.66
0.63
0.63
0.63
0.63
0.63
0.63
0.63</td> <td>81.0
80.0
80.0
79.0
79.0
78.0
78.0
78.0
78.0
80.0
80.0
80.0
80</td> <td>BA:
35.2
35.3
35.3
35.3
35.3
35.1
34.9
34.8
34.8
34.8
34.8
34.8
34.8
34.8
34.8
34.8
34.8
34.8
34.8
34.8
34.8
34.8
34.8
34.8
34.8
34.8
34.8
34.8
34.8
34.8
34.8
34.8
34.8
34.8
34.8
34.8
34.8
34.8
34.8
34.8
34.8
34.8
34.8
34.8
34.8
34.8
34.8
34.8
34.8
34.8
34.8
34.8
34.8
34.8
34.8
34.8
34.8
34.8
34.8
34.8
34.8
34.8
34.8
34.8
34.8
34.8
34.8
34.8
34.8
34.8
34.8
34.8
34.8
34.8
34.8
34.8
34.8
34.8
34.8
34.8
34.8
34.8
34.8
34.8
34.8
34.8
34.8
34.8
34.8
34.8
34.8
34.8
34.8
34.8
34.8
34.8
34.8
34.8
34.8
34.8
34.8
34.8
34.8
34.8
34.8
34.8
34.8
34.8
34.8
34.8
34.8
34.9
34.9
35.0
35.0
35.0
35.0
35.0
34.9
35.0
35.0
35.0
35.0
35.0
34.9
35.0
35.0
35.0
35.0
35.0
35.0
35.0
35.0
35.0
35.0
35.0
35.0
35.0
35.0
35.0
35.0
35.0
35.0
35.0
35.0
35.0
35.0
35.0
35.0
35.0
35.0
35.0
35.0
35.0
35.0
35.0
35.0
35.0
35.0
35.0
35.0
35.0
35.0
35.0
35.0
35.0
35.0
35.0
35.0
35.0
35.0
35.0
35.0
35.0
35.0
35.0
35.0
35.0
35.0
35.0
35.0
35.0
35.0
35.0
35.0
35.0
35.0
35.0
35.0
35.0
35.0
35.0
35.0
35.0
35.0
35.0
35.0
35.0
35.0
35.0
35.0
35.0
35.0
35.0
35.0
35.0
35.0
35.0
35.0
35.0
35.0
35.0
35.0
35.0
35.0
35.0
35.0
35.0
35.0
35.0
35.0
35.0
35.0
35.0
35.0
35.0
35.0
35.0
35.0
35.0
35.0
35.0
35.0
35.0
35.0
35.0
35.0
35.0
35.0
35.0
35.0
35.0
35.0
35.0
35.0
35.0
35.0
35.0
35.0
35.0
35.0
35.0
35.0
35.0
35.0
35.0
35.0
35.0
35.0
35.0
35.0
35.0
35.0
35.0
35.0
35.0
35.0
35.0
35.0
35.0
35.0
35.0
35.0
35.0
35.0
35.0
35.0
35.0
35.0
35.0
35.0
35.0
35.0
35.0
35.0
35.0
35.0
35.0
35.0
35.0
35.0
35.0
35.0
35.0
35.0
35.0
35.0
35.0
35.0
35.0
35.0
35.0
35.0
35.0
35.0
35.0
35.0
35.0
35.0
35.0
35.0
35.0
35.0
35.0
35.0
35.0
35.0
35.0
35.0
35.0
35.0
35.0
35.0
35.0
35.0
35.0
35.0
35.0
35.0
35.0
35.0
35.0
35.0
35.0
35.0
35.0
35.0
35.0
35.0
35.0
3</td> <td>SELINE
30.1
30.2
30.1
30.2
30.1
30.1
30.1
30.2
30.2
30.2
30.2
30.2
30.2
30.2
30.2
30.2
30.2
30.3
30.2
30.3
30.2
30.2
30.3
30.2
30.2
30.2
30.2
30.2
30.2
30.2
30.2
30.2
30.2
30.2
30.2
30.2
30.2
30.2
30.2
30.2
30.2
30.2
30.2
30.2
30.2
30.2
30.2
30.2
30.2
30.2
30.2
30.2
30.2
30.2
30.2
30.2
30.2
30.2
30.2
30.2
30.2
30.2
30.2
30.2
30.2
30.2
30.2
30.2
30.2
30.2
30.2
30.2
30.2
30.2
30.2
30.2
30.2
30.2
30.2
30.2
30.2
30.2
30.2
30.2
30.2
30.2
30.2
30.2
30.2
30.2
30.2
30.2
30.2
30.2
30.2
30.2
30.2
30.2
30.2
30.2
30.2
30.2
30.2
30.2
30.2
30.2
30.2
30.2
30.2
30.2
30.2
30.2
30.2
30.2
30.2
30.2
30.2
30.2
30.2
30.2
30.2
30.2
30.2
30.2
30.2
30.2
30.2
30.2
30.2
30.2
30.2
30.2
30.2
30.2
30.2
30.2
30.2
30.2
30.2
30.2
30.2
30.2
30.2
30.2
30.2
30.2
30.2
30.2
30.2
30.2
30.2
30.2
30.2
30.2
30.2
30.2
30.2
30.2
30.2
30.2
30.2
30.2
30.2
30.2
30.2
30.2
30.2
30.2
30.2
30.2
30.2
30.2
30.2
30.2
30.2
30.2
30.2
30.2
30.2
30.2
30.2
30.2
30.2
30.2
30.2
30.2
30.2
30.2
30.2
30.2
30.2
30.2
30.2
30.2
30.2
30.2
30.2
30.2
30.2
30.2
30.2
30.2
30.2
30.2
30.2
30.2
30.2
30.2
30.2
30.2
30.2
30.2
30.2
30.2
30.2
30.2
30.2
30.2
30.2
30.2
30.2
30.2
30.2
30.2
30.2
30.2
30.2
30.2
30.2
30.2
30.2
30.2
30.2
30.2
30.2
30.2
30.2
30.2
30.2
30.2
30.2
30.2
30.2
30.2
30.2
30.2
30.2
30.2
30.2
30.2
30.2
30.2
30.2
30.2
30.2
30.2
30.2
30.2
30.2
30.2
30.2
30.2
30.2
30.2
30.2
30.2
30.2
30.2
30.2
30.2
30.2
30.2
30.2
30.2
30.2
30.2
30.2
30.2
30.2
30.2
30.2
30.2
30.2
30.2
30.2
30.2
30.2
30.2
30.2
30.2
30.2
30.2
30.2
30.2
30.2
30.2
30.2
30.2
30.2
30.2
30.2
30.2
30.2
30.2
30.2
30.2
30.2
30.2
30.2
30.2
30.2
30.2
30.2
30.2
30.2
30.2
30.2
30.2
30.2
30.2
30.2
30.2
30.2
30.2
30.2
30.2
30.2
30.2
30.2
30.2
30.2
30.2
30.2
30.2
30.2
30.2
30.2
30.2
30.2
30.2</td> <td>29.3
29.4
29.5
29.2
29.3
29.4
29.2
29.4
29.2
29.4
29.2
29.2
29.2</td> <td>25.0
25.1
25.0
24.8
24.8
24.9
24.7
24.7
24.8
24.9
24.9
24.9
25.0
25.0
25.0
25.0
25.0
25.0
25.0
25.0</td> <td>178 199 178 200 190 200 200 211 200 211 200 211 195 211 195 211 181 199 181 199 180 199 180 199 180 199 180 199 180 199 180 199 180 199 180 199 180 199 180 199 180 199 180 199 180 199 180 199 180 199 180 199 180 199 180 199 180 199 181 199 181 199 181 199 181 199 181</td> <td>154 165 169 167 177 180 177 180 160 160 161 162 155 158 158 159 159 159 159 159 159 159 159 159 159 159 159 159 159 159 159 158 158 158 158 158 158 158 158 158 158 158 158 158 158 158 158 158 158 158 160</td>
<td>180
190
192
202
203
198
183
185
184
182
182
182
182
182
182
182
182</td> <td>7.1
7.0
7.0
7.0
7.0
7.1
7.1
7.0
7.1
7.1
7.0
7.1
7.0
7.1
7.0
5.9
5.5
5.5
5.5
5.5
5.5
5.5
5.5
5.5
5.5</td> <td>88.2
88.3
88.4
88.3
88.4
88.2
88.1
88.0
88.0
88.0
88.0
88.0
88.0
88.0
88.0
88.4
88.2
88.3
88.4
88.3
88.4
88.2
88.2
88.2
88.3
88.4
88.2
88.2
88.4
88.2
88.4
88.2
88.4
88.2
88.4
88.4
88.2
88.4
88.4
88.2
88.4
88.4
88.4
88.4
88.4
88.2
88.4
88.4
88.4
88.4
88.4
88.4
88.4
88.4
88.4
88.4
88.4
88.4
88.4
88.4
88.4
88.4
88.4
88.4
88.4
88.4
88.4
88.4
88.4
88.4
88.4
88.4
88.4
88.4
88.4
88.4
88.4
88.4
88.4
88.4
88.4
88.4
88.4
88.4
88.4
88.4
88.4
88.4
88.4
88.4
88.4
88.4
88.4
88.4
88.4
88.4
88.4
88.4
88.4
88.4
88.4
88.4
88.4
88.4
88.4
88.4
88.4
88.4
88.4
88.4
88.4
88.4
88.4
88.4
88.4
88.4
88.4
88.4
88.4
88.4
88.4
88.4
88.4
88.4
88.4
88.4
88.4
88.4
88.4
88.4
88.4
88.4
88.4
88.4
88.4
88.4
88.4
88.4
88.4
88.4
88.4
88.4
88.4
88.4
88.4
88.4
88.4
88.4
88.2
88.2
88.2
88.2
88.4
88.4
88.4
88.4
88.2
88.4
88.4
88.4
88.4
88.4
88.4
88.4
88.4
88.4
88.4
88.4
88.4
88.4
88.4
88.4
88.4
88.4
88.4
88.4
88.4
88.4
88.4
88.4
88.4
88.4
88.4
88.4
88.4
88.4
88.4
88.4
88.4
88.4
88.4
88.4
88.4
88.4
88.4
88.4
88.4
88.4
88.4
88.4
88.4
88.4
88.4
88.4
88.4
88.4
88.4
88.4
88.4
88.4
88.4
88.4
88.4
88.4
88.4
88.4
88.4
88.4
88.4
88.4
88.4
88.4
88.4
88.4
88.4
88.4
88.4
88.4
88.4
88.4
88.4
88.4
88.4
88.4
88.4
88.4
88.4
88.4
88.4
88.4
88.4
88.4
88.4
88.4
88.4
88.4
88.4
88.4
88.4
88.4
88.4
88.4
88.4
88.4
88.4
88.4
88.4
88.4
88.4
88.4
88.4
88.4
88.4
88.4
88.4
88.4
88.4
88.4
88.4
88.4
88.4
88.4
88.4
88.4
88.4
88.4
88.4
88.4
88.4
88.4
88.4
88.4
88.4
88.4
88.4
88.4
88.4
88.4
88.4
88.4
88.4
88.4
88.4
88.4
88.4
88.4
88.4
88.4
88.4
88.4
88.4
88.4
88.4
88.4
88.4
88.4
88.4
88.4
88.4
88.4
88.4
88.4
88.4
88.4
88.4
88.4
88.4
88.4
88.4
88.4
88.4
88.4
88.4
88.4
88.4
88.4
88.4
88.4
88.4
88.4
88.4
88.4
88.4
88.4
88.4
88.4
88.4
88.4
88.4
88.4
88.4</td> <td>20.21
20.34
20.54
20.55
20.25
20.22
20.23
20.84
20.23
20.84
20.91
20.71
20.53
20.91
20.71
20.53
20.48
20.71
20.53
20.48
20.71
20.53
20.48
20.71
20.53
20.90
20.27
20.63
20.68
20.30
11.03
13.92
15.35
20.36
20.36
20.36
20.36
20.36
20.36
20.36
20.36
20.30
20.89
20.21
20.55
20.22
20.22
20.21
20.55
20.22
20.22
20.25
20.22
20.25
20.25
20.25
20.25
20.25
20.25
20.25
20.25
20.25
20.25
20.25
20.25
20.25
20.25
20.25
20.25
20.25
20.25
20.25
20.25
20.25
20.25
20.25
20.25
20.25
20.25
20.25
20.25
20.25
20.25
20.25
20.25
20.25
20.25
20.25
20.25
20.25
20.25
20.25
20.25
20.25
20.25
20.25
20.25
20.25
20.25
20.25
20.25
20.25
20.25
20.25
20.25
20.25
20.25
20.25
20.25
20.25
20.25
20.25
20.25
20.25
20.25
20.25
20.25
20.25
20.25
20.25
20.25
20.25
20.25
20.25
20.25
20.25
20.25
20.25
20.25
20.25
20.25
20.25
20.25
20.25
20.25
20.25
20.25
20.25
20.25
20.25
20.25
20.25
20.25
20.25
20.25
20.25
20.25
20.25
20.25
20.25
20.25
20.25
20.25
20.25
20.25
20.25
20.25
20.25
20.25
20.25
20.25
20.25
20.25
20.25
20.25
20.25
20.25
20.25
20.25
20.25
20.25
20.25
20.25
20.25
20.25
20.25
20.25
20.25
20.25
20.25
20.25
20.25
20.25
20.25
20.25
20.25
20.25
20.25
20.25
20.25
20.25
20.25
20.25
20.25
20.25
20.25
20.25
20.25
20.25
20.25
20.25
20.25
20.25
20.25
20.25
20.25
20.25
20.25
20.25
20.25
20.25
20.25
20.25
20.25
20.25
20.25
20.25
20.25
20.25
20.25
20.25
20.25
20.25
20.25
20.25
20.25
20.25
20.25
20.25
20.25
20.25
20.25
20.25
20.25
20.25
20.25
20.25
20.25
20.25
20.25
20.25
20.25
20.25
20.25
20.25
20.25
20.25
20.25
20.25
20.25
20.25
20.25
20.25
20.25
20.25
20.25
20.25
20.25
20.25
20.25
20.25
20.25
20.25
20.25
20.25
20.25
20.25
20.25
20.25
20.25
20.25
20.25
20.25
20.25
20.25
20.25
20.25
20.25
20.25
20.25
20.25
20.25
20.25
20.25
20.25
20.25
20.25
20.25
20.25
20.25
20.25
20.25
20.25
20.25
20.25
20.25
20.25
20.25
20.25
20.25
20.25
20.25
20.25
20.25
20.25
20.25
20.25
20.25
20.25
20.25
20.25
20.25
20.25
20.25
20.25
20.25
20.25
20.25
20.25
20.25
20.25
20.25
20.25
20.25
20.25
20.25
20.25
20.25
20.25
20.25
20.25
20.25
20.25
20.25
20.25
20.25
20.25
20.25
20.25
20.25
20.25</td> <td>32.94
34.50
34.27
34.48
34.60
34.27
34.78
34.72
34.72
34.72
34.72
34.72
34.90
33.95
34.30
33.95
34.30
33.95
34.30
33.95
34.30
34.16
34.16
34.16
34.16
34.10
33.72
34.00
33.72
34.00
33.92
34.00
34.16
34.16
34.16
34.16
34.16
34.16
34.16
34.16
34.16
34.16
34.16
34.16
34.16
34.16
34.16
34.16
34.16
34.16
34.16
34.16
34.16
34.16
34.16
34.16
34.16
34.16
34.16
34.16
34.16
34.16
34.16
34.16
34.16
34.16
34.16
34.16
34.16
34.16
34.16
34.16
34.16
34.16
34.16
34.16
34.16
34.16
34.16
34.16
34.16
34.16
34.16
34.16
34.16
34.16
34.16
34.16
34.16
34.16
34.16
34.16
34.16
34.16
34.16
34.16
34.16
34.16
34.16
34.16
34.16
34.16
34.16
34.16
34.16
34.16
34.16
34.16
34.16
34.16
34.16
34.16
34.16
34.16
34.16
34.16
34.16
34.16
34.16
34.16
34.16
34.16
34.16
34.16
34.16
34.16
34.16
34.16
34.16
34.16
34.16
34.16
34.16
34.16
34.16
34.17
34.00
34.76
34.31
34.80
34.75
34.98
34.75
34.97
34.97
34.97
34.98
34.75
34.97
34.97
34.97
34.97
34.98
34.75
34.97
34.97
34.97
34.97
34.97
34.97
34.97
34.97
34.97
34.97
34.97
34.97
34.97
34.97
34.97
34.97
34.97
34.97
34.97
34.97
34.97
34.97
34.97
34.97
34.97
34.97
34.97
34.97
34.97
34.97
34.97
34.97
34.97
34.97
34.97
34.97
34.97
34.97
34.97
34.97
34.97
34.97
34.97
34.97
34.97
34.97
34.97
34.97
34.97
34.97
34.97
34.97
34.97
34.97
34.97
34.97
34.97
34.97
34.97
34.97
34.97
34.97
34.97
34.97
34.97
34.97
34.97
34.97
34.97
34.97
34.97
34.97
34.97
34.97
34.97
34.97
34.97
34.97
34.97
34.97
34.97
34.97
34.97
34.97
34.97
34.97
34.97
34.97
34.97
34.97
34.97
34.97
34.97
34.97
34.97
34.97
34.97
34.97
34.97
34.97
34.97
34.97
34.97
34.97
34.97
34.97
34.97
34.97
34.97
34.97
34.97
34.97
34.97
34.97
34.97
34.97
34.97
34.97
34.97
34.97
34.97
34.97
34.97
34.97
34.97
34.97
34.97
34.97
34.97
34.97
34.97
34.97
34.97
34.97
34.97
34.97
34.97
34.97
34</td>
<td>69.00
71.00
71.00
72.00
72.40
72.40
72.00
70.80
70.80
70.00
70.00
70.00
70.00
70.00
70.00
70.00
70.00
70.00
70.00
70.00
70.00
70.00
70.00
70.00
70.50
72.20
73.80
72.20
73.80
70.50
71.00
70.50
71.00
70.50
71.00
70.50
70.00</td> <td>16.30 14.90 14.90 14.90 14.90 14.90 13.80 15.50 15.50 15.50 15.50 15.50 15.50 15.50 15.20 15.00 15.00 15.00 15.00 15.00 15.00</td> <td>86.8 86.7 86.4 86.6 86.7 86.6 86.7 86.6 86.7 86.6 86.6 86.6 86.7 86.6 86.6 86.6 86.6 86.6 86.6 86.6 86.6 86.6 86.6 86.6 86.6 86.6 86.6 86.6 86.8 86.6 86.8 86.8 93.4 86.8 87 87.1 87.8 87.1</td> <td>19.41
19.23
19.25
20.25
20.25
20.25
20.25
20.20
20.02
18.91
19.36
18.92
18.91
19.36
19.28
19.04
19.28
19.04
19.28
19.04
19.28
18.74
18.74
20.15
18.875
18.54
18.59
18.876
19.40
19.40
19.40
19.40
19.40
19.40
19.40
19.40
19.40
19.40
19.40
19.40
19.40
19.40
19.40
19.40
19.40
19.40
19.40
19.40
19.50
19.50
19.50
19.50
19.50
19.50
19.50
19.50
19.50
19.50
19.50
19.50
19.50
19.50
19.50
19.50
19.50
19.50
19.50
19.50
19.50
19.50
19.50
19.50
19.50
19.50
19.50
19.50
19.50
19.50
19.50
19.50
19.50
19.50
19.50
19.50
19.50
19.50
19.50
19.50
19.50
19.50
19.50
19.50
19.50
19.50
19.50
19.50
19.50
19.50
19.50
19.50
19.50
19.50
19.50
19.50
19.50
19.50
19.50
19.50
19.50
19.50
19.50
19.50
19.50
19.50
19.50
19.50
19.50
19.50
19.50
19.50
19.50
19.50
19.50
19.50
19.50
19.50
19.50
19.50
19.50
19.50
19.50
19.50
19.50
19.50
19.50
19.50
19.50
19.50
19.50
19.50
19.50
19.50
19.50
19.50
19.50
19.50
19.50
19.50
19.50
19.50
19.50
19.50
19.50
19.50
19.50
19.50
19.50
19.50
19.50
19.50
19.50
19.50
19.50
19.50
19.50
19.50
19.50
19.50
19.50
19.50
19.50
19.50
19.50
19.50
19.50
19.50
19.50
19.50
19.50
19.50
19.50
19.50
19.50
19.50
19.50
19.50
19.50
19.50
19.50
19.50
19.50
19.50
19.50
19.50
19.50
19.50
19.50
19.50
19.50
19.50
19.50
19.50
19.50
19.50
19.50
19.50
19.50
19.50
19.50
19.50
19.50
19.50
19.50
19.50
19.50
19.50
19.50
19.50
19.50
19.50
19.50
19.50
19.50
19.50
19.50
19.50
19.50
19.50
19.50
19.50
19.50
19.50
19.50
19.50
19.50
19.50
19.50
19.50
19.50
19.50
19.50
19.50
19.50
19.50
19.50
19.50
19.50
19.50
19.50
19.50
19.50
19.50
19.50
19.50
19.50
19.50
19.50
19.50
19.50
19.50
19.50
19.50
19.50
19.50
19.50
19.50
19.50
19.50
19.50
19.50
19.50
19.50
19.50
19.50
19.50
19.50
19.50
19.50
19.50
19.50
19.50
19.50
19.50
19.50
19.50
19.50
19.50
19.50
19.50
19.50
19.50
19.50
19.50
19.50
19.50
19.50
19.50
19.50
19.50
19.50
19.50
19.50
19.50
19.50
19.50
19.50
19.50
19.50
19.50
19.50
19.50
19.50
19.50
19.50
19.50
19.50
19.50
19.50
19.50
19.50
19.50
19.50
19.50
19.50
19.50
19.50
19.50
19.50
19.50
19.50
19.50
19.50
19.50
19.50
19.50
19.50
19.50
19.50
19.50
19.50
19.5</td> <td>12.45
12.64
12.64
12.85
12.64
13.12
13.15
12.53
12.45
12.53
12.46
12.44
12.40
12.43
12.44
12.43
12.44
12.43
12.44
12.43
12.41
12.37
12.41
12.37
12.41
12.37
12.41
12.37
12.41
12.42
12.42
12.42
12.42
12.42</td> <td>3.07
2.474
2.748
3.135
2.889
3.18
2.918
3.132
3.106
3.111
3.084
3.125
3.112
3.193
2.934
3.084
3.125
3.112
3.193
2.934
3.069
3.838
3.838
3.838
3.838
3.838
3.838
3.838
3.838
3.838
3.838
3.838
3.838
3.838
3.838
3.838
3.838
3.838
3.838
3.838
3.838
3.838
3.838
3.838
3.838
3.838
3.838
3.838
3.838
3.838
3.838
3.838
3.838
3.838
3.838
3.838
3.838
3.838
3.838
3.838
3.838
3.838
3.838
3.838
3.838
3.838
3.838
3.838
3.838
3.838
3.838
3.838
3.838
3.838
3.838
3.838
3.838
3.838
3.838
3.838
3.838
3.838
3.838
3.838
3.838
3.838
3.838
3.838
3.838
3.838
3.838
3.838
3.838
3.838
3.838
3.838
3.838
3.838
3.838
3.838
3.838
3.838
3.838
3.838
3.838
3.838
3.838
3.838
3.838
3.838
3.838
3.838
3.838
3.838
3.838
3.838
3.838
3.838
3.838
3.838
3.838
3.838
3.838
3.838
3.838
3.838
3.838
3.838
3.838
3.838
3.838
3.838
3.838
3.838
3.838
3.838
3.838
3.838
3.838
3.838
3.838
3.838
3.838
3.838
3.838
3.838
3.838
3.838
3.838
3.838
3.838
3.838
3.838
3.838
3.838
3.838
3.838
3.838
3.838
3.838
3.838
3.838
3.838
3.838
3.847
3.847
3.847
3.847
3.847
3.847
3.847
3.847
3.847
3.847
3.847
3.847
3.847
3.847
3.847
3.847
3.847
3.847
3.847
3.847
3.847
3.847
3.847
3.847
3.847
3.847
3.847
3.847
3.847
3.847
3.847
3.847
3.847
3.847
3.847
3.847
3.847
3.847
3.848
3.848
3.848
3.848
3.848
3.848
3.848
3.848
3.848
3.848
3.848
3.848
3.848
3.848
3.848
3.848
3.848
3.848
3.848
3.848
3.848
3.848
3.848
3.848
3.848
3.848
3.848
3.848
3.848
3.848
3.848
3.848
3.848
3.848
3.848
3.848
3.848
3.848
3.848
3.848
3.848
3.848
3.848
3.848
3.848
3.848
3.848
3.848
3.848
3.848
3.848
3.848
3.848
3.848
3.848
3.848
3.848
3.848
3.848
3.848
3.848
3.848
3.848
3.848
3.848
3.848
3.848
3.848
3.848
3.848
3.848
3.848
3.848
3.848
3.848
3.848
3.848
3.848
3.848
3.848
3.848
3.848
3.848
3.848
3.848
3.848
3.848
3.848
3.848
3.848
3.848
3.848
3.848
3.848
3.848
3.848
3.848
3.848
3.848
3.848
3.848
3.848
3.848
3.848
3.848
3.848
3.848
3.848
3.848
3.848
3.848
3.848
3.848
3.848
3.848
3.848
3.848
3.848
3.848
3.848
3.848
3.848
3.848
3.848
3.848
3.848
3.848
3.848
3.8488
3.8488
3.8486
3.8488
3.8486
3.8488
3.8486
3.8486
3.8486
3.848</td>
<td>0.782
0.783
0.785
0.785
0.775
0.775
0.775
0.782
0.784
0.784
0.784
0.784
0.784
0.785
0.784
0.785
0.785
0.785
0.785
0.785
0.785
0.785
0.785
0.785
0.785
0.785
0.785
0.785
0.785
0.785
0.785
0.785
0.785
0.785
0.785
0.785
0.785
0.785
0.785
0.785
0.785
0.785
0.785
0.785
0.785
0.785
0.785
0.785
0.785
0.785
0.785
0.785
0.785
0.785
0.785
0.785
0.785
0.785
0.785
0.785
0.785
0.785
0.785
0.785
0.785
0.785
0.785
0.785
0.785
0.785
0.785
0.785
0.785
0.785
0.785
0.785
0.785
0.785
0.785
0.785
0.785
0.785
0.785
0.785
0.785
0.785
0.785
0.785
0.785
0.785
0.785
0.785
0.785
0.785
0.785
0.785
0.785
0.785
0.785
0.785
0.785
0.785
0.785
0.785
0.785
0.785
0.785
0.785
0.785
0.785
0.785
0.785
0.785
0.785
0.785
0.785
0.785
0.785
0.785
0.785
0.785
0.785
0.785
0.785
0.785
0.785
0.785
0.785
0.785
0.785
0.785
0.785
0.785
0.785
0.785
0.785
0.785
0.785
0.785
0.785
0.785
0.785
0.785
0.785
0.785
0.785
0.785
0.785
0.785
0.785
0.785
0.785
0.785
0.785
0.785
0.785
0.785
0.785
0.785
0.785
0.785
0.785
0.785
0.785
0.785
0.785
0.785
0.785
0.785
0.785
0.785
0.785
0.785
0.785
0.785
0.785
0.785
0.785
0.785
0.785
0.785
0.785
0.785
0.785
0.785
0.785
0.785
0.785
0.785
0.785
0.785
0.785
0.785
0.785
0.785
0.785
0.785
0.785
0.785
0.785
0.785
0.785
0.785
0.785
0.785
0.785
0.785
0.785
0.785
0.785
0.785
0.785
0.785
0.785
0.785
0.785
0.785
0.785
0.785
0.785
0.785
0.785
0.785
0.785
0.785
0.785
0.785
0.785
0.785
0.785
0.785
0.785
0.785
0.785
0.785
0.785
0.785
0.785
0.785
0.785
0.785
0.785
0.785
0.785
0.785
0.785
0.785
0.785
0.785
0.785
0.785
0.785
0.785
0.785
0.785
0.7850.785
0.785
0.785
0.785
0.785
0.785
0.785
0.785
0.785
0.785
0.785
0.785
0.785
0.785
0.785
0.785
0.785
0.785
0.785
0.785
0.785
0.785
0.785
0.785
0.785
0.785
0.785
0.785
0.785
0.785
0.785
0.785
0.785
0.785
0.785
0.785
0.785
0.785
0.785
0.785
0.785
0.785
0.785
0.785
0.785
0.785
0.785
0.785
0.785
0.785
0.785
0.785
0.785
0.785
0.785
0.785
0.785
0.785
0.785
0.785
0.785
0.785
0.785
0.785
0.785
0.785
0.785
0.785
0.785
0.785
0.785
0.785
0.785
0.785
0.785
0.785
0.785
0.785
0.785
0.785
0.785
0.785
0.785
0.785
0.7850</td> <td>2 1.3.2 7 1.1.3 8 1.1.4 8 1.1.1 8 1.1.1 8 1.1.1 9 1.0.1 1.1.1 1.1.2 1.1.2 1.1.2 1.1.3 1.1.1 5 1.1.2 1.1.1 1.1.1 5 1.1.2 1.1.1 1.1.1 5 1.1.2 1.1.1 1.1.1 5 1.1.2 1.1.1 1.1.1 5 1.1.2 1.1.1 1.1.1 5 1.1.2 1.1.2 1.1.1 5 1.1.1 5 1.1.1 1.1.2 1.1.1 1.1.2 1.1.1 1.1.2 1.1.1 1.1.1 1.1.1 1.1.1 1.1.1 1.1.1 1.1.1</td> <td>30 100 30 100</td> <td>.1 2 .3 1 .6 1 .7 1 .9 2 .1 2 .2 2 .2 2 .3 2 .1 2 .2 2 .1 2 .2 2 .2 2 .2 2 .2 2 .2 2 .2 2 .2 2 .2 2 .2 .2 .2 .2 .2 .2 .2 .2 .2 .2 .2 .1 .3 .3 .3 .1 .3 .1 .2 .1 .2 .1 .2 .1 .2 .1 .2 .1 .2 .1 <tr tbo<<="" td=""><td>5</td></tr></td>

 | PA I Membr PA I Membr 8 17.74 8 17.74 8 17.74 8 18.72 11 18.44 5 18.51 5 18.51 6 18.62 6 18.62 6 18.62 6 18.00 6 18.00 6 18.00 5 18.00 6 18.00 5 18.00 5 18.00 5 18.00 5 18.00 5 18.00 5 18.00 5 18.00 5 18.00 5 18.00 5 18.13 7 1 8 1 1 18.26 7 18.26 8 18.13 9 18.26 18

 | anes anes 7.66 7.66 7.66 7.66 7.60 7.20 7.10 7.97 7.97 7.97 7.97 7.97 7.97 7.97 7.97 7.97 7.97 7.97 7.97 7.97 7.82 7.71 300 7.71 | 0.63
0.64
0.65
0.67
0.66
0.63
0.63
0.63
0.63
0.63
0.63
0.63 | 81.0
80.0
80.0
79.0
79.0
78.0
78.0
78.0
78.0
80.0
80.0
80.0
80 | BA:
35.2
35.3
35.3
35.3
35.3
35.1
34.9
34.8
34.8
34.8
34.8
34.8
34.8
34.8
34.8
34.8
34.8
34.8
34.8
34.8
34.8
34.8
34.8
34.8
34.8
34.8
34.8
34.8
34.8
34.8
34.8
34.8
34.8
34.8
34.8
34.8
34.8
34.8
34.8
34.8
34.8
34.8
34.8
34.8
34.8
34.8
34.8
34.8
34.8
34.8
34.8
34.8
34.8
34.8
34.8
34.8
34.8
34.8
34.8
34.8
34.8
34.8
34.8
34.8
34.8
34.8
34.8
34.8
34.8
34.8
34.8
34.8
34.8
34.8
34.8
34.8
34.8
34.8
34.8
34.8
34.8
34.8
34.8
34.8
34.8
34.8
34.8
34.8
34.8
34.8
34.8
34.8
34.8
34.8
34.8
34.8
34.8
34.8
34.8
34.8
34.8
34.8
34.8
34.8
34.8
34.8
34.8
34.8
34.8
34.8
34.8
34.9
34.9
35.0
35.0
35.0
35.0
35.0
34.9
35.0
35.0
35.0
35.0
35.0
34.9
35.0
35.0
35.0
35.0
35.0
35.0
35.0
35.0
35.0
35.0
35.0
35.0
35.0
35.0
35.0
35.0
35.0
35.0
35.0
35.0
35.0
35.0
35.0
35.0
35.0
35.0
35.0
35.0
35.0
35.0
35.0
35.0
35.0
35.0
35.0
35.0
35.0
35.0
35.0
35.0
35.0
35.0
35.0
35.0
35.0
35.0
35.0
35.0
35.0
35.0
35.0
35.0
35.0
35.0
35.0
35.0
35.0
35.0
35.0
35.0
35.0
35.0
35.0
35.0
35.0
35.0
35.0
35.0
35.0
35.0
35.0
35.0
35.0
35.0
35.0
35.0
35.0
35.0
35.0
35.0
35.0
35.0
35.0
35.0
35.0
35.0
35.0
35.0
35.0
35.0
35.0
35.0
35.0
35.0
35.0
35.0
35.0
35.0
35.0
35.0
35.0
35.0
35.0
35.0
35.0
35.0
35.0
35.0
35.0
35.0
35.0
35.0
35.0
35.0
35.0
35.0
35.0
35.0
35.0
35.0
35.0
35.0
35.0
35.0
35.0
35.0
35.0
35.0
35.0
35.0
35.0
35.0
35.0
35.0
35.0
35.0
35.0
35.0
35.0
35.0
35.0
35.0
35.0
35.0
35.0
35.0
35.0
35.0
35.0
35.0
35.0
35.0
35.0
35.0
35.0
35.0
35.0
35.0
35.0
35.0
35.0
35.0
35.0
35.0
35.0
35.0
35.0
35.0
35.0
35.0
35.0
35.0
35.0
35.0
35.0
35.0
35.0
35.0
35.0
35.0
35.0
35.0
35.0
35.0
35.0
35.0
35.0
35.0
35.0
35.0
35.0
35.0
35.0
35.0
35.0
35.0
35.0
35.0
35.0
35.0
35.0
35.0
35.0
35.0
35.0
35.0
35.0
35.0
35.0
35.0
35.0
35.0
35.0
35.0
35.0
3 | SELINE
30.1
30.2
30.1
30.2
30.1
30.1
30.1
30.2
30.2
30.2
30.2
30.2
30.2
30.2
30.2
30.2
30.2
30.3
30.2
30.3
30.2
30.2
30.3
30.2
30.2
30.2
30.2
30.2
30.2
30.2
30.2
30.2
30.2
30.2
30.2
30.2
30.2
30.2
30.2
30.2
30.2
30.2
30.2
30.2
30.2
30.2
30.2
30.2
30.2
30.2
30.2
30.2
30.2
30.2
30.2
30.2
30.2
30.2
30.2
30.2
30.2
30.2
30.2
30.2
30.2
30.2
30.2
30.2
30.2
30.2
30.2
30.2
30.2
30.2
30.2
30.2
30.2
30.2
30.2
30.2
30.2
30.2
30.2
30.2
30.2
30.2
30.2
30.2
30.2
30.2
30.2
30.2
30.2
30.2
30.2
30.2
30.2
30.2
30.2
30.2
30.2
30.2
30.2
30.2
30.2
30.2
30.2
30.2
30.2
30.2
30.2
30.2
30.2
30.2
30.2
30.2
30.2
30.2
30.2
30.2
30.2
30.2
30.2
30.2
30.2
30.2
30.2
30.2
30.2
30.2
30.2
30.2
30.2
30.2
30.2
30.2
30.2
30.2
30.2
30.2
30.2
30.2
30.2
30.2
30.2
30.2
30.2
30.2
30.2
30.2
30.2
30.2
30.2
30.2
30.2
30.2
30.2
30.2
30.2
30.2
30.2
30.2
30.2
30.2
30.2
30.2
30.2
30.2
30.2
30.2
30.2
30.2
30.2
30.2
30.2
30.2
30.2
30.2
30.2
30.2
30.2
30.2
30.2
30.2
30.2
30.2
30.2
30.2
30.2
30.2
30.2
30.2
30.2
30.2
30.2
30.2
30.2
30.2
30.2
30.2
30.2
30.2
30.2
30.2
30.2
30.2
30.2
30.2
30.2
30.2
30.2
30.2
30.2
30.2
30.2
30.2
30.2
30.2
30.2
30.2
30.2
30.2
30.2
30.2
30.2
30.2
30.2
30.2
30.2
30.2
30.2
30.2
30.2
30.2
30.2
30.2
30.2
30.2
30.2
30.2
30.2
30.2
30.2
30.2
30.2
30.2
30.2
30.2
30.2
30.2
30.2
30.2
30.2
30.2
30.2
30.2
30.2
30.2
30.2
30.2
30.2
30.2
30.2
30.2
30.2
30.2
30.2
30.2
30.2
30.2
30.2
30.2
30.2
30.2
30.2
30.2
30.2
30.2
30.2
30.2
30.2
30.2
30.2
30.2
30.2
30.2
30.2
30.2
30.2
30.2
30.2
30.2
30.2
30.2
30.2
30.2
30.2
30.2
30.2
30.2
30.2
30.2
30.2
30.2
30.2
30.2
30.2
30.2
30.2
30.2
30.2
30.2
30.2
30.2
30.2
30.2
30.2
30.2
30.2
30.2
30.2
30.2
30.2
30.2
30.2
30.2
30.2
30.2
30.2
30.2
30.2
30.2
30.2
30.2
30.2
30.2
30.2
30.2
30.2
30.2 | 29.3
29.4
29.5
29.2
29.3
29.4
29.2
29.4
29.2
29.4
29.2
29.2
29.2 | 25.0
25.1
25.0
24.8
24.8
24.9
24.7
24.7
24.8
24.9
24.9
24.9
25.0
25.0
25.0
25.0
25.0
25.0
25.0
25.0 | 178 199 178 200 190 200 200 211 200 211 200 211 195 211 195 211 181 199 181 199 180 199 180 199 180 199 180 199 180 199 180 199 180 199 180 199 180 199 180 199 180 199 180 199 180 199 180 199 180 199 180 199 180 199 180 199 180 199 181 199 181 199 181 199 181 199
 181 | 154 165 169 167 177 180 177 180 160 160 161 162 155 158 158 159 159 159 159 159 159 159 159 159 159 159 159 159 159 159 159 158 158 158 158 158 158 158 158 158 158 158 158 158 158 158 158 158 158 158 160 | 180
190
192
202
203
198
183
185
184
182
182
182
182
182
182
182
182 | 7.1
7.0
7.0
7.0
7.0
7.1
7.1
7.0
7.1
7.1
7.0
7.1
7.0
7.1
7.0
5.9
5.5
5.5
5.5
5.5
5.5
5.5
5.5
5.5
5.5 | 88.2
88.3
88.4
88.3
88.4
88.2
88.1
88.0
88.0
88.0
88.0
88.0
88.0
88.0
88.0
88.4
88.2
88.3
88.4
88.3
88.4
88.2
88.2
88.2
88.3
88.4
88.2
88.2
88.4
88.2
88.4
88.2
88.4
88.2
88.4
88.4
88.2
88.4
88.4
88.2
88.4
88.4
88.4
88.4
88.4
88.2
88.4
88.4
88.4
88.4
88.4
88.4
88.4
88.4
88.4
88.4
88.4
88.4
88.4
88.4
88.4
88.4
88.4
88.4
88.4
88.4
88.4
88.4
88.4
88.4
88.4
88.4
88.4
88.4
88.4
88.4
88.4
88.4
88.4
88.4
88.4
88.4
88.4
88.4
88.4
88.4
88.4
88.4
88.4
88.4
88.4
88.4
88.4
88.4
88.4
88.4
88.4
88.4
88.4
88.4
88.4
88.4
88.4
88.4
88.4
88.4
88.4
88.4
88.4
88.4
88.4
88.4
88.4
88.4
88.4
88.4
88.4
88.4
88.4
88.4
88.4
88.4
88.4
88.4
88.4
88.4
88.4
88.4
88.4
88.4
88.4
88.4
88.4
88.4
88.4
88.4
88.4
88.4
88.4
88.4
88.4
88.4
88.4
88.4
88.4
88.4
88.4
88.4
88.2
88.2
88.2
88.2
88.4
88.4
88.4
88.4
88.2
88.4
88.4
88.4
88.4
88.4
88.4
88.4
88.4
88.4
88.4
88.4
88.4
88.4
88.4
88.4
88.4
88.4
88.4
88.4
88.4
88.4
88.4
88.4
88.4
88.4
88.4
88.4
88.4
88.4
88.4
88.4
88.4
88.4
88.4
88.4
88.4
88.4
88.4
88.4
88.4
88.4
88.4
88.4
88.4
88.4
88.4
88.4
88.4
88.4
88.4
88.4
88.4
88.4
88.4
88.4
88.4
88.4
88.4
88.4
88.4
88.4
88.4
88.4
88.4
88.4
88.4
88.4
88.4
88.4
88.4
88.4
88.4
88.4
88.4
88.4
88.4
88.4
88.4
88.4
88.4
88.4
88.4
88.4
88.4
88.4
88.4
88.4
88.4
88.4
88.4
88.4
88.4
88.4
88.4
88.4
88.4
88.4
88.4
88.4
88.4
88.4
88.4
88.4
88.4
88.4
88.4
88.4
88.4
88.4
88.4
88.4
88.4
88.4
88.4
88.4
88.4
88.4
88.4
88.4
88.4
88.4
88.4
88.4
88.4
88.4
88.4
88.4
88.4
88.4
88.4
88.4
88.4
88.4
88.4
88.4
88.4
88.4
88.4
88.4
88.4
88.4
88.4
88.4
88.4
88.4
88.4
88.4
88.4
88.4
88.4
88.4
88.4
88.4
88.4
88.4
88.4
88.4
88.4
88.4
88.4
88.4
88.4
88.4
88.4
88.4
88.4
88.4
88.4
88.4
88.4
88.4
88.4
88.4
88.4
88.4
88.4
88.4
88.4
88.4
88.4
88.4
88.4
88.4
88.4 | 20.21
20.34
20.54
20.55
20.25
20.22
20.23
20.84
20.23
20.84
20.91
20.71
20.53
20.91
20.71
20.53
20.48
20.71
20.53
20.48
20.71
20.53
20.48
20.71
20.53
20.90
20.27
20.63
20.68
20.30
11.03
13.92
15.35
20.36
20.36
20.36
20.36
20.36
20.36
20.36
20.36
20.30
20.89
20.21
20.55
20.22
20.22
20.21
20.55
20.22
20.22
20.25
20.22
20.25
20.25
20.25
20.25
20.25
20.25
20.25
20.25
20.25
20.25
20.25
20.25
20.25
20.25
20.25
20.25
20.25
20.25
20.25
20.25
20.25
20.25
20.25
20.25
20.25
20.25
20.25
20.25
20.25
20.25
20.25
20.25
20.25
20.25
20.25
20.25
20.25
20.25
20.25
20.25
20.25
20.25
20.25
20.25
20.25
20.25
20.25
20.25
20.25
20.25
20.25
20.25
20.25
20.25
20.25
20.25
20.25
20.25
20.25
20.25
20.25
20.25
20.25
20.25
20.25
20.25
20.25
20.25
20.25
20.25
20.25
20.25
20.25
20.25
20.25
20.25
20.25
20.25
20.25
20.25
20.25
20.25
20.25
20.25
20.25
20.25
20.25
20.25
20.25
20.25
20.25
20.25
20.25
20.25
20.25
20.25
20.25
20.25
20.25
20.25
20.25
20.25
20.25
20.25
20.25
20.25
20.25
20.25
20.25
20.25
20.25
20.25
20.25
20.25
20.25
20.25
20.25
20.25
20.25
20.25
20.25
20.25
20.25
20.25
20.25
20.25
20.25
20.25
20.25
20.25
20.25
20.25
20.25
20.25
20.25
20.25
20.25
20.25
20.25
20.25
20.25
20.25
20.25
20.25
20.25
20.25
20.25
20.25
20.25
20.25
20.25
20.25
20.25
20.25
20.25
20.25
20.25
20.25
20.25
20.25
20.25
20.25
20.25
20.25
20.25
20.25
20.25
20.25
20.25
20.25
20.25
20.25
20.25
20.25
20.25
20.25
20.25
20.25
20.25
20.25
20.25
20.25
20.25
20.25
20.25
20.25
20.25
20.25
20.25
20.25
20.25
20.25
20.25
20.25
20.25
20.25
20.25
20.25
20.25
20.25
20.25
20.25
20.25
20.25
20.25
20.25
20.25
20.25
20.25
20.25
20.25
20.25
20.25
20.25
20.25
20.25
20.25
20.25
20.25
20.25
20.25
20.25
20.25
20.25
20.25
20.25
20.25
20.25
20.25
20.25
20.25
20.25
20.25
20.25
20.25
20.25
20.25
20.25
20.25
20.25
20.25
20.25
20.25
20.25
20.25
20.25
20.25
20.25
20.25
20.25
20.25
20.25
20.25
20.25
20.25
20.25
20.25
20.25
20.25
20.25
20.25
20.25
20.25
20.25
20.25
20.25
20.25
20.25
20.25
20.25
20.25
20.25
20.25
20.25
20.25
20.25
20.25
20.25
20.25
20.25
20.25
20.25
20.25
20.25
20.25
20.25
20.25
20.25 | 32.94
34.50
34.27
34.48
34.60
34.27
34.78
34.72
34.72
34.72
34.72
34.72
34.90
33.95
34.30
33.95
34.30
33.95
34.30
33.95
34.30
34.16
34.16
34.16
34.16
34.10
33.72
34.00
33.72
34.00
33.92
34.00
34.16
34.16
34.16
34.16
34.16
34.16
34.16
34.16
34.16
34.16
34.16
34.16
34.16
34.16
34.16
34.16
34.16
34.16
34.16
34.16
34.16
34.16
34.16
34.16
34.16
34.16
34.16
34.16
34.16
34.16
34.16
34.16
34.16
34.16
34.16
34.16
34.16
34.16
34.16
34.16
34.16
34.16
34.16
34.16
34.16
34.16
34.16
34.16
34.16
34.16
34.16
34.16
34.16
34.16
34.16
34.16
34.16
34.16
34.16
34.16
34.16
34.16
34.16
34.16
34.16
34.16
34.16
34.16
34.16
34.16
34.16
34.16
34.16
34.16
34.16
34.16
34.16
34.16
34.16
34.16
34.16
34.16
34.16
34.16
34.16
34.16
34.16
34.16
34.16
34.16
34.16
34.16
34.16
34.16
34.16
34.16
34.16
34.16
34.16
34.16
34.16
34.16
34.16
34.17
34.00
34.76
34.31
34.80
34.75
34.98
34.75
34.97
34.97
34.97
34.98
34.75
34.97
34.97
34.97
34.97
34.98
34.75
34.97
34.97
34.97
34.97
34.97
34.97
34.97
34.97
34.97
34.97
34.97
34.97
34.97
34.97
34.97
34.97
34.97
34.97
34.97
34.97
34.97
34.97
34.97
34.97
34.97
34.97
34.97
34.97
34.97
34.97
34.97
34.97
34.97
34.97
34.97
34.97
34.97
34.97
34.97
34.97
34.97
34.97
34.97
34.97
34.97
34.97
34.97
34.97
34.97
34.97
34.97
34.97
34.97
34.97
34.97
34.97
34.97
34.97
34.97
34.97
34.97
34.97
34.97
34.97
34.97
34.97
34.97
34.97
34.97
34.97
34.97
34.97
34.97
34.97
34.97
34.97
34.97
34.97
34.97
34.97
34.97
34.97
34.97
34.97
34.97
34.97
34.97
34.97
34.97
34.97
34.97
34.97
34.97
34.97
34.97
34.97
34.97
34.97
34.97
34.97
34.97
34.97
34.97
34.97
34.97
34.97
34.97
34.97
34.97
34.97
34.97
34.97
34.97
34.97
34.97
34.97
34.97
34.97
34.97
34.97
34.97
34.97
34.97
34.97
34.97
34.97
34.97
34.97
34.97
34.97
34.97
34.97
34.97
34.97
34.97
34.97
34.97
34.97
34 | 69.00
71.00
71.00
72.00
72.40
72.40
72.00
70.80
70.80
70.00
70.00
70.00
70.00
70.00
70.00
70.00
70.00
70.00
70.00
70.00
70.00
70.00
70.00
70.00
70.50
72.20
73.80
72.20
73.80
70.50
71.00
70.50
71.00
70.50
71.00
70.50
70.00
 | 16.30 14.90 14.90 14.90 14.90 14.90 13.80 15.50 15.50 15.50 15.50 15.50 15.50 15.50 15.20 15.00 15.00 15.00 15.00 15.00 15.00 | 86.8 86.7 86.4 86.6 86.7 86.6 86.7 86.6 86.7 86.6 86.6 86.6 86.7 86.6 86.6 86.6 86.6 86.6 86.6 86.6 86.6 86.6 86.6 86.6 86.6 86.6 86.6 86.6 86.8 86.6 86.8 86.8 93.4 86.8 87 87.1 87.8 87.1 | 19.41
19.23
19.25
20.25
20.25
20.25
20.25
20.20
20.02
18.91
19.36
18.92
18.91
19.36
19.28
19.04
19.28
19.04
19.28
19.04
19.28
18.74
18.74
20.15
18.875
18.54
18.59
18.876
19.40
19.40
19.40
19.40
19.40
19.40
19.40
19.40
19.40
19.40
19.40
19.40
19.40
19.40
19.40
19.40
19.40
19.40
19.40
19.40
19.50
19.50
19.50
19.50
19.50
19.50
19.50
19.50
19.50
19.50
19.50
19.50
19.50
19.50
19.50
19.50
19.50
19.50
19.50
19.50
19.50
19.50
19.50
19.50
19.50
19.50
19.50
19.50
19.50
19.50
19.50
19.50
19.50
19.50
19.50
19.50
19.50
19.50
19.50
19.50
19.50
19.50
19.50
19.50
19.50
19.50
19.50
19.50
19.50
19.50
19.50
19.50
19.50
19.50
19.50
19.50
19.50
19.50
19.50
19.50
19.50
19.50
19.50
19.50
19.50
19.50
19.50
19.50
19.50
19.50
19.50
19.50
19.50
19.50
19.50
19.50
19.50
19.50
19.50
19.50
19.50
19.50
19.50
19.50
19.50
19.50
19.50
19.50
19.50
19.50
19.50
19.50
19.50
19.50
19.50
19.50
19.50
19.50
19.50
19.50
19.50
19.50
19.50
19.50
19.50
19.50
19.50
19.50
19.50
19.50
19.50
19.50
19.50
19.50
19.50
19.50
19.50
19.50
19.50
19.50
19.50
19.50
19.50
19.50
19.50
19.50
19.50
19.50
19.50
19.50
19.50
19.50
19.50
19.50
19.50
19.50
19.50
19.50
19.50
19.50
19.50
19.50
19.50
19.50
19.50
19.50
19.50
19.50
19.50
19.50
19.50
19.50
19.50
19.50
19.50
19.50
19.50
19.50
19.50
19.50
19.50
19.50
19.50
19.50
19.50
19.50
19.50
19.50
19.50
19.50
19.50
19.50
19.50
19.50
19.50
19.50
19.50
19.50
19.50
19.50
19.50
19.50
19.50
19.50
19.50
19.50
19.50
19.50
19.50
19.50
19.50
19.50
19.50
19.50
19.50
19.50
19.50
19.50
19.50
19.50
19.50
19.50
19.50
19.50
19.50
19.50
19.50
19.50
19.50
19.50
19.50
19.50
19.50
19.50
19.50
19.50
19.50
19.50
19.50
19.50
19.50
19.50
19.50
19.50
19.50
19.50
19.50
19.50
19.50
19.50
19.50
19.50
19.50
19.50
19.50
19.50
19.50
19.50
19.50
19.50
19.50
19.50
19.50
19.50
19.50
19.50
19.50
19.50
19.50
19.50
19.50
19.50
19.50
19.50
19.50
19.50
19.50
19.50
19.50
19.50
19.50
19.50
19.50
19.50
19.50
19.50
19.50
19.50
19.50
19.50
19.50
19.50
19.50
19.50
19.50
19.50
19.50
19.50
19.50
19.50
19.50
19.50
19.50
19.50
19.50
19.50
19.50
19.50
19.50
19.50
19.50
19.50
19.5 | 12.45
12.64
12.64
12.85
12.64
13.12
13.15
12.53
12.45
12.53
12.46
12.44
12.40
12.43
12.44
12.43
12.44
12.43
12.44
12.43
12.41
12.37
12.41
12.37
12.41
12.37
12.41
12.37
12.41
12.42
12.42
12.42
12.42
12.42
 | 3.07
2.474
2.748
3.135
2.889
3.18
2.918
3.132
3.106
3.111
3.084
3.125
3.112
3.193
2.934
3.084
3.125
3.112
3.193
2.934
3.069
3.838
3.838
3.838
3.838
3.838
3.838
3.838
3.838
3.838
3.838
3.838
3.838
3.838
3.838
3.838
3.838
3.838
3.838
3.838
3.838
3.838
3.838
3.838
3.838
3.838
3.838
3.838
3.838
3.838
3.838
3.838
3.838
3.838
3.838
3.838
3.838
3.838
3.838
3.838
3.838
3.838
3.838
3.838
3.838
3.838
3.838
3.838
3.838
3.838
3.838
3.838
3.838
3.838
3.838
3.838
3.838
3.838
3.838
3.838
3.838
3.838
3.838
3.838
3.838
3.838
3.838
3.838
3.838
3.838
3.838
3.838
3.838
3.838
3.838
3.838
3.838
3.838
3.838
3.838
3.838
3.838
3.838
3.838
3.838
3.838
3.838
3.838
3.838
3.838
3.838
3.838
3.838
3.838
3.838
3.838
3.838
3.838
3.838
3.838
3.838
3.838
3.838
3.838
3.838
3.838
3.838
3.838
3.838
3.838
3.838
3.838
3.838
3.838
3.838
3.838
3.838
3.838
3.838
3.838
3.838
3.838
3.838
3.838
3.838
3.838
3.838
3.838
3.838
3.838
3.838
3.838
3.838
3.838
3.838
3.838
3.838
3.838
3.838
3.838
3.838
3.838
3.838
3.838
3.847
3.847
3.847
3.847
3.847
3.847
3.847
3.847
3.847
3.847
3.847
3.847
3.847
3.847
3.847
3.847
3.847
3.847
3.847
3.847
3.847
3.847
3.847
3.847
3.847
3.847
3.847
3.847
3.847
3.847
3.847
3.847
3.847
3.847
3.847
3.847
3.847
3.847
3.848
3.848
3.848
3.848
3.848
3.848
3.848
3.848
3.848
3.848
3.848
3.848
3.848
3.848
3.848
3.848
3.848
3.848
3.848
3.848
3.848
3.848
3.848
3.848
3.848
3.848
3.848
3.848
3.848
3.848
3.848
3.848
3.848
3.848
3.848
3.848
3.848
3.848
3.848
3.848
3.848
3.848
3.848
3.848
3.848
3.848
3.848
3.848
3.848
3.848
3.848
3.848
3.848
3.848
3.848
3.848
3.848
3.848
3.848
3.848
3.848
3.848
3.848
3.848
3.848
3.848
3.848
3.848
3.848
3.848
3.848
3.848
3.848
3.848
3.848
3.848
3.848
3.848
3.848
3.848
3.848
3.848
3.848
3.848
3.848
3.848
3.848
3.848
3.848
3.848
3.848
3.848
3.848
3.848
3.848
3.848
3.848
3.848
3.848
3.848
3.848
3.848
3.848
3.848
3.848
3.848
3.848
3.848
3.848
3.848
3.848
3.848
3.848
3.848
3.848
3.848
3.848
3.848
3.848
3.848
3.848
3.848
3.848
3.848
3.848
3.848
3.848
3.848
3.8488
3.8488
3.8486
3.8488
3.8486
3.8488
3.8486
3.8486
3.8486
3.848 | 0.782
0.783
0.785
0.785
0.775
0.775
0.775
0.782
0.784
0.784
0.784
0.784
0.784
0.785
0.784
0.785
0.785
0.785
0.785
0.785
0.785
0.785
0.785
0.785
0.785
0.785
0.785
0.785
0.785
0.785
0.785
0.785
0.785
0.785
0.785
0.785
0.785
0.785
0.785
0.785
0.785
0.785
0.785
0.785
0.785
0.785
0.785
0.785
0.785
0.785
0.785
0.785
0.785
0.785
0.785
0.785
0.785
0.785
0.785
0.785
0.785
0.785
0.785
0.785
0.785
0.785
0.785
0.785
0.785
0.785
0.785
0.785
0.785
0.785
0.785
0.785
0.785
0.785
0.785
0.785
0.785
0.785
0.785
0.785
0.785
0.785
0.785
0.785
0.785
0.785
0.785
0.785
0.785
0.785
0.785
0.785
0.785
0.785
0.785
0.785
0.785
0.785
0.785
0.785
0.785
0.785
0.785
0.785
0.785
0.785
0.785
0.785
0.785
0.785
0.785
0.785
0.785
0.785
0.785
0.785
0.785
0.785
0.785
0.785
0.785
0.785
0.785
0.785
0.785
0.785
0.785
0.785
0.785
0.785
0.785
0.785
0.785
0.785
0.785
0.785
0.785
0.785
0.785
0.785
0.785
0.785
0.785
0.785
0.785
0.785
0.785
0.785
0.785
0.785
0.785
0.785
0.785
0.785
0.785
0.785
0.785
0.785
0.785
0.785
0.785
0.785
0.785
0.785
0.785
0.785
0.785
0.785
0.785
0.785
0.785
0.785
0.785
0.785
0.785
0.785
0.785
0.785
0.785
0.785
0.785
0.785
0.785
0.785
0.785
0.785
0.785
0.785
0.785
0.785
0.785
0.785
0.785
0.785
0.785
0.785
0.785
0.785
0.785
0.785
0.785
0.785
0.785
0.785
0.785
0.785
0.785
0.785
0.785
0.785
0.785
0.785
0.785
0.785
0.785
0.785
0.785
0.785
0.785
0.785
0.785
0.785
0.785
0.785
0.785
0.785
0.785
0.785
0.785
0.785
0.785
0.785
0.785
0.785
0.785
0.785
0.785
0.785
0.785
0.785
0.785
0.785
0.785
0.785
0.785
0.785
0.785
0.785
0.785
0.785
0.785
0.7850.785
0.785
0.785
0.785
0.785
0.785
0.785
0.785
0.785
0.785
0.785
0.785
0.785
0.785
0.785
0.785
0.785
0.785
0.785
0.785
0.785
0.785
0.785
0.785
0.785
0.785
0.785
0.785
0.785
0.785
0.785
0.785
0.785
0.785
0.785
0.785
0.785
0.785
0.785
0.785
0.785
0.785
0.785
0.785
0.785
0.785
0.785
0.785
0.785
0.785
0.785
0.785
0.785
0.785
0.785
0.785
0.785
0.785
0.785
0.785
0.785
0.785
0.785
0.785
0.785
0.785
0.785
0.785
0.785
0.785
0.785
0.785
0.785
0.785
0.785
0.785
0.785
0.785
0.785
0.785
0.785
0.785
0.785
0.785
0.7850 | 2 1.3.2 7 1.1.3 8 1.1.4 8 1.1.1 8 1.1.1 8 1.1.1 9 1.0.1 1.1.1 1.1.2 1.1.2 1.1.2 1.1.3 1.1.1 5 1.1.2 1.1.1 1.1.1 5 1.1.2 1.1.1 1.1.1 5 1.1.2 1.1.1 1.1.1 5 1.1.2 1.1.1 1.1.1 5 1.1.2 1.1.1 1.1.1 5 1.1.2 1.1.2 1.1.1 5 1.1.1 5 1.1.1 1.1.2 1.1.1 1.1.2 1.1.1 1.1.2 1.1.1 1.1.1 1.1.1 1.1.1 1.1.1 1.1.1 1.1.1 | 30 100 30
100 30 100 30 100 30 100 30 100 30 100 30 100 30 100 | .1 2 .3 1 .6 1 .7 1 .9 2 .1 2 .2 2 .2 2 .3 2 .1 2 .2 2 .1 2 .2 2 .2 2 .2 2 .2 2 .2 2 .2 2 .2 2 .2 2 .2 .2 .2 .2 .2 .2 .2 .2 .2 .2 .2 .1 .3 .3 .3 .1 .3 .1 .2 .1 .2 .1 .2 .1 .2 .1 .2 .1 .2 .1 <tr tbo<<="" td=""><td>5</td></tr>

 | 5 | | | |

 |
 | | | | | | | | | | | |
 | | | | | |
 | | | | | |
 | |
| 5 |

 | |

 |

 |
 | | | | | | | | | | |
 | | |
 | | | | |
 | | | |

 | | |
 | |

 | | | | | | | | |
 | | | | | | | | |
 | | | | |
 | | | | | | | |

TIME				CALCULAT	ED PARAMI	ETERS		- T	TEMP I	PRESSRE								F	LOWS					MAIN PA	NEL KW N	METER		VFD KW METE	2	
					Ave. Sys.	1st Stage	2nd Stage																		1			Н	P Feed	
	-	Operation	System	RO	Flux	Flux			Influent	P _{CF-in}	PCF-out	P _{PX-Feed In}			O 2 feed PC-RO1 PX Boos		P _{C-RO2}					P-Stage 1 QP-Stage		A _{sys}			Power	PX power Pov		
Date MM/DD/YY	Time hh:mm	Time hh.hh	Recovery %	Recovery %	Gfd	Gfd	Gfd kV	Wh/m3	Temp F	(psi)	(psi) 4	(psi)	(psi) 6	(psi) (psi) (psi) 8 0		(psi) 10	(psi) 11		(pm) 13		(gpm) (gpm 15 16	(gpm) 17	amp 18	(kw) 19	(kw) 20	Factor 21	(kw) (kw 22 2	, , ,	Notes
08/09/10	10:44		77.7%	81.1%	14.81	18.00	7.66	0.62	78.0	35.0	-+ 	29.4	24.9	, 180	198	158	10	5.7		20.20	24.74	70.00 14			-		0.783		10.1	2
08/11/10	12:27		71.3%	80.4%	14.88	18.00	7.71	0.63	79.0	35.1	30.3	=,		180	199	159	181	5.8		21.22	34.95		00 86.				0.780	1.20	10.1	2.1
08/12/10	12:58		71.3%	80.9%	14.86	18.00	7.66	0.63	79.0	35.2	30.1	- / 10	-010	181	199	159	185	5.9	0010	20.51	34.82	70.00 14			12.36	2.001	0.788		10.2	.8
08/17/10	16:57		71.5%	81.0% 80.6%	14.85	16.20	11.06	0.62	82.0 81.0	33.1 33.5	30.1 30.2		25.0 25.0	169	189	145	171	5.8	88.2 88.2	20.31 20.90	34.44 34.56	63.00 21 64.00 20			12.15	2.792	0.783	1.10	9.6	.6
08/18/10	12:09		71.5%	80.6%	14.85	16.40	10.70	0.61	81.0	33.3	30.2		25.0	169	188	143	171	5.8	88.2	20.90	34.50	66.00 19					0.785	1.40	9.5	4
08/21/10	19:19		71.6%	80.9%	14.85	16.97	9.77	0.61	80.0	33.5	30.2			170	189	148	172	5.8		20.45	34.35	66.00 19					0.778		9.7	.5
08/22/10	18:54		71.5%	81.0%	14.86	15.43	9.51	0.62	80.0	33.2	30.2			171	189	148	173	5.9	89.0	20.30	34.52	60.00 18	50 86.	7 18.23	8 12.14	3.382	0.778	1.30	9.7	.9
Optimized I 08/24/10	obaric Ene 17:10		y Demonstrat	ion - Hydran			anes	0.64	70.0	24.0	14.9 gfd flu			175	101	140	170	(5	00.0	07.40	44.42	64.00 02	00 00	10.5	12.00	2.000	0.700	2.10	0.5	0
			66.1% v Demonstrat	ion - Hydran	14.88 autics ESPA	16.46	11.31 anes	0.64	/8.0	54.0	30.5 14.9 gfd flu			165	191	140	170	6.5	88.0	27.42	44.42	64.00 22	00 86.	8 19.54	12.66	3.226	0.789	2.10	9.5	8
08/25/10			81.1%	75.7%	14.90	16.97	10.29	0.68	77.0	32.0	29.9			183	210	159	189	6.5	89.0	27.88	20.30	66.00 20	00 86.	9 19.90	13.49	2.556	0.795	2.00	10.2 (0.9
Optimized I	obaric Ene	rgy Recover	y Demonstrat	ion - Hydran	autics ESPA	1 Membra	anes				14.9 gfd flu	ıx 75-85%	Recovery																	
08/26/10		15073.4				17.74	0.000	0.71	78.0	36.0	34.5		34.0	210	235	185	212	6.5	89.0	28.25	15.74	69.00 16	00 8	7 20.69	13.97	2.507	0.802	1.80	11.2 (0.9 Main plant is experirencing problems w
Optimized I 08/26/10			y Demonstrat 71.7%			1 Membra	anes 9.74	0.62	78.0	22.0	BASELIN 30.2		lux 80-80%	Recovery	105	150	101	7.0	89.0	20.21	24.05	60.00 15	00 86	18.26	12.21	0.726	0.794	1.20	10.1	
00120110			v Demonstrat			17.74	o.74	0.02	/8.0	33.8	30.2 14.9 gfd flu			1/9	195	158	101	7.0	89.0	20.31	34.25	69.00 17	00 86.	9 18.28	12.31	2.736	0.784	1.20	10.1	
08/28/10		5 15108.0			14.90			0.62	79.0	33.8	30.1		25.0	178	192	154	180	5.8	88.0	20.31	34.91	69.00 17	00 86.	9 18.2	12.25	3.28	0.778	1.20	9.9	.8
			y Demonstrat								14.9 gfd flu	ıx 80-85%	Recovery													· · ·				
08/29/10		4 15132.2			14.90	18.51		0.70	79.0	32.0	29.3			212	231	93	218	6.5	89.0	22.90	14.01	72.00 13	80 86.	9 20.1	13.87	2.558	0.792	1.20	11.5 (0.9
Optimized I	obaric Ene	rgy Recover	y Demonstrat	ion - Hydran	autics ESPA	1 Membra	anes	0.00	70.0	- 22 0	14.9 gfd flu	1x 75-90%	Recovery	310	332	200	217	4.0	80.0	28.27	8 92	82.00	00	25.4	17.70	2.457	0.922	1.10	15.6	
Optimized I	obaric Ene	rgy Recover	90.8% y Demonstrat	ion - Hvdran	autics ESPA	1 Membr	anes	0.90	79:0		BASELIN	50.5 E 14.9 gfd	30.0 Iux 80-80% I	Recovery	332	290	- 317	0.0	69.0	20.37	0.03	62.00	<u>80.</u>	o <mark>r 23.10</mark>	17.72	2.437	0.822	1.10	10.0	
09/02/10		2 15159.2	68.0%	80.6%	14.81	18.51	5.40	0.65	80.0	33.6	30.5	29.3		191	210	175	198	7.0	88.0	20.85	40.60	72.00 10	50 86.	4 18.88	8 12.68	3.481	0.780	1.00	10.9	2.5
09/03/10	13:00	15183.0	68.1%	79.8%	14.88	19.80	4.47	0.65	79.0	33.7	30.5	29.2	23.0	200	218	180	205	7.0	88.0	21.95	40.58	77.00 8	70 86.	8 19.03	12.82	3.222	0.784	1.00	10.8	2.4
			y Demonstrat					0.51					lux 80-80%		100	140	1.00	2.0	00.0	20.21	27.20	(2.00	00 01		1 12 63	2.00	0.70	1.00	0.2	
10/01/10	14:44	4 15185.7 9 15207.4	69.9% 69.8%	81.1% 80.7%	14.88 14.86	15.94 15.94	12.34	0.61	77.0 78.0	33.2	30.0		25.0 24.5	162	180	140 140	168 168	7.0	88.0 89.0	20.21 20.75	37.39	62.00 24 62.00 24	00 86.				0.781	1.50	9.3	3
10/02/10	11:35		69.8%	80.7%	14.80	15.69	12.34	0.60	78.0	33.1	30.2			162	181	140	168	7.0		20.73	37.34	61.00 24					0.779	1.50	9.5	3
10/04/10	12:14	4 15255.2	69.5%	80.7%	14.90	15.69	12.45	0.60	78.0	33.1	30.5	29.5	24.0	161	180	139	165	6.5	88.0	20.76	38.10	61.00 24	20 86.	9 19.18	11.88	3.361	0.775	1.50	9.3	3
10/05/10	12:29		70.0%	80.8%	14.90	15.94	12.60	0.60	77.0	33.0	30.2			163	182	140	68	6.9		20.69	37.17		50 86.	10.0			0.774	1.50	9.3	3
10/06/10	12:25	5 15303.4	69.4% 69.7%	80.5% 80.7%	14.85 14.90	15.69 15.94	12.50	0.60	78.0 78.0	33.2 33.2	30.3			161	180	138 140	165 166	6.0		20.96 20.84	38.23 37.80		30 86. 50 86.				0.777	1.50	9.3	i.1
10/07/10	14:04		69.6%	80.7%	14.90	15.69	12.00	0.60	78.0	33.3	30.1			162	181	140	168	7.0	89.0	20.84	37.80		00 86.	10.0,			0.775	1.40	9.6	.3
10/10/10	12:49	9 15374.1	69.7%	81.0%	14.90	15.94	12.34	0.61	77.0	33.2	30.1	29.5	24.1	163	182	140	168	7.0		20.32	37.79		00 86.				0.779	1.50	9.3	3.3
Optimized I			y Demonstrat			1 Membra	anes	0			14.9 gfd flu		Recovery 2 n		Point		01		00 -	00.00	10.00	64.00	0.0	al			0.55			
10/11/10	12:57		86.2% 86.2%	75.9%	14.90 14.88	16.46	11.31	0.70	77.0	32.0	30 30.0	29.5	27.8	200	222	179 178	208	6.5	89.0 90.0	27.66	13.89	64.00 22 64.00 21	00 86.		13.85	3.024	0.789		11.0	9
10/12/10	12:05		86.1%	75.9%	14.88	16.46	10.80	0.70	78.0	32.0	30.0	29.5	28.5	200	224	178	208	6.5		27.55	13.94	64.00 21			13.70	=	0.782		11.0	.7
10/14/10	12:07	7 15469.5	86.1%	76.0%	14.88	16.46	10.75	0.70	77.0	32.0	29.9	29.7	28.5	201	224	179	208	6.3	89.0	27.42	14.01	64.00 20	90 86.	8 20.27	13.76	3.021	0.793	1.80	11.0	2
10/16/10	12:24		85.8%	76.0%	14.91	16.46	10.80	0.70	76.0	32.0	30.0	29.5	28.6	201	224	179	208	6.5	,	27.50	14.36	64.00 21			13.91		0.787		11.0	.9
10/17/10	12:55		85.9% 86.2%	76.0% 75.8%	14.90 14.85	16.46	10.80	0.71	78.0 77.0	32.1 32.2	30.0	29.5 29.7		201	222	179 180	208 210	6.5 6.4		27.51	14.26	64.00 21 65.00 20	00 86. 50 86.		13.92		0.785		11.1	.8
10/18/10	12:20		86.2%	75.8%	14.85	16.71	10.54	0.71	77.0	32.2	30.1	29.7		205	227	180	210	6.4		27.64	13.90		50 86. 90 86.		13.90		0.790		11.0	
10/20/10	12:33	3 15591.1	86.2%	75.8%	14.88	16.71	10.54	0.71	77.0	32.0	30.0	29.5	28.7	205	228	180	209	6.3	90.0	27.76	13.91	65.00 20	50 86.	8 21.49	13.96	2.947	0.785		11.2	.9
10/21/10	14:19		86.3%	75.5%	14.88	16.71	10.54	0.71	77.0	32.0	29.9	29.5		205	228	180	210	6.0		28.15	13.80		50 86.				0.860		11.1	2
10/23/10	14:35		86.2% 86.2%	75.9% 75.7%	14.91 14.88	16.46	10.54	0.71	76.0 76.0	32.0 32.1	30.0 30.0	29.5 29.7	28.7 28.8	205	229	180	210 210	6.3		27.62 27.88	13.90 13.90	64.00 20 64.00 20	50 8 50 86.		13.96 13.99		0.784		11.2	0
10/24/10	13:03		86.2%	75.7%	14.88	16.40	10.54	0.71	76.0	32.1	30.0	29.7	28.8	207	228	180	210	6.5		27.88	13.90		50 86.				0.787		11.2	2
10/26/10	11:21	1 15718.5	86.3%	75.7%	14.88	16.71	10.34	0.71	76.0	32.0	29.9	29.7	28.5	208	229	181	211	6.4	90.0	27.93	13.82	65.00 20	10 86.	8 21.40	14.03	3.029	0.850	1.90	11.3	2.1
10/27/10	12:19		86.2%	75.8%	14.88	16.71	10.29	0.71	76.0	32.1	30.0	29.5		207	229	181	211	6.3		27.66	13.92		00 86.				0.788		11.3	2
10/28/10	11:17 12:57		86.3% 86.1%	75.8% 75.9%	14.91 14.88	16.97 16.71	10.23	0.71	75.0 76.0	31.9 32.0	29.9 30.0	29.3 29.6		209	230	183	212 210	6.5		27.83 27.55	13.83		90 8 80 86.	= 0.074	5 14.05 13.90		0.786		11.3	2.1
10/30/10	12:57		86.1% 86.1%	75.9%	14.88	16.71	10.18	0.71	76.0	32.0	30.0	29.6		208	229	181	210	6.0		27.55	13.96		80 86. 50 86.				0.798		11.0	
11/01/10	12:59		86.0%	75.8%	14.86	16.97	9.87	0.71	76.0	32.0	30.0	29.5	28.7	209	231	185	212	6.3	89.0	27.67	14.07	66.00 19	20 86.	7 21.23	13.99	2.802	0.792		11.1	.6
11/02/10	11:36		86.2%	76.0%	14.91	16.97	9.77	0.71	75.0	32.0	30.0	29.5		210	231	187	215	6.5		27.51	13.98		00 8		14.04		0.792		11.3	.4
11/03/10	11:43		86.2% 86.2%	75.8% 76.0%	14.93 14.86	16.97 16.97	9.77 9.67	0.71	75.0 75.0	32.0 32.1	29.9 29.9	29.5 29.6	28.8 28.8	210	232	187	216 218	6.3		27.84	13.95 13.90		00 87. 80 86.		5 14.06 13.95		0.793		11.2	.5
11/04/10	12:06		86.2% 86.1%	76.0%	14.86	16.97	9.67	0.71	75.0	32.1	29.9	29.6	28.8	211 210	232	188	218	6.5		27.44	13.90		80 86. 50 86.			3.037	0.792		11.2	.9
11/07/10	12:01		86.6%	75.8%	14.85	17.23	9.31	0.71	76.0	32.0	30.0	29.5		210	231	188	215	6.3		27.68	13.35	67.00 18	10 86.	6 21.45			0.787		11.3	2
11/08/10	12:09		86.3%	75.9%	14.85	17.23	9.21	0.71	76.0	32.0	30.0	29.6	28.8	212	231	189	218	6.2		27.46	13.78		90 86.		13.93	2.995	0.786		11.3	9
11/09/10	12:21		86.3% 86.2%	75.8%	14.86 14.85	17.49	8.90	0.71	76.0 75.0	31.9 32.0	29.9 29.9	29.8 29.5		213 215	235	190 191	220 220	6.3		27.66	13.79 13.83	68.00 17 68.00 17	30 86. 00 86.		5 14.03 8 14.00		0.791		11.4	.9
11/10/10	10:51	1 16044.1	86.4%	75.9%	14.85	17.49	8.74 9.21	0.71	75.0	32.0	29.9	29.5		215	235	191	220	6.0	89.0	27.54	13.85	67.00 17					0.794		11.4	
			y Demonstrat				,	0.71	/1.0	52.0			Recovery Ba				217	0.0	07.0	27.04	10.00	57.00 17			14.07	5.631	0.700	1.00		
11/25/10	15:03	3 16070.1	73.1%	81.0%	14.86	16.20	11.57	0.60	69.0	33.0	30.3	29.5	25.3	170	185	147	172	6.8	88.0	20.30	31.98	63.00 22					0.768			2.7 Data Reflects silica CIP
11/26/10	13:29	9 16092.5	73.3%	81.1%	14.86	16.20	11.57	0.60	72.0	32.9	30.2	29.4	25.5	169	183	143	171	6.8	88.0	20.22	31.59	63.00 22	50 86.	7 18.02	11.75	3.485	0.768	1.30	9.4	2.7

TIME				CALCULAT	ED PARAM	IETERS			TEMP	PRESSRE									FLOWS					N	IAIN PANE	LKWM	IETER	VFD	KW METE	ER	T	
					Ave. Sys.	1st Stage	2nd Stage																						Н	IP Fe	ed	
1		Operation	System	RO	Flux	Flux	Flux	Power	Influent	P _{CF-in}	P _{CF-out}	P _{PX-Feed In}	PPX-conc out PX-	HP out RO 1 fr	P _{RO 2 feed}	PC-RO1 PX Booster inlet	P _{C-RO2}	P _{P-SYS}	Q _{E-HP Pump}	Q _{PX HP-out}	Q Feed PX-In	Q _{P-Stage 1}	QP-Stage 2	Q _{P-SYS}	A _{ses} P	HP/PX	P booster Po	wer PX p	ower Po	wer Pu	mp	
Date	Time	Time	Recovery %	Recovery %	Gfd	Gfd	Gfd	kWh/m3	Temp F	(psi)	(psi)	(psi)	(psi)		(psi)	(psi)	(psi)	(psi)	(gpm)	(gpm)	(gpm)	(gpm)	(gpm)	(gpm)	amp	(kw)	(kw) Fa	ctor (k	w) (k	w) (k	w)	Notes
MM/DD/YY h	nh:mm	hh.hh							17	3	4	5	6	7	8	9	10	11	12	13	14	15	16	17	18	19	20	1 2	2 2	23 2	4	
11/27/10	12:03	16115.1	73.2%	81.0%	14.88	16.20	11.57	0.60	71.0	33.0	30.1	29.5	25.2	169	183	142	170	6.6	89.0	20.36	31.86	63.00	22.50	86.8	18.62	11.87	3.522	0.770	1.40	9.5	2.6	
11/28/10	13:23	16140.5	73.1%	81.1%	14.86	15.94	11.47	0.61	73.0	33.0	30.2	29.4	25.3	170	185	145	171	6.9	88.0	20.21	31.83	62.00	22.30	86.7	18.29	11.92	3.481	0.769	1.30	9.6	2.7	
11/29/10	13:13	16164.3	73.0%	80.7%	14.88	16.20	11.31	0.60	72.0	33.0	30.3	29.3	25.4	170	186	148	171	7.0	88.0	20.82	32.12	63.00	22.00	86.8	18.65	11.90	3.506	0.770	1.40	9.6	2.8	
11/30/10	12:41	16187.8	73.2%	81.1%	14.90	16.20	11.31	0.60	72.0	33.0	30.2	29.4	25.3	170	185	148	172	7.0	88.0	20.28	31.83	63.00	22.00	86.9	18.28	11.87	3.489	0.771	1.30	9.6	2.7	
12/01/10	12:05	16211.2	73.1%	81.1%	14.86	16.20	11.37	0.60	72.0	33.0	30.1	29.2	25.3	170	185	148	172	6.8	88.0	20.24	31.88	63.00	22.10	86.7	18.46	11.88	3.517	0.769	1.30	9.5	2.8	
12/02/10	12:54	16236	73.2%	81.0%	14.90	16.20	11.42	0.60	72.0	22.9	30.2	29.5	25.3	170	184	147	171	6.8	89.0	20.38	31.88	63.00	22.20	86.9	18.30	11.93	3.558	0.770	1.40	9.6	2.7	
Optimized Isoba			/ Demonstra	tion - Hydran	autics ESPA	A 1 Membra					14.9 gfd fl		Recovery 2 1	nonth Dem	10 Point																	
12/04/10	12:24		86.3%	75.8%	14.88		10.54	0.71	7.5.0	52.0	-/ ./	29.5		205	228	180	210	6.3	90.0	27.78	13.82	64.00	20.50	86.8	20.87	13.90	2.575	0.790	1.00	11.1	1.2	
12/05/10	11:47	16280.9	86.1%	75.7%	14.88	16.46	10.39	0.71	73.0	32.0	30.0	29.4	28.9	206	229	180	210	6.4	89.0	27.81	14.05	64.00	20.20	00.0	21.03	13.91	=	0.792	1.80	11.0	1.4	
12/07/10	13:55		86.2%	75.7%	14.90	16.46	10.29	0.70	7.5.0	0.010		29.3		208	229	181	211		90.0	27.88	13.96	64.00	20.00	86.9	21.26	13.90		0.783	1.70	11.3	1.9	
12/08/10	12:48		86.3%	75.8%	14.88	16.71	10.03	0.71	72.0	e = 1 0	0.010	29.5	=0.11	209	230	182	211		89	27.77	13.78	65	19.5	86.8	21.13	14.02		0.783		11.2	1.9	
12/09/10	14:18	100100	86.2%	76.0%	14.88	16.71	9.87	0.71	74.0	e = 1 0		29.5	= 0.17	209	230	183	211		89	27.41	13.9	65	19.2	86.8	21.25	13.93	=	0.785	1.0	11.2	1.9	
12/11/10	12:10	16403	86.2%	76.0%	14.91	16.71	10.03	0.70	7 1.0	0 = 1 0		- / 10		209	230	182	211		89	27.43	13.91	65	19.5	87	20.82	13.91		0.795		11.2	1.7	
12/12/10	14:15	16429.1	86.2%	75.7%	14.88	16.97	9.77	0.71	74.0		-/./	29.4		210	230	183	213	6.5	88	27.81	13.86	66	19	86.8	20.36	14.05		0.794		11.3	1.2	
12/13/10		16452.03	86.2%	75.7%	14.90	16.97	9.72	0.71	73.0	52.0	29.9	29.6		210	231	185	214	0.0	90	27.93	13.89	66	18.9	86.9	20.87	14.02		0.789	500	11.3	1.4	
12/14/10	11:16	16474.1	86.2%	75.7%	14.86	16.97	9.62	0.70	73.0	32.0		29.5		209	230	183	212	6.4	89	27.8	13.87	66	18.7	86.7	21.1	13.81	=10.07	0.79		11.3	1.3	
12/15/10	12:10	16499	86.2%	75.7%	14.90	16.97	9.51	0.70	74.0	52.0	0.010	29.2	=0.0	210	230	185	212		90	27.87	13.94	66	18.5	86.9	21.08	13.89		0.79	1.7	11.2	1.2	
12/16/10	12:00	16522.8	86.1%	75.9%	14.85	16.97	9.36	0.70	74.0	52.0	50.0	29.5		210	230	186	214	6.5	89	27.45	13.94	66	18.2	86.6	20.59	13.84	2.201	0.793	1.7	11.2	1	
12/18/10	12:24	16548.2	86.1%	75.8%	14.88	16.97	9.21	0.70	73.0	52.0	=,.,	29.5	=0.0	211	231	188	217	6.3	89	27.76	13.99	66	17.9	86.8	20.77	13.86	=	0.79	1.6	11.3	1.7	
12/23/10	20:24	16676.2	86.1%	76.0%	14.90	18.00	7.97	0.70	73.0	32.0	30.0	29.5	28.7	219	237	195	222	6.5	89	27.47	13.98	70	15.5	86.9	20.37	13.8		0.794	1.3	11.6	1.8	
12/25/10	16:00	16677.2	86.2%	76.0%	14.90	16.71	10.44	0.71	70.0	32.0	30.0	29.5	28.8	210	230	187	215	6.3	89	27.44	13.88	65	20.3	86.9	20.36	13.97	2.428	0.788	1.8	11.2	1.2 D	ata Reflects silica CIP
12/26/10			86.3%		14.88		10.39	0.70	72.0	0 = 1 0	30.0	29.5		208	229	182	210	6	89	27.9	13.74	66	20.2	86.8	20.91	13.78		0.788	1.8	11	1.4	
12/27/10	13:01	16722.2	86.3%	75.8%	14.86	16.97	10.29	0.70	72.0		30.0	29.4		209	230	183	11	6	89	27.72	13.76	66	20	86.7	20.7	13.74	2.101	0.793	1.7	11.2	0.8	
Optimized Isoba		× .										ux 85-85%																				
12/28/10	16:21	16745.2	76.5%		14.88	17.49	9.00	0.60	72.0	55.0	50.0	29.5	=0.0	180	190	162	182	6.8	89	13.9	26.59	68	17.5	86.8	18.16	11.77	2.941	0.768	0.8	10	1.9	
12/29/10		16766.05	76.7%	86.1%	14.90	17.49	9.00	0.60	73.0	52.0		29.5	= 0.16	180	190	162	181	0.1	89	14.08	26.4	68	17.5	86.9	18.11	11.75		0.771	0.8	10.1	2.3	
12/31/10	13:01	16812.9	76.8%	86.1%	14.88	18.00	8.38	0.59	70.0	0010	50.2	29.3		183	191	168	185	6.5	89	13.96	26.21	70	16.3	86.8	17.98	11.7	2.887	0.77	0.8	10.1	2	
Optimized Isoba		× .					nes						Recovery Ba	seline																		
01/01/11	14:27	16838.3	73.7%	80.9%	14.88	16.46	11.31	0.60	70.0	33.0	30.1	29.3	25.5	170	187	148	172	6.5	88	20.45	31.03	64	22	86.8	17.76	11.75	3.032	0.766	1.3	9.5	2.3	

Water Quality Data

TIME PH C	CONDUCTIVITY	I In	TDS TURBIDITY SDI OTHER
TIME PH	CONDUCTIVITY		IDS IDKBIDITY SDI OTHER Density Inhibitor FEED
Operation pH Date Time Time pH_reg pH_reg	Conductivity (mS/cm)	C	TDS (mg/L) Turbidity (NTU) Index Pump HP VFD PX VFD VFD VFD VFD TDS_{Point Handen TD
Date Time Time pH _{F-sys} pH _{P-sys} pH _{C-sys} MM/DD/YY hh:mm hh.hh SC5 SC11 SC7	CCF-out CF-PX-out CF-sys CP-total sys CP-1st stage 1 CP-1st stage 2 CP-2st stage C- Interstage C-sys SC3 SC6 SC5 SC11 SC14 SC10 SC 13 SC12	C _{C-PX-out} SC7	
25 26 27 Optimized Isobaric Energy Recovery Demonstration - Hydranautics Es	28 29 30 31 32 33 34 35 36	37	37 28 29 30 31 32 33 34 35 36 37 30 38 39 40 41-02 42-02 43-02 Membrane Ripening Period
02/11/10 16:15 12338.00 7.90 6.50 7.99	4490 nd 4529 237.2 139.6 135.4 473.5 9470 18.20	5 13.45	13.45 nd
02/11/10 17:16 12339.00 7.98 6.50 8.12 02/12/10 9:11 12355.30 7.86 6.88 6.86	4514 nd 4626 294 166.3 160.8 659.7 10.11 18.52 4477 nd 4505 274.1 158.1 155 559.2 9539 18.62		
02/18/10 15:52 12357.60 7.77 6.60 7.99	4464 nd 4617 293.7 170.6 167.8 597.7 9633 18.53	16.27	16.27 3446.00 nd 3.9% 3581.00 191.80 109.20 107.10 404.20 802.00 17.09 14.53 nd 0.035 nd 20 20.30 53.58 41.72 47.18
02/25/10 13:22 12375.40 7.88 6.50 8.14 02/26/10 15:54 12400.20 7.84 6.51 7.99	4490 nd 4651 304.6 178.5 175.1 625.4 9679 18.62 4499 nd 4622 300 176.7 174.1 613.1 9680 18.62		
02/20/10 13:34 12400.20 7.84 0.31 7.99 02/27/10 12:35 12420.90 7.85 6.52 7.95	4499 Id 4622 500 176.7 174.1 613.1 9080 166.0 4492 nd 4649 299.9 176.8 174.1 612.7 9727 18.67		
02/28/10 12:04 12444.30 7.87 6.53 7.97 03/01/10 14:20 12470.60 7.85 6.54 8.09	4495 nd 4650 296.1 175.9 173.1 598.2 9707 18.55 4488 nd 4655 297.5 177.5 173.9 604.1 9714 18.19		
03/02/10 12:18 12492.60 7.87 6.56 8.05	4408 Id 4033 297.3 177.3 175.9 004.1 9714 16.15 4478 nd 4603 301.5 178.1 175.2 622.2 9813 18.71		
03/03/10 15:14 12519.50 7.78 6.47 7.88 03/04/10 12:40 12540.90 7.76 6.46 7.99	4479 nd 4615 299.8 179.1 176 614.5 9759 18.48		
03/04/10 12:40 12540.90 7.76 6.46 7.99 03/05/10 14:39 12564.10 7.75 6.46 7.82	4472 nd 4597 298.6 179.2 176 612.7 9768 18.44 4472 nd 4605 299.6 179.9 176.3 611.2 9737 18.36		
03/06/10 11:33 12585.00 7.83 6.50 7.92	4510 nd 4631 298.4 180 176.4 606.8 9728 17.96		
03/07/10 13:55 12611.30 7.77 6.47 7.86 03/08/10 15:33 12637.00 7.86 6.36 7.85	4470 nd 4622 297.8 180.4 177.5 608.6 9747 18.21 4476 nd 4613 299.1 180.1 176 615.4 9828 18.37		
03/09/10 14:14 12659.70 7.76 6.15 7.97	4612 nd 4789 311.1	-	3579.00 nd 4.0% 3721.00 204.30 nd - nd - nd - nd Plant shut down during data collection due to
03/10/10 13:07 12681.90 7.77 6.33 7.96 03/16/10 16:04 12706.10 7.79 6.53 7.91			
03/26/10 16:29 12718.20 7.80 6.60 7.85	5250 6456 5419 388.2 235.7 232 870.7 12.19 20.28	18.22	18.22 4103.00 5166.00 25.9% 4245.00 257.20 152.90 150.50 598.80 10.43 18.84 16.60 nd 0.034 nd 17.8 2030 54.80 41.95 30.00
03/27/10 16:28 12720.58 7.80 6.69 7.75 04/02/10 15:35 12726.22 7.79 6.78 7.80			
04/02/10 17:57 12728.58 7.65 6.69 7.77	4072 4247 4098 232.6 166.1 163.3 396.4 7633 12.2	9857	9857 3118.00 3282.00 5.3% 3125.00 151.10 106.20 104.40 263.00 6183.00 10.43 8204.00 nd 0.033 nd 17.5 50.90 46.26 46.20 33.38
04/08/10 14:50 12731.97 7.60 6.60 7.66 04/09/10 15:10 12740.34 7.70 6.38 7.73			
04/09/10 15:10 12/40.34 7.70 6.38 7.73 04/10/10 12:11 12761.37 7.66 6.41 7.64	4011 4187 4040 230.8 164.9 162.5 388.6 7499 12.12		
04/11/10 13:17 12786.47 7.65 6.43 7.65 04/12/10 17:15 12814.43 7.73 6.46 7.75			
$\begin{array}{c ccccccccccccccccccccccccccccccccccc$			
04/23/10 16:00 12853.47 7.62 6.31 7.72			
04/24/10 11:46 12873.25 7.54 6.33 7.65 04/25/10 11:03 12896.51 7.53 6.30 7.63			
04/26/10 17:16 12926.28 7.37 6.22 7.37	4044 4212 4081 238.4 171.5 168.7 408.5 7650 12.14	9929	992 3040.00 3184.00 4.7% 3073.00 153.10 108.60 106.70 268.50 6125.00 10.25 8179.00 nd 0.035 nd 12.2 50.90 46.26 46.85 46.97
04/27/10 13:39 12946.67 7.55 6.33 7.66 04/28/10 16:40 12973.68 7.39 6.13 7.41			
04/29/10 12:43 12993.73 7.55 6.21 7.57	4131 4275 4141 277 171.5 168.5 620.4 9452 16.07	12.63	12.63 3118.00 3238.00 3.8% 3124.00 178.10 108.70 106.60 415.60 7746.00 14.18 10.72 nd 0.030 nd 15.5 50.90 52.59 41.16 44.17
04/30/10 5:09 13017.66 7.68 6.29 7.59 05/01/10 12:17 13036.81 7.59 6.26 7.63			
05/02/10 13:14 13061.76 7.65 6.36 7.65			
05/03/10 17:25 13089.94 7.55 6.34 7.61 05/05/10 16:14 13112.90 7.52 6.36 7.52			
05/05/10 10:14 13112:90 7.32 0.50 7.32 05/06/10 16:39 13137.32 7.35 6.30 7.35			
05/07/10 15:09 13155.95 7.62 6.38 7.52			
05/08/10 13:21 13178.14 7.67 7.39 7.52 05/09/10 14:12 13203.00 7.48 6.22 7.42			
05/10/10 17:50 13230.63 7.53 6.32 7.46			
05/11/10 14:58 13251.77 7.54 6.29 7.42 05/12/10 16:03 13276.85 7.54 6.31 7.50			
05/13/10 14:25 13299.21 7.55 6.29 7.56			
05/20/10 12:25 13327.52 7.44 6.39 7.59 05/22/10 12:55 13360.50 7.50 6.27 7.42			
05/23/10 13:44 13385.34 7.50 6.29 7.45	4321 4473 4345 262.6 155.5 151.2 575.6 9797 18.06	5 13.79	13.79 3274.00 3403.00 3.9% 3291.00 168.50 98.06 95.23 383.00 8057.00 16.20 11.94 nd 0.029 nd 22 50.90 55.02 41.40 41.31
05/24/10 12:37 13408.19 7.61 6.33 7.56 Optimized Isobaric Energy Recovery Demonstration - Hydranautics Est		13.83 12 gfd flux	
05/25/10 12:46 13432.34 7.56 6.32 7.59		12.95	12.95 3265.00 3391.00 3.9% 3300.00 208.40 120.90 117.40 520.90 8403.00 15.54 11.03 nd 0.028 1.13 17.3 50.90 44.93 34.63 30.00
Optimized Isobaric Energy Recovery Demonstration - Hydranautics Es 05/26/10 12:03 13455.64 7.57 6.33 7.55	SPA 1 Membranes 4293 4446 4318 262.6 157.5 153.1 576.9 9742 17.78	BASELINE 13.69	SELINE 13.69 3246.00 3379.00 4.1% 3270.00 168.40 99.34 96.51 382.90 8022.00 15.66 11.84 nd 0.027 0.998 15 50.90 55.28 41.92 41.55
Optimized Isobaric Energy Recovery Demonstration - Hydranautics Es	CSPA 1 Membranes	16 gfd flux	fd flux
05/27/10 9:27 13477.02 7.53 6.26 7.54 Optimized Isobaric Energy Recovery Demonstration - Hydranautics Es		BASELINE	14.02 3248.00 3376.00 3.9% 3253.00 161.50 93.18 90.50 371.10 8089.00 16.59 12.16 nd 0.025 0.922 12.7 50.90 59.56 43.62 43.10
05/27/10 19:11 13486.77 7.46 6.27 7.42	4303 4418 4324 269.6 159.8 155.4 608.2 9929 17.99	13.75	13.75 3247.00 3351.00 3.2% 3273.00 172.70 100.80 97.96 406.80 8161.00 16.14 11.89 nd 0.027 nd 11.8 50.90 55.14 41.25 35.20
05/29/10 11:41 13508.21 7.52 6.30 7.45			
05/30/10 11:45 13532.27 7.51 6.33 7.46 05/31/10 11:05 13555.60 7.50 6.25 7.45			
06/01/10 12:08 13580.65 7.59 6.36 7.58	4383 4533 4402 280.9 168.2 163.2 649 10.18 17.92	13.87	13.87 3323.00 3450.00 3.8% 3344.00 180.70 106.50 103.10 435.10 8409.00 16.07 12.00 nd 0.024 nd 17.8 50.90 55.20 41.28 42.33
06/02/10 13:07 13605.53 7.55 6.39 7.48 06/03/10 12:30 13629.03 7.68 6.43 7.74			
06/05/10 13:29 13653.70 7.58 6.44 7.66	4259 4374 4298 279.2 164 159.2 651.5 10.11 17.47	13.55	13.55 3308.00 3422.00 3.4% 3351.00 184.60 106.50 103.30 448.90 8659.00 16.05 12.06 nd 0.027 nd 25.3 50.90 55.14 41.16 45.95 Filled up anti scallent tank with 15 gallons of
06/06/10 13:30 13677.71 7.60 6.43 7.66 06/07/10 12:38 13700.85 7.58 6.39 7.68			
06/08/10 12:05 13724.30 7.72 6.56 7.64	4269 4412 4301 272.6 164.7 159.8 663.5 10.26 17.43	13.49	13.49 3317.00 3449.00 4.0% 3352.00 180.10 107.20 103.70 457.40 8754.00 16.04 12.00 nd 0.027 nd 18 50.90 55.20 41.16 47.17
06/09/10 11:08 13747.35 7.63 6.48 7.63 06/10/10 11:08 13771.35 7.51 6.42 7.60	4262 4410 4280 271.8 164.6 159.8 668.2 10.3 17.42 4257 4385 4296 274.8 165.3 160 671.5 10.35 17.17		
06/12/10 12:32 13796.64 7.56 6.44 7.59	4242 4410 4263 273.6 166.3 160.3 677.2 10.27 17.14	13.33	13.33 330.00 3450.00 4.5% 3320.00 180.80 108.00 104.10 467.10 8768.00 15.74 11.84 nd 0.029 nd 10.2 50.90 55.20 41.10 47.21
06/13/10 16:12 13824.30 7.67 6.55 7.63 06/15/10 12:21 13862.77 7.51 6.42 7.64			13.3 3298.00 3393.00 2.9% 3321.00 173.60 107.70 104.30 471.20 8872.00 16.00 11.82 nd 0.029 nd 22.8 50.90 55.20 41.13 47.77 Filled up anti scallent tank with 15 gallons of 13.06 3301.00 3405.00 3.2% 3310.00 181.90 109.10 105.50 491.30 9061.00 15.92 11.48 nd 0.026 nd 18.6 50.90 55.55 40.46 48.50
Optimized Isobaric Energy Recovery Demonstration - Hydranautics Es	CSPA 1 Membranes	12 gfd flux '	fd flux 75% Recovery
06/16/10 11:46 13886.18 7.57 6.47 7.63 Optimized Isobaria Energy Recovery Demonstration Hydropoutics F			11.97 3293.00 3391.00 3.0% 3318.00 194.90 122.60 119.00 466.40 8206.00 13.16 10.41 nd 0.026 7.4, 7.1 16.3 50.90 45.06 38.47 43.88 SDI was done twice to comfirm first value
Optimized Isobaric Energy Recovery Demonstration - Hydranautics Es 06/17/10 12:23 13910.80 7.54 6.44 7.66			of flux 75% Recovery 11.9 3290.00 3404.00 3.5% 3321.00 156.40 100.90 97.83 362.70 8069.00 13.60 10.34 nd 0.026 0.935 13.8 50.90 55.55 45.79 53.88
Optimized Isobaric Energy Recovery Demonstration - Hydranautics Es	CSPA 1 Membranes	16 gfd flux '	fd flux 75% Recovery
06/18/10 8:46 13931.18 7.47 6.37 7.61 Optimized Isobaric Energy Recovery Demonstration - Hydranautics Est 5		BASELINE	11.74 3304.00 3422.00 3.6% 3324.00 141.50 92.66 89.93 311.00 7831.00 13.26 10.19 nd 0.025 0.896 11.7 50.90 59.85 50.24 58.27
06/22/10 11:42 13972.79 7.55 6.40 7.65	4276 4460 4312 285.4 174.8 169.4 768.9 10.97 17.56	13.64	13.64 3323.00 3492.00 5.1% 3363.00 189.10 114.00 110.30 532.00 9402.00 16.17 12.14 nd 0.027 nd 17.9 50.90 55.15 40.17 46.66
06/23/10 12:39 13997.74 7.48 6.42 7.59	4914 5074 4937 352.6 215.9 209.3 1012 12.93 19.92	15.14	15.14 3874.00 4017.00 3.7% 3899.00 236.60 142.40 137.80 710.70 11.35 18.82 13.66 nd 0.026 nd 15.6 50.90 55.14 39.15 39.43

Water Quality Data

TIME	CONDUCTIVITY		rds		TURBIDITY SDI OTHER	
					Density Inhibitor	FEED
Operation pH Date Time Time pH _{F-sys} pH _{P-sys} pH _{C-}		Conductivity (mS/cm) CP-1st stage 1 CP-1st stage 2 CP-2nd stage C- Interstage Cc-sys Cc-PX-c	TDS _{CF-out} TDS _{F-PX-out} % Inc	TDS (mg/L) TDS _{F-sys} TDS _{P-sys} TDS _{P-1st} stage TDS _{P-1st} stage TDS _{P-2nd} stage TDS _{Interstage} TDS _{C-5ys} TDS _{C-5ys}	Turbidity (NTU) Index Pump NTU _{MF-in} NTU _{CF-out} SDI _{CF-out} V _{TANK} Speed	HP VFD PX VFD VFD Speed Speed Speed
MM/DD/YY hh:mm hh.hh SC5 SC11 SC'	SC3 SC6 SC5 SC11	SC14 SC10 SC13 SC12 SC7	SC3 SC6 @ memb in	SC5 SC11 SC14 SC10 SC13 SC12 SC7	SC1 meter CART (gallons) (gph)	(Hertz) (Hertz) (Hertz) Notes
	.59 5037 5239 5057 365.2 .61 5108 5247 5134 374.3		3991.00 4170.00 4.5% 4050.00 4173.00 3.0%	4009.00 245.70 147.80 143.00 741.20 11.70 19.35 14.24 4077.00 252.10 151.80 147.20 762.10 11.92 19.49 14.44		55.20 39.29 38.70 55.20 39.23 40.63
	<u>56 5721 5927 5742 458.5</u>	281.3 272.6 1405 15.5 23.22 17	4597.00 4771.00 3.8%	4609.00 311.70 186.40 180.20 1004.00 14.03 22.55 16.18		55.25 38.20 49.92
	.57 5703 5893 5733 451.2 .58 5636 5832 5667 438.2		4577.00 4741.00 3.6% 4524.00 4689.00 3.6%	4600.00 306.50 183.70 178.00 977.10 13.92 22.28 16.03 4546.00 297.70 177.50 171.90 909.90 13.27 21.51 15.65		55.25 38.53 45.94 55.28 39.23 45.32
	.66 4575 4720 4598 318.5		3599.00 3721.00 3.4%	3614.00 212.80 126.60 122.70 630.60 10.38 17.57 12.71		55.25 39.35 42.70
	.68 4642 4764 4655 327.3		3650.00 3760.00 3.0%	3665.00 219.00 130.20 126.10 647.00 10.53 17.71 12.92		55.25 39.38 47.23
	.68 4645 4757 4656 327.2 .65 4639 4779 4661 324.8		3650.00 3756.00 2.9% 3648.00 3769.00 3.3%	3663.00 218.90 130.20 126.00 644.40 10.50 17.66 12.72 3666.00 217.20 130.20 126.00 640.70 10.47 17.52 13.24		55.22 39.40 47.05 55.20 39.46 44.82 Filled Antiscallent tank with 20 gals of 10:1 (
	.65 4638 4829 4656 323.8		3644.00 3811.00 4.6%	3661.00 216.40 130.10 126.10 639.20 10.47 17.51 13.02		55.20 39.52 43.91
	.66 4632 4787 4663 324 .66 4624 4798 4647 329.6		3635.00 3774.00 3.8% 3633.00 3785.00 4.2%	3667.00 216.50 130.20 126.10 641.50 10.48 17.53 13.33 3656.00 220.60 130.90 126.80 651.90 10.51 17.60 13.01		55.17 39.46 41.31 55.20 33.35 46.16
	.66 4615 4809 4625 324.3		3629.00 3795.00 4.6%	3636.00 <u>216.90</u> <u>129.90</u> <u>125.90</u> <u>642.80</u> <u>10.44</u> <u>17.47</u> <u>12.90</u>		55.23 39.40 46.25
	.65 4596 4725 4631 325.1 .70 4617 4810 4640 324.9		3606.00 3721.00 3.2% 3629.00 3796.00 4.6%	3637.00 217.30 130.00 125.80 645.00 10.42 17.40 12.82 3646.00 217.20 129.80 125.80 643.60 10.44 17.38 12.90		55.19 39.35 46.47 55.22 39.40 43.45 Added 5 gallons of antiscalled 10:1 dilutions
07/21/10 12:30 14420.97 7.50 6.54	.68 4598 4720 4622 324.9	0 197.9 191.9 924.6 12.02 18.69 14	3610.00 3717.00 3.0%	3631.00 217.20 130.00 125.90 648.00 10.46 17.45 12.80	7 nd 0.026 0.697 11.3 50/90	55.17 39.29 43.27
	.69 4595 4717 4610 326.7 .70 4536 4673 4553 316.7		3606.00 3716.00 3.1% 3560.00 3678.00 3.3%	3622.00 218.70 130.10 126.00 654.10 10.52 17.54 13.04 3573.00 211.50 127.10 123.00 627.10 10.25 17.03 12.76		55.20 39.17 46.19 main plant switch wells to 515. Added 5 gals 55.20 39.52 52.10
	.72 4524 4711 4537 313.6		3553.00 3715.00 4.6%	3561.00 209.50 126.40 122.30 617.60 10.18 16.89 12.62		55.22 39.64 51.89
Optimized Isobaric Energy Recovery Demonstration - Hydranaut 07/28/10 12:57 14560.86 7.52 6.65	cs ESPA 1 Membranes .68 4527 4654 4539 495.2		85% Recovery 3548.00 3661.00 3.2%	3561.00 337.60 187.90 181.80 1526.00 13.51 21.23 13.20	nd 0.028 0.324 25 20/45	44.62 27.71 42.79
Optimized Isobaric Energy Recovery Demonstration - Hydranaut			x 85% Recovery	<u></u>	0.020 0.324 23 20/43	
	71 4495 4643 4496 393.2		3520.00 3651.00 3.7%	3523.00 265.50 145.40 140.30 1022.00 12.55 21.82 13.75	5 nd 0.037 0.381 24.6 23/45	55.37 33.75 48.49
Optimized Isobaric Energy Recovery Demonstration - Hydranaut 07/30/10 12:20 14607.52 7.61 6.59	cs ESPA 1 Membranes .71 4489 4665 4501 365.7		85% Recovery 3520.00 3670.00 4.3%	3531.00 246.20 134.50 129.80 923.30 12.47 21.90 13.08	and 0.028 0.394 24 25/45	59.53 35.83 52.10
Optimized Isobaric Energy Recovery Demonstration - Hydranaut	cs ESPA 1 Membranes	BASEL				
	.62 4575 4778 4585 317.7 .67 4570 4754 4592 317.2		3596.00 3769.00 4.8% 3590.00 3749.00 4.4%	3602.00 212.30 128.50 124.40 637.50 10.45 17.10 12.74 3608.00 211.80 128.50 124.60 637.20 9823.00 17.10 12.60		55.43 39.52 40.41 55.43 39.46 40.75
08/02/10 11:54 14679.08 7.59 6.56	.52 4595 4743 4584 316.6	i 195.4 189.5 907.8 12.02 18.42 1	3611.00 3738.00 3.5%	<u>3600.00</u> 211.40 128.30 124.30 635.90 10.46 17.12 12.72	2 nd 0.028 nd 22.4 24/45	55.41 39.58 38.78
	.69 4578 4706 4591 316.9 .76 4570 4697 4592 312.6		3597.00 3708.00 3.1% 3589.00 3698.00 3.0%	3607.00 211.90 128.40 124.50 635.60 10.44 16.99 12.68 3606.00 208.60 128.10 124.20 630.50 10.40 16.52 12.61		55.43 39.61 40.51 55.40 39.67 39.78
	.76 4570 4697 4592 512.6 .72 4571 4713 4585 315.7		3599.00 3698.00 3.0% 3590.00 3716.00 3.5%	3606.00 208.60 128.10 124.20 630.50 10.40 16.52 12.61 3600.00 210.80 128.30 124.20 630.70 10.35 16.80 12.48		55.40 39.67 39.78 55.43 39.67 40.50
	.65 4551 4686 4546 318.1		3569.00 3690.00 3.4%	3567.00 212.60 128.20 123.70 631.60 10.25 16.86 12.20		55.11 39.64 38.14
	.61 4542 4691 4556 316.2 .73 4551 4710 4566 314.8		3565.00 3694.00 3.6% 3575.00 3711.00 3.8%	3575.00 211.10 127.80 123.50 628.80 10.23 16.97 12.57 3585.00 210.30 127.10 123.20 626.70 10.26 16.88 12.60		55.10 39.61 41.60 55.11 39.67 41.68
08/11/10 12:33 14869.06 7.59 6.60	.67 4563 4697 4570 315.2	2 194.2 188.4 900.6 11.86 18.2 14	3582.00 3699.00 3.3%	3586.00 210.40 127.50 123.50 630.40 10.31 16.87 12.59	0 nd 0.038 nd 18.3 24/45	55.37 39.61 39.89
	.62 4539 4657 4567 314.1 .62 4529 4649 4568 236.4		3557.00 3665.00 3.0% 3544.00 3659.00 3.2%	3583.00 209.60 127.20 122.80 629.60 10.29 16.87 12.62 3580.00 156.00 92.31 89.15 359.20 8808.00 17.31 12.82		55.40 39.64 42.86 55.08 41.60 39.05
08/18/10 12:14 14913.98 7.48 6.59	.67 4533 4661 4549 264	158.3 153.2 605.2 10.49 18.34 14	3549.00 3665.00 3.3%	<u>3567.00</u> 174.10 102.80 99.34 416.50 8976.00 17.02 12.78		55.05 41.31 39.28
	.65 4525 4672 4550 267					55.12 41.21 27.07
			3553.00 3678.00 3.5%	3573.00 176.30 104.70 101.30 435.20 9064.00 16.63 12.70		55.13 41.31 37.07
08/21/10 19:25 14969.95 7.53 6.68	.65 4525 4672 4550 267 .65 4489 4606 4509 277.7 .67 4464 4581 4489 279.8	165.6 160.3 680.4 10.7 18.13 14	3553.00 3678.00 3.5% 3511.00 3619.00 3.1% 3480.00 3608.00 3.7%		5 nd 0.042 nd 16.4 24/45	55.13 41.31 37.07 55.05 40.45 31.86 55.37 40.31 39.56
08/21/10 19:25 14969.95 7.53 6.68 08/22/10 19:00 14993.54 7.40 6.66 Optimized Isobaric Energy Recovery Demonstration - Hydranaut	.65 4489 4606 4509 277.7 .67 4464 4581 4489 279.8 cs ESPA 1 Membranes	165.6 160.3 680.4 10.7 18.13 14 165.9 160.6 691.9 10.8 18.24 14 14.9 gfc	3511.00 3619.00 3.1% 3480.00 3608.00 3.7% x 75-75% Recovery	3573.00 176.30 104.70 101.30 435.20 9064.00 16.63 12.76 3533.00 183.80 107.70 104.10 469.70 9186.00 16.85 12.56 3516.00 185.20 107.90 104.30 477.80 9274.00 16.95 12.66	nd 0.042 nd 16.4 24/45 nd 0.039 nd 16 24/45	55.05 40.45 31.86 55.37 40.31 39.56
08/21/10 19:25 14969.95 7.53 6.68 08/22/10 19:00 14993.54 7.40 6.66 Optimized Isobaric Energy Recovery Demonstration - Hydranaut	.65 4489 4606 4509 277.7 .67 4464 4581 4489 279.8 cs ESPA 1 Membranes .64 4471 4613 4505 240.6	165.6 160.3 680.4 10.7 18.13 14 616.9 160.6 691.9 10.8 18.24 14 IIA.9 gr 155.4 150.9 503.7 9571 15.66 12	3511.00 3619.00 3.1% 3480.00 3608.00 3.7% x 75-75% Recovery	3573.00 176.30 104.70 101.30 435.20 9064.00 16.63 12.76 3533.00 183.80 107.70 104.10 469.70 9186.00 16.85 12.56	nd 0.042 nd 16.4 24/45 nd 0.039 nd 16 24/45	55.05 40.45 31.86
08/21/10 19:25 14969.95 7.53 6.68 08/22/10 19:00 14993.54 7.40 6.66 Optimized Isobaric Energy Recovery Demonstration - Hydranaut 08/24/10 17:16 15/031.98 7.47 6.59 Optimized Isobaric Energy Recovery Demonstration - Hydranaut 08/25/10 12:26 15/051.15 7.77 6.56	4489 4606 4509 277.7 .67 4464 4581 4489 279.8 cs ESPA 1 Membranes	165.6 160.3 680.4 10.7 18.13 14 165.9 160.6 691.9 10.8 18.24 14 165.9 160.6 691.9 10.8 18.24 14 165.9 155.4 150.9 503.7 9571 15.66 12 12 12 12 14.9 gft 14.9 gft 14.9 gft 1 218.8 217.3 732.4 12.32 19.01 19	3511.00 3619.00 3.1% 3480.00 3608.00 3.7% x 75-75% Recovery 3505.00 3629.00 3.5% x 75-80% Recovery 3511.00 8072.00 129.9%	3573.00 176.30 104.70 101.30 435.20 9064.00 16.63 12.76 3533.00 183.80 107.70 104.10 469.70 9186.00 16.85 12.56 3516.00 185.20 107.90 104.30 477.80 9274.00 16.95 12.66	nd 0.042 nd 16.4 24/45 nd 0.039 nd 16 24/45 nd 0.032 0.638 15.5 24/45	55.05 40.45 31.86 55.37 40.31 39.56
0821/10 19:25 14969.95 7.53 6.68 08/22/10 19:00 14993.54 7.40 6.66 Optimized Isobaric Energy Recovery Demonstration - Hydranaut 08/24/10 17:16 15031.98 7.47 6.59 Optimized Isobaric Energy Recovery Demonstration - Hydranaut 08/25/10 12:26 15051.15 7.77 6.56 Optimized Isobaric Energy Recovery Demonstration - Hydranaut 08/25/10 12:26 15051.15 7.77 6.56	.65 4489 4606 4509 277.7 .67 4464 4581 4489 279.8 .64 4471 4613 4505 240.6 .64 4471 4613 4505 240.6 .63 4478 9531 5487 337.4 .63 L478 9531 5487 337.4	165.6 160.3 680.4 10.7 18.13 14 165.9 160.6 691.9 10.8 18.24 14 I4.9 gr 155.4 150.9 503.7 9571 15.66 12 2 218.8 217.3 732.4 12.32 19.01 19.9 gr 14.9 gr 14.9 gr 14.9 gr 14.9 gr 14.9 gr 14.9 gr	3511.00 3619.00 3.1% 3480.00 3608.00 3.7% x75.75% Recovery 3505.00 3629.00 3.5% x75.86% Recovery 3511.00 8072.00 129.9% x75-85% Recovery 3511.00 8072.00 129.9%	3573.00 176.30 104.70 101.30 435.20 9064.00 16.63 12.76 3533.00 183.80 107.70 104.10 469.70 9186.00 16.85 12.76 3516.00 185.20 107.90 104.30 477.80 9274.00 16.95 12.63 3536.00 158.80 100.80 97.89 343.40 8097.00 14.20 11.02 4389.00 226.30 144.70 143.70 508.40 10.77 17.81 17.84	nd 0.042 nd 16.4 24/45 nd 0.039 nd 16 24/45 2nd 0.032 0.638 15.5 24/45 ind 0.028 0.6 15 24/45	55.05 40.45 31.86 55.37 40.31 39.56 55.28 47.48 42.05 55.55 46.67 31.60
0821/10 19:25 14969.95 7.53 6.68 08/22/10 19:00 14993.54 7.40 6.66 Optimized Isobaric Energy Recovery Demonstration - Hydranaut 08/24/10 17:16 15031.98 7.47 6.59 Optimized Isobaric Energy Recovery Demonstration - Hydranaut 08/25/10 12:26 15051.15 7.77 6.56 Optimized Isobaric Energy Recovery Demonstration - Hydranaut 08/25/10 12:26 15051.15 7.77 6.56	.65 4489 4606 4509 277.7 .67 4464 4581 4489 279.8 cs ESPA 1 Membranes .63 4471 4613 505 240.6 cs ESPA 1 Membranes .63 4478 9531 5487 337.4 cs ESPA 1 Membranes .75 4484 15410 6556 489.2 cs ESPA 1 Membranes .75 4484 15410 6556 489.2	165.6 160.3 680.4 10.7 18.13 14 165.9 160.6 691.9 10.8 18.24 14 155.4 150.9 503.7 9571 15.66 12 12 218.8 217.3 732.4 12.32 19.01 19 13 308.5 307.1 1205 16.3 23.62 23	3511.00 3619.00 3.1% 3480.00 3608.00 3.7% x 75-75% Recovery 3505.00 3.5% x 75-80% Recovery 3511.00 8072.00 129.9% x 75-85% Recovery 3514.00 13960.00 297.3% x 14.9 gfd flux 80-80% Recovery 3514.00 13960.00 297.3%	3573.00 176.30 104.70 101.30 435.20 9064.00 16.63 12.76 3533.00 183.80 107.70 104.10 469.70 9186.00 16.85 12.76 3516.00 185.20 107.90 104.30 477.80 9274.00 16.95 12.61 3536.00 158.80 100.80 97.89 343.40 8097.00 14.20 11.02 4389.00 226.30 144.70 143.70 508.40 10.77 17.81 17.84 5321.00 333.40 205.70 204.70 854.80 14.84 22.99 23.11	nd 0.042 nd 16.4 24/45 nd 0.039 nd 16 24/45 lnd 0.032 0.638 15.5 24/45 lnd 0.028 0.6 15 24/45	55.05 40.45 31.86 55.37 40.31 39.56 55.28 47.48 42.05 55.55 46.67 31.60 55.49 44.56 30.00
08/21/10 19:25 14969.95 7.53 6.68 08/22/10 19:00 14993.54 7.40 6.66 Optimized Isobaric Energy Recovery Demonstration - Hydranaut 08/24/10 17:16 15031.98 7.47 6.59 Optimized Isobaric Energy Recovery Demonstration - Hydranaut 08/25/10 12:26 15051.15 7.77 6.56 Optimized Isobaric Energy Recovery Demonstration - Hydranaut 08/26/10 12:16 15073.50 7.72 6.60 Optimized Isobaric Energy Recovery Demonstration - Hydranaut 08/26/10 12:16 15073.50 7.72 6.60 Optimized Isobaric Energy Recovery Demonstration - Hydranaut 08/26/10 12:16 15073.50 7.60 6.60	.65 4489 4606 4509 277.7 .67 4464 4581 4489 279.8 .64 4471 4613 4505 240.6 .64 4471 4613 4505 240.6 .63 4478 9531 5487 337.4 .63 4478 9531 5487 337.4 .63 4478 9531 5487 354.8 .75 4484 15410 6556 489.2 .68 4488 4685 4512 284.8	165.6 160.3 680.4 10.7 18.13 14 165.9 160.6 691.9 10.8 18.24 14 I49.gr 155.4 150.9 503.7 9571 15.66 12 I49.gr 2 218.8 217.3 732.4 12.32 19.01 19 I4.9 gr 2 308.5 307.1 1205 16.3 23.62 23 BASEE 169.9 164.4 759.4 11.3 18.41 14	3511.00 3619.00 3.1% 3480.00 3608.00 3.7% 375.75% Recovery 3505.00 3629.00 3.5% x 75-86% Recovery 3511.00 8072.00 129.9% x 75-85% Recovery 3514.00 13960.00 297.3% 14.9 gfd flux 80-80% Recovery 3522.00 3689.00 4.7%	3573.00 176.30 104.70 101.30 435.20 9064.00 16.63 12.76 3533.00 183.80 107.70 104.10 469.70 9186.00 16.85 12.76 3516.00 185.20 107.90 104.30 477.80 9274.00 16.95 12.63 3536.00 158.80 100.80 97.89 343.40 8097.00 14.20 11.02 4389.00 226.30 144.70 143.70 508.40 10.77 17.81 17.84	nd 0.042 nd 16.4 24/45 nd 0.039 nd 16 24/45 2 nd 0.032 0.638 15.5 24/45 1 nd 0.028 0.6 15 24/45 1 nd 0.028 0.6 15 24/45 1 nd 0.036 nd 14.5 23/45	55.05 40.45 31.86 55.37 40.31 39.56 55.28 47.48 42.05 55.55 46.67 31.60
08/21/10 19:25 14969.95 7.53 6.68 08/22/10 19:00 14993.54 7.40 6.66 Optimized Isobaric Energy Recovery Demonstration - Hydranaut 08/24/10 17:16 1503.198 7.47 6.59 Optimized Isobaric Energy Recovery Demonstration - Hydranaut 08/24/10 12:26 15051.15 7.77 6.56 Optimized Isobaric Energy Recovery Demonstration - Hydranaut 08/26/10 12:16 15073.50 7.72 6.60 Optimized Isobaric Energy Recovery Demonstration - Hydranaut 08/26/10 12:16 15073.50 7.72 6.60 Optimized Isobaric Energy Recovery Demonstration - Hydranaut 08/26/10 12:14 1508.99 7.60 6.62 Optimized Isobaric Energy Recovery Demonstration - Hydranaut 08/26/10 12:14 1508.99 7.60 6.62	.65 4489 4606 4509 277.7 .67 4464 4581 4489 279.8 .64 4471 4613 4505 240.6 .64 4471 4613 4505 240.6 .63 4478 9531 5487 337.4 .63 4478 9531 5487 337.4 .63 4478 9531 5487 354.8 .75 4484 15410 6556 489.2 .68 4488 4685 4512 284.8	165.6 160.3 680.4 10.7 18.13 14 165.9 160.6 691.9 10.8 18.24 14 11 149.gfc 114.9 gfc 114.9 gfc 155.4 150.9 503.7 9571 15.66 12 12 218.8 217.3 732.4 12.32 19.01 19 308.5 307.1 1205 16.3 23.62 23 169.9 164.4 759.4 11.3 18.41 14.9 gfc	3511.00 3619.00 3.1% 3480.00 3608.00 3.7% x 75-75% Recovery 3505.00 3.5% x 75-80% Recovery 3511.00 8072.00 129.9% x 75-85% Recovery 3511.00 8072.00 129.9% x 75-85% Recovery 3514.00 13960.00 297.3% 14.9 gfd flux 80-80% Recovery 3522.00 3689.00 4.7% x 80-80% Recovery 3522.00 3689.00 4.7%	3573.00 176.30 104.70 101.30 435.20 9064.00 16.63 12.76 3533.00 183.80 107.70 104.10 469.70 9186.00 16.85 12.76 3516.00 185.20 107.90 104.30 477.80 9274.00 16.95 12.61 3536.00 158.80 100.80 97.89 343.40 8097.00 14.20 11.02 4389.00 226.30 144.70 143.70 508.40 10.77 17.81 17.84 5321.00 333.40 205.70 204.70 854.80 14.84 22.99 23.11	nd 0.042 nd 16.4 24/45 nd 0.039 nd 16 24/45 2nd 0.032 0.638 15.5 24/45 1nd 0.028 0.6 15 24/45 1nd 0.028 0.6 15 24/45 1nd 0.028 0.6 15 24/45 1nd 0.030 nd 14.5 23/45	55.05 40.45 31.86 55.37 40.31 39.56 55.28 47.48 42.05 55.55 46.67 31.60 55.49 44.56 30.00
0821/10 19:25 14969.95 7.53 6.68 08/22/10 19:00 14993.54 7.40 6.66 Optimized Isobaric Energy Recovery Demonstration - Hydranaut 08/24/10 17:16 15031.98 7.47 6.59 Optimized Isobaric Energy Recovery Demonstration - Hydranaut 08/24/10 17:16 15031.98 7.47 6.59 Optimized Isobaric Energy Recovery Demonstration - Hydranaut 08/26/10 12:16 15073.50 7.72 6.60 Optimized Isobaric Energy Recovery Demonstration - Hydranaut 08/26/10 12:16 15073.50 7.60 6.62 Optimized Isobaric Energy Recovery Demonstration - Hydranaut 08/26/10 21:45 15082.99 7.60 6.62 Optimized Isobaric Energy Recovery Demonstration - Hydranaut 08/28/10 12:12 15108.11 7.52 6.58 Optimized Isobaric Energy Recovery Demonstration - Hydranaut 08/28/10 12:12 15108.11 7.52 6.58	.65 4489 4606 4509 277.7 .67 4464 4581 4489 279.8 .64 4471 4613 4505 240.6 .64 4471 4613 4505 240.6 .63 4478 9531 5487 337.4 cs ESPA 1 Membranes .63 4478 9531 5487 337.4 cs ESPA 1 Membranes .63 4525 240.6 656 489.2 cs ESPA 1 Membranes .68 4488 4685 4512 284.8 .68 4488 4685 4512 284.8 .66 4525 4715 4546 292 cs ESPA 1 Membranes .66 4525 4715 4546 292	165.6 160.3 680.4 10.7 18.13 14 165.9 160.6 691.9 10.8 18.24 14 149.gr 155.4 150.9 503.7 9571 15.66 12 149.gr 2 218.8 217.3 732.4 12.32 19.01 19 14.9 gr 2 308.5 307.1 1205 16.3 23.62 23 308.5 307.1 1205 16.3 18.41 14 149.gr 169.9 164.4 759.4 11.3 18.41 14 149.gr 1 169.9 164.4 759.4 11.3 18.41 14 149.gr 1 173.5 168.3 778.3 11.36 18.46 1 14.9 gr	3511.00 3619.00 3.1% 3480.00 3608.00 3.7% 375.75% Recovery 3505.00 3629.00 3.5% x 75-80% Recovery 3511.00 8072.00 129.9% x 75-85% Recovery 3514.00 13960.00 297.3% 14.9 gfd flux 80-80% Recovery 3522.00 3689.00 4.7% x 80-80% Recovery 3550.00 3550.00 3714.00 4.6% x 80-85% Recovery 3550.00	3573.00 176.30 104.70 101.30 435.20 9064.00 16.63 12.76 3533.00 183.80 107.70 104.10 469.70 9186.00 16.85 12.76 3516.00 185.20 107.90 104.30 477.80 9274.00 16.95 12.66 3536.00 158.80 100.80 97.89 343.40 8097.00 14.20 11.02 4389.00 226.30 144.70 143.70 508.40 10.77 17.81 17.84 5321.00 333.40 205.70 204.70 854.80 14.84 22.99 23.11 3542.00 189.00 110.30 106.90 527.50 9769.00 17.09 12.63 3569.00 194.00 113.20 109.60 540.60 9831.00 17.20 12.73	Ind 0.042 nd 16.4 [24/45] Ind 0.039 nd 16 [24/45] Ind 0.032 0.638 15.5 [24/45] Ind 0.028 0.6 15 [24/45] Ind 0.036 nd 14.5 [23/45] Ind 0.030 nd 14 [24/45] Ind 0.030 nd 14 [24/45]	55.05 40.45 31.86 55.37 40.31 39.56 55.28 47.48 42.05 55.55 46.67 31.60 55.49 44.56 30.00 55.60 39.35 31.82 55.61 39.40 41.88
08/21/10 19:25 14969.95 7.53 6.68 08/22/10 19:00 14993.54 7.40 6.66 Optimized Isobaric Energy Recovery Demonstration - Hydranaut 08/24/10 17:16 15031.98 7.47 6.59 Optimized Isobaric Energy Recovery Demonstration - Hydranaut 08/25/10 12:26 15051.15 7.77 6.56 Optimized Isobaric Energy Recovery Demonstration - Hydranaut 08/26/10 12:16 15073.50 7.72 6.60 Optimized Isobaric Energy Recovery Demonstration - Hydranaut 08/26/10 12:16 15073.50 7.72 6.60 Optimized Isobaric Energy Recovery Demonstration - Hydranaut 08/26/10 12:16 15073.50 7.72 6.60 Optimized Isobaric Energy Recovery Demonstration - Hydranaut 08/28/10 12:12 15108.11 7.52 6.58 Optimized Isobaric Energy Recovery Demonstration - Hydranaut 08/28/10 12:12 15108.11 7.52 6.58 Optimized Isobaric Energy Recovery Demonstration - Hydranaut 08/29/10 12:140 15132.58 7.73 6.66	.65 4489 4606 4509 277.7 .67 4464 4581 4489 279.8 .64 4471 4613 4505 240.6 .64 4471 4613 4505 240.6 .63 4478 9531 5487 337.4 .63 4478 9531 5487 337.4 .63 4484 15410 6556 489.2 .75 4484 15410 6556 489.2 .68 4488 4685 4512 284.8 cs ESPA 1 Membranes .66 4482 292 284.8 cs ESPA 1 Membranes .66 4525 4715 4264 292 .66 4525 4715 4546 292 285PA 1 Membranes .66 4523 15160 5645 521.2		3511.00 3619.00 3.1% 3480.00 3608.00 3.7% x75-75% Recovery 3505.00 3.7% x75-78% Recovery 3511.00 8072.00 129.9% x75-85% Recovery 3511.00 8072.00 297.3% x14.9 gfd flux 80-80% Recovery 3522.00 3.7% x80-80% Recovery 3550.00 3714.00 4.6% x80-85% Recovery 3545.00 3714.00 4.6%	3573.00 176.30 104.70 101.30 435.20 9064.00 16.63 12.76 3533.00 183.80 107.70 104.10 469.70 9186.00 16.85 12.56 3516.00 185.20 107.90 104.30 477.80 9274.00 16.95 12.61 3536.00 158.80 100.80 97.89 343.40 8097.00 14.20 11.02 4389.00 226.30 144.70 143.70 508.40 10.77 17.81 17.84 5321.00 333.40 205.70 204.70 854.80 14.84 22.99 23.11 3542.00 189.00 110.80 106.90 527.50 9769.00 17.09 12.65	Ind 0.042 nd 16.4 [24/45] Ind 0.039 nd 16 [24/45] Ind 0.032 0.638 15.5 [24/45] Ind 0.028 0.6 15 [24/45] Ind 0.036 nd 14.5 [23/45] Ind 0.030 nd 14 [24/45] Ind 0.030 nd 14 [24/45]	55.05 40.45 31.86 55.37 40.31 39.56 55.28 47.48 42.05 55.55 46.67 31.60 55.49 44.56 30.00 55.60 39.35 31.82
0821/10 19:25 14969.95 7.53 6.68 08/22/10 19:00 14993.54 7.40 6.66 Optimized Isobaric Energy Recovery Demonstration - Hydranaut 08/24/10 17:16 15031.98 7.47 6.59 Optimized Isobaric Energy Recovery Demonstration - Hydranaut 08/24/10 17:16 15031.98 7.47 6.59 Optimized Isobaric Energy Recovery Demonstration - Hydranaut 08/26/10 12:16 15073.50 7.72 6.60 Optimized Isobaric Energy Recovery Demonstration - Hydranaut 08/26/10 21:45 15082.99 7.60 6.62 Optimized Isobaric Energy Recovery Demonstration - Hydranaut 08/26/10 21:45 15082.19 7.52 6.58 Optimized Isobaric Energy Recovery Demonstration - Hydranaut 08/29/10 12:21 1518.11 7.52 6.58 Optimized Isobaric Energy Recovery Demonstration - Hydranaut 08/29/10 12:40 15132.58 7.73 6.66 Optimized Isobaric Energy Recovery Demonstration - Hydranaut 08/29/10 12:40 15132.58 7.73 6.66	.65 4489 4606 4509 277.7 .67 4464 4581 4489 279.8 .64 4471 4613 4505 240.6 .64 4471 4613 4505 240.6 .63 4478 9531 5487 337.4 cs ESPA 1 Membranes .63 4478 9531 5487 337.4 cs ESPA 1 Membranes .63 4525 6556 489.2 .68 28584 4512 284.8 cs ESPA 1 Membranes .66 4525 4715 4546 292 cs ESPA 1 Membranes .66 4523 15160 5645 521.2 cs ESPA 1 Membranes .66 4532 15160 5645 521.2 cs ESPA 1 Membranes .66 4536 20.670 9114 7019 .61 45361 2.670 9144 7019 .61 45361 .66 .670 9144 7019 .61 .63 .66 .670 .670 .670 .6714	$\begin{tabular}{ c c c c c c c c c c c c c c c c c c c$	3511.00 3619.00 3.1% 3480.00 3608.00 3.7% 375.75% Recovery 3505.00 3629.00 3.5% x 75-86% Recovery 3511.00 8072.00 129.9% x 75-85% Recovery 3511.00 13960.00 297.3% 14.9 gfd Bux 80-80% Recovery 3522.00 3689.00 4.7% x 80-80% Recovery 3550.00 3714.00 3550.00 3374.00 4.6% x 75-9% Recovery 3545.00 3550.00 3550.00 3699.00 286.2% x 75-9% x 75-9% Recovery 3550.00 560.00	3573.00 176.30 104.70 101.30 435.20 9064.00 16.63 12.76 3533.00 183.80 107.70 104.10 469.70 9186.00 16.85 12.76 3516.00 185.20 107.90 104.30 477.80 9274.00 16.95 12.66 3536.00 158.80 100.80 97.89 343.40 8097.00 14.20 11.02 4389.00 226.30 144.70 143.70 508.40 10.77 17.81 17.84 5321.00 333.40 205.70 204.70 854.80 14.84 22.99 23.11 3542.00 189.00 110.30 106.90 527.50 9769.00 17.09 12.63 3569.00 194.00 113.20 109.60 540.60 9831.00 17.20 12.73	Ind 0.042 nd 16.4 [24/45] Ind 0.039 nd 16 [24/45] Ind 0.032 0.638 15.5 [24/45] Ind 0.028 0.6 15 [24/45] Ind 0.036 nd 14.5 [23/45] Ind 0.030 nd 14 [24/45] Ind 0.030 nd 14 [24/45]	55.05 40.45 31.86 55.37 40.31 39.56 55.28 47.48 42.05 55.55 46.67 31.60 55.49 44.56 30.00 55.60 39.35 31.82 55.61 39.40 41.88
08/21/10 19:25 14969.95 7.53 6.68 08/22/10 19:00 14993.54 7.40 6.66 Optimized Isobaric Energy Recovery Demonstration - Hydranaut 08/24/10 17:16 15031.98 7.47 6.59 Optimized Isobaric Energy Recovery Demonstration - Hydranaut 08/25/10 12:26 15051.15 7.77 6.56 Optimized Isobaric Energy Recovery Demonstration - Hydranaut 08/26/10 12:16 15073.50 7.72 6.60 Optimized Isobaric Energy Recovery Demonstration - Hydranaut 08/26/10 12:15 15073.50 7.72 6.60 Optimized Isobaric Energy Recovery Demonstration - Hydranaut 08/26/10 12:14 15082.99 7.60 6.62 Optimized Isobaric Energy Recovery Demonstration - Hydranaut 08/28/10 12:12 15108.11 7.52 6.58 Optimized Isobaric Energy Recovery Demonstration - Hydranaut 08/29/10 12:40 15132.58 7.73 6.66 Optimized Isobaric Energy Recovery Demonstration - Hydranaut 08/29/10 12:40 15132.58 7.73 6.66 Optimized Isobaric	.65 4489 4606 4509 277.7 .67 4464 4581 4489 279.8 .64 4471 4613 4505 240.6 .64 4471 4613 4505 240.6 .63 4478 9531 5487 337.4 .63 4478 9531 5487 337.4 cs ESPA 1 Membranes	165.6 160.3 680.4 10.7 18.13 14 165.9 160.6 691.9 10.8 18.24 14 IIA.9 gt 155.4 150.9 503.7 9571 15.66 12 IIA.9 gt 218.8 217.3 732.4 12.32 19.01 19 IIA.9 gt 308.5 307.1 1205 16.3 23.62 23 169.9 164.4 759.4 11.3 18.44 14 IIA.9 gt 2 173.5 168.3 778.3 11.36 18.46 1 IIA.9 gt IIA.9 gt<	3511.00 3619.00 3.1% 3480.00 3608.00 3.7% 357-55% Recovery 3555.00 3.5% x 75-75% Recovery 3551.00 3.5% x 75-80% Recovery 3511.00 8072.00 129.9% x 75-85% Recovery 3514.00 13960.00 297.3% x 80-80% Recovery 3522.00 3689.00 4.7% x 80-80% Recovery 3552.00 3714.00 4.6% x 80-85% Recovery 3545.00 13690.00 286.2% x 75-9% Recovery 3554.00 13690.00 286.2% x 75-9% Recovery 3557.00 643.0% x 14.9 gfd flux 80-80% Recovery 3557.00 643.0%	3573.00 176.30 104.70 101.30 435.20 9064.00 16.63 12.76 3533.00 183.80 107.70 104.10 469.70 9186.00 16.85 12.76 3531.00 185.20 107.90 104.30 477.80 9274.00 16.95 12.60 3536.00 158.80 100.80 97.89 343.40 8097.00 14.20 11.02 4389.00 226.30 144.70 143.70 508.40 10.77 17.81 17.84 5321.00 333.40 205.70 204.70 854.80 14.84 22.99 23.11 3542.00 189.00 110.80 106.90 527.50 9769.00 17.09 12.65 3569.00 194.00 113.20 109.60 540.60 9831.00 17.20 12.75 4607.00 355.70 216.00 214.60 1113.00 16.42 25.26 25.24 7666.00 484.50 418.60 454.50 2679.00 32.46 <td>nd 0.042 nd 16.4 24/45 nd 0.039 nd 16 24/45 2nd 0.032 0.638 15.5 24/45 1nd 0.028 0.6 15 24/45 1nd 0.030 nd 14.5 23/45 1nd 0.030 nd 14.5 23/45 1nd 0.030 nd 14.5 23/45 1nd 0.030 nd 14.2 24/45 1nd 0.030 nd 13.8 [24/45 1nd 0.037 nd 13.2 [23/45</td> <td>55.05 40.45 31.86 55.37 40.31 39.56 55.28 47.48 42.05 55.55 46.67 31.60 55.56 39.35 31.82 55.60 39.35 31.82 55.61 39.40 41.88 55.58 38.96 30.00</td>	nd 0.042 nd 16.4 24/45 nd 0.039 nd 16 24/45 2nd 0.032 0.638 15.5 24/45 1nd 0.028 0.6 15 24/45 1nd 0.030 nd 14.5 23/45 1nd 0.030 nd 14.5 23/45 1nd 0.030 nd 14.5 23/45 1nd 0.030 nd 14.2 24/45 1nd 0.030 nd 13.8 [24/45 1nd 0.037 nd 13.2 [23/45	55.05 40.45 31.86 55.37 40.31 39.56 55.28 47.48 42.05 55.55 46.67 31.60 55.56 39.35 31.82 55.60 39.35 31.82 55.61 39.40 41.88 55.58 38.96 30.00
0821/10 19:25 14969.95 7.53 6.68 08/22/10 19:00 14993.54 7.40 6.66 Optimized Isobaric Energy Recovery Demonstration - Hydranaut 08/24/10 17:16 15031.98 7.47 6.59 Optimized Isobaric Energy Recovery Demonstration - Hydranaut 08/24/10 17:16 15031.98 7.47 6.59 Optimized Isobaric Energy Recovery Demonstration - Hydranaut 08/26/10 12:16 15073.50 7.72 6.60 Optimized Isobaric Energy Recovery Demonstration - Hydranaut 08/26/10 21:45 15082.99 7.60 6.62 Optimized Isobaric Energy Recovery Demonstration - Hydranaut 08/26/10 21:45 1508.11 7.52 6.58 Optimized Isobaric Energy Recovery Demonstration - Hydranaut 08/29/10 12:40 15132.58 7.73 6.66 Optimized Isobaric Energy Recovery Demonstration - Hydranaut 08/29/10 12:40 15132.58 7.73 6.66 Optimized Isobaric Energy Recovery Demonstration - Hydranaut 08/29/10 12:40 15132.51 7.73 6.66 Optimized Isobaric En	65 4489 4606 4509 277.7 67 4464 4581 4489 279.8 66 4464 4581 4489 279.8 67 4464 4581 4489 279.8 64 4471 4613 4505 240.6 65 ESPA 1 Membranes . . . 6.3 4478 9531 5487 337.4 cs ESPA 1 Membranes 6.8 4488 4685 4512 284.8 cs ESPA 1 Membranes 66 4525 4715 4546 292 . cs ESPA 1 Membranes . .	$\begin{tabular}{ c c c c c c c c c c c c c c c c c c c$	3511.00 3619.00 3.1% 3480.00 3608.00 3.7% 375.75% Recovery 3505.00 3629.00 3.5% x75.75% Recovery 3511.00 8072.00 129.9% x75.85% Recovery 3511.00 13960.00 297.3% 14.9 gfd flux 80-80% Recovery 3522.00 3689.00 4.7% x 80-80% Recovery 3550.00 3714.00 4.6% x 75-90% Recovery 3550.00 3690.00 286.2% x 75-90% Recovery 3550.00 3690.00 286.2% x 75-90% Recovery 3550.00 3690.00 286.2% x 75-90% Recovery 3550.00 3714.00 6.8% 3540.00 3717.00 5.0% 3540.00 3540.00 3718.400 6.8% 542.00	3573.00 176.30 104.70 101.30 435.20 9064.00 16.63 12.76 3533.00 183.80 107.70 104.10 469.70 9186.00 16.85 12.76 3516.00 185.20 107.90 104.30 477.80 9274.00 16.95 12.66 3536.00 158.80 100.80 97.89 343.40 8097.00 14.20 11.02 4389.00 226.30 144.70 143.70 508.40 10.77 17.81 17.84 5321.00 333.40 205.70 204.70 854.80 14.84 22.99 23.11 3542.00 189.00 110.30 106.90 527.50 9769.00 17.09 12.63 3569.00 194.00 113.20 109.60 540.60 9831.00 17.20 12.73	nd 0.042 nd 16.4 24/45 nd 0.039 nd 16 24/45 2nd 0.032 0.638 15.5 24/45 1nd 0.028 0.6 15 24/45 1nd 0.028 0.6 15 24/45 1nd 0.030 nd 14.5 23/45 1nd 0.030 nd 14 24/45 3 nd 0.030 nd 13.8 24/45 1nd 0.037 0.711 13.2 23/45 1nd 0.037 0.711 13.2 23/45 1nd 0.037 0.711 13.2 23/45 1nd 0.037 n.711 13.2 23/45	55.05 40.45 31.86 55.37 40.31 39.56 55.28 47.48 42.05 55.55 46.67 31.60 55.56 39.35 31.82 55.60 39.35 31.82 55.61 39.40 41.88 55.58 38.96 30.00
08/21/10 19:25 14969.95 7.53 6.68 08/21/10 19:00 14995.54 7.40 6.66 Optimized Isobaric Energy Recovery Demonstration - Hydranaut 08/24/10 17:16 15031.98 7.47 6.59 Optimized Isobaric Energy Recovery Demonstration - Hydranaut 08/25/10 12:26 15051.15 7.77 6.56 Optimized Isobaric Energy Recovery Demonstration - Hydranaut 08/26/10 12:16 15073.50 7.72 6.60 Optimized Isobaric Energy Recovery Demonstration - Hydranaut 08/26/10 12:15 15073.50 7.72 6.60 Optimized Isobaric Energy Recovery Demonstration - Hydranaut 08/26/10 12:14 15082.99 7.60 6.62 Optimized Isobaric Energy Recovery Demonstration - Hydranaut 08/26/10 12:12 15108.11 7.72 6.66 Optimized Isobaric Energy Recovery Demonstration - Hydranaut 08/29/10 12:40 15132.58 7.73 6.66 Optimized Isobaric Energy Recovery Demonstration - Hydranaut 08/29/10 12:40 15132.58 7.73 6.66 Optimized Isobaric	.65 4489 4606 4509 277.7 .67 4464 4581 4489 279.8 .64 4471 4613 4505 240.6 .64 4471 4613 4505 240.6 .63 4478 9531 5487 337.4 .63 4478 9531 5487 337.4 cs ESPA 1 Membranes		3511.00 3619.00 3.1% 3480.00 3608.00 3.7% 3480.00 3608.00 3.7% 357-58% Recovery 3505.00 3629.00 3.5% x 75-89% Recovery 3511.00 8072.00 129.9% x 75-86% Recovery 3511.00 8072.00 297.3% 3511.00 3960.00 297.3% 352.00 3522.00 3689.00 4.7% x 80-80% Recovery 3550.00 3714.00 4.6% x 80-83% Recovery 3554.00 13690.00 286.2% x 75-9% Recovery 3554.00 36450.00 643.6% 557.001 6450.00 643.6% 2459.00 3717.00 6.3% 50.0% 50.4% 542.00 3784.00 6.8% 3542.00 3784.00 6.8% 88.0% 6.8% 14.9 gfd flux 80-80% Recovery 3542.00 3784.00 6.8% 14.9 gfd flux 80-80% Recovery 3542.00 3784.00 6.8% 14.9 gfd flux 80-80% Recovery 3542.00 3784.00 6.8% 14.9 gfd flux 80-80% R	3573.00 176.30 104.70 101.30 435.20 9064.00 16.63 12.76 3533.00 183.80 107.70 104.10 469.70 9186.00 16.85 12.76 3536.00 185.20 107.90 104.30 477.80 9274.00 16.95 12.60 3536.00 158.80 100.80 97.89 343.40 8097.00 14.20 11.02 4389.00 226.30 144.70 143.70 508.40 10.77 17.81 17.84 5321.00 333.40 205.70 204.70 854.80 14.84 22.99 23.11 3542.00 189.00 110.80 106.90 527.50 9769.00 17.09 12.65 3569.00 194.00 113.20 109.60 540.60 9831.00 17.20 12.75 4607.00 355.70 216.00 214.60 1113.00 1642 25.26 25.22 7666.00 484.50 418.60 454.50 2679.00 32.46 <td>nd 0.042 nd 16.4 24/45 nd 0.039 nd 16 24/45 2nd 0.032 0.638 15.5 24/45 1nd 0.028 0.6 15 24/45 1nd 0.030 nd 14.5 23/45 1nd 0.030 nd 14.5 23/45 1nd 0.030 nd 14.2 23/45 1nd 0.030 nd 13.8 24/45 1nd 0.037 nd 12.2 23/45 1nd 0.037 nd 12.2 24/45</td> <td>55.05 40.45 31.86 55.37 40.31 39.56 55.28 47.48 42.05 55.55 46.67 31.60 55.55 46.67 31.60 55.56 39.35 31.82 55.60 39.35 31.82 55.61 39.40 41.88 55.63 39.40 30.48 55.58 38.96 30.00 55.51.4 37.68 45.20 55.20 36.68 45.44</td>	nd 0.042 nd 16.4 24/45 nd 0.039 nd 16 24/45 2nd 0.032 0.638 15.5 24/45 1nd 0.028 0.6 15 24/45 1nd 0.030 nd 14.5 23/45 1nd 0.030 nd 14.5 23/45 1nd 0.030 nd 14.2 23/45 1nd 0.030 nd 13.8 24/45 1nd 0.037 nd 12.2 23/45 1nd 0.037 nd 12.2 24/45	55.05 40.45 31.86 55.37 40.31 39.56 55.28 47.48 42.05 55.55 46.67 31.60 55.55 46.67 31.60 55.56 39.35 31.82 55.60 39.35 31.82 55.61 39.40 41.88 55.63 39.40 30.48 55.58 38.96 30.00 55.51.4 37.68 45.20 55.20 36.68 45.44
0821/10 19:25 14969.95 7.53 6.68 08/22/10 19:00 14993.54 7.40 6.66 Optimized Isobaric Energy Recovery Demonstration - Hydranaut 08/24/10 17:16 15031.98 7.47 6.59 Optimized Isobaric Energy Recovery Demonstration - Hydranaut 08/24/10 17:16 15031.98 7.47 6.59 Optimized Isobaric Energy Recovery Demonstration - Hydranaut 08/26/10 12:16 15073.50 7.77 6.56 Optimized Isobaric Energy Recovery Demonstration - Hydranaut 08/26/10 21:45 15082.99 7.60 6.62 Optimized Isobaric Energy Recovery Demonstration - Hydranaut 08/26/10 12:15 1518.11 7.52 6.58 Optimized Isobaric Energy Recovery Demonstration - Hydranaut 08/29/10 12:40 15132.58 7.73 6.66 Optimized Isobaric Energy Recovery Demonstration - Hydranaut 08/29/10 12:40 15132.58 7.74 6.68 Optimized Isobaric Energy Recovery Demonstration - Hydranaut 08/29/10 13:16 1519.30 7.49 6.68 09/03/10	65 4489 4606 4509 277.7 67 4464 4581 4489 279.8 64 4471 4613 4505 240.6 65 ESPA 1 Membranes	165.6 160.3 680.4 10.7 18.13 14 165.9 160.6 691.9 10.8 18.24 14 ILA9 gfc 155.4 150.9 503.7 9571 15.66 12 ILA9 gfc 2 218.8 217.3 732.4 12.32 19.01 19 ILA9 gfc ILA9 gfc <td>3511.00 3619.00 3.1% 3480.00 3608.00 3.7% 375.75% Recovery 3505.00 3629.00 3.5% x75.75% Recovery 3511.00 8072.00 129.9% x75.85% Recovery 3511.00 13960.00 297.3% 14.9 gfd flux 80-80% Recovery 3522.00 3689.00 4.7% x 80-80% Recovery 3550.00 3714.00 4.6% x 75-90% Recovery 3550.00 374.00 4.6% x 75-90% Recovery 3550.00 3550.00 546.2% 3540.00 3717.00 5.0% 3542.00 3540.00 3714.00 6.8%</td> <td>3573.00 176.30 104.70 101.30 435.20 9064.00 16.63 12.76 3533.00 183.80 107.70 104.10 469.70 9186.00 16.85 12.76 3536.00 185.20 107.90 104.30 477.80 9274.00 16.95 12.66 3536.00 158.80 100.80 97.89 343.40 8097.00 14.20 11.02 4389.00 226.30 144.70 143.70 508.40 10.77 17.81 17.84 5321.00 333.40 205.70 204.70 854.80 14.84 22.99 23.11 3542.00 189.00 110.80 106.90 527.50 9769.00 17.09 12.66 3569.00 194.00 113.20 109.60 540.60 9831.00 17.20 12.72 4607.00 355.70 216.00 214.60 1113.00 16.42 25.26 25.24 7666.00 484.50 418.60 454.50 2679.00 32.46<td>nd 0.042 nd 16.4 24/45 nd 0.039 nd 16 24/45 2nd 0.032 0.638 15.5 24/45 1nd 0.028 0.6 15 24/45 1nd 0.028 0.6 15 24/45 1nd 0.030 nd 14.5 23/45 5 nd 0.030 nd 14 24/45 3 nd 0.030 nd 13.8 24/45 1 nd 0.037 nd 12 2/45 1 nd 0.037 nd 12 2/45</td><td>55.05 40.45 31.86 55.37 40.31 39.56 55.28 47.48 42.05 55.55 46.67 31.60 55.56 39.35 31.82 55.60 39.35 31.82 55.60 39.40 41.88 55.60 39.40 30.48 55.58 38.96 30.00 55.14 37.68 45.20</td></td>	3511.00 3619.00 3.1% 3480.00 3608.00 3.7% 375.75% Recovery 3505.00 3629.00 3.5% x75.75% Recovery 3511.00 8072.00 129.9% x75.85% Recovery 3511.00 13960.00 297.3% 14.9 gfd flux 80-80% Recovery 3522.00 3689.00 4.7% x 80-80% Recovery 3550.00 3714.00 4.6% x 75-90% Recovery 3550.00 374.00 4.6% x 75-90% Recovery 3550.00 3550.00 546.2% 3540.00 3717.00 5.0% 3542.00 3540.00 3714.00 6.8%	3573.00 176.30 104.70 101.30 435.20 9064.00 16.63 12.76 3533.00 183.80 107.70 104.10 469.70 9186.00 16.85 12.76 3536.00 185.20 107.90 104.30 477.80 9274.00 16.95 12.66 3536.00 158.80 100.80 97.89 343.40 8097.00 14.20 11.02 4389.00 226.30 144.70 143.70 508.40 10.77 17.81 17.84 5321.00 333.40 205.70 204.70 854.80 14.84 22.99 23.11 3542.00 189.00 110.80 106.90 527.50 9769.00 17.09 12.66 3569.00 194.00 113.20 109.60 540.60 9831.00 17.20 12.72 4607.00 355.70 216.00 214.60 1113.00 16.42 25.26 25.24 7666.00 484.50 418.60 454.50 2679.00 32.46 <td>nd 0.042 nd 16.4 24/45 nd 0.039 nd 16 24/45 2nd 0.032 0.638 15.5 24/45 1nd 0.028 0.6 15 24/45 1nd 0.028 0.6 15 24/45 1nd 0.030 nd 14.5 23/45 5 nd 0.030 nd 14 24/45 3 nd 0.030 nd 13.8 24/45 1 nd 0.037 nd 12 2/45 1 nd 0.037 nd 12 2/45</td> <td>55.05 40.45 31.86 55.37 40.31 39.56 55.28 47.48 42.05 55.55 46.67 31.60 55.56 39.35 31.82 55.60 39.35 31.82 55.60 39.40 41.88 55.60 39.40 30.48 55.58 38.96 30.00 55.14 37.68 45.20</td>	nd 0.042 nd 16.4 24/45 nd 0.039 nd 16 24/45 2nd 0.032 0.638 15.5 24/45 1nd 0.028 0.6 15 24/45 1nd 0.028 0.6 15 24/45 1nd 0.030 nd 14.5 23/45 5 nd 0.030 nd 14 24/45 3 nd 0.030 nd 13.8 24/45 1 nd 0.037 nd 12 2/45 1 nd 0.037 nd 12 2/45	55.05 40.45 31.86 55.37 40.31 39.56 55.28 47.48 42.05 55.55 46.67 31.60 55.56 39.35 31.82 55.60 39.35 31.82 55.60 39.40 41.88 55.60 39.40 30.48 55.58 38.96 30.00 55.14 37.68 45.20
08/21/10 19:25 14969.95 7.53 6.68 08/21/10 19:00 14995.54 7.40 6.66 Optimized Isobaric Energy Recovery Demonstration - Hydranaut 08/24/10 17:16 15031.98 7.47 6.59 Optimized Isobaric Energy Recovery Demonstration - Hydranaut 08/25/10 12:26 15051.15 7.77 6.56 Optimized Isobaric Energy Recovery Demonstration - Hydranaut 08/26/10 12:16 15073.50 7.72 6.60 Optimized Isobaric Energy Recovery Demonstration - Hydranaut 08/26/10 12:15 15073.50 7.72 6.60 Optimized Isobaric Energy Recovery Demonstration - Hydranaut 08/26/10 12:14 15082.99 7.60 6.62 Optimized Isobaric Energy Recovery Demonstration - Hydranaut 08/26/10 12:12 15108.11 7.72 6.66 Optimized Isobaric Energy Recovery Demonstration - Hydranaut 08/29/10 12:40 15132.58 7.73 6.66 Optimized Isobaric Energy Recovery Demonstration - Hydranaut 08/29/10 13:16 15159.30 7.49 6.68 Optimized Isobaric	.65 4489 4606 4509 277.7 .67 4464 4581 4489 279.8 .64 4471 4613 4505 240.6 .64 4471 4613 4505 240.6 .64 4471 4613 4505 240.6 .63 4478 9531 5487 337.4 .63 4478 9531 5487 337.4 cs ESPA 1 Membranes	165.6 160.3 680.4 10.7 18.13 14 165.9 160.6 691.9 10.8 18.24 14 II4.9 gr 155.4 150.9 503.7 9571 15.66 12 II4.9 gr 218.8 217.3 732.4 12.32 19.01 19 II.2 308.5 307.1 1205 16.3 23.62 23 308.5 307.1 1205 16.3 23.62 23 BASEI 169.9 164.4 759.4 11.3 18.41 14 II.33 18.44 14.9 gr 2 173.5 168.3 778.3 11.36 18.46 1 14.9 gr 2 173.5 168.3 778.3 11.36 18.46 1 14.9 gr 2 323.2 321.2 154.2 17.76 25.65<	3511.00 3619.00 3.1% 3480.00 3608.00 3.7% 3480.00 3608.00 3.7% 3550.00 3629.00 3.5% x 75-89% Recovery 3505.00 3629.00 3.5% x 75-80% Recovery 3511.00 8072.00 129.9% x 75-86% Recovery 3511.00 3960.00 297.3% 3511.00 3960.00 297.3% 352.00 3520.00 3714.00 4.6% x x 80-88% Recovery 3550.00 3714.00 4.6% x 75-9% Recovery 3542.00 3784.00 6.8% 2450.00 3717.00 5.0% 5.342.00 3542.00 3784.00 6.8% 14.9 gfd flux 80-80% Recovery 3545.00 3784.00 6.8% 14.9 gfd flux 80-80% Recovery 3542.00 3784.00 6.8% 14.9 gfd flux 80-80% Recovery 3545.00 3687.00 2.8% 3581.00 3673.00 3.4% 3541.00 3703.00 3.4% 3591.00 3745.00	3573.00 176.30 104.70 101.30 435.20 9064.00 16.63 12.76 3533.00 183.80 107.70 104.10 469.70 9186.00 16.85 12.76 3536.00 185.20 107.90 104.30 477.80 9274.00 16.95 12.60 3536.00 158.80 100.80 97.89 343.40 8097.00 14.20 11.02 4389.00 226.30 144.70 143.70 508.40 10.77 17.81 17.84 5321.00 333.40 205.70 204.70 854.80 14.84 22.99 23.11 3542.00 189.00 110.80 106.90 527.50 9769.00 17.09 12.62 3569.00 194.00 113.20 109.60 540.60 9831.00 17.20 12.73 4607.00 355.70 216.00 214.60 111.30 16.42 25.26 25.24 3556.00 199.60 110.90 107.10 852.60 11.47	nd 0.042 nd 16.4 24/45 nd 0.039 nd 16 24/45 2nd 0.032 0.638 15.5 24/45 1nd 0.028 0.6 15 24/45 1nd 0.030 nd 14.5 23/45 1nd 0.030 nd 14 24/45 3nd 0.030 nd 13.8 [24/45 1nd 0.030 nd 13.8 [24/45 1nd 0.030 nd 12.3 [23/45 1nd 0.037 nd 12.3 [24/45 1nd 0.037 nd 12.2 [24/45 1nd 0.039 nd 12.2 [24/45 1nd 0.030 nd 12 [24/45 1nd 0.030 nd 12 [24/45	55.05 40.45 31.86 55.37 40.31 39.56 55.28 47.48 42.05 55.55 46.67 31.60 55.55 46.67 31.60 55.56 39.35 31.82 55.60 39.35 31.82 55.61 39.40 41.88 55.63 39.40 30.48 55.51.4 37.68 45.20 55.52 41.45 49.47 55.54 41.51 48.89 55.37 42.01 49.24
08/21/10 19:25 14969.95 7.53 6.68 08/21/10 19:00 14995.54 7.40 6.66 Optimized Isobaric Energy Recovery Demonstration - Hydranaut 08/24/10 17:16 1503.198 7.47 6.59 Optimized Isobaric Energy Recovery Demonstration - Hydranaut 08/24/10 12:26 15051.15 7.77 6.56 Optimized Isobaric Energy Recovery Demonstration - Hydranaut 08/26/10 12:16 15073.50 7.72 6.60 Optimized Isobaric Energy Recovery Demonstration - Hydranaut 08/26/10 12:14 1508.11 7.52 6.58 Optimized Isobaric Energy Recovery Demonstration - Hydranaut 08/28/10 12:12 15108.11 7.52 6.58 Optimized Isobaric Energy Recovery Demonstration - Hydranaut 08/29/10 12:40 1512.58 7.73 6.66 Optimized Isobaric Energy Recovery Demonstration - Hydranaut 08/29/10 12:40 1512.58 7.73 6.66 Optimized Isobaric Energy Recovery Demonstration - Hydranaut 09/03/10 13:05 1518.312 7.53 6.53 Optimized Isobaric Ene	65 4489 4606 4509 277.7 67 4464 4581 4489 279.8 64 4471 4613 4505 240.6 65 ESPA 1 Membranes		3511.00 3619.00 3.1% 3480.00 3608.00 3.7% 357-55% Recovery 3505.00 3629.00 3.5% x75-85% Recovery 3511.00 8072.00 129.9% x75-85% Recovery 3511.00 13960.00 297.3% 14.9 gfd flux 80-80% Recovery 3522.00 3689.00 4.7% x 80-80% Recovery 3550.00 3714.00 4.6% x 75-90% Recovery 3550.00 374.00 4.6% x 75-90% Recovery 3550.00 3550.00 545.2% 3540.00 3717.00 5.0% 3542.00 3784.00 6.8% 14.9 gfd flux 80-80% Recovery 3540.00 3784.00 6.8% 14.9 gfd flux 80-80% Recovery 3542.00 3784.00 3542.00 387.00 2.8% 3581.00 387.00 2.8%	3573.00 176.30 104.70 101.30 435.20 9064.00 16.63 12.76 3533.00 183.80 107.70 104.10 469.70 9186.00 16.85 12.76 3536.00 185.20 107.90 104.30 477.80 9274.00 16.95 12.6 3536.00 158.80 100.80 97.89 343.40 8097.00 14.20 11.0 4389.00 226.30 144.70 143.70 508.40 10.77 17.81 17.84 5321.00 333.40 205.70 204.70 854.80 14.84 22.99 23.11 3542.00 189.00 110.80 106.90 527.50 9769.00 17.09 12.63 3569.00 194.00 113.20 109.60 540.60 9831.00 17.20 12.73 4607.00 355.70 216.00 214.60 1113.00 16.42 25.26 25.24 7666.00 484.50 448.60 454.50 2679.00 32.46	nd 0.042 nd 16.4 24/45 nd 0.039 nd 16 24/45 2nd 0.032 0.638 15.5 24/45 1nd 0.028 0.6 15 24/45 1nd 0.030 nd 14.5 23/45 nd 0.030 nd 14.5 23/45 3nd 0.030 nd 13.8 24/45 1nd 0.037 nd 12.2 23/45 and 0.030 nd 12.2 24/45 nd 0.030 nd 12.2 24/45	55.05 40.45 31.86 55.37 40.31 39.56 55.28 47.48 42.05 55.55 46.67 31.60 55.54 44.56 30.00 55.50 39.35 31.82 55.60 39.35 31.82 55.61 39.40 41.88 55.52 36.68 45.20 55.14 37.68 45.20 55.20 36.68 45.44 55.52 41.45 49.47 55.44 41.51 48.89
08/21/10 19:25 14969.95 7.53 6.68 08/21/10 19:00 14995.54 7.40 6.66 Optimized Isobaric Energy Recovery Demonstration - Hydranaut 08/24/10 17:16 15031.98 7.47 6.59 Optimized Isobaric Energy Recovery Demonstration - Hydranaut 08/25/10 12:26 15051.15 7.77 6.56 Optimized Isobaric Energy Recovery Demonstration - Hydranaut 08/26/10 12:16 15073.50 7.72 6.60 Optimized Isobaric Energy Recovery Demonstration - Hydranaut 08/26/10 12:15 15073.50 7.72 6.60 Optimized Isobaric Energy Recovery Demonstration - Hydranaut 08/26/10 12:14 15082.99 7.60 6.62 Optimized Isobaric Energy Recovery Demonstration - Hydranaut 08/26/10 12:12 15108.11 7.52 6.58 Optimized Isobaric Energy Recovery Demonstration - Hydranaut 08/29/10 12:40 15132.58 7.73 6.66 Optimized Isobaric Energy Recovery Demonstration - Hydranaut 08/03/10 13:16 15159.30 7.49 6.68 Optimized Isobaric	$\begin{array}{c ccccccccccccccccccccccccccccccccccc$		3511.00 3619.00 3.1% 3480.00 3608.00 3.7% 3480.00 3608.00 3.7% 3550.00 3629.00 3.5% x 75-85% Recovery 3505.00 3629.00 3.5% x 75-85% Recovery 3511.00 8072.00 129.9% x 75-86% Recovery 3511.00 3960.00 297.3% 3511.00 3960.00 297.3% 352.00 3520.00 3714.00 4.6% x x 80-85% Recovery 3550.00 3714.00 4.6% x 75-9% Recovery 3540.00 643.6% 5450.00 3540.00 3717.00 6.8% 5450.00 3744.00 6.8% x 14.9 gfd flux 80-80% Recovery 3540.00 3784.00 6.8% 3581.00 3703.00 3.4% 3581.00 3703.00 3.8% 3581.00 3723.00 3.8% 3588.00 3723.00 3.8% 3587.00 366.0% 3.5%	3573.00 176.30 104.70 101.30 435.20 9064.00 16.63 12.76 3533.00 183.80 107.70 104.10 469.70 9186.00 16.85 12.76 3536.00 185.20 107.90 104.30 477.80 9274.00 16.95 12.66 3536.00 158.80 100.80 97.89 343.40 8097.00 14.20 11.02 4389.00 226.30 144.70 143.70 508.40 10.77 17.81 17.84 5321.00 333.40 205.70 204.70 854.80 14.84 22.99 23.11 3542.00 189.00 110.80 106.90 527.50 9769.00 17.09 12.65 3569.00 194.00 113.20 109.60 540.60 9831.00 17.20 12.73 4607.00 355.70 216.00 214.60 111.30 16.42 25.26 25.24 7666.00 484.50 418.60 454.50 2679.00 32.46 <td>nd 0.042 nd 16.4 24/45 nd 0.039 nd 16 24/45 2nd 0.032 0.638 15.5 24/45 1 nd 0.028 0.6 15 24/45 1 nd 0.030 nd 14.5 23/45 1 nd 0.030 nd 14.5 23/45 1 nd 0.030 nd 14.2 24/45 1 nd 0.030 nd 12.2 24/45 1 nd 0.030 nd 12.2 23/45 1 nd 0.030 nd 12.2 24/45 1 nd 0.030 nd 12.2 24/45 1 nd 0.030 nd 11.3 2124/45 1 nd 0.030 nd 11.3 24/45 1 nd 0.030 nd 12.2 24/45 1 nd 0.030 nd 11.3 24/45 1 nd 0.040 nd 11.3 24/45 1 nd 0.040 nd 10.6 24/45 1 nd 0.040 nd 10.6 24/45 1 nd 0.032 nd 9.5 24/45 1 nd 0.032 nd 9.5 24/45</td> <td>55.05 40.45 31.86 55.37 40.31 39.56 55.28 47.48 42.05 55.55 46.67 31.60 55.55 46.67 31.60 55.56 39.35 31.82 55.60 39.35 31.82 55.61 39.40 41.88 55.60 39.40 30.48 55.51.4 37.68 45.20 55.52 41.45 49.47 55.52 41.45 49.47 55.537 42.01 49.24 55.37 42.19 49.33 55.37 42.219 49.59</td>	nd 0.042 nd 16.4 24/45 nd 0.039 nd 16 24/45 2nd 0.032 0.638 15.5 24/45 1 nd 0.028 0.6 15 24/45 1 nd 0.030 nd 14.5 23/45 1 nd 0.030 nd 14.5 23/45 1 nd 0.030 nd 14.2 24/45 1 nd 0.030 nd 12.2 24/45 1 nd 0.030 nd 12.2 23/45 1 nd 0.030 nd 12.2 24/45 1 nd 0.030 nd 12.2 24/45 1 nd 0.030 nd 11.3 2124/45 1 nd 0.030 nd 11.3 24/45 1 nd 0.030 nd 12.2 24/45 1 nd 0.030 nd 11.3 24/45 1 nd 0.040 nd 11.3 24/45 1 nd 0.040 nd 10.6 24/45 1 nd 0.040 nd 10.6 24/45 1 nd 0.032 nd 9.5 24/45 1 nd 0.032 nd 9.5 24/45	55.05 40.45 31.86 55.37 40.31 39.56 55.28 47.48 42.05 55.55 46.67 31.60 55.55 46.67 31.60 55.56 39.35 31.82 55.60 39.35 31.82 55.61 39.40 41.88 55.60 39.40 30.48 55.51.4 37.68 45.20 55.52 41.45 49.47 55.52 41.45 49.47 55.537 42.01 49.24 55.37 42.19 49.33 55.37 42.219 49.59
08/21/10 19:25 14969.95 7.53 6.68 08/22/10 19:00 14995.54 7.40 6.66 Optimized Isobaric Energy Recovery Demonstration - Hydranaut 08/24/10 17:16 1503.98 7.47 6.59 Optimized Isobaric Energy Recovery Demonstration - Hydranaut 08/24/10 12:26 15051.15 7.77 6.56 Optimized Isobaric Energy Recovery Demonstration - Hydranaut 08/26/10 12:16 15073.50 7.72 6.60 Optimized Isobaric Energy Recovery Demonstration - Hydranaut 08/26/10 12:14 1508.11 7.52 6.58 Optimized Isobaric Energy Recovery Demonstration - Hydranaut 08/28/10 12:12 15108.11 7.52 6.58 Optimized Isobaric Energy Recovery Demonstration - Hydranaut 08/29/10 12:40 1512.58 7.73 6.66 Optimized Isobaric Energy Recovery Demonstration - Hydranaut 08/29/10 12:40 1513.58 7.58 6.58 Optimized Isobaric Energy Recovery Demonstration - Hydranaut 09/03/10 13:05 1518.312 7.53 6.66 Optimized Isobaric Ener	65 4489 4606 4509 277.7 67 4464 4581 4489 279.8 64 4471 4613 4505 240.6 65 ESPA 1 Membranes		3511.00 3619.00 3.1% 3480.00 3608.00 3.7% 3480.00 3608.00 3.7% 357-55% Recovery 3505.00 3629.00 3.5% x75-85% Recovery 3511.00 8072.00 129.9% x75-85% Recovery 3511.00 13960.00 297.3% 14.9 gfd flux 80-80% Recovery 3522.00 3689.00 4.7% x 80-80% Recovery 3550.00 3714.00 4.6% x 80-85% Recovery 3545.00 3550.00 643.6% 14.9 gfd flux 80-80% Recovery 3545.00 3717.00 5.0% 3542.00 3784.00 6.8% 14.9 gfd flux 80-80% Recovery 3545.00 3703.00 3.4% 3581.00 3723.00 3.4% 3581.00 3723.00 3.4% 3.8% 3587.00 3.8% 3587.00 3766.00 3.8% 3587.00 3.8%	3573.00 176.30 104.70 101.30 435.20 9064.00 16.63 12.76 3533.00 183.80 107.70 104.10 469.70 9186.00 16.85 12.76 3536.00 185.20 107.90 104.30 477.80 9274.00 16.95 12.66 3536.00 158.80 100.80 97.89 343.40 8097.00 14.20 11.02 4389.00 226.30 144.70 143.70 508.40 10.77 17.81 17.84 5321.00 333.40 205.70 204.70 854.80 14.84 22.99 23.11 3542.00 189.00 110.80 106.90 527.50 9769.00 17.09 12.63 3569.00 194.00 113.20 109.60 540.60 9831.00 17.20 12.73 4607.00 355.70 216.00 214.60 1113.00 16.42 25.26 25.24 3556.00 199.60 110.90 107.10 852.60 11.47 <td>$\begin{array}{c c c c c c c c c c c c c c c c c c c$</td> <td>55.05 40.45 31.86 55.37 40.31 39.56 55.28 47.48 42.05 55.55 46.67 31.60 55.55 46.67 31.60 55.56 39.35 31.82 55.60 39.35 31.82 55.61 39.40 41.88 55.52 36.68 45.20 55.51 36.68 45.44 55.52 36.68 45.44 55.52 41.45 49.47 55.537 42.01 49.24 55.37 42.01 49.33 55.40 42.45 49.05</td>	$\begin{array}{c c c c c c c c c c c c c c c c c c c $	55.05 40.45 31.86 55.37 40.31 39.56 55.28 47.48 42.05 55.55 46.67 31.60 55.55 46.67 31.60 55.56 39.35 31.82 55.60 39.35 31.82 55.61 39.40 41.88 55.52 36.68 45.20 55.51 36.68 45.44 55.52 36.68 45.44 55.52 41.45 49.47 55.537 42.01 49.24 55.37 42.01 49.33 55.40 42.45 49.05
08/21/10 19:25 14969.95 7.53 6.68 08/21/10 19:00 14995.54 7.40 6.66 Optimized Isobaric Energy Recovery Demonstration - Hydranaut 08/24/10 17:16 15031.98 7.47 6.59 Optimized Isobaric Energy Recovery Demonstration - Hydranaut 08/25/10 12:26 15051.15 7.77 6.56 Optimized Isobaric Energy Recovery Demonstration - Hydranaut 08/26/10 12:16 15073.50 7.72 6.60 Optimized Isobaric Energy Recovery Demonstration - Hydranaut 08/26/10 12:15 15073.50 7.72 6.60 Optimized Isobaric Energy Recovery Demonstration - Hydranaut 08/26/10 12:12 15108.11 7.52 6.58 Optimized Isobaric Energy Recovery Demonstration - Hydranaut 08/29/10 12:12 15108.11 7.52 6.58 Optimized Isobaric Energy Recovery Demonstration - Hydranaut 08/29/10 12:40 15132.58 7.73 6.66 Optimized Isobaric Energy Recovery Demonstration - Hydranaut 09/02/10 13:16 15159.30 7.49 6.68 09/03/10	$\begin{array}{c ccccccccccccccccccccccccccccccccccc$		3511.00 3619.00 3.1% 3480.00 3608.00 3.7% 3480.00 3608.00 3.7% 3550.00 3629.00 3.5% x 75-85% Recovery 3505.00 3629.00 3.5% x 75-85% Recovery 3511.00 8072.00 129.9% x 75-85% Recovery 3511.00 3960.00 297.3% 3511.00 3960.00 297.3% 352.00 3522.00 3689.00 4.7% x 80-86% Recovery 3550.00 3714.00 4.6% x 80-85% Recovery 3554.00 13690.00 286.2% x 75-9% x 70-89% Recovery 3540.00 3784.00 6.8% 3540.00 3784.00 6.8% 3581.00 3703.00 3.8% 3581.00 3723.00 3.8% 3587.00 3687.00 4.3% 3584.00 3717.00 5.0% 3584.00 3723.00 3.8% 3584.00 3723.00 3.8% 3587.00 366.0% 3584.00 3766.00 3.	3573.00 176.30 104.70 101.30 435.20 9064.00 16.63 12.76 3533.00 183.80 107.70 104.10 469.70 9186.00 16.85 12.76 3536.00 185.20 107.90 104.30 477.80 9274.00 16.95 12.66 3536.00 158.80 100.80 97.89 343.40 8097.00 14.20 11.07 4389.00 226.30 144.70 143.70 508.40 10.77 17.81 17.84 5321.00 333.40 205.70 204.70 854.80 14.84 22.99 23.11 5356.00 194.00 113.20 109.60 540.60 9831.00 17.20 12.73 4607.00 355.70 216.00 214.60 1113.00 16.42 25.26 25.22 7666.00 484.80 418.60 454.50 2679.00 32.46 34.60 34.5 3575.00 119.60 111.60 105.00 11.20 11.20	$\begin{array}{c c c c c c c c c c c c c c c c c c c $	55.05 40.45 31.86 55.37 40.31 39.56 55.28 47.48 42.05 55.55 46.67 31.60 55.55 46.67 31.60 55.55 46.67 31.82 55.60 39.35 31.82 55.61 39.40 41.88 55.60 39.40 30.48 55.61 39.40 30.48 55.52 36.68 45.20 55.52 36.68 45.44 55.52 41.45 49.47 55.52 41.45 49.24 55.37 42.01 49.24 55.37 42.19 49.33 55.40 42.45 49.31
08/21/10 19:25 14969.95 7.53 6.68 08/21/10 19:00 14995.54 7.40 6.66 Optimized Isobaric Energy Recovery Demonstration - Hydranaut 08/24/10 17:16 1503.98 7.47 6.59 Optimized Isobaric Energy Recovery Demonstration - Hydranaut 08/24/10 12:26 15051.15 7.77 6.56 Optimized Isobaric Energy Recovery Demonstration - Hydranaut 08/26/10 12:16 15073.50 7.72 6.60 Optimized Isobaric Energy Recovery Demonstration - Hydranaut 08/26/10 12:14 1508.11 7.52 6.58 Optimized Isobaric Energy Recovery Demonstration - Hydranaut 08/28/10 12:12 15108.11 7.52 6.58 Optimized Isobaric Energy Recovery Demonstration - Hydranaut 08/29/10 12:40 1513.28 7.73 6.66 Optimized Isobaric Energy Recovery Demonstration - Hydranaut 08/29/10 12:40 1513.58 7.58 6.53 Optimized Isobaric Energy Recovery Demonstration - Hydranaut 09/02/10 13:16 15159.30 7.49 6.68 6.63 O	65 4489 4606 4509 277.7 67 4464 4581 4489 279.8 67 4464 4581 4489 279.8 68 FRPA Membranes 14471 4613 4505 240.6 64 4471 4613 4505 240.6 15487 337.4 63 4478 9531 5487 337.4 15 5487 337.4 63 4478 9531 5487 337.4 15 15 15 15 15 15 4484 15410 6556 489.2 15 14 15 15 15 15 15 15 15 15 15 15 15 15 15 15 15 15 10 10 19 10 19 10 19 10 19 10 19 10 19 10 10 10 10 10 10 10 10 10		3511.00 3619.00 3.1% 3480.00 3608.00 3.7% 3480.00 3608.00 3.7% x75-75% Recovery 3505.00 329.00 3.5% x75-85% Recovery 3511.00 8072.00 129.9% x75-86% Recovery 3511.00 8072.00 297.3% 14.9 gfd flux 80-80% Recovery 3552.00 3714.00 4.6% x80-85% Recovery 3545.00 3714.00 4.6% 3545.00 13690.00 286.2% x75-90% Recovery 3545.00 3714.00 643.6% 14.9 gfd flux 80-80% Recovery 3545.00 3714.00 5.0% 3542.00 3784.00 643.6% 14.9 gfd flux 80-80% Recovery 3545.00 3717.00 5.0% 3585.00 372.00 4.3% 3545.00 3717.00 5.0% 3585.00 3.4% 3588.00 372.00 3.8% 3584.00 3717.00 3.7% 3584.00 3717.00 3.7% 3598.00 3727.00 4.1%	3573.00 176.30 104.70 101.30 435.20 9064.00 16.63 12.76 3533.00 183.80 107.70 104.10 469.70 9186.00 16.85 12.56 3516.00 185.20 107.90 104.30 477.80 9274.00 16.95 12.66 3536.00 158.80 100.80 97.89 343.40 8097.00 14.20 11.02 4389.00 226.30 144.70 143.70 508.40 10.77 17.81 17.84 5321.00 333.40 205.70 204.70 854.80 14.84 22.99 23.11 3542.00 189.00 110.80 106.90 527.50 9769.00 17.09 12.66 3556.00 194.00 113.20 109.60 540.60 9831.00 17.20 12.77 4607.00 355.70 216.00 214.60 1113.00 16.42 25.26 25.24 3556.00 199.60 110.90 107.10 852.60 11.47 <td>nd 0.042 nd 16.4 24/45 nd 0.039 nd 16 24/45 nd 0.039 nd 16 24/45 nd 0.032 0.638 15.5 24/45 nd 0.036 nd 14.5 23/45 nd 0.030 nd 14 24/45 nd 0.030 nd 14 24/45 nd 0.030 nd 13.8 24/45 nd 0.037 nd 12.3 23/45 nd 0.037 nd 12.2 24/45 nd 0.039 nd 12.2 24/45 nd 0.030 nd 10.6 24/45 nd 0.030 nd 10.2 24/45 nd 0.040 nd 10.6 24/45 nd 0.040 nd 10.2 24/45 nd 0.041 nd 9.5 24/45<td>55.05 40.45 31.86 55.37 40.31 39.56 55.28 47.48 42.05 55.55 46.67 31.60 55.56 39.35 31.82 55.60 39.35 31.82 55.61 39.40 30.48 55.60 39.40 30.48 55.61 39.40 30.48 55.52 41.54 45.20 55.54 45.20 55.20 36.68 45.44 55.52 41.45 49.47 55.37 42.01 49.24 55.37 42.19 49.33 55.37 42.19 49.33 55.37 42.24 49.59 55.37 42.24 49.51 55.33 41.66 51.31 55.44 42.45 49.31 55.53 41.66 51.31 55.53 41.66 51.31</td></td>	nd 0.042 nd 16.4 24/45 nd 0.039 nd 16 24/45 nd 0.039 nd 16 24/45 nd 0.032 0.638 15.5 24/45 nd 0.036 nd 14.5 23/45 nd 0.030 nd 14 24/45 nd 0.030 nd 14 24/45 nd 0.030 nd 13.8 24/45 nd 0.037 nd 12.3 23/45 nd 0.037 nd 12.2 24/45 nd 0.039 nd 12.2 24/45 nd 0.030 nd 10.6 24/45 nd 0.030 nd 10.2 24/45 nd 0.040 nd 10.6 24/45 nd 0.040 nd 10.2 24/45 nd 0.041 nd 9.5 24/45 <td>55.05 40.45 31.86 55.37 40.31 39.56 55.28 47.48 42.05 55.55 46.67 31.60 55.56 39.35 31.82 55.60 39.35 31.82 55.61 39.40 30.48 55.60 39.40 30.48 55.61 39.40 30.48 55.52 41.54 45.20 55.54 45.20 55.20 36.68 45.44 55.52 41.45 49.47 55.37 42.01 49.24 55.37 42.19 49.33 55.37 42.19 49.33 55.37 42.24 49.59 55.37 42.24 49.51 55.33 41.66 51.31 55.44 42.45 49.31 55.53 41.66 51.31 55.53 41.66 51.31</td>	55.05 40.45 31.86 55.37 40.31 39.56 55.28 47.48 42.05 55.55 46.67 31.60 55.56 39.35 31.82 55.60 39.35 31.82 55.61 39.40 30.48 55.60 39.40 30.48 55.61 39.40 30.48 55.52 41.54 45.20 55.54 45.20 55.20 36.68 45.44 55.52 41.45 49.47 55.37 42.01 49.24 55.37 42.19 49.33 55.37 42.19 49.33 55.37 42.24 49.59 55.37 42.24 49.51 55.33 41.66 51.31 55.44 42.45 49.31 55.53 41.66 51.31 55.53 41.66 51.31
08/21/10 19:25 14969.95 7.53 6.68 08/22/10 19:00 14993.54 7.40 6.66 Optimized Isobaric Energy Recovery Demonstration - Hydranaut 08/24/10 17:16 15031.98 7.47 6.59 Optimized Isobaric Energy Recovery Demonstration - Hydranaut 08/25/10 12:26 15051.15 7.77 6.56 Optimized Isobaric Energy Recovery Demonstration - Hydranaut 08/26/10 12:16 15073.50 7.72 6.60 Optimized Isobaric Energy Recovery Demonstration - Hydranaut 08/26/10 12:15 15073.50 7.72 6.60 Optimized Isobaric Energy Recovery Demonstration - Hydranaut 08/26/10 12:12 15108.11 7.52 6.58 Optimized Isobaric Energy Recovery Demonstration - Hydranaut 08/29/10 12:12 15108.11 7.52 6.58 Optimized Isobaric Energy Recovery Demonstration - Hydranaut 08/29/10 12:40 15132.58 7.73 6.66 Optimized Isobaric Energy Recovery Demonstration - Hydranaut 09/02/10 13:16 15159.30 7.49 6.68 09/03/10	65 4489 4606 4509 277.7 67 4464 4581 4489 279.8 67 4464 4811 4489 279.8 68 4471 4613 4505 240.6 68 4471 4613 4505 240.6 68 5487 337.4 568 337.4 68 5487 337.4 568 489.2 68 4488 4685 4512 284.8 68 4521 4546 292 28 66 4523 15160 5645 521.2 67 4536 2670 9114 7019 68 4553 300 54872 270.8 69 4561 4702 4553 300 64 452 4725 4533 300 548 4565 4702 4588 267.3 67 4561 4702 4588 267.3		3511.00 3619.00 3.1% 3480.00 3608.00 3.7% 3480.00 3608.00 3.7% 3505.00 3629.00 3.5% x75.75% Recovery 3505.00 3629.00 3.5% x75.85% Recovery 3511.00 8072.00 129.9% x75.85% Recovery 3511.00 3960.00 297.3% 14.9 gfd flux 80-80% Recovery 3522.00 3689.00 4.7% x 80-80% Recovery 3550.00 3714.00 4.6% x 80-83% Recovery 3555.00 286.2% 3555.00 354.00 3784.00 6.8% 5342.00 3581.00 3703.00 3.8% 3588.00 3723.00 3584.00 3723.00 3.8% 3587.00 3.7% 3588.00 3727.00 4.3% 3588.00 3727.00 3580.00 3727.00 4.2% x 3577.00 3580.00 3727.00 4.2% x 3577.00 3577.00 15380.00 30.0.0% 3257.0	3573.00 176.30 104.70 101.30 435.20 9064.00 16.63 12.76 3533.00 183.80 107.70 104.10 469.70 9186.00 16.85 12.76 3536.00 185.20 107.90 104.30 477.80 9274.00 16.95 12.6 3536.00 158.80 100.80 97.89 343.40 8097.00 14.20 11.0 4389.00 226.30 144.70 143.70 508.40 10.77 17.81 17.84 5321.00 333.40 205.70 204.70 854.80 14.84 22.99 23.1 3542.00 189.00 110.30 106.90 527.50 9769.00 17.09 12.65 3569.00 194.00 113.20 109.60 540.60 9831.00 17.20 12.75 4607.00 355.70 216.00 214.60 111.3.00 16.42 25.26 25.22 7666.00 484 80 418.60 454.50 2679.00 32.46	nd 0.042 nd 16.4 24/45 nd 0.039 nd 16 24/45 nd 0.039 nd 16 24/45 nd 0.032 0.638 15.5 24/45 nd 0.028 0.6 15 24/45 nd 0.030 nd 14.5 23/45 nd 0.030 nd 14.5 23/45 nd 0.030 nd 13.8 24/45 nd 0.030 nd 13.2 23/45 nd 0.037 nd 12.3 29/45 nd 0.030 nd 12.2 24/45 nd 0.030 nd 11.3 24/45 nd 0.030 nd 11.2 24/45 nd 0.030 nd 10.6 24/45 nd 0.040 nd 10.8 24/45 nd 0.040 nd 17.8 24/45 nd 0.040 nd 17.8 24/45 nd 0.040 nd	55.05 40.45 31.86 55.37 40.31 39.56 55.28 47.48 42.05 55.55 46.67 31.60 55.56 39.30 30.86 55.56 39.35 31.82 55.60 39.35 31.82 55.60 39.40 41.88 55.60 39.40 30.48 55.60 39.40 30.48 55.51 37.68 45.20 55.52 41.45 49.47 55.52 41.45 49.47 55.537 42.01 49.24 55.37 42.01 49.33 55.53 42.45 49.39 55.54 41.45 49.47 55.537 42.21 40.59 55.54 42.45 49.31 55.55 41.45 49.05 55.58 41.89 51.31 55.58 41.89 51.34 55.55 44.36 51.34 <
08/21/10 19:25 14969.95 7.53 6.68 08/22/10 19:00 14995.54 7.40 6.66 Optimized Isobaric Energy Recovery Demonstration - Hydranaut 08/24/10 17:16 15031.98 7.47 6.59 Optimized Isobaric Energy Recovery Demonstration - Hydranaut 08/25/10 12:26 15051.15 7.77 6.56 Optimized Isobaric Energy Recovery Demonstration - Hydranaut 08/26/10 12:16 15073.50 7.72 6.60 Optimized Isobaric Energy Recovery Demonstration - Hydranaut 08/26/10 12:14 1508.11 7.52 6.58 Optimized Isobaric Energy Recovery Demonstration - Hydranaut 08/28/10 12:12 15108.11 7.52 6.58 Optimized Isobaric Energy Recovery Demonstration - Hydranaut 08/29/10 12:40 15132.58 7.73 6.66 Optimized Isobaric Energy Recovery Demonstration - Hydranaut 08/29/10 13:16 15159.30 7.49 6.68 Optimized Isobaric Energy Recovery Demonstration - Hydranaut 09/03/10 13:05 15183.12 7.58 6.53 Optimized Isobaric E	65 4489 4606 4509 277.7 67 4464 4581 4489 279.8 67 4464 4581 4489 279.8 68 FRPA Membranes 37.4 279.8 64 4471 4613 4505 240.6 68 5487 337.4 5656 489.2 cs ESPA 1 Membranes 656 489.2 28.8 4582 cs ESPA 1 Membranes 66 4885 4512 284.8 cs ESPA 1 Membranes 66 4525 471.5 4546 292 cs ESPA 1 Membranes 56 4523 15160 5645 521.2 cs ESPA 1 Membranes 56 4536 200.7 9114 7019 cs ESPA 1 Membranes 56 4535 300 64 4514 4795 4535 300 c4 4542 477.2 4535 300 64 4565 4702 4588 267.3 c6 45		3511.00 3619.00 3.1% 3480.00 3608.00 3.7% 3480.00 3608.00 3.7% x75-75% Recovery 3505.00 329.00 3.5% x75-85% Recovery 3511.00 8072.00 129.9% x75-86% Recovery 3511.00 8072.00 297.3% 14.9 gfd flux 80-80% Recovery 3552.00 3714.00 4.6% x80-85% Recovery 3554.00 3690.00 286.2% x75-80% Recovery 3554.00 3714.00 4.6% x80-85% Recovery 3555.00 286.2% x75-90% Recovery 3554.00 3717.00 5.0% 6.8% 14.9 gfd flux 80-80% Recovery 3580.00 372.00 4.3% 3585.00 3687.00 2.8% 3588.00 372.00 4.3% 3588.00 372.00 3.8% 3588.00 372.00 4.1% 3588.00 3727.00 4.1% 3577.00 3580.00 377.00 4.2% x75-85% Recovery 2 Motnth Den 3577.00	3573.00 176.30 104.70 101.30 435.20 9064.00 16.63 12.76 3533.00 183.80 107.70 104.10 469.70 9186.00 16.85 12.57 3516.00 185.20 107.90 104.30 477.80 9274.00 16.95 12.66 3536.00 158.80 100.80 97.89 343.40 8097.00 14.20 11.02 4389.00 226.30 144.70 143.70 508.40 10.77 17.81 17.84 5321.00 333.40 205.70 204.70 854.80 14.84 22.99 23.11 3542.00 189.00 110.80 106.90 527.50 9769.00 17.09 12.66 3569.00 194.00 113.20 109.60 540.60 9831.00 17.20 12.73 4607.00 355.70 216.00 214.60 1113.00 16.42 25.26 25.24 7666.00 484.50 418.60 454.50 2679.00 32.46 <td>nd 0.042 nd 16.4 24/45 nd 0.039 nd 16 24/45 nd 0.039 nd 16 24/45 nd 0.032 0.638 15.5 24/45 nd 0.036 nd 14.5 23/45 nd 0.030 nd 14 24/45 nd 0.030 nd 14 24/45 nd 0.030 nd 13.8 24/45 nd 0.037 nd 12.3 29/45 nd 0.037 nd 12.2 24/45 nd 0.030 nd 12.2 24/45 nd 0.030 nd 12 24/45 nd 0.040 nd 10.6 24/45 nd 0.040 nd 10.6 24/45 nd 0.040 nd 10 24/45 nd 0.040 nd 10 24/45 nd 0.041 nd 19 24/45 nd 0.042 nd 8.5 24/45</td> <td>55.05 40.45 31.86 55.37 40.31 39.56 55.28 47.48 42.05 55.55 46.67 31.60 55.56 39.35 31.82 55.60 39.35 31.82 55.60 39.35 31.82 55.60 39.40 30.48 55.60 39.40 30.48 55.51 39.40 30.48 55.52 41.45 49.47 55.52 41.45 49.47 55.52 41.45 49.47 55.37 42.01 49.24 55.37 42.19 49.33 55.37 42.19 49.33 55.37 42.24 49.59 55.37 42.24 49.59 55.53 41.66 51.31 55.54 42.45 49.31 55.55 44.36 43.68 55.55 44.36 43.68 55.53 44.36 43.68 <td< td=""></td<></td>	nd 0.042 nd 16.4 24/45 nd 0.039 nd 16 24/45 nd 0.039 nd 16 24/45 nd 0.032 0.638 15.5 24/45 nd 0.036 nd 14.5 23/45 nd 0.030 nd 14 24/45 nd 0.030 nd 14 24/45 nd 0.030 nd 13.8 24/45 nd 0.037 nd 12.3 29/45 nd 0.037 nd 12.2 24/45 nd 0.030 nd 12.2 24/45 nd 0.030 nd 12 24/45 nd 0.040 nd 10.6 24/45 nd 0.040 nd 10.6 24/45 nd 0.040 nd 10 24/45 nd 0.040 nd 10 24/45 nd 0.041 nd 19 24/45 nd 0.042 nd 8.5 24/45	55.05 40.45 31.86 55.37 40.31 39.56 55.28 47.48 42.05 55.55 46.67 31.60 55.56 39.35 31.82 55.60 39.35 31.82 55.60 39.35 31.82 55.60 39.40 30.48 55.60 39.40 30.48 55.51 39.40 30.48 55.52 41.45 49.47 55.52 41.45 49.47 55.52 41.45 49.47 55.37 42.01 49.24 55.37 42.19 49.33 55.37 42.19 49.33 55.37 42.24 49.59 55.37 42.24 49.59 55.53 41.66 51.31 55.54 42.45 49.31 55.55 44.36 43.68 55.55 44.36 43.68 55.53 44.36 43.68 <td< td=""></td<>
08/21/10 19:25 14969.95 7.53 6.68 08/22/10 19:00 14993.54 7.40 6.66 Optimized Isobaric Energy Recovery Demonstration - Hydranaut 08/24/10 17:16 15031.98 7.47 6.59 Optimized Isobaric Energy Recovery Demonstration - Hydranaut 08/25/10 12:26 15051.15 7.77 6.56 Optimized Isobaric Energy Recovery Demonstration - Hydranaut 08/26/10 12:16 15073.50 7.72 6.60 Optimized Isobaric Energy Recovery Demonstration - Hydranaut 08/26/10 12:14 15082.99 7.60 6.62 Optimized Isobaric Energy Recovery Demonstration - Hydranaut 08/26/10 12:12 15108.11 7.52 6.58 Optimized Isobaric Energy Recovery Demonstration - Hydranaut 08/29/10 12:12 15108.11 7.52 6.58 Optimized Isobaric Energy Recovery Demonstration - Hydranaut 08/29/10 12:40 15132.58 7.73 6.66 Optimized Isobaric Energy Recovery Demonstration - Hydranaut 09/02/10 13:16 15159.30 7.49 6.68 09/03/10	65 4489 4606 4509 277.7 67 4464 4581 4489 279.8 64 4471 4613 4505 240.6 65 ESPA 1 Membranes		3511.00 3619.00 3.1% 3480.00 3608.00 3.7% 3480.00 3608.00 3.7% 3555.00 3629.00 3.5% x75.75% Recovery 3505.00 329.00 3511.00 8072.00 129.9% x75.85% Recovery 3511.00 3960.00 27.3% Recovery 3511.00 3511.00 3960.00 27.3% 14.9 gfd flux 80-80% Recovery 3522.00 3689.00 3550.00 3714.00 4.6% x 80-83% Recovery 3550.00 286.2% x75-90% Recovery 3540.00 3784.00 6.8% 14.9 gfd flux 80-80% Recovery 3542.00 3784.00 6.8% 3581.00 3703.00 3.4% 3588.00 372.00 4.3% 3584.00 3717.00 5.0% 3587.00 3766.00 5.0% 3584.00 3727.00 4.3% 3588.00 3727.00 4.2% x75-85% Recovery 200 3580.00 320.5% 3557.00 <td>3573.00 176.30 104.70 101.30 435.20 9064.00 16.63 12.76 3533.00 183.80 107.70 104.10 469.70 9186.00 16.85 12.57 3516.00 185.20 107.90 104.30 477.80 9274.00 16.95 12.6 3536.00 158.80 100.80 97.89 343.40 8097.00 14.20 11.0 4389.00 226.30 144.70 143.70 508.40 10.77 17.81 17.84 5321.00 333.40 205.70 204.70 854.80 14.84 22.99 23.1 3542.00 189.00 110.80 106.90 527.50 9769.00 17.09 12.63 3569.00 194.00 113.20 109.60 540.60 9831.00 17.20 12.73 4607.00 355.70 216.00 214.60 111.3.01 16.42 25.26 25.22 7666.00 484 50 418.60 454.50 2679.00 82.46</td> <td>nd 0.042 nd 16.4 24/45 nd 0.039 nd 16 24/45 nd 0.039 nd 16 24/45 nd 0.032 0.638 15.5 24/45 nd 0.032 0.638 15.5 24/45 nd 0.036 nd 14.5 23/45 nd 0.030 nd 14 24/45 nd 0.030 nd 13.8 24/45 nd 0.030 nd 13.8 24/45 nd 0.030 nd 12.2 23/45 nd 0.037 nd 12.3 29/45 nd 0.030 nd 12.2 24/45 nd 0.030 nd 11.3 24/45 nd 0.030 nd 11.3 24/45 nd 0.040 nd 10.6 24/45 nd 0.040 nd 10.6 24/45 nd 0.040 nd 10.6 24/45 nd 0.040 nd 17.8 24/45 nd 0.040 nd 17.8 24/45 nd 0.040 nd 17.3 24/45 nd 0.040 nd 17.3 24/45 nd 0.040 nd</td> <td>55.05 40.45 31.86 55.37 40.31 39.56 55.28 47.48 42.05 55.55 46.67 31.60 55.56 39.35 31.82 55.60 39.35 31.82 55.61 39.40 41.88 55.60 39.40 30.48 55.61 39.40 30.48 55.52 41.45 49.01 55.52 41.45 49.47 55.537 42.01 49.24 55.37 42.01 49.24 55.37 42.19 49.33 55.53 41.45 49.05 55.37 42.21 49.59 55.54 41.45 49.05 55.53 41.66 51.31 55.54 41.85 49.31 55.55 44.36 43.68 55.55 44.36 43.68 55.55 44.36 43.68 55.57 44.30 43.19 <t< td=""></t<></td>	3573.00 176.30 104.70 101.30 435.20 9064.00 16.63 12.76 3533.00 183.80 107.70 104.10 469.70 9186.00 16.85 12.57 3516.00 185.20 107.90 104.30 477.80 9274.00 16.95 12.6 3536.00 158.80 100.80 97.89 343.40 8097.00 14.20 11.0 4389.00 226.30 144.70 143.70 508.40 10.77 17.81 17.84 5321.00 333.40 205.70 204.70 854.80 14.84 22.99 23.1 3542.00 189.00 110.80 106.90 527.50 9769.00 17.09 12.63 3569.00 194.00 113.20 109.60 540.60 9831.00 17.20 12.73 4607.00 355.70 216.00 214.60 111.3.01 16.42 25.26 25.22 7666.00 484 50 418.60 454.50 2679.00 82.46	nd 0.042 nd 16.4 24/45 nd 0.039 nd 16 24/45 nd 0.039 nd 16 24/45 nd 0.032 0.638 15.5 24/45 nd 0.032 0.638 15.5 24/45 nd 0.036 nd 14.5 23/45 nd 0.030 nd 14 24/45 nd 0.030 nd 13.8 24/45 nd 0.030 nd 13.8 24/45 nd 0.030 nd 12.2 23/45 nd 0.037 nd 12.3 29/45 nd 0.030 nd 12.2 24/45 nd 0.030 nd 11.3 24/45 nd 0.030 nd 11.3 24/45 nd 0.040 nd 10.6 24/45 nd 0.040 nd 10.6 24/45 nd 0.040 nd 10.6 24/45 nd 0.040 nd 17.8 24/45 nd 0.040 nd 17.8 24/45 nd 0.040 nd 17.3 24/45 nd 0.040 nd 17.3 24/45 nd 0.040 nd	55.05 40.45 31.86 55.37 40.31 39.56 55.28 47.48 42.05 55.55 46.67 31.60 55.56 39.35 31.82 55.60 39.35 31.82 55.61 39.40 41.88 55.60 39.40 30.48 55.61 39.40 30.48 55.52 41.45 49.01 55.52 41.45 49.47 55.537 42.01 49.24 55.37 42.01 49.24 55.37 42.19 49.33 55.53 41.45 49.05 55.37 42.21 49.59 55.54 41.45 49.05 55.53 41.66 51.31 55.54 41.85 49.31 55.55 44.36 43.68 55.55 44.36 43.68 55.55 44.36 43.68 55.57 44.30 43.19 <t< td=""></t<>
08/21/10 19:25 14969.95 7.53 6.68 08/22/10 19:00 14995.54 7.40 6.66 Optimized Isobaric Energy Recovery Demonstration - Hydranaut 08/24/10 17:16 15031.98 7.47 6.59 Optimized Isobaric Energy Recovery Demonstration - Hydranaut 08/25/10 12:26 15051.15 7.77 6.66 Optimized Isobaric Energy Recovery Demonstration - Hydranaut 08/26/10 12:16 15073.50 7.72 6.60 Optimized Isobaric Energy Recovery Demonstration - Hydranaut 08/26/10 12:14 1508.11 7.52 6.58 Optimized Isobaric Energy Recovery Demonstration - Hydranaut 08/28/10 12:12 15108.11 7.52 6.58 Optimized Isobaric Energy Recovery Demonstration - Hydranaut 08/29/10 12:40 15132.58 7.73 6.66 Optimized Isobaric Energy Recovery Demonstration - Hydranaut 09/03/10 13:05 15183.12 7.53 6.53 Optimized Isobaric Energy Recovery Demonstration - Hydranaut 09/03/10 13:05 15183.12 7.53 6.54 Optimized Isobaric E	65 4489 4606 4509 277.7 67 4464 4581 4489 279.8 67 4464 4581 4489 279.8 68 FRPA Membranes 337.4 5487 337.4 63 4471 4613 4505 240.6 63 4471 4613 4505 240.6 63 4478 9531 5487 337.4 63 4478 9531 5487 337.4 64 4484 15410 6556 489.2 cs ESPA 1 Membranes 66 4825 4512 28.48 cs ESPA 1 Membranes 56 4523 15160 5645 521.2 cs ESPA 1 Membranes 56 4520 4725 4535 300 64 4514 4754 4553 300 65 4562 4682 4572 270.8 66 4562 4682 4572 261.3 67 <td></td> <td>3511.00 3619.00 3.1% 3480.00 3608.00 3.7% 3480.00 3608.00 3.7% x75-75% Recovery 3505.00 3.2% 3551.00 8072.00 129.9% x75-85% Recovery 3511.00 8072.00 297.3% 14.9 gfd flux 80-80% Recovery 3552.00 3714.00 4.6% x 80-80% Recovery 3555.00 3714.00 4.6% x 80-85% Recovery 3545.00 3714.00 6.43.6% 3557.00 3669.00 286.2% x 75-90% Recovery 3554.00 3717.00 5.0% 5.0% 3545.00 3784.00 6.8% 5.0% 3581.00 3703.00 3.4% 3588.00 372.00 4.3% 3584.00 3727.00 4.1% 3584.00 3727.00 4.6% 3589.00 3730.00 3.0% 3587.00 3580.00 3227.00 4.2% x 75-85% Recovery 2860.00 3272.00 4.2% 3577.00 5380.00 <t< td=""><td>3573.00 176.30 104.70 101.30 435.20 9064.00 16.63 12.76 353.00 183.80 107.70 104.10 469.70 9186.00 16.85 12.56 3516.00 185.20 107.90 104.30 477.80 9274.00 16.95 12.66 3536.00 158.80 100.80 97.89 343.40 8097.00 14.20 11.02 4389.00 226.30 144.70 143.70 508.40 10.77 17.81 17.84 5321.00 333.40 205.70 204.70 854.80 14.84 22.99 23.11 3542.00 189.00 110.80 106.90 527.50 9769.00 17.09 12.66 3569.00 194.00 113.20 109.60 540.60 9831.00 17.20 12.77 4607.00 355.70 216.00 214.60 1113.00 16.42 25.26 25.24 3556.00 199.60 110.90 107.10 852.60 11.47</td><td>nd 0.042 nd 16.4 24/45 nd 0.039 nd 16 24/45 nd 0.039 nd 16 24/45 nd 0.032 0.638 15.5 24/45 nd 0.032 0.6 15 24/45 nd 0.036 nd 14.5 23/45 nd 0.030 nd 14 24/45 ad 0.030 nd 13.8 24/45 nd 0.037 nd 12.3 29/45 nd 0.037 nd 12.2 24/45 nd 0.030 nd 12.2 24/45 nd 0.030 nd 12.2 4/45 nd 0.037 nd 12.2 4/45 nd 0.030 nd 12 24/45 nd 0.032 nd 12 24/45 nd 0.040 nd 10.6 24/45 nd 0.040 nd 10.6 24/45 nd 0.040 nd 10.2 24/45 nd 0.040 nd 10.2 24/45 nd 0.040 nd 10.2 24/45 nd 0.040 nd 17.3 24/45 nd 0.040 nd</td><td>55.05 40.45 31.86 55.37 40.31 39.56 55.28 47.48 42.05 55.55 46.67 31.60 55.56 39.35 31.82 55.60 39.35 31.82 55.60 39.35 31.82 55.61 39.40 41.88 55.52 41.45 49.47 55.52 36.68 45.44 55.52 34.68 45.44 55.52 41.45 49.47 55.37 42.01 49.33 55.37 42.21 49.59 55.37 42.24 49.59 55.37 42.24 49.59 55.37 42.24 49.59 55.37 42.24 49.59 55.58 41.86 51.46 55.55 44.36 51.46 55.57 44.36 43.68 55.57 44.36 43.68 55.57 44.36 43.68 <td< td=""></td<></td></t<></td>		3511.00 3619.00 3.1% 3480.00 3608.00 3.7% 3480.00 3608.00 3.7% x75-75% Recovery 3505.00 3.2% 3551.00 8072.00 129.9% x75-85% Recovery 3511.00 8072.00 297.3% 14.9 gfd flux 80-80% Recovery 3552.00 3714.00 4.6% x 80-80% Recovery 3555.00 3714.00 4.6% x 80-85% Recovery 3545.00 3714.00 6.43.6% 3557.00 3669.00 286.2% x 75-90% Recovery 3554.00 3717.00 5.0% 5.0% 3545.00 3784.00 6.8% 5.0% 3581.00 3703.00 3.4% 3588.00 372.00 4.3% 3584.00 3727.00 4.1% 3584.00 3727.00 4.6% 3589.00 3730.00 3.0% 3587.00 3580.00 3227.00 4.2% x 75-85% Recovery 2860.00 3272.00 4.2% 3577.00 5380.00 <t< td=""><td>3573.00 176.30 104.70 101.30 435.20 9064.00 16.63 12.76 353.00 183.80 107.70 104.10 469.70 9186.00 16.85 12.56 3516.00 185.20 107.90 104.30 477.80 9274.00 16.95 12.66 3536.00 158.80 100.80 97.89 343.40 8097.00 14.20 11.02 4389.00 226.30 144.70 143.70 508.40 10.77 17.81 17.84 5321.00 333.40 205.70 204.70 854.80 14.84 22.99 23.11 3542.00 189.00 110.80 106.90 527.50 9769.00 17.09 12.66 3569.00 194.00 113.20 109.60 540.60 9831.00 17.20 12.77 4607.00 355.70 216.00 214.60 1113.00 16.42 25.26 25.24 3556.00 199.60 110.90 107.10 852.60 11.47</td><td>nd 0.042 nd 16.4 24/45 nd 0.039 nd 16 24/45 nd 0.039 nd 16 24/45 nd 0.032 0.638 15.5 24/45 nd 0.032 0.6 15 24/45 nd 0.036 nd 14.5 23/45 nd 0.030 nd 14 24/45 ad 0.030 nd 13.8 24/45 nd 0.037 nd 12.3 29/45 nd 0.037 nd 12.2 24/45 nd 0.030 nd 12.2 24/45 nd 0.030 nd 12.2 4/45 nd 0.037 nd 12.2 4/45 nd 0.030 nd 12 24/45 nd 0.032 nd 12 24/45 nd 0.040 nd 10.6 24/45 nd 0.040 nd 10.6 24/45 nd 0.040 nd 10.2 24/45 nd 0.040 nd 10.2 24/45 nd 0.040 nd 10.2 24/45 nd 0.040 nd 17.3 24/45 nd 0.040 nd</td><td>55.05 40.45 31.86 55.37 40.31 39.56 55.28 47.48 42.05 55.55 46.67 31.60 55.56 39.35 31.82 55.60 39.35 31.82 55.60 39.35 31.82 55.61 39.40 41.88 55.52 41.45 49.47 55.52 36.68 45.44 55.52 34.68 45.44 55.52 41.45 49.47 55.37 42.01 49.33 55.37 42.21 49.59 55.37 42.24 49.59 55.37 42.24 49.59 55.37 42.24 49.59 55.37 42.24 49.59 55.58 41.86 51.46 55.55 44.36 51.46 55.57 44.36 43.68 55.57 44.36 43.68 55.57 44.36 43.68 <td< td=""></td<></td></t<>	3573.00 176.30 104.70 101.30 435.20 9064.00 16.63 12.76 353.00 183.80 107.70 104.10 469.70 9186.00 16.85 12.56 3516.00 185.20 107.90 104.30 477.80 9274.00 16.95 12.66 3536.00 158.80 100.80 97.89 343.40 8097.00 14.20 11.02 4389.00 226.30 144.70 143.70 508.40 10.77 17.81 17.84 5321.00 333.40 205.70 204.70 854.80 14.84 22.99 23.11 3542.00 189.00 110.80 106.90 527.50 9769.00 17.09 12.66 3569.00 194.00 113.20 109.60 540.60 9831.00 17.20 12.77 4607.00 355.70 216.00 214.60 1113.00 16.42 25.26 25.24 3556.00 199.60 110.90 107.10 852.60 11.47	nd 0.042 nd 16.4 24/45 nd 0.039 nd 16 24/45 nd 0.039 nd 16 24/45 nd 0.032 0.638 15.5 24/45 nd 0.032 0.6 15 24/45 nd 0.036 nd 14.5 23/45 nd 0.030 nd 14 24/45 ad 0.030 nd 13.8 24/45 nd 0.037 nd 12.3 29/45 nd 0.037 nd 12.2 24/45 nd 0.030 nd 12.2 24/45 nd 0.030 nd 12.2 4/45 nd 0.037 nd 12.2 4/45 nd 0.030 nd 12 24/45 nd 0.032 nd 12 24/45 nd 0.040 nd 10.6 24/45 nd 0.040 nd 10.6 24/45 nd 0.040 nd 10.2 24/45 nd 0.040 nd 10.2 24/45 nd 0.040 nd 10.2 24/45 nd 0.040 nd 17.3 24/45 nd 0.040 nd	55.05 40.45 31.86 55.37 40.31 39.56 55.28 47.48 42.05 55.55 46.67 31.60 55.56 39.35 31.82 55.60 39.35 31.82 55.60 39.35 31.82 55.61 39.40 41.88 55.52 41.45 49.47 55.52 36.68 45.44 55.52 34.68 45.44 55.52 41.45 49.47 55.37 42.01 49.33 55.37 42.21 49.59 55.37 42.24 49.59 55.37 42.24 49.59 55.37 42.24 49.59 55.37 42.24 49.59 55.58 41.86 51.46 55.55 44.36 51.46 55.57 44.36 43.68 55.57 44.36 43.68 55.57 44.36 43.68 <td< td=""></td<>
0821/10 19:25 14969.95 7.53 6.68 08/22/10 19:00 14993.54 7.40 6.66 Optimized Isobaric Energy Recovery Demonstration - Hydranaut 08/24/10 17:16 15031.98 7.47 6.59 Optimized Isobaric Energy Recovery Demonstration - Hydranaut 08/25/10 12:26 15051.15 7.77 6.56 Optimized Isobaric Energy Recovery Demonstration - Hydranaut 08/26/10 12:16 15073.50 7.72 6.60 Optimized Isobaric Energy Recovery Demonstration - Hydranaut 08/26/10 12:15 1508.29 7.60 6.62 Optimized Isobaric Energy Recovery Demonstration - Hydranaut 08/26/10 12:14 1508.29 7.60 6.62 Optimized Isobaric Energy Recovery Demonstration - Hydranaut 08/29/10 12:40 15132.58 7.73 6.66 Optimized Isobaric Energy Recovery Demonstration - Hydranaut 08/29/10 13:16 15159.30 7.49 6.68 09/03/10 13:05 15183.12 7.53 6.58 1002/10 12:24 1207.42 7.55 6.64	65 4489 4606 4509 277.7 67 4464 4581 4489 279.8 64 4471 4613 4505 240.6 65 ESPA 1 Membranes		3511.00 3619.00 3.1% 3480.00 3608.00 3.7% 3480.00 3608.00 3.7% 3555.00 3629.00 3.5% x75.75% Recovery 3505.00 329.00 3511.00 8072.00 129.9% x75.85% Recovery 3511.00 3960.00 27.3% Recovery 3511.00 3511.00 3960.00 27.3% 14.9 gfd flux 80-80% Recovery 3522.00 3689.00 3550.00 3714.00 4.6% x 80-83% Recovery 3550.00 286.2% x75-90% Recovery 3540.00 3784.00 6.8% 14.9 gfd flux 80-80% Recovery 3542.00 3784.00 6.8% 3581.00 3703.00 3.4% 3588.00 372.00 4.3% 3584.00 3717.00 5.0% 3587.00 3766.00 5.0% 3584.00 3727.00 4.3% 3588.00 3727.00 4.2% x75-85% Recovery 200 3580.00 320.5% 3557.00 <td>3573.00 176.30 104.70 101.30 435.20 9064.00 16.63 12.76 3533.00 183.80 107.70 104.10 469.70 9186.00 16.85 12.57 3516.00 185.20 107.90 104.30 477.80 9274.00 16.95 12.6 3536.00 158.80 100.80 97.89 343.40 8097.00 14.20 11.0 4389.00 226.30 144.70 143.70 508.40 10.77 17.81 17.84 5321.00 333.40 205.70 204.70 854.80 14.84 22.99 23.1 3542.00 189.00 110.80 106.90 527.50 9769.00 17.09 12.63 3569.00 194.00 113.20 109.60 540.60 9831.00 17.20 12.73 4607.00 355.70 216.00 214.60 111.3.01 16.42 25.26 25.22 7666.00 484 50 418.60 454.50 2679.00 82.46</td> <td>nd 0.042 nd 16.4 24/45 nd 0.039 nd 16 24/45 nd 0.039 nd 16 24/45 nd 0.032 0.638 15.5 24/45 nd 0.032 0.638 15.5 24/45 nd 0.036 nd 14.5 23/45 nd 0.030 nd 14 24/45 add 0.030 nd 13.8 24/45 nd 0.030 nd 13.8 24/45 nd 0.030 nd 12.2 24/45 nd 0.040 nd 10.6 24/45 nd 0.040 nd 10.6 24/45 nd 0.040 nd 10.2 24/45 nd 0.040 nd 10.2 24/45 nd 0.040 nd 17.8 24/45 nd 0.040 nd 17.8 24/45 nd 0.040 nd</td> <td>55.05 40.45 31.86 55.37 40.31 39.56 55.28 47.48 42.05 55.55 46.67 31.60 55.56 39.35 31.82 55.60 39.35 31.82 55.61 39.40 41.88 55.60 39.40 30.48 55.61 39.40 30.48 55.61 39.40 30.48 55.61 39.40 30.48 55.52 41.45 49.47 55.54 41.51 48.89 55.37 42.01 49.24 55.37 42.01 49.24 55.37 42.21 49.59 55.52 41.65 51.31 55.53 42.45 49.05 55.53 41.69 51.31 55.54 41.89 51.46 55.55 44.36 43.68 55.55 44.36 43.68 55.53 44.30 41.97 <td< td=""></td<></td>	3573.00 176.30 104.70 101.30 435.20 9064.00 16.63 12.76 3533.00 183.80 107.70 104.10 469.70 9186.00 16.85 12.57 3516.00 185.20 107.90 104.30 477.80 9274.00 16.95 12.6 3536.00 158.80 100.80 97.89 343.40 8097.00 14.20 11.0 4389.00 226.30 144.70 143.70 508.40 10.77 17.81 17.84 5321.00 333.40 205.70 204.70 854.80 14.84 22.99 23.1 3542.00 189.00 110.80 106.90 527.50 9769.00 17.09 12.63 3569.00 194.00 113.20 109.60 540.60 9831.00 17.20 12.73 4607.00 355.70 216.00 214.60 111.3.01 16.42 25.26 25.22 7666.00 484 50 418.60 454.50 2679.00 82.46	nd 0.042 nd 16.4 24/45 nd 0.039 nd 16 24/45 nd 0.039 nd 16 24/45 nd 0.032 0.638 15.5 24/45 nd 0.032 0.638 15.5 24/45 nd 0.036 nd 14.5 23/45 nd 0.030 nd 14 24/45 add 0.030 nd 13.8 24/45 nd 0.030 nd 13.8 24/45 nd 0.030 nd 12.2 24/45 nd 0.040 nd 10.6 24/45 nd 0.040 nd 10.6 24/45 nd 0.040 nd 10.2 24/45 nd 0.040 nd 10.2 24/45 nd 0.040 nd 17.8 24/45 nd 0.040 nd 17.8 24/45 nd 0.040 nd	55.05 40.45 31.86 55.37 40.31 39.56 55.28 47.48 42.05 55.55 46.67 31.60 55.56 39.35 31.82 55.60 39.35 31.82 55.61 39.40 41.88 55.60 39.40 30.48 55.61 39.40 30.48 55.61 39.40 30.48 55.61 39.40 30.48 55.52 41.45 49.47 55.54 41.51 48.89 55.37 42.01 49.24 55.37 42.01 49.24 55.37 42.21 49.59 55.52 41.65 51.31 55.53 42.45 49.05 55.53 41.69 51.31 55.54 41.89 51.46 55.55 44.36 43.68 55.55 44.36 43.68 55.53 44.30 41.97 <td< td=""></td<>
08/21/10 19:25 14969.95 7.53 6.68 08/22/10 19:00 14995.54 7.40 6.66 Optimized Isobaric Energy Recovery Demonstration - Hydranaut 08/24/10 17:16 15031.98 7.47 6.59 Optimized Isobaric Energy Recovery Demonstration - Hydranaut 08/25/10 12:26 15051.15 7.77 6.66 Optimized Isobaric Energy Recovery Demonstration - Hydranaut 08/26/10 12:16 15073.50 7.72 6.60 Optimized Isobaric Energy Recovery Demonstration - Hydranaut 08/26/10 12:14 1508.11 7.52 6.58 Optimized Isobaric Energy Recovery Demonstration - Hydranaut 08/29/10 12:12 15108.11 7.52 6.58 Optimized Isobaric Energy Recovery Demonstration - Hydranaut 08/29/10 12:13 15155.80 7.73 6.66 Optimized Isobaric Energy Recovery Demonstration - Hydranaut 09/02/10 13:16 15159.30 7.49 6.68 Optimized Isobaric Energy Recovery Demonstration - Hydranaut 09/03/10 13:05 15183.12 7.53 6.53 Optimized Isobaric E	65 4489 4606 4509 277.7 67 4464 4581 4489 279.8 67 4464 4581 4489 279.8 68 FRPA Membranes 4471 4613 4505 240.6 68 5487 337.4 5487 337.4 63 4478 9531 5487 337.4 63 4478 9531 5487 337.4 63 4484 15410 6556 489.2 cs ESPA 1 Membranes 66 4825 4512 284.8 cs ESPA 1 Membranes 66 4523 15160 5645 521.2 cs ESPA 1 Membranes 66 4536 26.70 9114 701.9 cs cs ESPA 1 Membranes 66 4562 4682 4572 270.8 61 4536 26.71 9114 701.9 cs cs ESPA 1 Membranes 66 4565 4724 4579 261.3		3511.00 3619.00 3.1% 3480.00 3608.00 3.7% 3480.00 3608.00 3.7% x75-75% Recovery 3505.00 329.00 3.5% x75-75% Recovery 3511.00 8072.00 129.9% x75-85% Recovery 3514.00 129.9% x75-85% Recovery 3514.00 13960.00 297.3% X80-80% Recovery 3522.00 3689.00 4.7% x 80-80% Recovery 3550.00 3714.00 4.6% x 75-90% Recovery 3554.00 13690.00 286.2% x 75-90% Recovery 3554.00 3717.00 5.0% 6.8% 14.9 gfd flux 80-80% Recovery 3584.00 3784.00 6.8% 14.9 gfd flux 80-80% Recovery 3585.00 3687.00 2.8% 3581.00 3703.00 4.3% 3588.00 372.00 4.3% 3584.00 3727.00 4.1% 358% 3587.00 3595.00 3577.00 4.2% x 75-85% Recovery 2 Mointh Den 3577.00	3573.00 176.30 104.70 101.30 435.20 9064.00 16.63 12.76 3533.00 183.80 107.70 104.10 469.70 9186.00 16.85 12.56 3516.00 185.20 107.90 104.30 477.80 9274.00 16.95 12.66 3536.00 158.80 100.80 97.89 343.40 8097.00 14.20 11.02 4389.00 226.30 144.70 143.70 508.40 10.77 17.81 17.84 5321.00 333.40 205.70 204.70 854.80 14.84 22.99 23.11 3542.00 189.00 110.80 106.90 527.50 9769.00 17.09 12.66 3569.00 194.00 113.20 109.60 540.60 9831.00 17.20 12.73 4607.00 355.70 216.00 214.60 1113.00 16.42 25.26 25.26 3555.00 199.60 110.90 107.10 852.60 11.47 <td>nd 0.042 nd 16.4 24/45 nd 0.039 nd 16 24/45 nd 0.039 nd 16 24/45 nd 0.032 0.638 15.5 24/45 nd 0.032 0.6 15 24/45 nd 0.036 nd 14.5 23/45 nd 0.030 nd 14 24/45 ad 0.030 nd 13.8 24/45 nd 0.037 nd 12.3 29/45 nd 0.037 nd 12.2 24/45 nd 0.039 nd 12.2 24/45 nd 0.030 nd 13 24/45 nd 0.040 nd 10.6 24/45 nd 0.040 nd 10.2 24/45 nd 0.040 nd 17.8 24/45 nd 0.042 nd</td> <td>$\begin{array}{ c c c c c c c c c c c c c c c c c c c$</td>	nd 0.042 nd 16.4 24/45 nd 0.039 nd 16 24/45 nd 0.039 nd 16 24/45 nd 0.032 0.638 15.5 24/45 nd 0.032 0.6 15 24/45 nd 0.036 nd 14.5 23/45 nd 0.030 nd 14 24/45 ad 0.030 nd 13.8 24/45 nd 0.037 nd 12.3 29/45 nd 0.037 nd 12.2 24/45 nd 0.039 nd 12.2 24/45 nd 0.030 nd 13 24/45 nd 0.040 nd 10.6 24/45 nd 0.040 nd 10.2 24/45 nd 0.040 nd 17.8 24/45 nd 0.042 nd	$ \begin{array}{ c c c c c c c c c c c c c c c c c c c$
0821/10 19:25 14969.95 7.53 6.68 08/22/10 19:00 14993.54 7.40 6.66 Optimized Isobaric Energy Recovery Demonstration - Hydranaut 08/24/10 17:16 15031.98 7.47 6.59 Optimized Isobaric Energy Recovery Demonstration - Hydranaut 08/25/10 12:26 15051.15 7.77 6.56 Optimized Isobaric Energy Recovery Demonstration - Hydranaut 08/26/10 12:16 15073.50 7.72 6.60 Optimized Isobaric Energy Recovery Demonstration - Hydranaut 08/26/10 12:15 1508.29 7.60 6.62 Optimized Isobaric Energy Recovery Demonstration - Hydranaut 08/26/10 12:15 1518.25 7.73 6.66 Optimized Isobaric Energy Recovery Demonstration - Hydranaut 08/29/10 12:40 15132.58 7.73 6.66 Optimized Isobaric Energy Recovery Demonstration - Hydranaut 09/03/10 13:05 1518 7.23 6.58 Optimized Isobaric Energy Recovery Demonstration - Hydranaut 09/03/10 13:05 1518 7.53 6.58 Optimized Isobaric Energy Reco	65 4489 4606 4509 277.7 67 4464 4581 4489 279.8 64 4471 4613 4505 240.6 65 ESPA 1 Membranes		3511.00 3619.00 3.1% 3480.00 3608.00 3.7% 3480.00 3608.00 3.7% 3505.00 3629.00 3.5% x75.75% Recovery 3505.00 3629.00 3.5% x75.85% Recovery 3511.00 8072.00 129.9% x75.85% Recovery 3514.00 13960.00 297.3% 14.9 gfd flux 80-80% Recovery 3520.00 3714.00 4.6% x 80-83% Recovery 3545.00 13690.00 286.2% x 75-9% Recovery 3540.00 3784.00 6.8% 3540.00 3784.00 6.8% 3581.00 3703.00 3.8% 3584.00 3717.00 4.2% 3584.00 3727.00 4.6% 3584.00 3727.00 4.6% 3580.00 3727.00 4.2% x 75-8% Recovery 2004111 3577.00 1530	3573.00 176.30 104.70 101.30 435.20 9064.00 16.63 12.76 3533.00 183.80 107.70 104.10 469.70 9186.00 16.85 12.56 3516.00 185.20 107.90 104.30 477.80 9274.00 16.95 12.6 3536.00 158.80 100.80 97.89 343.40 8097.00 14.20 11.03 4389.00 226.30 144.70 143.70 508.40 10.77 17.81 17.84 5321.00 333.40 205.70 204.70 854.80 14.84 22.99 23.1 3542.00 189.00 110.80 106.90 527.50 9769.00 17.09 12.63 3569.00 194.00 113.20 109.60 540.60 9831.00 17.20 12.73 4607.00 355.70 216.00 214.60 111.3.01 16.42 25.26 25.24 3560.00 199.60 110.90 107.10 852.60 111.47 <td>nd 0.042 nd 16.4 24/45 nd 0.039 nd 16 24/45 nd 0.039 nd 16 24/45 nd 0.032 0.638 15.5 24/45 nd 0.030 nd 14 24/45 nd 0.030 nd 13.8 24/45 nd 0.030 nd 13.8 24/45 nd 0.037 0.711 13.2 23/45 nd 0.030 nd 12.2 12/45 nd 0.040 nd 11.3 24/45 nd 0.040 nd 10.6 24/45 nd 0.040 nd 10.6 24/45 nd 0.040 nd 17.8 24/45 nd 0.040 nd 17.8 24/45 nd 0.040 nd 17.3 24/45 nd 0.040 nd</td> <td>55.05 40.45 31.86 55.37 40.31 39.56 55.28 47.48 42.05 55.55 46.67 31.60 55.56 39.35 31.82 55.60 39.35 31.82 55.61 39.40 41.88 55.60 39.40 30.48 55.61 39.40 30.48 55.52 41.45 49.47 55.52 41.45 49.47 55.537 42.01 49.24 55.37 42.01 49.24 55.37 42.19 49.33 55.54 41.85 49.95 55.37 42.21 49.59 55.53 41.65 51.31 Added 10 gals to to anti-scalent tant 1:4 Dilu 55.58 55.54 44.36 43.68 55.57 44.36 43.68 55.57 44.36 43.68 55.57 44.36 43.68 55.57 44.30 41.97</td>	nd 0.042 nd 16.4 24/45 nd 0.039 nd 16 24/45 nd 0.039 nd 16 24/45 nd 0.032 0.638 15.5 24/45 nd 0.030 nd 14 24/45 nd 0.030 nd 13.8 24/45 nd 0.030 nd 13.8 24/45 nd 0.037 0.711 13.2 23/45 nd 0.030 nd 12.2 12/45 nd 0.040 nd 11.3 24/45 nd 0.040 nd 10.6 24/45 nd 0.040 nd 10.6 24/45 nd 0.040 nd 17.8 24/45 nd 0.040 nd 17.8 24/45 nd 0.040 nd 17.3 24/45 nd 0.040 nd	55.05 40.45 31.86 55.37 40.31 39.56 55.28 47.48 42.05 55.55 46.67 31.60 55.56 39.35 31.82 55.60 39.35 31.82 55.61 39.40 41.88 55.60 39.40 30.48 55.61 39.40 30.48 55.52 41.45 49.47 55.52 41.45 49.47 55.537 42.01 49.24 55.37 42.01 49.24 55.37 42.19 49.33 55.54 41.85 49.95 55.37 42.21 49.59 55.53 41.65 51.31 Added 10 gals to to anti-scalent tant 1:4 Dilu 55.58 55.54 44.36 43.68 55.57 44.36 43.68 55.57 44.36 43.68 55.57 44.36 43.68 55.57 44.30 41.97
0821/10 19:25 14969.95 7.53 6.68 08/22/10 19:00 14993.54 7.40 6.66 Optimized Isobaric Energy Recovery Demonstration - Hydranaut 08/24/10 17:16 15031.98 7.47 6.59 Optimized Isobaric Energy Recovery Demonstration - Hydranaut 08/24/10 17:16 15031.98 7.47 6.59 Optimized Isobaric Energy Recovery Demonstration - Hydranaut 08/26/10 12:16 15073.50 7.72 6.60 Optimized Isobaric Energy Recovery Demonstration - Hydranaut 08/26/10 21:45 15082.99 7.60 6.62 Optimized Isobaric Energy Recovery Demonstration - Hydranaut 08/29/10 12:40 15132.58 7.73 6.66 Optimized Isobaric Energy Recovery Demonstration - Hydranaut 08/29/10 12:40 15132.58 7.74 6.68 Optimized Isobaric Energy Recovery Demonstration - Hydranaut 09/03/10 13:05 15183.12 7.53 6.58 Optimized Isobaric Energy Recovery Demonstration - Hydranaut 09/03/10 13:05 15183.12 7.58 6.58 Optimized Isobaric E	65 4489 4606 4509 277.7 67 4464 4581 4489 279.8 67 4464 4581 4489 279.8 68 ESPA 1 Membranes		3511.00 3619.00 3.1% 3480.00 3608.00 3.7% 3480.00 3608.00 3.7% x75-75% Recovery 3550.00 3.2% 3551.00 8072.00 129.9% x75-85% Recovery 3511.00 8072.00 297.3% 14.9 gfd fux 80-80% Recovery 3522.00 3689.00 4.7% x 80-80% Recovery 3552.00 3714.00 4.6% x 80-80% Recovery 3555.00 3714.00 4.6% x 80-80% Recovery 3554.00 13690.00 286.2% x 75-90% Recovery 3554.00 3784.00 6.8% 14.9 gfd fux 80-80% Recovery 3585.00 3784.00 6.8% 14.9 gfd fux 80-80% Recovery 3585.00 372.00 4.3% 3581.00 3703.00 3.4% 3588.00 372.00 4.3% 3584.00 3727.00 4.1% 3580.00 320.5% 3577.00 1580.00 321.4% 3577.00 1530.00 321.4% 3581.00 390.0%	3573.00 176.30 104.70 101.30 435.20 9064.00 16.63 12.76 3533.00 183.80 107.70 104.10 469.70 9186.00 16.85 12.56 3516.00 185.20 107.90 104.30 477.80 9274.00 16.95 12.66 3536.00 158.80 100.80 97.89 343.40 8097.00 14.20 11.00 4389.00 226.30 144.70 143.70 508.40 10.77 17.81 17.84 5321.00 333.40 205.70 204.70 854.80 14.84 22.99 23.11 3542.00 189.00 110.80 106.90 527.50 9769.00 17.09 12.66 3556.00 194.00 113.20 109.60 540.60 9831.00 17.20 12.73 3575.00 199.60 110.90 107.10 852.60 11.47 16.73 11.23 3556.00 199.60 110.90 107.10 852.60 17.34	nd 0.042 nd 16.4 24/45 nd 0.039 nd 16 24/45 nd 0.039 nd 16 24/45 nd 0.032 0.638 15.5 24/45 nd 0.028 0.6 15 24/45 nd 0.030 nd 14 24/45 nd 0.030 nd 14 24/45 nd 0.030 nd 14 24/45 nd 0.030 nd 12 3 23/45 nd 0.030 nd 12 3 23/45 nd 0.037 0.711 13.8 24/45 nd 0.039 nd 12.2 24/45 nd 0.039 nd 12.2 24/45 nd 0.030 nd 11.3 24/45 nd 0.040 nd 10.6 24/45 nd 0.040 nd 10.6 24/45 nd 0.040 nd 10.2 24/45 nd 0.040 nd 10.2 24/45 nd 0.040 nd 10.6 24/45 nd 0.040 nd 17.8 24/45 nd 0.040 nd 17.8 24/45 nd 0.040 nd	$ \begin{array}{ c c c c c c c c c c c c c c c c c c c$
0821/10 19:25 14969.95 7.53 6.68 08/22/10 19:00 14993.54 7.40 6.66 Optimized Isobaric Energy Recovery Demonstration - Hydranaut 08/24/10 17:16 15031.98 7.47 6.59 Optimized Isobaric Energy Recovery Demonstration - Hydranaut 08/25/10 12:26 15051.15 7.77 6.56 Optimized Isobaric Energy Recovery Demonstration - Hydranaut 08/26/10 12:16 15073.50 7.72 6.60 Optimized Isobaric Energy Recovery Demonstration - Hydranaut 08/26/10 12:145 15082.99 7.60 6.62 Optimized Isobaric Energy Recovery Demonstration - Hydranaut 08/26/10 12:145 15082.99 7.60 6.66 Optimized Isobaric Energy Recovery Demonstration - Hydranaut 08/29/10 12:40 15132.58 7.73 6.66 Optimized Isobaric Energy Recovery Demonstration - Hydranaut 08/29/10 13:16 15159.30 7.91 6.67 Optimized Isobaric Energy Recovery Demonstration - Hydranaut 09/03/10 13:05 15183.12 7.53 6.58 00/03/10	65 4489 4606 4509 277.7 67 4464 4581 4489 279.8 67 4464 4811 4489 279.8 68 ESPA 1 Membranes		3511.00 3619.00 3.1% 3480.00 3608.00 3.7% 3480.00 3608.00 3.7% 3505.00 3629.00 3.5% x75-85% Recovery 3505.00 3629.00 129.9% x75-85% Recovery 3511.00 8072.00 129.9% x75-85% Recovery 3512.00 3680.00 4.7% x 80-80% Recovery 3550.00 3714.00 4.6% x 80-85% Recovery 3545.00 13690.00 286.2% x 75-90% Recovery 3540.00 3717.00 5.0% 3542.00 3784.00 6.8% 214.9 gfd flux 80-80% Recovery 3581.00 3723.00 3.4% 3581.00 3723.00 3.4% 3581.00 3727.00 4.2% 3587.00 3763.00 3.6% 3587.00 3727.00 4.2% 3577.00 1530.00 33	3573.00 176.30 104.70 101.30 435.20 9064.00 16.63 12.76 3533.00 183.80 107.70 104.10 469.70 9186.00 16.85 12.56 3516.00 185.20 107.90 104.30 477.80 9274.00 16.95 12.66 3536.00 158.80 100.80 97.89 343.40 8097.00 14.20 11.07 4389.00 226.30 144.70 143.70 508.40 10.77 17.81 17.84 5321.00 333.40 205.70 204.70 854.80 14.84 22.99 23.11 3542.00 189.00 110.80 106.90 527.50 9769.00 17.09 12.66 3566.00 194.00 113.20 109.60 540.60 9831.00 17.20 12.77 4607.00 355.70 216.00 214.60 1113.00 16.42 25.26 25.24 7666.00 484.50 418.60 454.50 2679.00 32.46 <td>nd 0.042 nd 16.4 24/45 nd 0.039 nd 16 24/45 nd 0.039 nd 16 24/45 nd 0.032 0.638 15.5 24/45 nd 0.032 0.638 15.5 24/45 nd 0.032 0.638 15 24/45 nd 0.030 nd 14 24/45 nd 0.030 nd 14 24/45 nd 0.030 nd 13.8 24/45 nd 0.037 0.711 13.2 23/45 nd 0.030 nd 12.2 12/45 nd 0.040 nd 11.3 24/45 nd 0.040 nd 10.6 24/45 nd 0.040 nd 10.6 24/45 nd 0.040 nd 17.8 24/45 nd 0.040 nd 17.8 24/45 nd 0.040 nd 17.8 24/45 nd 0.040 nd 15.3 23/45 nd 0.040 nd 15.3 23/45 <</td> <td>$\begin{array}{ c c c c c c c c c c c c c c c c c c c$</td>	nd 0.042 nd 16.4 24/45 nd 0.039 nd 16 24/45 nd 0.039 nd 16 24/45 nd 0.032 0.638 15.5 24/45 nd 0.032 0.638 15.5 24/45 nd 0.032 0.638 15 24/45 nd 0.030 nd 14 24/45 nd 0.030 nd 14 24/45 nd 0.030 nd 13.8 24/45 nd 0.037 0.711 13.2 23/45 nd 0.030 nd 12.2 12/45 nd 0.040 nd 11.3 24/45 nd 0.040 nd 10.6 24/45 nd 0.040 nd 10.6 24/45 nd 0.040 nd 17.8 24/45 nd 0.040 nd 17.8 24/45 nd 0.040 nd 17.8 24/45 nd 0.040 nd 15.3 23/45 nd 0.040 nd 15.3 23/45 <	$ \begin{array}{ c c c c c c c c c c c c c c c c c c c$
0821/10 19:25 14969.95 7.53 6.68 08/22/10 19:00 14993.54 7.40 6.66 Optimized Isobaric Energy Recovery Demonstration - Hydranaut 08/24/10 17:16 15031.98 7.47 6.59 Optimized Isobaric Energy Recovery Demonstration - Hydranaut 08/26/10 12:26 15051.15 7.77 6.56 Optimized Isobaric Energy Recovery Demonstration - Hydranaut 08/26/10 12:16 15073.50 7.72 6.60 Optimized Isobaric Energy Recovery Demonstration - Hydranaut 08/26/10 21:45 15082.99 7.60 6.62 Optimized Isobaric Energy Recovery Demonstration - Hydranaut 08/29/10 12:40 15132.58 7.73 6.66 Optimized Isobaric Energy Recovery Demonstration - Hydranaut 08/29/10 13:16 1519.30 7.49 6.68 Optimized Isobaric Energy Recovery Demonstration - Hydranaut 09/03/10 13:05 15183.12 7.53 6.58 Optimized Isobaric Energy Recovery Demonstration - Hydranaut 09/03/10 13:05 15183.12 7.56 6.58 Optimized Isobaric En	65 4489 4606 4509 277.7 67 4464 4581 4489 279.8 67 4464 4581 4489 279.8 68 ESPA 1 Membranes		3511.00 3619.00 3.1% 3480.00 3608.00 3.7% 3480.00 3608.00 3.7% 3505.00 3629.00 3.5% x75-85% Recovery 3511.00 3629.00 25.8% x75-85% Recovery 3511.00 129.9% x75-85% Recovery 3511.00 3960.00 297.3% 14.9 gfd flux 80-80% Recovery 3522.00 3689.00 4.7% x 80-80% Recovery 3550.00 3714.00 4.6% x 75-90% Recovery 3540.00 3717.00 5.0% 3542.00 384.00 6.8% 14.9 gfd flux 80-80% Recovery 3585.00 387.00 2.8% 3581.00 3717.00 5.0% 3581.00 3723.00 3.4% 5358.00 3723.00 3.8% 3587.00 3763.00 4.2% 3577.00 52.6% 3581.00 3700.00 32.6% 3577.00 32.6% 3577.00 15300.00 32.6% 3577.00 32.6% 3577.00 1540.00	3573.00 176.30 104.70 101.30 435.20 9064.00 16.63 12.76 3533.00 183.80 107.70 104.10 469.70 9186.00 16.85 12.56 3516.00 185.20 107.90 104.30 477.80 9274.00 16.95 12.66 3536.00 158.80 100.80 97.89 343.40 8097.00 14.20 11.00 4389.00 226.30 144.70 143.70 508.40 10.77 17.81 17.84 5321.00 333.40 205.70 204.70 854.80 14.84 22.99 23.11 3542.00 189.00 110.80 106.90 527.50 9769.00 17.09 12.66 3556.00 194.00 113.20 109.60 540.60 9831.00 17.20 12.73 3575.00 199.60 110.90 107.10 852.60 11.47 16.33 11.23 3556.00 199.60 110.90 107.10 852.60 17.34	nd 0.042 nd 16.4 24/45 nd 0.039 nd 16 24/45 nd 0.039 nd 16 24/45 nd 0.032 0.638 15.5 24/45 nd 0.028 0.6 15 24/45 nd 0.036 nd 14 24/5 nd 0.030 nd 14 24/5 nd 0.030 nd 14 24/45 nd 0.030 nd 12 3 23/45 nd 0.037 0.711 13.8 24/45 nd 0.037 0.711 13.2 23/45 nd 0.039 nd 12.2 24/45 nd 0.039 nd 12.2 24/45 nd 0.030 nd 12 24/45 nd 0.040 nd 10.6 24/45 nd 0.040 nd 10.6 24/45 nd 0.040 nd 10.6 24/45 nd 0.040 nd 17.8 24/45 nd 0.040 nd 17.8 24/45 nd 0.040 nd 15.9 23/45 nd 0.040 nd 15.9 23/45 nd 0.040 nd	$ \begin{array}{ c c c c c c c c c c c c c c c c c c c$
0821/10 19:25 14969.95 7.53 6.68 08/22/10 19:00 14993.54 7.40 6.66 Optimized Isobaric Energy Recovery Demonstration - Hydranaut 08/24/10 17:16 15031.98 7.47 6.59 Optimized Isobaric Energy Recovery Demonstration - Hydranaut 08/25/10 12:26 15051.15 7.77 6.56 Optimized Isobaric Energy Recovery Demonstration - Hydranaut 08/26/10 12:16 15073.50 7.72 6.60 Optimized Isobaric Energy Recovery Demonstration - Hydranaut 08/26/10 12:14 15082.99 7.60 6.62 Optimized Isobaric Energy Recovery Demonstration - Hydranaut 08/29/10 12:40 15132.58 7.73 6.66 Optimized Isobaric Energy Recovery Demonstration - Hydranaut 08/29/10 12:40 15132.51 7.92 6.76 Optimized Isobaric Energy Recovery Demonstration - Hydranaut 08/29/10 13:16 15159.30 7.92 6.76 Optimized Isobaric Energy Recovery Demonstration - Hydranaut 09/02/10 13:16 15159.30 7.95 6.64 09/03/10	65 4489 4606 4509 277.7 67 4464 4511 4489 279.8 64 4471 4613 4505 240.6 64 4471 4613 4505 240.6 63 4478 9531 5487 337.4 63 4478 9531 5487 337.4 63 4478 9531 5487 387.4 cs ESPA 1 Membranes cs cs cs cs ESPA 1 Membranes cs cs cs $c66$ 4525 4715 4546 2921 cs ESPA 1 Membranes $c66$ 4523 15160 5645 521.2 cs ESPA 1 Membranes $c61$ 4533 300 cs cd 4533 260.71 9114 701.91 cs cs ESPA 1 Membranes $c71.452$ 4553		3511.00 3619.00 3.1% 3480.00 3608.00 3.7% 3480.00 3608.00 3.7% 3505.00 3629.00 3.5% x75.75% Recovery 3505.00 3629.00 3.5% x75.85% Recovery 3511.00 8072.00 129.9% x75.85% Recovery 3512.00 3680.00 4.7% x80-80% Recovery 3522.00 3689.00 4.7% x80-85% Recovery 3545.00 13960.00 286.2% x75-90% Recovery 3545.00 1371.00 5.0% 3542.00 3784.00 6.8% 14.9 gfd flux 80-80% Recovery 3584.00 3717.00 3.4% 3581.00 3723.00 3.8% 3587.00 3765.00 3.6% 3587.00 3763.00 4.6% 3587.00 3727.00 4.2% 3584.00 3527.00 32.6% <td>3573.00 176.30 104.70 101.30 435.20 9064.00 16.63 12.76 3533.00 183.80 107.70 104.10 469.70 9186.00 16.85 12.56 3516.00 185.20 107.90 104.30 477.80 9274.00 16.95 12.6 3536.00 158.80 100.80 97.89 343.40 8097.00 14.20 11.0 4389.00 226.30 144.70 143.70 508.40 10.77 17.81 17.84 5321.00 333.40 205.70 204.70 854.80 14.84 22.99 23.11 3542.00 189.00 110.80 106.90 527.50 9769.00 17.09 12.65 3660.00 454.50 248.60 148.40 24.60 34.40 34.51 3555.00 199.60 110.90 107.10 852.60 11.47 16.73 11.22 3575.00 199.70 115.60 111.60 1005.00 12.19 16.30</td> <td>nd 0.042 nd 16.4 24/45 nd 0.039 nd 16 24/45 nd 0.039 nd 16 24/45 nd 0.032 0.638 15.5 24/45 nd 0.032 0.638 15.5 24/45 nd 0.036 nd 14.5 23/45 nd 0.030 nd 14 24/45 nd 0.030 nd 13.8 24/45 nd 0.030 nd 13.8 24/45 nd 0.030 nd 12.2 44/5 nd 0.040 nd 11.3 24/45 nd 0.040 nd 10.6 24/45 nd 0.040 nd 17.8 24/45 nd 0.040 nd 15.9 23/45 nd 0.040 nd</td> <td>$\begin{array}{ c c c c c c c c c c c c c c c c c c c$</td>	3573.00 176.30 104.70 101.30 435.20 9064.00 16.63 12.76 3533.00 183.80 107.70 104.10 469.70 9186.00 16.85 12.56 3516.00 185.20 107.90 104.30 477.80 9274.00 16.95 12.6 3536.00 158.80 100.80 97.89 343.40 8097.00 14.20 11.0 4389.00 226.30 144.70 143.70 508.40 10.77 17.81 17.84 5321.00 333.40 205.70 204.70 854.80 14.84 22.99 23.11 3542.00 189.00 110.80 106.90 527.50 9769.00 17.09 12.65 3660.00 454.50 248.60 148.40 24.60 34.40 34.51 3555.00 199.60 110.90 107.10 852.60 11.47 16.73 11.22 3575.00 199.70 115.60 111.60 1005.00 12.19 16.30	nd 0.042 nd 16.4 24/45 nd 0.039 nd 16 24/45 nd 0.039 nd 16 24/45 nd 0.032 0.638 15.5 24/45 nd 0.032 0.638 15.5 24/45 nd 0.036 nd 14.5 23/45 nd 0.030 nd 14 24/45 nd 0.030 nd 13.8 24/45 nd 0.030 nd 13.8 24/45 nd 0.030 nd 12.2 44/5 nd 0.040 nd 11.3 24/45 nd 0.040 nd 10.6 24/45 nd 0.040 nd 17.8 24/45 nd 0.040 nd 15.9 23/45 nd 0.040 nd	$ \begin{array}{ c c c c c c c c c c c c c c c c c c c$
0821/10 19:25 14969.95 7.53 6.68 08/22/10 19:00 14993.54 7.40 6.66 Optimized Isobaric Energy Recovery Demonstration - Hydranaut 08/24/10 17:16 15031.98 7.47 6.59 Optimized Isobaric Energy Recovery Demonstration - Hydranaut 08/25/10 12:26 15051.15 7.77 6.56 Optimized Isobaric Energy Recovery Demonstration - Hydranaut 08/26/10 12:15 15073.50 7.72 6.60 Optimized Isobaric Energy Recovery Demonstration - Hydranaut 08/26/10 12:14 15082.99 7.60 6.62 Optimized Isobaric Energy Recovery Demonstration - Hydranaut 08/26/10 12:12 15108.11 7.72 6.66 Optimized Isobaric Energy Recovery Demonstration - Hydranaut 08/29/10 12:40 15132.58 7.73 6.66 Optimized Isobaric Energy Recovery Demonstration - Hydranaut 09/03/10 13:16 15159.30 7.49 6.68 Optimized Isobaric Energy Recovery Demonstration - Hydranaut 09/03/10 13:20 153 55 00/03/10 13:16	65 4489 4606 4509 277.7 67 4464 4581 4489 279.8 67 4464 4581 4489 279.8 68 ESPA 1 Membranes		3511.00 3619.00 3.1% 3480.00 3608.00 3.7% 3480.00 3608.00 3.7% 3505.00 3629.00 3.5% x75.75% Recovery 3505.00 3629.00 3.5% x75.85% Recovery 3511.00 8072.00 129.9% x75.85% Recovery 3514.00 13960.00 297.3% 14.9 gfd flux 80-80% Recovery 3550.00 3714.00 4.6% x 80-85% Recovery 3545.00 13690.00 286.2% x 75-9% Recovery 3540.00 3714.00 6.8% 24.9 gfd flux 80-80% Recovery 3540.00 3717.00 5.0% 3581.00 3703.00 3.8% 3581.00 3723.00 4.8% 3581.00 3727.00 4.2% x 75-8% Recovery 3580.00 325.7% 3581.00 3727.00 4.2% x 75.8%	3573.00 176.30 104.70 101.30 435.20 9064.00 16.63 12.76 3533.00 183.80 107.70 104.10 469.70 9186.00 16.85 12.56 3516.00 185.20 107.90 104.30 477.80 9274.00 16.95 12.66 3536.00 158.80 100.80 97.89 343.40 8097.00 14.20 11.00 4389.00 226.30 144.70 143.70 508.40 10.77 17.81 17.84 5321.00 333.40 205.70 204.70 854.80 14.84 22.99 23.11 3542.00 189.00 110.80 106.90 527.50 9769.00 17.09 12.66 3556.00 194.00 113.20 109.60 540.60 9831.00 17.20 12.73 3575.00 199.60 110.90 107.10 852.60 11.47 16.33 11.23 3556.00 199.60 110.90 107.10 852.60 17.34	nd 0.042 nd 16.4 24/45 nd 0.039 nd 16 24/45 nd 0.039 nd 16 24/45 nd 0.032 0.638 15.5 24/45 nd 0.032 0.638 15.5 24/45 nd 0.036 nd 14.5 23/45 nd 0.030 nd 14 24/45 nd 0.030 nd 13.8 24/45 nd 0.030 nd 13.2 23/45 nd 0.030 nd 12.2 24/45 nd 0.040 nd 10.6 24/45 nd 0.040 nd 10.6 24/45 nd 0.040 nd 17.8 24/45 nd 0.040 nd 17.8 24/45 nd 0.040 nd 15.9 23/45 nd 0.040 nd 15.9 23/45 nd 0.040 nd 15.9 23/45 nd 0.041 nd	$ \begin{array}{ c c c c c c c c c c c c c c c c c c c$

Water Quality Data

TIME	pH	CONDUCTIVITY			TDS	ן	FURBIDITY SDI OTHER	
							Density Inhibitor FE	EED
Operation	pH		Conductivity (mS/cm)			TDS (mg/L)	Turbidity (NTU) Index Pump HP VFD PX VFD VF	FD
Date Time Time		H _{C-sys} C _{CF-out} C _{F-PX-out}			C _{C-PX-out} TDS _{CF-out} TDS _{F-PX-out} % Inc TDS _{F-sys}			peed
MM/DD/YY hh:mm hh.hh		SC7 SC3 SC6		SC10 SC13 SC12	SC7 SC3 SC6 @ memb in SC5	SC11 SC14 SC10 SC13 SC12 SC7	SC1 meter CART (gallons) (gph) (Hertz) (Hertz) (Hertz)	
11/01/10 13:05 15850.72	2 7.74 6.68	7.72 4565 16780		1089 16.58 25.52				39.56 Added 15 gals to to anti-scalent tant 1:4 Dilu
11/02/10 11:40 15873.33	3 7.66 6.70	7.70 4554 16880		1097 16.68 25.61				33.47
<u>11/03/10</u> 11:46 15897.41 11/04/10 12:10 15921.81	7.79 6.66 7.73 6.64	7.69 4561 16810 7.71 4560 16770		1088 16.67 25.44 1092 16.8 25.58				39.56 39.17
11/04/10 12:10 13921.81	3 7.80 6.67	7.74 4552 1654		1106 16.61 25.24				42.55
11/07/10 12:05 15972.29	7.75 6.69	7.71 4564 17020		1131 16.99 25.48				42.69
11/08/10 12:13 15996.42	2 7.79 6.70	7.71 4565 17010		1113 17.05 25.43				42.18
11/09/10 12:25 16020.62	2 7.80 6.70	7.68 4560 16690	690 6746 499.5 338.7 339.7	1103 16.98 25.35	5 25.3 3589.00 15270.00 325.5% 5490.00	341.50 227.20 228.00 780.70 15.58 24.93 24.89 r	nd 0.043 0.451 18.9 24/45 55.40 42.71	42.34
11/10/10 11:06 16043.31	7.81 6.66	7.69 4552 17070		1137 17.37 25.58	8 25.49 3583.00 15690.00 337.9% 5888.00	348.90 234.30 233.40 805.50 16.01 25.21 25.13 r		42.34
11/21/10 10:57 16044.23	3 7.72 6.71	7.61 4564 17270		1204 17.41 25.85		357.10 227.90 228.20 855.40 16.07 25.51 25.45 r	nd nd nd 18.3 24/45 55.40 42.69	44.95
Optimized Isobaric Energy Recovery					14.9 gfd flux 80-80% Recovery Baseline			
11/25/10 15:07 16070.23	3 7.58 6.51	7.79 4530 4674		505.9 10.26 18.82				47.01 Data reflect silica clean
11/26/10 13:34 16092.68 11/27/10 12:08 16115.24	3 7.74 6.68 4 7.74 6.69	7.81 4523 4733 7.84 4529 4720		524.8 10.19 18.52 522.5 10.19 18.61				47.06 47.30
<u>11/27/10</u> 12:08 16115.24 11/28/10 13:28 16140.58	3 7.67 6.70	7.78 4529 4720		522.5 10.19 18.61 523 10.21 18.51				47.50
11/29/10 13:17 16164.39	7.73 6.69	7.83 4525 474		527 10.25 18.57				47.21
11/30/10 12:45 16187.87	7 7.75 6.67	7.81 4531 469		533.3 10.25 18.58				47.15
12/01/10 12:12 16211.31	7.79 6.69	7.82 4525 4703	708 4550 254.1 158.1 154.9	534.5 10.25 18.53	3 14.89 3571.00 3710.00 3.9% 3581.00	167.80 102.70 101.00 365.90 8768.00 17.36 13.45 r	nd 0.042 nd 14 25/45 55.52 40.22	47.56
12/02/10 12:59 16236.10	7.75 6.69	7.80 4522 470	700 4535 253.7 159 156	529.8 10.18 18.43	3 14.87 3563.00 3705.00 4.0% 3563.00	167.50 103.30 101.30 362.40 8688.00 17.13 13.42 r	nd 0.043 0.574 13.2 25/45 55.47 40.46	47.39
Optimized Isobaric Energy Recovery					14.9 gfd flux 75-85% Recovery 2 Motnth Demo Point			
12/04/10 12:30 16257.62	2 7.93 6.71	7.77 4487 16670		1015 16.17 25.14				36.23
12/05/10 11:52 16280.99	7.86 6.68	7.80 4475 16670 7.79 4499 16720		1009 16.19 25.13				36.77 41.95
12/07/10 14:00 16330.61 12/08/10 12:54 16353.51	7.84 6.68 7.84 6.75	7.79 4499 16720 7.8 4494 16770		1025 16.35 25.29 1018 16.32 25.17				41.95
12/08/10 12:54 10555:51	3 7.89 6.75	7.8 4494 10770		1010 16.34 25.14				42.06
12/11/10 12:14 16403.11	7.83 6.69	7.8 4489 16410		1010 16.21 24.99				34.14
12/12/10 14:20 16429.22	2 7.86 6.67	7.76 4484 16570	570 6307 478.9 317.4 321.9	1008 16.29 25.06	5 25.1 3525.00 15170.00 330.4% 5110	326.60 212.30 215.40 710.40 14.85 24.64 24.69 r	nd 0.045 nd 7.8 24/45 55.72 43.97	34.93
12/13/10 13:16 16452.14	7.78 6.71	7.79 4475 16990	990 6218 490.3 325.1 332.6	1044 16.74 25.51	1 25.42 3533.00 15580.00 341.0% 5032	<u>334.70</u> 217.70 223.00 738.30 15.34 25.15 25.08 r	nd 0.044 nd 22.7 24/45 55.69 43.68	33.46
12/14/10 11:16 16474.22	2 7.78 6.72	7.79 4484 16780		1038 16.68 25.5				34.85
12/15/10 12:15 16499.13	3 7.82 6.69	7.75 4496 1666		1012 16.5 25.04				36.15
12/16/10 12:04 16522.94	4 7.83 6.71 3 7.85 6.64	7.8 4485 16720 7.69 4478 16610		1023 16.7 25.26				30 40.83
12/18/10 12:28 16548.33 12/23/10 20:30 16676.37	8 7.85 6.64 7 7.81 6.68	7.69 4478 16610 7.73 4475 16650		1047 16.72 25.08 1050 17.42 25.12				40.83
12/25/10 20:30 16676.37	7,81 0.08	7.57 4459 1737	370 6752 469 306 309.9	976.7 16.52 25.62			$\begin{array}{c ccccccccccccccccccccccccccccccccccc$	35.4 Data reflect silica CIP
12/26/10 13:26 16698.69	7.75 6.69	7.81 4481 1700		1009 16.33 25.17				36.81
12/27/10 13:04 16722.33	3 7.8 6.69	7.79 4457 16860		1009 16.23 25.2				38.64
Optimized Isobaric Energy Recovery	y Demonstration - Hydran	autics ESPA 1 Membranes	s		14.9 gfd flux 85-85% Recovery			
12/28/10 16:26 16745.33	3 7.57 6.66	7.79 4478 463	631 4472 324.7 176.5 172.1	893.1 12.06 22.43	3 16.04 3526.00 3649.00 3.5% 351	217.60 115.40 112.40 626.10 10.52 21.68 14.61 r	nd 0.045 nd 14 24/45 55.61 33.9	43.45
12/29/10 13:13 16766.12	2 7.58 6.72	7.79 4461 460		887.6 12.08 22.56				39.43
12/31/10 13:07 16813.04		7.81 4474 460		1002 12.64 23.42		229.80 119.10 115.60 707.30 11.09 22.83 14.83 r	nd 0.044 nd 12 24/45 55.43 32.75	42.61
Optimized Isobaric Energy Recovery				505 7 10 00 10 1	BASELINE			14.64
01/01/11 2:36 PM 16838.43	3 7.55 6.63	7.82 4467 465	650 4480 251.8 158.1 154.8	525.7 10.09 18.42	2 14.68 3515 3665 4.3% 3522	166.40 102.80 100.60 359.90 8609 17.22 13.23 r	nd 0.045 nd 11 25/45 55.43 40.11	44.64

Appendix C: White Papers

From 2005-2009 the Affordable Desalination Collaboration operated at Port Hueneme, California using a surface seawater feed source. Many of the ideas and concepts that were developed during this initial seawater testing provided a foundation for this TWDB brackish ground water study. For example, the high recovery under-flush process was first developed and tested at Port Hueneme to achieve seawater recoveries up to 65 percent. Therefore, we are also including in this section the white papers from the earlier testing that provide context to both seawater and brackish water applications.





Pressure Exchanger Helps Reduce Energy Costs

in Brackish Water RO System

By John P. MacHarg and Stuart A. McClellan

device from Energy Recovery Inc. (ERI), which has been proven effective in hundreds of seawater reverse osmosis (RO) applications, has now been shown to save money in brackish RO plants as well. In the seawater desalination industry, ERI's Pressure ExchangerTM (PXTM) is well known as a reliable



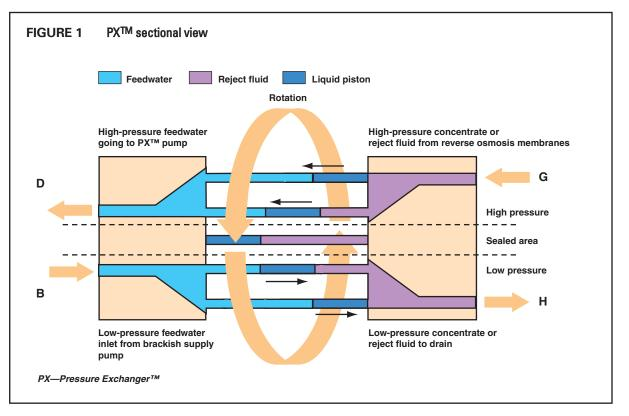
energy-recovery device that dramatically lowers operating costs. Until recently it was unknown whether the PX could achieve similar results in brackish water applications, but in February 2004 this question was answered at the Card Sound Golf Club desalination facility at the Ocean Reef Club in Key Largo, Fla.

An ERI retrofit project at the Florida facility has shown that the PX can significantly lower the costs of brackish water RO applications—it is saving the Ocean Reef desalination facility an estimated \$15,000 per year.

HOW THE PX WORKS

The PX unit uses the principle of positive displacement to pressurize filtered feedwater by direct contact with the high-pressure concentrate (waste) stream or the reject fluid from an RO system. Pressure transfer occurs in the longitudinal ducts of a ceramic rotor that spins inside a ceramic sleeve. The rotor-sleeve assembly is held between two ceramic end covers. At any given instant, half of the ducts are exposed to the side with high-pressure fluid and half are exposed to the side with low-pressure fluid. As the rotor turns, ducts pass a sealing area that separates the high-pressure side from the low-pressure side. This process is illustrated in Figure 1.

Feedwater pumped from the brackish water supply at low pressure flows into a duct on the left side of the figure. This flow expels concentrate from the duct on the right side of the figure. After the rotor turns past a sealed area, high-pressure



concentrate flows into the right side of the duct, pressurizing the feedwater. Pressurized feedwater then flows into the high-pressure feed line going to the PX pump. This pressure-exchange process is repeated for every duct with each revolution of the rotor such that the ducts are alternately filling and discharging. At a speed of 1,200 rpm, one revolution is completed every 1/20 of a second.

Figure 2 and Table 1 show the flow path of a typical RO–PX system. The concentrate from the RO membranes (G) passes through the PX, where its pressure is transferred directly to a portion of the incoming feedwater at up to 91% efficiency. This pressurized stream of feedwater (D), which is approximately equal in volume and pressure to the reject stream, passes through a PX auxiliary pump (not the main high-pressure pump) to add back the small amount of pressure lost from the differential pressure across the membranes and from friction in the piping and the PX. The PX booster pump drives the flow through the high-pressure side (G and D) of the PX. Fully pressurized feedwater then merges with the main feedwater line of the RO system after the main highpressure pump.

In an RO–PX system, the main pump is sized to equal the RO permeate flow plus a small amount of rotor lubrication flow, not the full RO feed flow. Therefore, the PX significantly reduces flow through the main pump. This point is significant because a reduction in the size of the main pump results in lower power consumption and operating costs.

PX RETROFIT AT THE OCEAN REEF CLUB

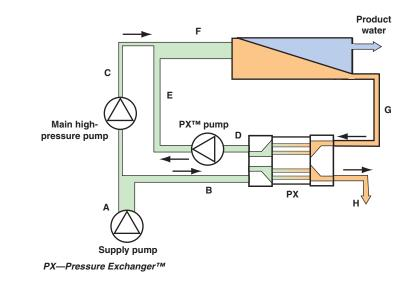
ERI first learned of the Ocean Reef PX retrofit project in mid-2001. It was reported that the golf resort paid as much as \$6/1,000 gal (\$1.59/1,000 L) from the local water authority, which made onsite desalination an attractive cost-saving option. Because of its high efficiency, the ERI PX promised a

Diagram Location	Description	Flow Rate gpm (L/s)	Pressure psi (kPa)
А	Feed supply	495 (31.2)	28 (190)
В	PX TM low-pressure inlet	171 (10.8)	28 (190)
С	Main pump outlet	324 (20.4)	200 (1,380)
D	PX high-pressure outlet	171 (10.8)	184 (1,270)
Е	PX pump outlet	171 (10.8)	200 (1,380)
F	Reverse osmosis feed stream	495 (31.2)	200 (1,380)
G	PX high-pressure inlet/reject	175 (11.0)	190 (1,310)
Н	PX low-pressure outlet/reject	175 (11.0)	17 (120)
Ι	Product water	320 (20.2)	3 (20)

TABLE 1 Flow rates and pressures at the Ocean Reef Club desalination facility

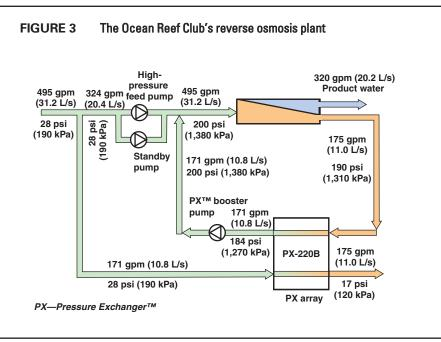
PX—Pressure ExchangerTM



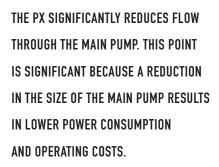


capacity expansion with the lowest possible capital and operations and maintenance costs when compared with other energy-recovery technologies. However, many issues had to be overcome, including the installation of new raw water wells. There was also a question of whether the PX could produce adequate savings in this low-pressure brackish RO system.

Although the PX had proven itself in hundreds of seawater and several brackish water applications around the world, it had not yet been used in a brackish water plant in the United States. There was concern that the PX might not be a viable solution for the brackish treatment market because of the relatively low operating pressures. However, when the PX–220B was put online, the resulting power savings of 37% put these concerns to rest. The 0.46-mgd (1.74-ML/d) plant at the Ocean Reef Club saves 25 kW at \$0.09/kW·h— which results in a projected savings of nearly \$15,000 per year. Running with the PX, electricity costs are now around \$0.20/1,000 gal (\$0.05/1,000 L) at the facility.



The entire project included expanding the original plant by replacing and adding new membranes (12 pressure vessels with six elements¹), replacing the old pumps with two new highpressure pumps², and installing a booster pump³ for the PX–220B



energy recovery unit. The design included redundancy with two main pumps as shown in Figure 3. The high-pressure pumps can supply the total feed flow to the RO membranes, or one pump can be taken off-line and replaced with the PX system.

The design offered an excellent platform to compare a standard brackish RO system with no energy recovery to a system with a PX (Table

2). The Ocean Reef retrofit demonstrates that the PX can provide significant savings in brackish water RO

applications.

INTERSTAGE BOOSTER DESIGN

In some applications, even more savings are possible by applying the PX booster pump as an interstage booster pump in multistaged arrays. The PX system requires a booster pump to make up the small amount of pressure loss that occurs through the membranes, the friction in the PX, and the piping circuit. In single-stage systems, this pump is applied at the outlet of the PX (Figures 2 and 3). However, in a two-stage brackish water system, the PX booster pump can serve two purposes by being installed between stages 1 and 2 (Figure 4). In this configuration, the PX booster pump also acts as an interstage booster pump that helps reduce the required pressure from the main high-pressure feed pump and balance the flux between stages 1 and 2.

Figure 4 (page 48) shows that while the PX booster is supplying the energy to drive the water around the PX circuit, it is also providing 55 psi (380 kPa) of

TABLE 2 Power comparison at the Ocean Reef Club reverse osmosis plant

Project Stage	Feed Pressure psi (kPa)	Total Power <i>kW</i>	Product Water Flow Rate gpm (L/s)	Power Consumption/ Volume kW·h/1,000 gal (3,785 L)
Original system	300 (2,070)	60.8	200 (12.6)	5.06
Two new high-pressure pumps	200 (1,380)	63.3	340 (21.5)	3.10
One high-pressure pump and Pressure Exchanger TM	200 (1,380)	37.8	320 (20.2)	1.96

TABLE 3 PXTM savings comparison in an interstage booster system for brackish water

Parameter	Standard Reverse Osmosis	Energy Recovery Inc.
Feed pump efficiency—%	83	83
Feed pump motor efficiency—%	94	94
Feed pump power— <i>kW</i>	172.9	130.3
Booster pump efficiency—%	80	80
Booster pump motor efficiency—%	94	94
Booster pump power— <i>kW</i>	23.2	31.8
Power consumption/volume— <i>kW·h/1,000 gal (3,785 L)</i>	2.19	1.82



interstage boost pressure. In addition to improving the flux balance, the PX also results in significant savings by reducing the size of the main high-pressure pump and lowering the first-stage feed pressure inherent to an interstage booster design. Table 3 shows the power savings in a PX system versus a standard interstage booster system.

As Table 3 indicates, the PX results in savings of 17% when applied to a typical 75% recovery brackish water RO system. In this example of a 2.1 mgd (7.9 ML/d) system (and with a power cost of \$0.06/kW·h), the PX will save approximately \$17,500 per year.

The PX has been proven in hundreds of seawater applications around the world, and it has now been shown effective in providing similar power savings in lower-pressure, higher-recovery



brackish water plants. With savings typically ranging between 10 and 30% in lower-pressure, higher-recovery systems, the PX may become as common in the brackish RO market as it is in seawater markets.

FIGURE 4 Interstage booster PXTM design for a two-stage system 1,500 gpm (94.64 L/s) Product water DYTM Highpressure booster pressure feed pump (126.2 L/s) Stage 2 2,000 gpm 1,510 gpm pump (126.2 L/s) (95.27 L/s) 20 psi 20 psi 175 psi (1,210 kPa) (140 kPa) (140 kPa) 1,000 gpm (63.09 L/s) 210 psi (1,450 kPa) 500 gpm 1,000 gpm (63.09 L/s) (31.5 L/s) 155 psi (1,070 kPa) 190 psi (1.310 kPa) 490 gpm (30.9 L/s) 175 psi (1,210 kPa) 490 gpm (30.9 L/s) 500 apm (31.5 L/s) 20 psi (140 kPa) 5 psi (30 kPa) PX array PX—Pressure Exchanger™

Energy Recovery Inc.'s retrofit installation at the Ocean Reef Club in Key Largo, Fla., shows (from left to right) the PX220-B, the reverse osmosis rack, the booster pump, and the highpressure pumps.

-John P. MacHarg is general manager of Energy Recovery Inc. Previously he was a vice-president at Village Marine Technology, where he was involved in the design, manufacture, and sales of packaged seawater desalination equipment. He has been working in the desalination industry for 15 years. He can be reached at the ERI offices in San Leandro, Calif., at (510) 483-7370 or by e-mail at *imacharg@energy-recovery.com. Stuart* A. McClellan is a director emeritus on the board of directors of the American Membrane Technology Association and is president of Successfully Applied Membranes. Since 1986 McClellan has developed technical information for the use of FILMTEC® Membrane Products. A co-founder of Basic Technologies Inc., McClellan pioneered the successful application of RO technology in potable and industrial water treatment, introducing the concept of membrane softening (nanofiltration) in 1976. He has been working with RO membranes for more than 30 years. He can be reached at his offices in Palm Beach Gardens, Fla., at (561) 625-0031 or by e-mail

stuartamcclellan@hotmail.com.

FOOTNOTES

¹BW30-440, FILMTEC Products, The Dow Chemical Co., Midland, Mich. ²4×6–9 MPV, Afton Pumps Inc., Houston, Texas ³2×3–7 ILVS, Afton Pumps Inc., Houston, Texas

Optimizing Lower Energy Seawater Desalination, The Affordable Desalination Collaboration

Authors: Stephen Dundorf, John MacHarg, Bradley Sessions, Thomas F. Seacord Presenter: Stephen Dundorf Environmental Engineer - Bureau of Reclamation - USA

Abstract

Increasing demand for freshwater resources, drought, and the need for a diverse water supply portfolio are among the many reasons that people across the United States and the world are looking to the sea as a potential source. However, in the United States, the high cost of desalination relative to other sources has historically hindered interest in seawater as a possible fresh water supply. Sensitive to the issue of cost as a limitation to realizing large-scale implementation of seawater desalination, engineers, scientists, and the manufacturing industry have worked to reduce both the capital and operating cost associated with desalinated water.

The Affordable Desalination Collaboration (ADC) is a California non-profit organization composed of leading companies and agencies in the desalination industry that have agreed to pool their resources and share their expertise in the mission to realize the affordable desalination of seawater. Using a combination of energy efficient, commercially available RO technologies including pumps, membranes and energy recovery equipment, the ADC has demonstrated that seawater reverse osmosis can produce water at a cost and energy consumption rate comparable to other supply alternatives. The ADC's demonstration scale seawater reverse osmosis treatment plant uses an isobaric energy recovery technology (Pressure Exchanger (PX)) and has a one-pass RO array consisting of three 7-element 8" diameter pressure vessels in parallel. The flux and recovery can be varied from 6-9 gfd and 35-60% respectively. The product capacity of the system can be varied from approximately 50,000-80,000 gpd (200-300 m³/day). The treatment system has been in use for the past three years at the Navy's Seawater Desalination Test Facility in Port Hueneme, California.

The research to be presented concerns development and testing of innovative process designs that utilize isobaric energy recovery technology. As a result of the PX in particular, there are flow schemes that can increase the recovery of seawater and brackish water systems. The PX operates with the high pressure concentrate boosting the pressure of a portion of the feed flow in an energy recycling process. Under normal operating conditions, there is minimal mixing from the concentrate to the feed flow streams. The unbalanced PX involves decreasing the low pressure system feed flow while maintaining the high pressure concentrate flow through the pressure exchanger. The result is an increased system recovery while the membranes operate at a lower recovery, but at the expense of a higher feed water salinity due to concentrate flow recirculating through the PX (i.e., unbalanced flow). The flow scheme of the "unbalanced PX" has been used to demonstrate recoveries of seawater systems above 50%, while still producing acceptable quality water at low energy consumption and maintaining membrane manufacturer's standard warranties.

Results have shown that at least a 10% increase in system recovery (over 50%) can be achieved with a proportional increase in energy consumption, but at lower overall total treatment costs due to the decrease in pretreatment and capital costs. Optimum operating points for minimum overall cost (capital and O&M) were found at system recovery/RO membrane recovery values of 50/45 and 55/50, along

with other nearby operating points. This resulted in a projected total water cost of 3.00/kgal ($0.79/\text{m}^3$) for a 50 MGD (189,000 m³/day) seawater desalination plant using media filtration pretreatment. Continuous testing of the unbalanced PX was completed for a period of 1 month to demonstrate the feasibility and reliability of operation with a 60/45 flow regime. Pretreatment using a UF membrane system took the place of media filtration in July 2008 and was used for these high recovery tests.

The ADC is helping to confirm that as an industry we have achieved the monumental accomplishment of making fresh water from seawater affordable and at acceptable levels of energy consumption when compared to many traditional sources. The challenge that lies before us is to effectively communicate our accomplishment to the appropriate decision makers and applicable stakeholders in our various regions of the world.

DISCLAIMER

Information contained in this report regarding commercial products or firms was supplied by those firms. It may not be used for advertising or promotional purposes and is not to be construed as an endorsement of any product or firm by the Bureau of Reclamation. The information contained in this report was developed for the Bureau of Reclamation; no warranty as to the accuracy, usefulness, or completeness is expressed or implied.

I. INTRODUCTION

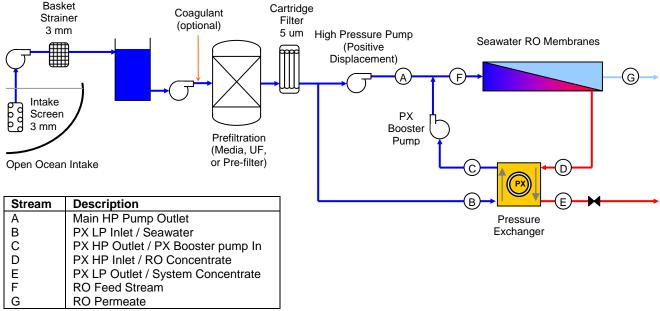
Increasing demand for allocated freshwater resources, drought, and the need for a diverse water supply portfolio are among the many reasons that people across the United States and the world are looking to the sea as a potential water supply. Many arid locations around the world, and especially those with lower energy costs, have a substantial history of seawater desalination. However, in the United States where many water source options have been prevalent, the high cost of desalination has hindered interest in seawater as a possible fresh water supply. Sensitive to the issue of cost as a limitation to realizing large scale implementation of seawater desalination, engineers, scientists, and the manufacturing industry have worked over the last fifty years to reduce both the capital and operating cost associated with desalinated water.

The Affordable Desalination Collaboration (ADC) is a California non-profit organization composed of a group of leading companies and agencies in the desalination industry that have agreed to pool their resources and share their expertise in the mission to realize the affordable desalination of seawater. Using a combination of energy efficient, commercially available RO technologies including pumps, membranes and energy recovery equipment, the ADC has demonstrated that seawater reverse osmosis can be used to produce water at an affordable cost and energy consumption rate comparable to other supply alternatives. The research approach and results are made possible through the collaboration of members and participants that include:

- Amiad Filtration Systems
- Bureau of Reclamation
- California Department of Water Resources
- California Energy Commission
- Carollo Engineers
- City of Santa Cruz / Soquel Creek Water District
- FilmTec Corporation
- Hydranautics Nitto Denko
- Koch Membrane Systems
- Marin Municipal Water District

- Metropolitan Municipal Water District of Southern California
- Municipal Water District of Orange County
- Naval Facilities Engineering Service Center
- New Water Supply Coalition
- Pentair CodeLine Pressure Vessels
- Poseidon Resources
- San Diego County Water Authority
- Toray Membrane USA
- West Basin Municipal Water District
- Zenon GE

The ADC's demonstration scale seawater reverse osmosis (SWRO) treatment system uses pressure exchanger technology for energy recovery (**Figure 1.1**). The RO array consists of 3 each x 7 element 8" diameter CodeLine pressure vessel. The flux and recovery can be varied from 6-9 gfd ($244-367 \text{ L/m}^2/\text{d}$) and 35-60%, respectively. The overall capacity of the system can be varied from approximately 200-300 m³/day (50,000-80,000 gpd) by changing the recovery and pump speed. The demonstration scale testing is located at the US Navy's Seawater Desalination Test Facility in Port Hueneme, California.



HP = high pressure, LP = low pressure

Figure 1.1 Process flow schematic

The objective of this project is to test a state-of-the-art, energy efficient, demonstration scale SWRO process, designed and built using scalable, commercially available and/or new technologies, in a manner that would provide preliminary information necessary for estimating both capital and operating costs for a 50-MGD seawater desalination plant to supply potable water.

The overall goal of this project is to:

- Improve seawater desalination treatment technologies in terms of cost, energy use, and environmental considerations
- Use the estimated costs generated as a result of this work to further refine the paradigm for engineers, planners, OEMs, membrane manufacturers, and policy makers related to the costs of seawater desalination.

1.1 Phase I

The first phase of testing began in May 2005 and was completed in April 2006. Phase I focused on demonstrating the cost of optimized desalination using a combination of state-of-the-art, commercially available technologies that minimize energy consumption and are typically scalable to 50 MGD (189,000 m³/day). The positive displacement main high pressure pump is not scalable to 50 MGD, but there are pumps that operate at similar efficiencies that would be used in a 50 MGD facility. Testing included three membrane sets and varying flux and recovery to seek the most cost effective operating point. The most cost effective operating point was estimated by calculating the net present value for each tested condition, accounting for both capital and operating costs. The RO specific energy consumption using the ADC's SWRO process design was demonstrated to range from 6.81 to 8.90 kW-hr/kgal (1.80 to 2.00 kW-hr/m³) at the most cost effective operating point (i.e., 9 gfd, 50% recovery for the HR membrane). The lowest RO process energy consumption, 5.98 kW-hr/kgal (1.58 kW-hr/m³), was demonstrated using the XLE

membrane at 6 gfd (244 $L/m^2/d$), 42.5% recovery. Results were presented at the 2006 AMTA biennial conference in Los Angeles, CA [1].

1.2 Phase II

Phase II incorporates Phase I recommendations along with objectives from the California Department of Water Resources (DWR) Proposition 50, a major funding source.

Phase I recommendations incorporated in Phase II include:

- Pretreatment
- System configuration
- Increased recovery research

Relevant California DWR Proposition 50 goals include:

- Opportunities for energy efficiency
- Improved membranes with high salt rejection and less susceptibility to scaling and fouling
- Strategies for brine/concentrate management
- Better feed water pretreatment processes and strategies

Based on Phase I recommendations and Proposition 50 goals, pretreatment specific objectives are as follows:

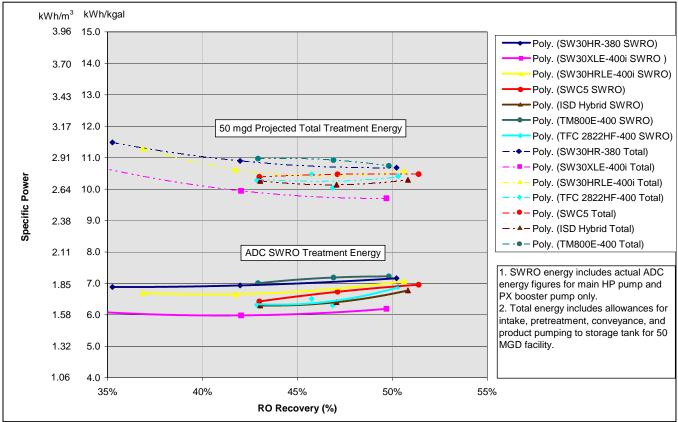
- Determine optimal design parameters for the system that will generate stable membrane performance.
- Demonstrate that the UF membrane pre-treatment system will produce high quality effluent and meet applicable standards.
- Develop effective cleaning regimes, including type of chemicals and minimum time between cleanings.

The second phase began in August 2007 and includes 3 stages as follows:

1.2.1 Stage 1: Low Energy Membrane Testing & *Demonstration* – This included testing and demonstrating three additional manufacturers' membranes using a similar protocol as Phase I. The Phase II typical test protocol included the addition of a 10 gfd flux test (flux rates tested were: 6.0, 7.5, 9.0, 10.0 gfd), elimination of the 35% recovery point, and addition of a 46% recovery point (recoveries test were: 42%, 46%, 50%). Each set of membranes were run through a 12 point approximate eight week test protocol.

In testing membranes from three additional manufacturers the ADC expands the Phase I work and validates that overall low energy numbers can be achieved with elements from more than one commercial membrane supplier. Furthermore, the ADC is able to provide a general matrix of performance, using natural Southern California seawater in a full scale configuration, showing energy consumption, salt rejection, and boron rejection from four leading membrane manufacturers. It should be noted that membrane testing was not performed "side by side" and that there were variations in feed water quality between membrane tests.

Figure 1.2 shows some results from the various membranes tested in Phase I & II. Demonstrating additional membranes has validated our results from Phase I and shown that similar results can be



achieved with all four leading membrane manufactures products. However, raw water quality was not exactly the same between tests so data can not be compared in an absolute fashion.

Figure 1.2 Energy vs recovery at 6 gfd (244 L/m²/d) flux

1.2.2 Stage 2: Staged Membrane Testing - In addition to demonstrating the new commercially available and proven membrane technology described above, we tested a design from one manufacturer, which they are calling their hybrid approach. This concept internally stages membranes of different performance down a single 7 element pressure vessel and seeks to balance the feed water distribution and flux rate from the lead element to the end element. These membranes include both low energy and high rejection membranes with the membranes operated at a higher 55% recovery per manufacturer request. The results show that the extra low energy only membrane tests out perform the hybrid approach except for boron removal which is very close to the absolute 1.45 mg/L California action level limit (**Figure 1.3 & Figure 1.4**). Both membranes are above the 1.045 ADC most affordable point goal. The hybrid membrane setup does offer some energy savings over higher rejection models and lower total treatment costs at 55% recovery vs. lower recoveries.

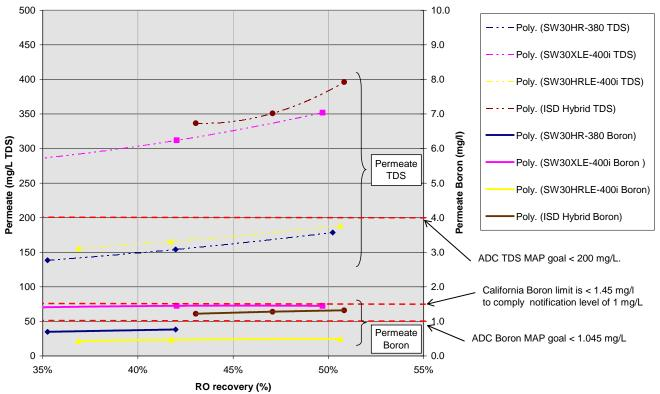


Figure 1.3 Water quality for standard vs hybrid membrane setup at 6 gfd (244 L/m^2 /d) flux

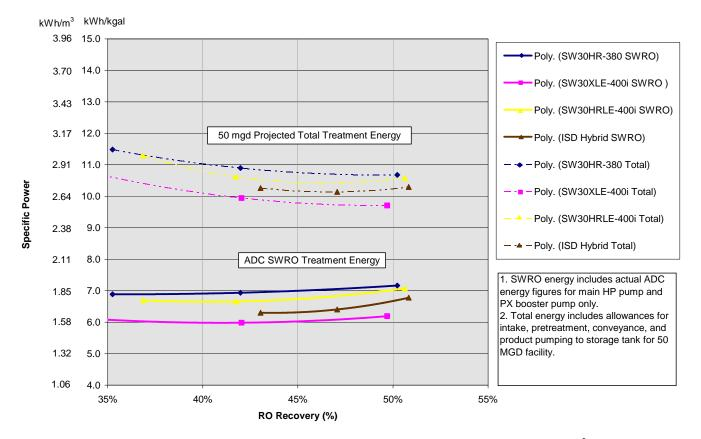
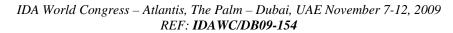


Figure 1.4 Energy use for standard vs hybrid membrane setup at 6 gfd (244 L/m²/d) flux



1.2.3 Stage 3: Innovative Flow Regimes - As a natural result of isobaric energy recovery technology in particular, there are flow schemes that can improve the performance of higher recovery seawater and brackish water systems. These new flow schemes were used to demonstrate recoveries of seawater systems above 50%, while still maintaining acceptable water quality and low energy consumption. Test were conducted at a variety of test conditions to determine the range of possible operating conditions and the optimum operating point. Finally, the ADC continues to test and demonstrate advanced prefiltration technologies including an ultrafiltration system. In general, use of membranes for seawater pretreatment is limited and this work provides valuable information for the U.S. and world.

Π MATERIALS AND METHODS

The ADC's SWRO plant is being tested at the U.S. Navy's Desalination Research Center, located in Port Hueneme, California. This facility was chosen based upon the availability of experienced staff familiar with the operation of SWRO process equipment and the availability of an existing ocean intake and outfall.

The ADC's demonstration scale system design and testing protocols were developed by Carollo Engineers and reviewed by the ADC's members. The design and testing protocols established the basis for the study, how the equipment is to be tested, how the data is to be interpreted, and the cost estimating procedures. This process helps to ensure that the data and results developed during the study will not be influenced by a desired result. A detailed testing protocol including manufacturer specific information is available on the ADC's website: www.affordabledesalination.com, and is summarized below.

2.1 Equipment

The ADC's demonstration scale SWRO plant is designed to produce between 48,100 to 75,600 gallons per day (182 to 286 m³/day) of permeate. The configuration is similar to Phase I presented in Figure **1.1**. As indicated, the process uses an open intake, pretreatment filter, cartridge filter, high efficiency positive displacement pump, and high efficiency isobaric energy recovery device. The media filter used for pretreatment in Phase I was replaced by ultrafiltration membranes after stage 1 was complete. The design criteria for these components are presented in Table 2.1.

Parameter	Unit	Value
Filter (Media)		2
Loading Rate	3 to 6 120 to 240	gpm/ft ² lpm/m ²
Depth/Grain Size/U.C. of Anthracite	18 / 0.85-0.95 / <1.4	in/mm/-
Depth/Grain Size/U.C. of Sand	10 / 0.45-0.55 / <1.4	in/mm/-
Depth/Grain Size/U.C. of Gravel	6 / 0.3 / <1.4	in/mm/-
Filter (Membrane)		
Size	UF (0.01 micron)	
Flux	20	gfd
	815	Ľ/m²/day
Cartridge Filter		
Cartridge Specs	#2, 5-micron	
Loading Rate	~1 ~10	gpm/10-in.
Membrane System	~10	lpm/m
Models	Various	
Diameter	8	Inch
Elements per Vessel	7	No.
Vessels	3	No.
High Pressure Pump		

	Type TDH	Positive Displacement 1385 to 2790 (600 to 1200) 422 to 844 (4137 to 8274)	ft (psig) m (kPa)
Energy Recovery			
	Туре	Pressure Exchanger™ (PX™)	
PX Booster Pump			
	Туре	Multi-stage Centrifugal	
	TDH	70 to 115 (20 to 50) 21 to 35 (138 to 345)	ft (psig) m (kPa)

Table 2.1 Equipment design criteria

2.2 Operation and Monitoring

2.2.1 *Schedule* The system is being operated for approximately 32 months with work divided into 3 stages (**Table 2.2**).

										M	ont	hs																					
	Year		2005	5					2006	i			2007	,				2008	3								2009)					
Stage	Description	1	2	3	4	5	9	7	8	6	10	11	12	13	14	15	16	17	18	19	20	21	22	23	24	25	26	27	28	29	30	31	32
1	Low Energy Membranes			-			-				_		-		-							-		_									
2	Staged Membranes																																
3	Innovative Flow Regimes																									-	l	-					
- ent	Media Filtration																																
Pre- treatment	Ultrafiltration																																
tr	Prefilter																																

Table 2.2 Project timeline

2.2.2 Innovative Flow Regimes - This involves the development and testing of process flows that are possible in conjuction with isobaric energy recovery technologies. As a natural result of PX technology in particular there are flow schemes that may improve the overall system performance of higher recovery seawater and brackish water systems. The intentionally unbalanced PX concept developed by John MacHarg in **Figure 2.1** yields a higher overall system recovery of "F" divided by "A" (i.e. 54%), but a lower membrane recovery of "F" divided by "E" (i.e. 44%). In addition, there are other flow regimens discussed at the end of the paper under next steps.

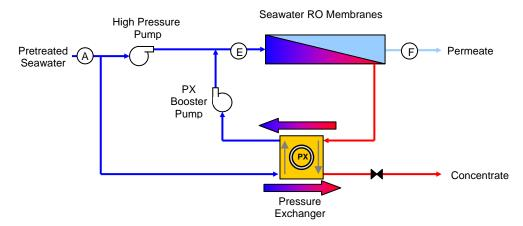


Figure 2.1 Unbalanced pressure exchanger diagram

2.2.3 *Test Protocol* The unbalanced testing uses a further revised set of test operating conditions due to the unique combinations of membrane and system recoveries, shown below at 9 gfd (**Table 2.3**).

	G	oal	Act	ual						
	RO Recovery %	System Recovery %	RO Recovery %	System Recovery %	Flux (gfd)	HP pump Flow (gpm)	PX Booster Pump Flow (gpm)	Permeate Flow (gpm)	PX Inlet Flow (gpm)	Concentrate Flow (gpm)
Ripening	42.5	42.5	42.0	41.9	8.97	72.5	72.2	52.3	52.3	72.2
	40	40 45 50	40.2 40.4 40.4	40.3 45.6 50.7	8.97 8.98 8.98	77.7 77.2 77.3	77.3 62.5 50.9	52.3 52.4 52.4	52.3 52.4 52.4	77.3 62.5 50.9
		55	40.4	55.8	8.95	77.1	41.3	52.2	52.2	41.3
		60	40.4	61.1	9.00	77.3	33.5	52.5	52.5	33.5
		45	45.6	45.6	9.02	62.8	62.7	52.6	52.6	62.7
Multi-Point Testing	45	50	45.4	50.7	8.98	62.9	51.0	52.4	52.4	51.0
U U		55	45.4	55.7	8.97	63.0	41.6	52.3	52.3	41.6
		60	45.5	61.1	9.00	63.0	33.4	52.5	52.5	33.4
		50	50.5	50.6	8.97	51.2	51.0	52.3	52.3	51.0
	50	55	50.6	56.0	9.00	51.3	41.2	52.5	52.5	41.2
		60	50.5	61.1	9.00	51.4	33.5	52.5	52.5	33.5
	55	55	55.7	55.9	8.98	41.6	41.4	52.4	52.4	41.4
		60	55.7	60.9	9.00	41.7	33.7	52.5	52.5	33.7
Balanced RO &	40	40	40.2	40.3	8.97	77.7	77.3	52.3	52.3	77.3
System Recovery	45	45	45.6	45.6	9.02	62.8	62.7	52.6	52.6	62.7
Points	50	50	50.5	50.6	8.97	51.2	51.0	52.3	52.3	51.0
(shown for reference)	55	55	55.7	55.9	8.98	41.6	41.4	52.4	52.4	41.4

Table 2.3 Test operating conditions at 9 gfd

Testing begins with a 2 week ripening period to ensure the membranes have reached steady state operation before the flux or recovery is modified. The multi-point testing involves changing the RO and system recovery approximately daily to collect data over the range of recoveries. The multi-point testing is performed at a flux of 7.5 and 9.0 gfd (306 and 367 $L/m^2/d$). Upon completion of the tests, data are analyzed and a net present value analysis is conducted (described below) to determine which test condition(s) is the most cost effective operating point(s) known as the most affordable point (MAP). The system was finally operated at 45% RO recovery and 60% system recovery at 7.5 gfd for a period of 1 month.

2.2.4 Water Quality and Operation Data Collection During each testing condition, hydraulic, water quality and energy data are collected at periodic intervals. **Table 2.4** presents the type and frequency of manually collected data.

	Parameter	Weeks 1-2 and 6-8	Weeks 3-5
Flow	Permeate, Raw Water (PD Pump), Raw Water (into PX), Raw Water (out of PX)	1x per day	3x per week
Pressure	Filter Inlet, Filter Outlet, Cartridge Filter Outlet, PX Booster Pump Suction, PX Brine Outlet, RO Feed, RO Brine, RO Permeate	1x per day	3x per week
Energy	PD Pump & PX Booster Pump	1x per day	3x per week
	Temperature, Turbidity, SDI	Raw: 1x per day	3x per week
	pH, Conductivity, TDS,	Raw: 1x per day	Raw: 3x per week
		RO Feed: 1x per day	RO Feed: 3x per week
Water		Permeate: 1x per day	Permeate: 3x per week
Quality	Boron, Bromide, Iron, Manganese, Aluminum,	Raw: 2x per week	Raw: 3x per week
	Calcium, Magnesium, Sodium, Potassium,	RO Feed: 2x per week	RO Feed: 3x per week
	Bicarbonate, Carbonate, Sulfate, Chloride, Fluoride	Permeate: 2x per week	Permeate: 3x per week

Table 2.4 Type and frequency of manual data collection

Water quality parameters sampled daily are analyzed using field kits and those parameters monitored weekly are analyzed using EPA or *Standard Methods* [2]. Key water quality parameters are shown below (**Table 2.5**).

Parameter	Location	Mean	Range
TDS (mg/L)	Raw	34,000	31,400 - 36,300
Temperature (°C)	Raw	15	12 – 20
Boron (mg/L)	Raw	4.8	3.9 – 6.1
Turbidity (NTU)	Raw	1.6	0.25 - 12
Turbidity (NTU)	RO Feed	0.06	0.02 - 0.25
SDI – from Media Filter	RO Feed	4.0	1.8 – 11.4
SDI – from UF	RO Feed	2.6	1.2-4.3

Table 2.5 Key raw water quality parameters

2.2.5 Advanced Pretreatment Advanced filtration system(s) were added in the later part of the testing to replace the conventional media filtration system. The first advanced filtration system to be tested is a 0.01 micron UF membrane demonstration scale system. This is a low energy immersed membrane process that consists of outside-in, hollow-fiber modules immersed directly in the feed-water. The small

pore size of the membranes ensures that no particulate matter, including Cryptosporidium oocysts, Giardia cysts, or suspended solids pass into the treated water stream. If needed, oxidation and/or coagulation can be added to remove colloidal and dissolved components such as iron and natural organic matter. These features and advantages will help the ADC and other full scale seawater desalination systems operate more reliably through the California summer water conditions that include green algae blooms and red tide events.

2.3 Cost Estimating Procedures

A present value analysis model, which accounts for both capital and operating costs, was developed and used to establish the MAP. The present value analysis model is operated at the completion of the membrane/system recovery variation tests, presented previously in **Table 2.3**. The conditions for the present value analysis model were established as part of the testing protocol and are presented below (**Table 2.6**).

Plant Capacity	50 MGD	High Service Pump TDH	200 ft H ₂ O (61 m)
Plant Average Demand	95% of Plant Capacity	Intake/High Service Pump Eff.	80%
Plant Utilization Factor	95%	Intake/High Service Pump Motor Eff.	95%
Capital Cost ¹	Determined with	RO Process Energy Demand	Study data ²
	WTCOST Model and	RO Membrane Life	Refer to Table 2.7
	Manufacturer Quotes	RO Membrane Element Cost	\$550
Electrical Systems	12% of Capital Cost	RO Pressure Vessel ³	\$8547
Instrumentation & Control	10% of Capital Cost	Sodium Hypochlorite Dose (pretreatment)	2 mg/L
Project Life	30 years	Sodium Hypochlorite Cost	\$1.2/lb (\$0.54/kg)
Bond Payment Period	30 years	Sodium Bisulfite Dose	4.6 mg/L
Interest	5%	Sodium Bisulfite Cost	\$0.3/lb (\$0.14/kg)
Construction Contingencies	15% of capital cost	Cartridge Filter Loading Rate	3 gpm/10-in
			(31 lpm/m)
Contractor OH&P	10% of capital cost	Cartridge Filter Cost	\$5/10-in
Engineering & Const. Mgmt.	25% of capital cost	Cartridge Filter Life	1000 hours
Permitting Cost	\$10-million	Carbon Dioxide Dose	16 mg/L
Annual Maintenance Costs	1.5% of capital cost	Carbon Dioxide Cost	\$0.04/lb (\$0.02/kg)
Labor	25 operators @ \$96,250/yr ea.	Lime Dose	44 mg/L
Energy Costs	\$0.11 per kW-hr	Lime Cost	\$0.05/lb (\$0.02/kg)
Intake Pump TDH	200 ft H ₂ O (61 m)	Sodium Hypochlorite Dose (finished water)	1.5 mg/L

Note: O&M does not include administrative, laboratory, legal, reporting, and management fees since these costs vary widely.

Includes intake pump station, prechlorination/dechlorination systems, ferric chloride systems, media filtration, media filter backwash system, filtered water lift station, cartridge filters, SWRO equipment, RO bldg., permeate flush system, cleanin-place system, transfer pump station, process piping, yard piping, lime system, carbon dioxide system, chlorination system, high service pump station, site work.

2 Energy meter readings

3 Installed, includes all ancillary piping, frames and fittings.

4 Land costs and Inflation are not included in the Present Value Analysis

Table 2.6 Present value analysis conditions

Capital costs are determined under the assumption that the SWRO facilities would be co-located with a power plant. Therefore, the capital costs developed do not include any new intake or outfall facilities.

Pretreatment was considered similar to the demonstration scale test equipment, however, media filters were estimated in accordance with the deep bed filter concepts use for the Point Lisas SWRO facility in Trinidad (i.e., 4 gpm/ft², 5-ft anthracite, 2.5-ft sand, 2-ft garnet) [3,4]. Such a design has demonstrated to be more compatible with challenging raw water qualities (i.e., than the ADC's demonstration scale media filters), such as those associated with red tide events.

		Membrane Life (Years)				
RO Recovery %	System Recovery %	7.5 gfd (306 L/m²/d)	9.0 gfd (367 L/m²/d)			
	40	6.25	5.00			
	45	6.25	5.00			
40	50	6.00	4.80			
	55	5.75	4.60			
	60	5.50	4.40			
	45	5.75	4.60			
	50	5.75	4.60			
45	55	5.50	4.40			
	60	5.25	4.20			
	65	5.00	4.00			
	50	5.25	4.20			
50	55	4.75	3.80			
	60	4.50	3.60			
55	55	4.75	3.80			
	60	4.50	3.60			

Table 2.7 Estimated RO membrane life

Table 2.7 establishes the expected membrane life with respect to recovery. The expected membrane life is used to estimate membrane replacement cost. Membrane replacement resulting from warranty maintenance by the manufacturer was not part of the replacement cost.

The ADC demonstration plant employs a David Brown Union TD-60 positive displacement main high pressure pump that operates at very high efficiencies of 88-90%. Although positive displacement plunger pumps operate at a high efficiency it is not practical to employ the technology to very large systems because of their high maintenance requirements and pulsating flows. For large treatment plants centrifugal pumps with efficiencies between 55-89% are used. The achievable efficiency of a centrifugal pump depends on the size or flow rate of the pump, where lower flows typically will operate at lower efficiency compared to the larger pumps [5]. **Table 2.8** is an example using the standard ADC II membrane tests that projects the total energy consumption of various system capacities. A 0.3 MGD (1136 m³/d) system that employs a 69% efficient centrifugal main high pressure pump and 70% efficient intake and pre-filtration pumps to be 15.0 kWh/kgal (3.96 kWh/m³). By contrast, the 50 MGD projections use an efficiency of 89% for the main high pressure pump and 80% for the intake and pre-filtration pumps. In addition, the motors and control systems are generally more efficient for the largest systems resulting in a projected total treatment energy of 11.3 kWh/kgal (2.98 kWh/m³).

Projected energy consumption of various system capacities									
ADC II MAP 0.3 MGD 10 MGD 50 MGD Treatment Step from Std Tests (1136 m³/day) ² (37854 m³/day) ² (189271 m³/day)									
RO Process 7.6 / 2.00 ¹ 10.5 / 2.80 8.6 / 2.27 7.6 / 2.00									
IDA Wor	d Congress – Atlantis,	The Palm – Dubai,	UAE November 7-12,	2009					

IDA World Congress – Atlantis, The Palm – Dubai, UAE November 7-12, 2009
<i>REF: IDAWC/DB09-154</i>

Intake ²	2.19 / 0.58	2.01 / 0.53	1.74 / 0.46	1.72 / 0.45			
Pre-filtration ²	1.15 / 0.30	1.06 / 0.28	0.91 / 0.24	0.90 / 0.24			
Permeate treatment ²	0.25 / 0.07	0.23 / 0.06	0.17 / 0.04	0.16 / 0.04			
Permeate distribution ²	1.27 / 0.33	1.17 / 0.31	0.86 / 0.23	0.85 / 0.22			
Total Treatment 12.4 / 3.27 15.0 / 3.96 12.3 / 3.25 11.3 / 2.98							
1 MAP average value from 7 membrane tests.							
2 Projected values based on typical parameters and conditions.							
3 Units for the table are in kWh/kgal / kWh/m ³							

Table 2.8 ADC energy consumption at MAP and projected energy consumption at larger plant capacities

2.4 Quality Assurance and Quality Control

The ADC's quality assurance program consists of the following elements:

- Review of the testing protocol by all ADC members to establish testing procedures and cost estimating methods before conducting any of the work. This is done to ensure that the data does not influence the tests results or conclusions.
- Hydraulic data recorded both manually to compare and resolve discrepancies.
- Energy data is recorded by two separate power meters. Data is compared to resolve discrepancies and provide assurance that data is accurate.
- Water quality data analyzed according to EPA or *Standard Methods* procedures, including quality control.
- Final reporting prepared by a licensed professional engineer with an ethical duty to act in the public's interest.
- Peer review of present value model and final reporting. Peer reviewers are independent, third parties such as utility/agency members of the ADC and/or their consultants.

III RESULTS AND DISCUSSION

3.1 Raw Water Quality

Raw feed water was taken from an open intake at the end of a pier located in the Port Hueneme shipping channel feed by the Pacific Ocean (**Figure 3.1**).



Figure 3.1 Raw water intake at Port Hueneme

Feed water quality is summarized in **Table 3.1**. Salinity, boron, and temperature are shown in **figure 3.2**. It should be noted that once through cooling applications (SWRO intake using co-located power plant intake) would have higher temperatures, which would lead to different permeate qualities and lower energy consumptions than those reported by the ADC.

		During	Unbalanced Test	Duri	ng All Testing
Parameter	Location	Mean	Range	Mean	Range
TDS (mg/L)	Raw	31,900	31,400 – 33,300	34,000	31,400 – 36,300
Temperature (°C)	Raw	15	13 – 18	15	12 – 20
Boron (mg/L)	Raw	5.1	4.5 – 5.8	4.8	3.9 – 6.1
Turbidity (NTU)	Raw	2.3	0.0 - 6.6	1.6	0.25 – 12
Turbidity (NTU)	RO Feed	0.03	0.02 - 0.06	0.06	0.02 - 0.25
SDI – from Cartridge Filter	RO Feed	2.6	1.7 – 4.3	3.5	1.2 – 11.4

 Table 3.1 Water quality during unbalanced flow testing compared to all testing

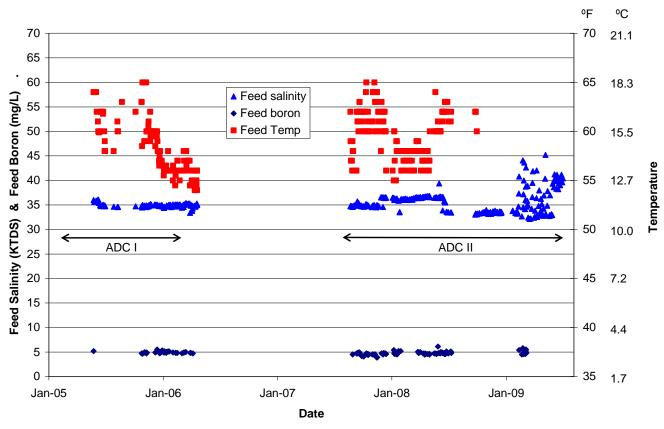


Figure 3.2 Salinity, boron, and temperature

3.2 Pretreatment System Performance

The pretreatment process, from June 2008 through 2009, has been two 3 mm strainers, followed by a submerged UF system operating at 20 gfd ($815 \text{ L/m}^2/\text{d}$), followed by 5 micron cartridge filtration. The system has performed well during this time, producing a consistent high quality product (**Figure 3.3** & **Figure 3.4**).

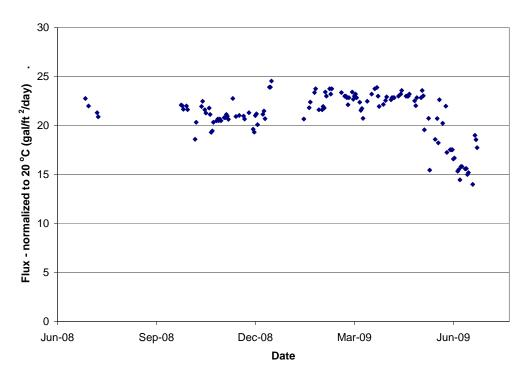


Figure 3.3 Normalized filtrate flux (@20 $^{\circ}$ C) for the UF membrane system

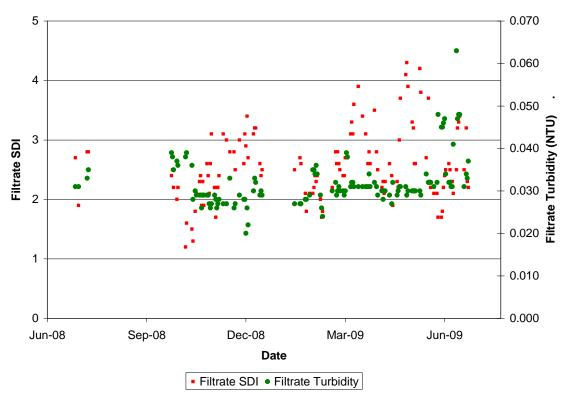


Figure 3.4 Turbidity & SDI for the UF membrane system

The UF performance compared to the media filter performance is shown below (Figure 3.5).

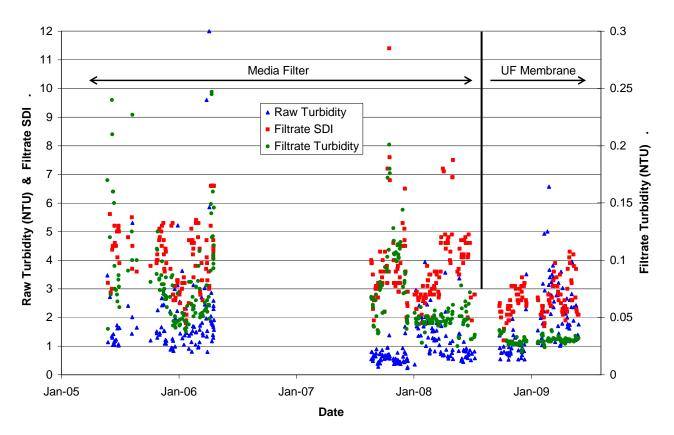


Figure 3.5 Turbidity & SDI for the UF membrane and media filter systems

It should be noted that in the summer of 2005, Southern California experienced localized and prolonged periods of red tides and extensive algae blooms. Red tides tend to occur most frequently in the spring and fall months and average 1-2 weeks in duration. The summer of 2005 was recognized as an anomalous period and stressed the media filtration system. In contrast, since the start of ADC II from August-2007 until July-2008 the ADC has experience approximately 8 discrete days in which satisfactory water quality could not be achieved using the basic multi-media system. In full scale applications, more robust designs would be applied to ensure that water quality and continuous operation could be maintained through these challenging but brief events that occur in Southern California costal waters.

After an initial optimization period, the UF membrane system performed very well with filtrate turbidity reduced by 97% and filtrate SDI values consistently below 4. This is compared to media filtration system SDI of 4 on average, but spikes up to 8 and turbidity reduced by 94%. Cartridge differential pressures following the UF system were typically flat for the first month of operation, and then began to rise at a variable rate to the maximum of 15 to 20 psi (103-138 kPa) before replacement.

3.3 Unbalanced Flow

3.3.1 Multi-point Testing Results The multi-point tests were conducted at a flux of both 7.5 and 9.0 gfd (306 and 367 $L/m^2/d$). Most of the 7.5 gfd test points were re-run after discovering that the baseline

performance could not be achieved at the end of the testing. This was potentially due to membrane compaction during the initial high recovery and high feed pressure tests. Subsequent testing did not include the highest recovery points and included a baseline performance check between each different system recovery point. The results from the 7.5 gfd multi-point testing are shown in **Table 3.2** and **Figure 3.6**. Results from the 9.0 gfd multi-point testing are shown in **Figure 3.6** and **Figure 3.7**.

	G	oal	Ac	tual							
	RO Recovery %	System Recovery %	RO Recovery %	System Recovery %	RO Specific Energy (kWh/m ³)	Feed TDS (mg/L)	Permeate TDS (mg/L)	RO Membrane Feed Pressure (kWh/m ³)	Flux (gfd)	Temperature (°C)	Test #
Ripening	42.5	42.5	42.6	42.6	1.77	33,250	119	770	7.53	15	1
		40	40.6	40.7	1.81	32,670	129	783	7.51	14	1
	40	45	40.7	45.6	1.94	34,520	137	842	7.51	14	1
		50	40.6	51.0	2.13	37,190	158	928	7.49	14	1
		55	40.4	55.9	2.31	39,970	181	1005	7.47	14	1
		60	40.5	61.1	2.54	43,660	205	1105	7.53	14	1
		45	45.5	45.6	1.94	32,790	147	867	7.51	13	2
		50	45.5	50.8	2.06	34,220	165	922	7.49	14	2
Multi-Point Testing	45	55	45.7	56.1	2.25	36,920	186	1015	7.51	14	2
		60	45.6	61.2	2.51	40,370	217	1120	7.49	14	2
		65	45.3	66.1	2.81	45,210	235	1242	7.44	13	2
		50	50.2	50.2	2.06	32,950	148	930	7.47	14	2
	50	55	51.0	55.9	2.20	34,850	194	998	7.53	16	2
		60	50.8	61.1	2.43	37,830	226	1099	7.49	16	2
	55	55	55.9	55.9	2.14	32,940	194	979	7.51	16	2
	55	60	56.2	61.3	2.43	36,980	222	1107	7.49	16	2
Balanced RO &	40	40	40.6	40.7	1.81	32,670	129	783	7.51	14	1
System Recovery	45	45	45.5	45.6	1.94	32,790	147	867	7.51	45.5	2
Points	50	50 ¹	50.2	50.2	2.06	32,950	148	930	7.47	50.2	2
(shown for reference)	55	55 ¹	55.9	55.9	2.14	32,940	194	979	7.51	55.9	2

Test 1: Original 7.5 gfd test. 40% RO Recovery was not performed in test 2, so a direct comparison can not be made. Test 2: Re-run of 7.5 gfd test.

(1) At 50% and 55% recovery PX flow rates were below manufacturer's minimum requirements, which resulted in excessive mixing performance at balanced flows. At these points, over flushing with the low pressure flow was used to control mixing and simulate normal mixing levels. Therefore, in the NPV analysis RO recovery was substituted for System recovery at these points.

Table 3.2 Multi-point testing results at 7.5 gfd $(306 \text{ L/m}^2/\text{d})$

Figure 3.7 shows a minimum energy use point at 45% membrane and system recovery. Also shown on the 45% membrane recovery curve is the ability to increase the system recovery to some degree without a substantial sacrifice on energy.

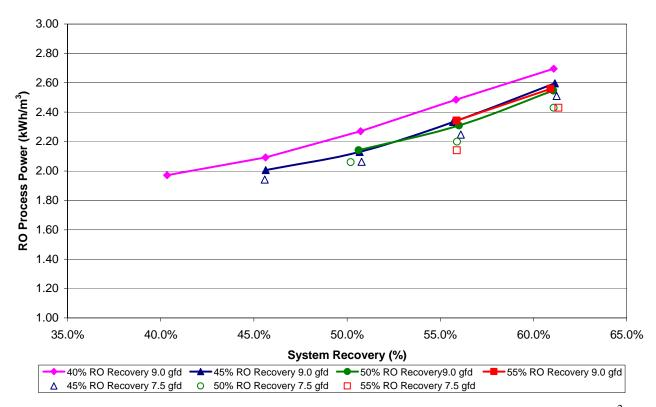


Figure 3.6 Unbalanced system recovery vs. energy use at 9 and 7.5 gfd (306 and $367 \text{ L/m}^2/\text{d}$)

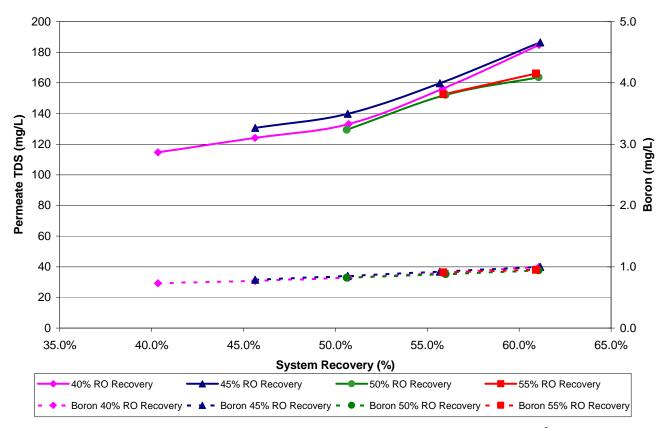


Figure 3.7 Unbalanced recovery vs. water quality at 9 gfd $(367 \text{ L/m}^2/\text{d})$

The conditions for the 50% system recovery / 45% RO recovery point are shown below (**Figure 3.8**, **Table 3.3**).

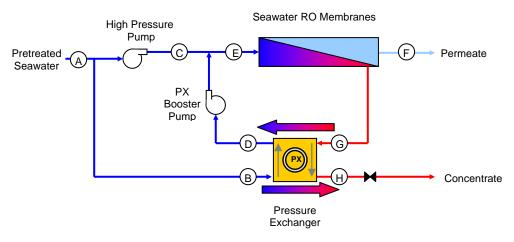


Figure 3.8 Unbalanced pressure exchanger diagram

		System Feed	PX Low Pressure in	High Pressure Pump Out	PX High Pressure Out	RO Membrane Feed	Membrane Permeate	Membrane Concentrate	System Concentrate
		Α	В	С	D	Е	F	G	Н
	gpm	87.9	41.9	46.0	52.3	98.3	43.8	54.5	44.1
Flow	gpd	126,547	60,307	66,240	75,355	141,595	63,072	78,523	63,475
	m³/day	479	228	251	285	536	239	297	240
Brocouro	psi	31	30	860	842	860	3.3	852	26
Pressure	kPa	214	208	5929	5805	5929	23	5874	180
Quality	mg/L TDS	32,270	32,270	32,270	40,250	34,690	154	68,690	68,090

(a)

PX Unit Flow

High Pressure Feed Flow (gpm/lpm)	G	46 / 174
PX Internal Bypass (gpm/lpm)	C-F	2.2/8
PX Differential HP side (psi/kPa)	G-D	10 / 69
PX Differential LP side (psi/kPa)	G-H	826 / 5694
PX Efficiency (%)	(H+D)/(B+G) ¹	94.7%
Membrane Differential (psi/kPa)	E-G	8 / 55
RO Recovery (%)	F/E	44.5%
System Recovery	F/A	51.1%

 $^{1}(\mathsf{F}_{\mathsf{H}}\mathsf{P}_{\mathsf{H}} + \mathsf{F}_{\mathsf{D}}\mathsf{P}_{\mathsf{D}}) / (\mathsf{F}_{\mathsf{B}}\mathsf{P}_{\mathsf{B}} + \mathsf{F}_{\mathsf{G}}\mathsf{P}_{\mathsf{G}})$

High Pressure Pump	PX Booster Pump
90%	60%
93%	90%
97%	97%
81%	52%
17.7	0.7
	Pump 90% 93% 97% 81%

All values are assumed except for Energy.

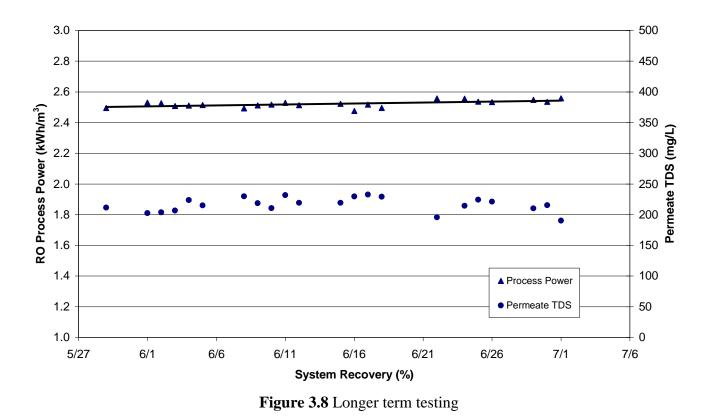
(c)

Table 3.3 Unbalanced pressure exchanger and system data at the 50/45 point (a) system data, (b)pressure exchanger data, (c) pump data

The following findings are drawn from these results:

- All tests up to 65% system recovery and 55% membrane recovery show acceptable product water TDS of up to 250 mg/L.
- Over the range of recoveries tested, RO membrane specific energy increases with recovery while the WTP facility energy required for treatment decreases or remains steady up to 45% recovery. This is due to the increased volume of raw feed water that must be pumped and treated at lower recovery rates to obtain the same volume of permeate. Above 45% system recovery, RO membrane specific energy increases at a higher rate, therefore increasing the total energy required as recovery increases. Therefore, these results show the importance of analyzing a facility process as a whole, and not just the RO specific energy.
- Mechanisms associated with this novel unbalanced mode of operation that might lead to improved and/or sustainable performance at higher recoveries include:
 - Improved boundary layer conditions in the elements through increased feed velocities
 - Optimal hydraulic conditions at the "low energy" recovery point
 - Balanced membrane flux through increased lead element velocities
 - Minimum brine flow requirements within manufacturers specifications
 - Maximum allowable recoveries within manufacturers specifications

3.3.2 Longer Term Testing The multi-point testing results indicated that higher recoveries of 60% to 65% were likely sustainable. Therefore, longer term testing was performed at a 60/45 instead of the 50/45 MAP to test the system limits. The test covered 1 month of continuous operation (**Figure 3.8**). This graph shows both stable energy use and product TDS. Pressure, recovery, and flux all remained constant. While longer term testing of 6 months would provide a more definitive indication of reliability, the results look promising for higher recovery operation when the associated higher energy use can be justified for expanded capacity.



3.4 Cost Estimates

Estimated costs for the ADC's conceptual 50 MGD facility are presented in **Figure 3.9 and 3.10**. These costs are in 2008 dollars.

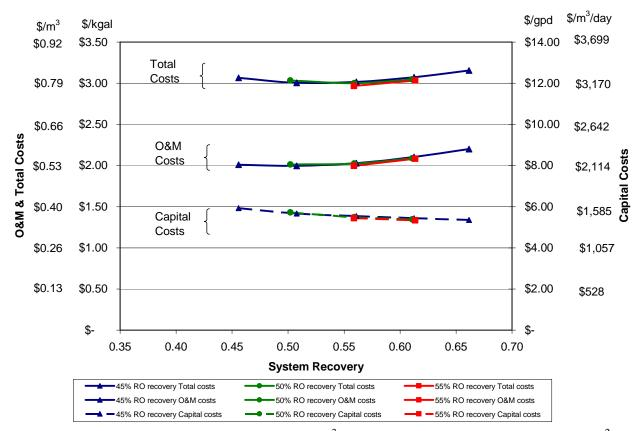


Figure 3.9 Projected costs for 50 MGD (189,000 m³/day) treatment plants at 7.5 gfd (306 L/m²/d) flux

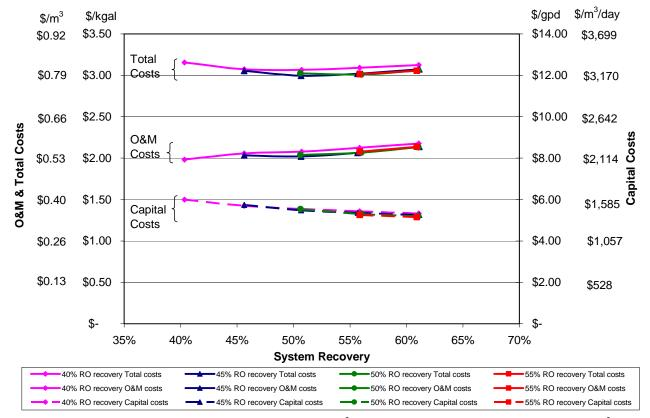


Figure 3.10 Projected costs for 50 MGD (189,000 m³/day) treatment plants at 9 gfd (367 L/m²/d) flux

The costs include the estimated capital cost as well as the operation and maintenance cost over the range of membrane and system recovery conditions tested for these unbalanced tests. As presented previously, these costs assume that the facility can share an existing open ocean intake and outfall and include inline coagulation, deep bed media filtration, six RO trains with dedicated pumps, lime and carbon dioxide post treatment, new finished water pumping facilities.

The following findings are drawn from these cost estimates:

- According to the ADC's 50 MGD (189,000 m³/day) net present value model for the projected cost of water over the range of recoveries ranged from \$3.00-3.16/kgal (\$0.77-\$0.82/m³) for the7.5 gfd (306 L/m²/d) flux tests and \$3.00-3.15/kgal (\$0.79-\$0.82/m³) for the 9.0 gfd (367 L/m²/d) flux tests.
- Over the range of flux and RO membrane recoveries that were tested, the cost per unit volume remained nearly constant between 45 and 55% system recovery.
- The RO energy consumption of 7.81 kWh/kgal (2.06 kWh/m³) at the 50/45 MAP and flux of 7.5 gfd (306 L/m²/d) is within the range of MAP points ((6.92-8.32 kWh/kgal (1.83-2.20 kWh/m³)) found during balanced flow tests in ADC I and II.
- While the MAP shown below did not produce the best water quality, of the tests, the TDS of 150 mg/L is still quite good at this point.
- The cost per unit volume reaches a minimum point at 50% system recovery / 45% RO membrane recovery at 9.0 gfd and at 55%/50% at 7.5 gfd, The previous ADC I and II testing on the suite of membranes from various manufacturer showed the lowest estimated total water cost at 50% recovery based on balanced PX operation. Operating at a recovery of 50% is slightly different than recommendation of some in the industry that advocate lower recoveries (e.g. 45%) to maximize membrane life, reduce cleaning frequencies and produce the highest quality permeate [6,7]. However, the impact of high recovery on membrane replacement costs, cleaning frequencies, and permeate quality are factored into the ADC's cost estimate.
- As expected, the capital costs continue to decrease as the recovery increases at the expense of higher energy use and higher potential for membrane fouling. However, these higher system recoveries that still maintain acceptable membrane recoveries can be invaluable for water treatment plants that either have substantial space limitations or need to increase capacity and can prevent or delay construction of additional facilities by increasing recovery. There are other factors such as a typical feed pressure limit of 1200 psi (8273 kPa) including room for membrane fouling.
- At 7.5 gfd (306 L/m²/d), O&M costs comprise approximately 66% of the total water cost. RO energy consists of approximately 29% of the total water cost at the 50/45 MAP.

IV CONCLUSIONS

The following results and conclusions can be made from the ADC's demonstration study data and a conceptual 50 MGD SWRO facility:

- Testing was performed consecutively and was not conducted as a side by side evaluation. Therefore the results should not be used to make a direct performance comparison to the previous testing results, but estimated differences in performance and cost can be derived.
- Though the RO specific energy generally increases with recovery rate, between 40-45% system recovery the total energy required for treatment decreases or remains stable up to approximately 50%. This is due to the increased volume of raw feed water that must be pumped and treated at lower recovery rates to obtain the same volume of permeate.

- For seawater RO systems with varying feed water TDS, the ability to unbalance the PX and increase system recovery can help maintain stable RO feed pressures keeping the main HP pump operation at desired and efficient operating points. Furthermore, pretreatment energy and operating costs can be saved.
- The lowest projected WTP facility energy consumption occurred at 45% system recovery /45% RO membrane recovery. This is consistent with previous testing and typical industry recommendations for lowest energy operation.
- The projected total water cost reached a minimum at 50% system recovery / 45% RO membrane recovery at 9 gfd and at 55%/50% at 7.5 gfd, but other nearby points were of similar cost. These result potentially expand the lowest cost operating point options from typical industry recommendations.
- The unbalanced PX flow conditions allow for system recoveries greater than the 50% membrane recovery limits for the typical warranty considerations. Results show that system recoveries of up to 65% are potentially sustainable. Longer term testing for 1 month at 60% system recovery / 45% RO recovery show reliable membrane operation.
- The UF membrane pretreatment system showed reliable operation with over 6 months of operating time. The feed water to the RO system was of consistent water quality unaffected by changes in feed water turbidity.

The ADC has been able to demonstrate total energy consumption for seawater desalination at 11.28 kWh/kgal (2.98 kWh/m³) at a projected total cost of \$3.00/kgal (\$0.79/m³). These costs include escalations in commodity costs and other factors compared with previous ADC low energy / low cost results of 10.4 to 11.3 kW-hr/kgal (2.75-2.98 kWh/m³) at a projected total cost of \$2.83-3.00/kgal (\$0.75-\$0.79/m³). These energy levels and cost figures are comparable to other traditional sources. For example, in Southern California the State Water Project which transports water from Northern California to Southern California consumes on average 10.4 kWh/kgal (2.75 kWh/m³) [8]. And in San Diego, California end users can pay more than \$6.00/kgal (\$1.58/m³) [9]. Therefore, Southern California to sa drought-proof affordable and reliable new source of high quality fresh water.

V ACKNOWLEDGEMENTS

The authors would like to acknowledge the members of the ADC for their material, technical and financial support in completing this work.

VI REFERENCES

- 1. Seacord, T., S. Coker, and J. MacHarg. 2006. Affordable Desalination Collaboration. 2006 AMTA Biennial Conference. Los Angeles, CA.
- 2. L.S. Clesceri, A.E. Greenburg, and A.D. Eaton. 1998. Standard Methods for the Examination of Water and Wastewater, 20th Edition. APHA, AWWA, WEF.
- 3. Trussell, R.R., J. Jacangelo and R. Cass. 2004. Design and Performance of the Pretreatment for the Point Lisas Desalter. Proc. 2004 AWWA Annual Conference. Orlando, FL.
- 4. Irwin. K.J. and J.D. Thompson. 2003. Point Lisas SWRO Plant Trinidad First Year Success. The International Desalination & Water Reuse Quarterly. 13:3 (12-16).

- 5. Seacord, T.F., S. Dundorf, and J. MacHarg. Affordable Desalination Collaboration 10 MGD Conceptual Case Study. Proc. 2007 AMTA Conference. Las Vegas, Nevada.
- 6. MacHarg, J. 2001. Exchanger Tests Verify 2.0 kWh/m³ SWRO Energy Use. International Desalination and Water Reuse Quarterly. Vol 11/No. 1
- 7. Proto, T., E. Schoepke, L. Etchinson, T. O'Brien, B. Hernon, K. Perry, and M. Peterson. 2000. Production of High Purity Water from Seawater. Proc. 2000 North American Biennial Conference of the American Desalting Association. South Lake Tahoe, Nevada.
- 8. Water Sources Powering Southern California, by Robert C. Wilkinson Ph.D., January 2004.
- 9. Water and Desalination Report, vol 41, #42, These prices represent the volumetric price of water, including taxes, for domestic consumers using less than 15 m³ per month.

Permeate Recovery Rate Optimization at the Alicante Spain SWRO Plant

Authors: Richard Stover, Antonio Ordonez Fernandez, Joan Galtes

Presenter: Richard Stover Chief Technical Officer – Energy Recovery, Inc. – USA

<u>Abstract</u>

The permeate recovery rate in a reverse osmosis (RO) process is generally defined as the permeate flow rate divided by the membrane feed flow rate. An alternative definition is the permeate flow rate divided by the process feed flow rate. Historically, the process and membrane feed flow rates have been equal.

A high recovery rate means a high process yield. However, in a desalination process, operation at high recovery results in higher average concentrate salinities in the membrane elements, higher osmotic pressures and higher membrane feed pressures compared to operation at low recovery. In addition, supersaturation of the concentrate can result in more scaling and high membrane flux can result in more fouling. On the other hand, low recovery rate operation directly reduces process yield and can result in excess pretreatment and supply-pumping expenses. Permeate recovery rate optimization, therefore, is a critical exercise for RO process design and operation.

In most seawater RO processes being built today, such as the seawater RO plant built and operated by Inima (Grupo OHL) in Alicante Spain, isobaric energy recovery devices (ERDs) are applied to save energy. The flow rates of the high- and low-pressure streams through the devices to be unequal or unbalanced. Earlier turbine-based ERDs did not allow this flexibility. As a result, permeate recovery rate and process recovery rate can be set separately in RO processes equipped with isobaric ERDs. This feature adds a degree of freedom to recovery rate optimization and an opportunity for reducing energy consumption and/or improving process yield.

The authors present a detailed consideration of permeate recovery rate optimization in seawater RO processes equipped with centrifugal high-pressure pumps and PX Pressure Exchanger energy recovery devices. Optimization models are developed using practical process controls as independent variables. Modeling results are verified with process data collected at the Alicante seawater RO plant.

I. INTRODUCTION

In a reverse osmosis desalination process, the recovery rate or conversion rate is the ratio of membrane permeate flow rate to the membrane feed flow rate. Historically, these processes were operated at the highest possible recovery rate to obtain the maximum amount of permeate possible from the pressurized membrane feed water. However, the introduction of "isobaric" or pressure-equalizing energy recovery devices (ERDs) changed this practice (1).

In a seawater reverse osmosis (SWRO) process operating at a 45% recovery rate, isobaric ERDs supply 55% of the membrane feed flow, reducing the load on the high-pressure pump by a corresponding amount. Energy is consumed by a circulation pump that works in series with the ERDs, however, because the circulation pump merely circulates and does not pressurize water, its energy consumption is minimal. Therefore, more than half of the membrane feed flow is pressurized with almost no energy input. This means that seawater RO processes with isobaric ERDs can operate affordably at lower permeate recovery rates compared to processes operating with no energy recovery devices or with turbine-based devices. As a result, in most seawater RO processes being built today, such as the SWRO plant built and operated by Inima in Alicante, Spain ("the Alicante plant"), isobaric ERDs and a recovery rate of between 40% and 45% are applied to save energy.

Isobaric ERDs allow the flow rates of the high- and low-pressure streams through the devices to be unequal or unbalanced. As a result, the membrane recovery rate and the overall process recovery rate can be adjusted independently. This feature adds a degree of freedom that can result in further reductions in energy consumption and/or process yield improvement. This paper considers recovery rate optimization for the Alicante plant.

II. ALICANTE PLANT OVERVIEW

Alicante is a city of approximately 350,000 people located in southeastern Spain south of Valencia. The desalination plant is located on the coast just south of the city. Alicante II was commissioned in April 2008. It is the second membrane desalination facility built on the site, the first having been put in operation in 2003. Alicante II was designed and built by Spanish original equipment manufacturer Inima of Grupo OHL, Constructiones Alpi and Sampol..

The plant is fed from beach wells. The high-pressure portion of the plant consists of seven independent SWRO trains with a combined permeate production capacity of $65,000 \text{ m}^3/\text{day}$. Each train has 128 vessels of Dow Filmtec membranes, with six SW30HRLE-400i elements plus one SW30XLE-400i element per vessel. The trains are fed with Flowserve 8 x 10 x 13 DMX axially-split double-volute pumps driven by a Siemens 1100 kW, 2,980 rpm, 6000 volt motors. Each train is also equipped with a Flowserve 8HHPX15C horizontal circulation/booster pump with a 90 kW, maximum maximum 1,475 rpm, 400 volt motor equipped with a variable speed drive (VSD). A photograph of one of the SWRO trains is given in Figure 1.



Figure 1 – High Pressure Pump, Circulation Pump and Membrane Array

Energy recovery is achieved with arrays of twelve ERI PX-220 devices dedicated to each SWRO train. In Alicante, the PX devices are installed in the piping run below the membrane arrays, as shown in Figure 2.



Figure 2 – PX Energy Recovery Device Array

PX energy recovery devices (ERDs) are positive displacement isobaric devices commonly used in SWRO processes built since 2003 (2). Pressure transfer occurs through direct contact between the highpressure concentrate and pressurized seawater inside the devices. Because there are no pistons or IDA World Congress – Atlantis, The Palm – Dubai, UAE November 7-12, 2009

REF: IDAWC/DB09-083

barriers in the flow paths, high- and low-pressure flow rates through the devices can be manipulated freely.

The Alicante plant started production in April 2008. The plant was designed to operate at a 45% recovery rate with sufficient capacity in the energy recovery device arrays and circulation pumps to operate at a recovery rate of as low as 39% if desired. At 45% recovery, each train is designed to produce 411 m³/hr of permeate for a nominal plant production capacity of 65,000 m³/day.

Shortly after startup, fouling struck the membranes. This increased the membrane feed pressure by about 4 bar and decreased permeate production. When it was realized that the fouling was persistent and unavoidable, the recovery rate of the SWRO process was lowered to approximately 40%. Lowering recovery lowered the membrane feed pressure resulting in an increase in permeate production to the design flow rate.

After their success with recovery adjustment, the plant operations team was open to consider further optimization of SWRO system flows. A recovery optimization model was developed and run over a range of process conditions. The model results were verified with tests run on the system. A detailed description of the analysis and results is given in the following sections.

III. RECOVERY OPTIMIZATION

To explain recovery and how it is adjusted, a simplified process flow diagram is shown in Figure 3. Concentrate rejected by the membranes (stream G) flows to the ERDs, driven by a circulation pump. The ERDs replace the concentrate with feedwater from the low-pressure supply system (streams A and B). The pressurized feedwater (stream D) merges with the discharge of the high-pressure pump (stream C) to feed the membranes (stream E). Water leaves the process as permeate from the membranes (stream F) or as spent low-pressure concentrate from the ERDs (stream H). In these systems, the high-pressure pump flow rate equals the permeate flow rate plus the leakage loss through the ERD. The leakage loss is very small such that the permeate flow rate and the high-pressure pump flow rate are always nearly equal (2).

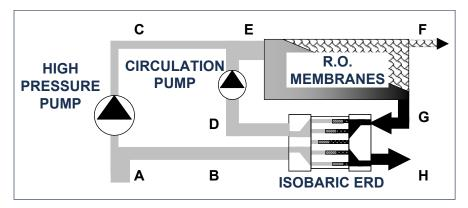


Figure 3: Simplified Diagram of an RO Process with Isobaric ERDs

With reference to Figure 3, the following terms are defined:

Membrane Recovery Rate – Permeate flow rate divided by the membrane feed flow rate or F / E.

Overall Recovery Rate – Permeate flow rate divided by the system feed flow rate or F / A.

Balanced ERD Flows – Flow rate of low pressure water fed to the ERD equals flow rate of high pressure water taken from the ERD or B = D and G = H. At balanced flow, membrane recovery and overall recovery are equal.

Lead Flow – Ratio of low-pressure flow rate to ERD divided by high-pressure flow rate from ERD, set by adjustment of low-pressure flow rate. A positive lead flow occurs when B > D.

Lag Flow – Ratio of high-pressure flow from ERD divided by low-pressure rate to ERD, set by adjustment of high-pressure flow rate. A positive lag flow occurs when D > B.

The membrane recovery rate, also known as the conversion rate, quantifies the amount of permeate extracted from the membrane feed. This, in turn, determines the concentration of the dissolved solids in the membrane reject stream. At high membrane recovery rates, the osmotic pressure of the concentrate stream is high, resulting in a high membrane feed pressure. Membrane recovery rate can be manipulated by altering the circulation pump speed. This, in turn, alters the membrane feed flow rate and changes the denominator in equation that defines the membrane recovery rate.

Lead or lag flow can be imposed by adjusting the low-pressure flow rate through the ERDs or by adjusting the speed of the circulation pump, respectively. However, for the sake of clarity in this analysis, the term lead flow will be used to refer to adjustments made by changing just the low-pressure flow rate through the ERDs. Therefore, positive or negative lead flows will be considered. Lag flow will be used throughout this analysis to refer to flow adjustments made by changing just the circulation pump speed. Positive and negative lag flows will be considered.

Some mixing occurs in the ERDs as a result of the direct contact between seawater and concentrate inside the devices. The ratio of ERD flows has a distinct affect on mixing as illustrated in Figure 4. If operated at positive lead flow, the excess seawater fed to the ERDs flushes the devices and reduces the salinity of the high-pressure water flowing from the devices. Negative lead flow results in some breakthrough of the concentrate to the high-pressure water flowing from the devices, evident as an increase in mixing. Lag flow has a similar affect on ERD mixing with a negative lag flow resulting in reduced mixing, in turn, results in lower salinity in the membrane elements and a corresponding reduction in the osmotic and membrane feed pressures.

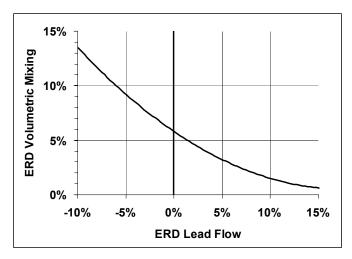


Figure 4 – ERD Mixing Versus Lead Flow

IV. PROCESS MODEL

The Alicante plant SWRO process was modeled using the characteristic curves of the high-pressure pump, the circulation pump, the membranes and the ERDs. Figure 5 shows the high-pressure pump curve, with head plotted as a function of flow. Adjustment of the high-pressure pump feed pressure, high-pressure throttling or permeate throttling can shift the pump curve up or down the chart. The duty point of the pump, however, always stays on the curve. For example, higher membrane feed pressure results in a lower flow rate as the duty point moves to the right and down the chart.

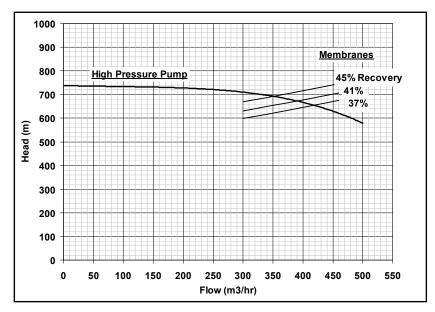


Figure 5 – High-Pressure Pump and Membrane Characteristic Curves

Membrane responses from the projection software for three different recovery rates were superimposed on the high-pressure pump curve in Figure 5. It is valid to consider these curves on the same chart because the high-pressure pump flow rate and the permeate rate are always nearly equal as described

above. The membrane curves indicate that increased feed pressure results in higher permeate flow rates. These curves also indicate that higher pressures are required at higher recovery rates. Seawater temperature, seawater salinity and membrane fouling shift the membrane curves up or down the chart. The process operates at the pressure and flow rate where the membrane curve and the pump curve intersect.

Two characteristic curves for the circulation pump are given in Figure 6, corresponding to two different pump and motor rotation speeds. Although the duty point of the circulation pump always stays on a flow-head curve, adjustment of the VSD allows the operator to shift pump duty point from one curve to another. Therefore, the circulation pump can essentially be operated at any combination of flows and pressures within the operating envelope provided by the pump, motor and VSD. The circulation pump drives flow through the membrane concentrate channels and the ERDs such that the operation of these elements is coupled.

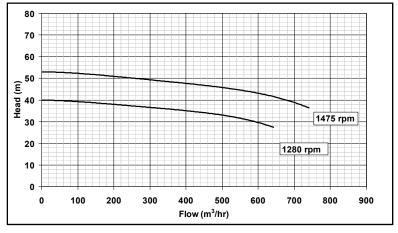


Figure 6 – Circulation Pump Characteristic Curves

The performance of the ERDs is also described by characteristic curves. These are shown in Figure 7 for a model PX-220 device. The flow rates through the ERD determine the pressure drops along the high-pressure and low-pressure flow paths. Conversely, with multiple ERDs operating in a device array, the flow rate through a particular device is determined by the pressure difference between the inlet and outlet manifolds at the manifold positions of the ERD (3). The ERD high-pressure flow is driven by the circulation pump and the low-pressure flow by the low-pressure supply pump.

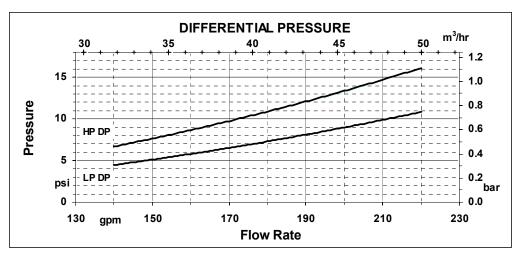


Figure 7 – PX-220 ERD Characteristic Curves

Resolution of the SWRO operating point for a given set of flow, pressure, salinity and temperature conditions involves the simultaneous consideration of the characteristic curves of the pumps, membranes and ERD. It is, therefore, an iterative computational process. After the system flows, pressures and corresponding pump hydraulic output requirements are determined, the energy consumption of the pump motors are computed using the pump and motor efficiencies (4, 5).

4.1 Lead Flow Modeling Results

Modeling results for a range of system recovery and membrane recovery combinations under lead flow conditions are shown in Figure 8. Specific energy in Figure 8 is the sum of the supply pump, the circulation pump and the high-pressure pump energy consumption divided by the SWRO permeate flow rate. Lead flow and overall recovery were adjusted by changing the low-pressure flow rate through the ERDs while holding constant the high-pressure flow rate of the circulation pump.

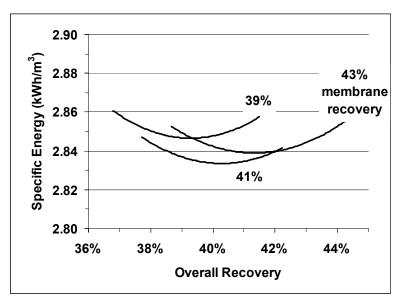


Figure 8 – Lead Flow Modeling Results

Considering any of the membrane recovery curves shown in Figure 8, as overall recovery is increased with reduced seawater fed to the ERDs, energy consumption by the high-pressure pump increases. This energy consumption increase corresponds with the increase in salinity in the membrane feed caused by extra mixing in the ERD in accordance with Figure 4. As overall recovery is reduced with extra seawater fed to the ERDs, excess energy is consumed by the system supply pump. The optimum overall recovery rate corresponding with the lowest SWRO specific energy consumption, therefore, is achieved by optimizing the low-pressure flow rate supplied to the ERDs by the supply pump.

At 41% membrane recovery, minimum energy consumption is predicted to occur at an overall recovery rate of nearly one percent less than the membrane recovery rate, corresponding to positive lead flow. At 43% membrane recovery, the optimal low-energy point is at an overall recovery rate that is about 1.5% lower than the membrane recovery, corresponding to more positive lead flow. At 39% membrane recovery, the optimal overall recovery is above 39%, corresponding with slight negative lead flow.

These data suggest that the system has a "sweet spot" close to 41.5% membrane recovery and 41% overall recovery. These recovery rates are close to balanced flow with 2% extra low-pressure seawater supply or 2% lower concentrate flow. If the membrane recovery is increased above 41.5% by reducing circulation pump speed, specific energy consumption can be reduced by reducing overall recovery by applying more low-pressure flow to the ERDs. Similarly, if the system is operating at a lower-than-optimal membrane recovery, overall recovery can be increased slightly by reducing low-pressure flow to the ERDs to reduce energy consumption.

It is important to note that this analysis does not take into account the full cost of pretreatment, the capacity of the pretreatment system or the energy or cost required for post-treatment. Recovery optimization requires consideration of equipment, contractual and cost constraints. For example, there is insufficient pretreatment capacity to allow the entire plant to operate at 41% recovery. However, the analysis does take into account changes in mixing through the ERDs and the associated impact upon membrane feed pressure. Volumetric mixing ranges from 2 to 13% in the data presented in Figure 8 in accordance with the lead flow dependency given in Figure 4.

4.2 Lag Flow Modeling Results

A similar iterative procedure was used to resolve the characteristic equations of the components to generate specific energy curves for a range of overall and membrane recovery rates for lag flow conditions. Lag flow and membrane recovery were adjusted by just changing circulation pump speed. For example, increased circulation pump speed resulted in positive lag flow and reduced membrane recovery. The results are shown in Figure 9.

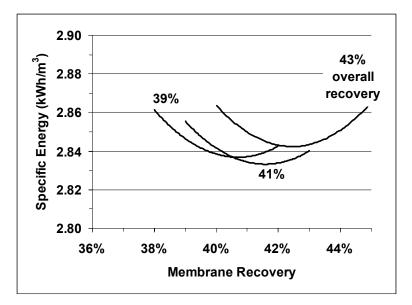


Figure 9 – Lag Flow Modeling Results

The overall trend of the data for the lag flow modeling was similar to the lead flow data. Considering any of the overall recovery curves, positive lag flow and reduced membrane recovery increased energy consumption by raising the salinity of the membrane feed and the corresponding duty of the high-pressure pump. Negative lag flow and increased membrane recovery increased energy consumption by raising the osmotic pressure within the membrane array. The optimum membrane recovery rate corresponding with the lowest overall specific energy consumption, therefore, is achieved by optimizing the high-pressure flow rate supplied to the ERDs by the circulation pump. As in the lead flow analysis, the "sweet spot" is at about 41.5% membrane recovery and 41% overall recovery.

Note that the overall recovery curves in the lag flow modeling results are more curved than the lead flow curves when the system is shifted away from its minimum energy points. Circulation pump speed changes alter both the mixing within the ERD and the salinity within the membrane elements. The compound affect of membrane recovery rate changes results in the steep curves in Figure 9. These results show that the process is more sensitive to the high-pressure flow rate through the ERDs than it is to the low-pressure flow rate through the ERDs.

It should also be noted that the overall range in specific energy indicated in Figures 8 and 9 is about 1.4% despite a variation in ERD flow of nearly 30%. This suggests that the system's energy performance is robust and somewhat insensitive to flow imbalance through the ERD. The optimization exercise described above is "fine tuning." However, its importance is magnified when multiple years of operation and multiple SWRO trains are considered. In the Alicante plant, if the price of power is \$0.09 per kilowatt hour, a 1.4% reduction in energy consumption would save nearly \$90,000 per year in power costs.

Again, it is important to note that this analysis does not take into account equipment, contractual and cost constraints which may shift the optimal recovery rate of the process. However, the trend of the results can be useful for process optimization at any recovery rate. For example, if the process is operated at an overall recovery rate of 45%, the analysis above suggests that reducing the membrane recovery rate to below 45% will improve specific energy consumption. This can be achieved by

increasing the speed of the circulation pump with no other changes to the process. Conversely, at overall recovery rates below 41%, increased membrane recovery rates and lower circulation pump speeds are energetically favored.

V. PROCESS PERFORMANCE

Between when the analysis above was conducted and process performance data was collected, several changes were made to the process. First, a partial open intake was added to the beach wells resulting in a decrease in the average salinity of the feedwater to the process from about 42,300 to about 39,300 ppm and reducing membrane feed pressure by about 1 bar. Second, the membranes of some SWRO trains were chemically treated to address the fouling problem resulting in a membrane feed pressure reduction of approximately 2 bar. Both of these changes reduced the specific energy consumption of the process compared to the energy consumption measured at the start of the analysis and predicted by the model.

Process data was collected in the Alicante plant from the SCADA screen in the plant control room at 41 and 43.5% overall recovery. The circulation pump speed or the low-pressure feed rate to the PX devices was varied and pump power consumption was measured. ERD efficiency ranged from 96.6 to 97.2% and volumetric mixing ranged from 3.6 to 10.6%. Specific energy data as a function of recoveries is shown in Figure 10. The curve identified as "43.5% overall recovery" was collected on a train that had received chemical treatment for fouling.

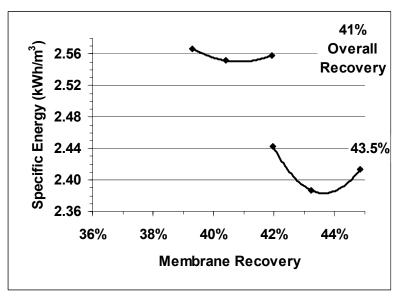


Figure 10 – Process Data

These data clearly demonstrate the energy reduction benefits of the feedwater and membrane changes. The data also suggest that the lowest specific energy was measured when the membrane recovery and overall recovery were set equal, at which point the ERDs were operating at balanced flow. However, the change in specific energy consumption and the ERD efficiency measured over the range of the membrane recovery rates examined was minimal despite the rather large range of mixing observed from the ERDs. This observation supports the conclusion that SWRO processes operating with isobaric ERDs are relatively insensitive to flow and flow ratio variations through the ERDs.

VI. SUMMARY AND CONCLUSIONS

The isobaric energy recovery devices in use in the Alicante plant gave the operators the flexibility to reduce recovery to achieve the plant's permeate production target despite persistent fouling that increased the membrane feed pressure. In addition, the PX devices used for energy recovery in the plant allow the operators to adjust the ratio of high- and low-pressure flows through the devices and thereby independently adjust the membrane recovery rate and overall recovery rate of the process. An analysis of the system over a range of recovery rates reveals the existence of a specific combination of overall and membrane recovery rate that results in minimum energy consumption. The analysis indicates how the membrane recovery rate could be adjusted to minimize energy consumption at whatever overall recovery rate that plant is operating. The results of the analysis were corroborated with process data.

VII. REFERENCES

- 1. MacHarg, J.P. and G.G. Pique, How to Design and Operate SWRO Systems Built Around a New Pressure Exchanger Device, International Desalination Association World Congress Manama, Bahrain 2002.
- 2. Stover, R.L., Development of a Fourth Generation Energy Recovery Device A CTO's Notebook, Desalination, 165, pp. 313-321, August 2004.
- 3. Stover, R.L., J.G. Martin and M. Nelson, The 200,000 m³/day Hamma Seawater Desalination Plant, Proceedings of the International Desalination Association World Congress, Maspalomas, Gran Canaria, Spain, October 2007.
- 4. Moch, I. and C. Harris, What Seawater Energy Recovery System Should I Use? A Modern Comparative Study, Proceedings of the International Desalination Association World Congress, Manama, Bahrain, March 2002.
- 5. Stover, R.L., Energy Recovery Device Performance Analysis, Proceedings of the Water Middle East Conference, Bahrain, November 2005.

Appendix D: TWDB Review Comments

Energy Optimization of Brackish Groundwater Reverse Osmosis Desalination

Contract # 0804830845

The report describes the development and testing of innovative process designs that utilize isobaric energy recovery technology in brackish groundwater desalination.

Please note that the contract (Section II, Standard Agreement, Article III, Schedule, Reports and Other Products) stipulates the following regarding draft and final reporting under this contract:

"3. The CONTRACTOR (S) will complete the Scope of Work and will deliver seven (7) double-sided copies of a draft final report to the EXECUTIVE ADMINISTRATOR no later than the STUDY COMPLETION DATE. The draft final report will include the scope of work; a description of the research performed; the methodology and materials used; any diagrams or graphics used to explain the procedures related to the study; any data collected; an electronic copy of any computer programs, maps, or models along with an operations manual and any sample data set(s) developed under the terms of this contract; analysis of the research results; conclusions and recommendations; a list of references, a Table of Contents, List of Figures, List of Tables, an Executive Summary, and any other pertinent information. All final reports should be prepared according to Exhibit E, Guidelines for Authors Submitting Contract Reports to the Texas Water Development Board. After a 30-day review period, the EXECUTIVE ADMINISTRATOR will return review comments to the CONTRACTOR (S).

4. The CONTRACTOR(S) will consider incorporating comments from the EXECUTIVE ADMINISTRATOR and other commentors on the draft final report into a final report. The CONTRACTOR(S) will include a copy of the EXECUTIVE ADMINISTRATOR's comments in the final report. The CONTRACTOR(S) will submit one (1) electronic copy of the entire FINAL REPORT in Portable Document Format (PDF) and nine (9) bound double-sided copies of the final report to the EXECUTIVE ADMINISTRATOR no later than the FINAL REPORT DEADLINE. The CONTRACTOR(S) will submit one (1) electronic copy of any computer programs or models and an operations manual developed under the terms of this CONTRACT. After a 30-day review period, the EXECUTIVE ADMINISTRATOR will either accept or reject the final report. If the final report is rejected, the rejection letter sent to the CONTRACTOR(S) shall state the reasons for rejection and the steps the CONTRACTOR(S) need to take to have the final report accepted and the retainage released."

The TWDB staff reviewed the Draft Final report and provides the following comments; we ask that you include these comments, along with your responses, as an Appendix in the final report.

Title and Cover Page

1. The title of this report should be "Energy Optimization of Brackish Groundwater Reverse Osmosis Desalination" and the subtitle should read "Final Report for Contract Number 0804830845." <u>Title has been changed according to comment.</u>

Organization of the Report

- 2. The report would benefit from a section describing the project methodology. <u>Methodology</u>, <u>section 2, page 4 has been added</u>.
- 3. The inclusion of ADC white paper publications regarding past seawater desalination work is unnecessary and could be incorporated by reference where needed. <u>Comment number 29</u> below was incorporated to include the reasoning for certain seawater papers to be included into our Appendix C, White Papers.
- 4. The report needs to clearly describe the results of the project in terms of the energy savings that can be accomplished through an optimized brackish groundwater desalination process and the corresponding life-cycle costs of this approach. Energy savings and life cycle costs have been revised and included in our section 4, pages 21-30.
- 5. The readability of the report would be much improved if the notation for the different components of the pilot plant, the process and the control points are introduced early on in the report –such as in Figure 2- and this notation is used consistently throughout the report: in the narrative, the equations and the data tables. Please consider adding a Glossary of Terms and a List of Acronyms and Abbreviations. We have revised the report to define our terminology and used it more consistently throughout.
- 6. Please consider organizing the report in the following manner or similar:
 - 1 Executive Summary
 - 1.1 Introduction
 - 1.2 Purpose of the study
 - 1.3 Organization of the report

2 Methodology

- 2.1 Problem statement
- 2.2 Project approach and
- **Optimization Criteria**

2.3 Control points and data collection

- 3 **Project Implementation**
 - 3.1 Pilot plant set-up

- 3.2 Source water characterization
- 3.3 Equipment
- 3.4 Project monitoring and reporting

4 Results

- 4.1 Energy requirements of an optimized brackish groundwater desalination system
- 4.2 Life-cycle cost analysis
- 5 Conclusions and recommendations

References

Appendix A- Validation Protocol Appendix B- Data

Appendix C- White papersAppendix D- TWDB Review CommentsWe have organized the report according to TWDB comment 6.

Executive Summary

- 7. Regarding the reference to "inland brackish desalination systems;" the Texas Water Development Board (TWDB) funding for this project was provided as part of the Brackish Groundwater Desalination Program; this project tested reverse-osmosis in a brackish groundwater setting; surface brackish desalination would have additional treatment –and energy- requirements. Please ensure that the brackish groundwater nature of the project is clearly stated and consistently used in the report. <u>We have revised the report to reflect</u> <u>brackish ground water were applicable.</u>
- 8. Please replace the words, "kilowatt-hours per acre-feet" to "kilowatt-hours per acre foot". <u>Noted and corrected.</u>
- 9. Results should not be reported in the list of tasks. Please consider providing key findings of the study in a separate paragraph. <u>Noted and revised.</u>
- 10. Please provide a complete list of member organizations that participated in the Affordable Desalination Collaboration. Section 1.1, page 1-2 provides a complete list of participants.
- 11. Please replace the name "United States Bureau of Reclamation" with the name "U.S. Department of Interior, Bureau of Reclamation".

Methodology (Proposed)

- 11. This report requires a methodology section to help others understand and replicate the lessons learned from the project. Please include a problem statement and a clear description of how the problem will be addressed and how success –energy savings and reduced life cycle cost- will be measured. Methodology section 2, pages 4-9 has been incorporated into the report.
- 12. Please explain in this section the concept of flow management at the pressure exchanger unit, why it needs to occur and how it is accomplished and the role this tool has in optimizing the energy requirements vs. production recovery in the system. Please consider an approach similar to that used in the white paper by Richard Stover and others, See Section 8, Permeate Recovery Rate Optimization at the Alicante Spain SWRO Plant. <u>Methodology section 2, pages 4-9 has been incorporated into the report.</u>

Project Implementation

13. In its current form, this section is of limited value; adding a methodology section to precede it will fill the apparent gap in the flow of the report. Also, please consider including a

timeline of the project's key tasks along with sketches and description of the pilot plant site layout, equipment, source water characterization, and the execution of the testing protocol. <u>Implementation and Methedology section include site layout, equipment, descriptions.</u>

- 14. Page 2, 2nd paragraph (Section 3): "...feed water as the full-scale plant. The desalination plant..." should read "..feed water as the full-scale plant diverted following sand removal. The desalination plant..." <u>Noted and revised.</u>
- 15. Page 2, 3rd paragraph: Consider replacing "potable" with "product." <u>Noted and revised.</u> 16. Table 1
 - a. The "basis" column is mostly redundant and its contents could be captured in a footnote or the table's caption noting that primary and secondary standards of potable water quality are set by U.S. Environmental Protection Agency.
 - b. Move unit to after the value (e.g. <500 mg/l). <u>Noted and revised.</u>
- 17. The report uses different names for the El Paso desalination plant. In some instances, the plant is called the El Paso Brackish Water Desalination facility, while in other instances it is called the Kay Bailey Hutchison Desalination Plant. Please consider using the name, "Kay Bailey Hutchison Desalination Plant" in all instances. Noted and revised.

Project Results

- 18. Please consider re-aligning the contents of this section to the suggested report outline. <u>Noted</u> <u>and revised.</u>
- 19. Although valuable as a reference on the work of ADC on seawater desalination matters, these are not deliverables from this project thus is questionable that the results section should begin with this particular topic. Please note that there is only one white paper publication directly related to the current project. Noted and revised.
- 20. Section 4.1, Affordable Desalination Collaboration Pilot System:
 - a. Table 2 lists two Pressure Exchanger Energy Recovery, Inc. PX-70S SW and PX-45S BW units. Why is it necessary to have two units? Are these units optimally sized for the needs of the project? Please explain. <u>Table 5 in section 3.3 has been revised to remove any reference to the PX-70S SW.</u>
 - b. Please describe the membranes used in this study. The description may include the production rate, rejection capacity, pH, and temperature tolerance of the membranes. <u>See Table 5 in section 3.</u>
 - c. Please explain how the equipment selected for this project is conducive to an optimized reverse-osmosis desalination process. Please discuss whether the selected equipment carries a higher cost if compared to the equipment normally used in brackish groundwater reverse osmosis desalination. <u>See section 2.2.2, Pressure Exchanger System Design and Operation for a description of how the design has been optimized for brackish water applications. See section 4.5, Life Cycle Cost Analysis for a description and comparison of costs.</u>

- d. Page 4, last paragraph, includes a reference to "permeate throttling;" please describe how this is accomplished and revise Figure 2 to facilitate understanding this concept. See section 3.1, Pilot Plant Set-Up for a description of permeate throttling.
- e. Page 4, last paragraph, first line; please delete the word 'membrane' before the word 'pretreatment' so that it does not sound like there are membranes doing the pretreatment. <u>Noted and revised.</u>
- f. Figure 2 is very informative about the project approach and the process components. Please explain the figure in detail in the text and ensure that all components of the demonstration project and relevant control points are duly noted and that these are consistently used throughout the report. <u>Noted and revised.</u>
- 21. Section 4.1.1, Optimized Isobaric Energy Recovery:
 - a. Please provide a reference for the second sentence of the opening paragraph. <u>Section</u> 2.1, <u>Hauge and Ludvigsen</u>, 1999, provides the first published reference to a pressure exchanger installation.
 - b. To maintain the consistency between the illustration of Figure 2 and the following text, please replace the words 'main pump' with the words 'high pressure pump' in the last paragraph of page 6. Noted and revised.
 - c. Please explain the criteria of an optimized system in the last paragraph of page 6. <u>See</u> section 2.2.2, Pressure Exchanger System Design and Operation for a description of how the design has been optimized for brackish water applications.
 - d. Figure 3; please provide the credits for this illustration. Also, later in the report, there are references to manipulating the flow at the pressure exchanger to achieve greater overall efficiency. Figure 3 and the description of the pressure exchanger –pages 6 through 8- do not adequately describe how this manipulation is accomplished. <u>Section 2.2.1 provides reference to ERI Doc. No. 80088-01 for related figures and descriptions.</u>
 - e. The reference to a figure in the second paragraph in page 6 lacks the figure number. <u>Noted and revised.</u>
- 22. Section 4.1.2, Brine Recirculation Process for High Recovery: <u>The comments below have</u> been noted and revised into our section 2.2, Project Approach and Optimization Criteria, pages 3-9.
 - a. Figure 4 and the narrative following it, are confusing. The system lay-out in Figure 4 differs from that presented in Figure 2 (location of the inter-stage booster pump).
 - b. The concept of "normal operation" at the pressure exchanger where high pressure concentrate flow into the unit is equal to the discharged low pressure concentrate flow should perhaps be referred to a "balanced flow" to help explain the use of "unbalanced flow" in the text.

- c. Is the rate of flow across the pressure exchanger managed by throttling the low pressure discharge? Please describe the purpose of the valve shown next to control point "H."
- d. The stated purpose for increasing the mixing of concentrate with the filtered feed is to increase the system's overall recovery. Conceivably, the increased recovery could be achieved by recirculation of the low pressure concentrate discharge to the feed prior to the high pressure pump; please discuss briefly the advantages/disadvantages of this option.
- e. The text indicates that "result is the reverse osmosis recovery will be lower than the system recovery;" please explain the significance of this statement and provide the relevant equations supporting the statement.
- f. There are four bulleted advantages listed in Section 4.1.2. Please discuss these in greater detail;
 - The first advantage seems out of place given that the illustration lacks the interstage layout of Figure 2. Please explain why it is advantageous to improve the boundary layer conditions by increasing the cross flow velocity.
 - What does "Balanced membrane flux through increased lead element velocities and salinity" mean?
 - What does "Minimum brine flow requirements within manufacturers' specifications" mean?
- g. The narrative in Section 4.1.2 lacks a discussion of the main objective of this project; optimizing the energy requirements of the system while maintaining or increasing the system's recovery.
- 23. Section 4.3.1, Optimized Isobaric Energy Recovery Configuration: The comments below have been noted and revised into our section 2.2, Project Approach and Optimization Criteria, pages 3-9.
 - a. The text mentions the need for over flushing; following the discussion in subsection 4.1.2 and Figure 4, "over flushing" would mean a condition where the high pressure concentrate flow into the unit is less than the discharged low pressure concentrate flow, in which case the difference in volume would leak across the pressure exchanger to mix with the filtered feed. Is this correct? If so, please provide more detail in the text so the reader can follow the process more easily.
 - b. Please clarify the reference to 4 percent "salinity mixing;" is this a volume ratio or a 4 percent salinity increase in the filtered feed source?
 - c. This paragraph contains a reference to a figure that lacks the figure number.
 - d. Figure 5 is difficult to interpret. Too much information is included in the figure. The X-axis of the current figure is plotted using a 5-day of interval. Please consider plotting the figure using 15-day of interval. The figure contains numerous vertical dashed lines. Therefore, it is difficult to identify which data points represent baseline recovery of the system.

- 24. Section 4.3.2, Concentrate Recirculation Configuration (unbalance/underflush): Noted. See revised section 4.2, pages 18-20.
 - a. Please add the figure [6] number in the text.
 - b. Figure 6 is difficult to interpret. The X-axis of the current figure is plotted using a 5day of interval. Please consider plotting the figure using 15-day of interval. The figure contains numerous vertical dashed lines. Therefore, it is difficult to identify which data points represent baseline recovery of the system.
 - c. The description, regarding impurities found from the membrane autopsy, is not clear. The report does not discuss in addition to silica what other constituents were found during the membrane autopsy.
 - 25. Section 4.3.3, Reverse Osmosis Process Specific Energy: <u>The comments below have</u> been noted and revised into section 4.4, Energy requirements of an optimized brackish groundwater desalination, System pages 21-26.
 - a. Figure 7
 - Please add the figure [7] number in the text;
 - It would be useful if the "Reverse Osmosis process specific energy" values were either shown in Figure 7 or in a separate table.
 - The bulleted list of operational scenarios and the illustration in Figure 7 do not match. Please number the options and provide a complete non-abbreviated description to better communicate the results.
 - b. Please note that it is not clear from the text what an "80 % Optimized" scenario means; please add an explanation in the methodology section describing the optimization goal and the protocol to achieve it.
 - c. Please consider a tabular presentation of the energy requirements for each one of the scenarios discussed and the respective life-cycle cost; please discuss these results.
 - d. Please provide the data for the text shown in the last paragraph of Page 11.
 - e. Please explain how the power consumption rate of the system was measured.
 - f. Please clarify if the project energy savings are listed as annual values.
 - g. Please discuss if the cost savings in the calculation include capital costs.

Project Deliverables

26. Please incorporate this information as part of the proposed "Project Implementation" section. Noted and revised.

Dissemination and Outreach Activities

27. Table 5; please consider revising the list to limit it to events directly related to the TWDBfunded project. <u>Section 6, Table 10 list all of the papers, presentations and other outreach</u> activities that were conducted during the project period, where specific references and descriptions of the TWDB funded work would have been made.

Budget and Financial Breakdown

28. This section is unnecessary in the final report. Noted and revised.

Papers and Articles

29. The papers add value to this report; however, they refer to ADC's seawater desalination experience. To address the logic gap, please consider a brief introduction to the section describing the contents of the section and explaining how these papers inform the demonstration project. <u>Noted and revised.</u>

Validation Protocol

- 30. This document is currently labeled "draft;" please final to include in the final project report. Noted and revised.
- 31. Please ensure that references to the project are specific to brackish groundwater. <u>Noted and</u> <u>revised.</u>
- 32. Table 2.2 illustrates the energy savings that can be gained by the use of the inter-stage booster and the energy recovery unit; however, because the optimization criteria concept has not been explained, it is premature to refer to this as an optimized design. <u>See section 2.2 in the final report for a more detailed description of the optimization criteria.</u>
- 33. Please supplement the information in Table 2.2 with the life-cycle cost for the modified reverse osmosis desalination process. <u>See section 4.5 in the final report for a detailed description of life cycle costs.</u>
- 34. Please revise the equations in pages 7 and 11 to make sure that all equipment components and control points are consistently labeled and defined. Please provide a readable and clear schematic to accompany this section. Label consistency to be revised in final draft. See P&ID in appendix A of the test protocol for the schematic.

Contract Administration

35. The April 25, 2011 issue of the Water Desalination Report announces the sale of the pilot plant used for the TWDB project. The article lists the equipment included in the sale offer. Please identify all of the equipment that was purchased with TWDB funding, the date of purchase and the purchase price. A determination on the final disposition of equipment purchased with TWDB funding requires explicit TWDB approval. <u>A list of equipment purchased during the TWDB contract period has been provided.</u>